

PEBB Retiree Medicare Benefits

Engrossed Substitute Senate Bill 5187; Section 212(6); Chapter 475; Laws of 2023.

December 1, 2023

Employees and Retirees Benefits Division P.O. Box 45502 Olympia, WA 98504 Phone: (360) 725-1612

Fax: (360) 586-9551

hca.wa.gov

CA is appreciative of the participation of the PEBB members as well as the Stakeholders Medicare					
alition in providing feedback on	the retiree experie	ence.			

Table of contents

Executive summary	4
Background	5
PEBB Program overview	5
PEBB Medicare retirees – enrollment trends	6
Overview of PEBB Medicare plans	13
Overview of CMS Medicare Advantage Program	26
Benefit of remaining in PEBB Medicare plans	29
HCA survey of PEBB retirees	30
2022 Proposal to consider closing UMP Classic Medicare Plan	31
Findings	33
2023 PEBB retiree listening sessions	33
50 State comparison of state-sponsored health benefits for public sector Medic	care retirees report
	50
Options and considerations to reduce UMP Medicare premiums	58
Conclusion	69
Appendix	72

Executive summary

Engrossed Substitute Senate Bill 5187 (2023) requires the Health Care Authority (HCA) to gather member feedback about Public Employee Benefits Board (PEBB) retiree Medicare benefits and provide a final report to the legislature with the intent to inform future health care plan selections.

By December 1, 2023, the authority must report to the legislature with its findings, including an analysis of government self-insured plans with benefits that are equal to or richer, and with more affordable premiums, than Uniform Medical Plan Classic Medicare. (Sec. 212(6))

HCA invited PEBB retiree members to participate in listening sessions (held from February through May 2023) to assess retiree satisfaction with the current plan offerings. One hundred and ninety-three retirees participated. Most had positive things to say about their plan and identified one or more challenges. Feedback for each of the four PEBB Medicare health plan carriers includes:

- Kaiser members report their plan offers good coverage for an affordable price, although some feel provider availability is limited and wait times to see a provider can be long.
- Premera plan members appreciate the coverage and the affordability of the plan, but wish the plan covered additional benefits such as gym memberships, hearing aids, and naturopathy.
- UnitedHealthcare (UHC) members like the affordability of the premiums, and the additional benefits such as massage and gym membership, but express frustration with UHC's customer service and the pharmacy coinsurance costs.
- Uniform Medical Plan (UMP) members speak highly about the quality of coverage and customer service, but feel the plan is too costly, although some maintain the cost is worth it.

HCA completed an analysis of all 50 states' government plan offerings to find examples of how to maintain the quality and benefits UMP Classic Medicare offers, while reducing costs. The analysis found Medicare supplement plans varied by state. No other state was found to have benefits equal to or richer than UMP Classic Medicare with lower premiums. There are several pharmacy and medical coverage alternatives for UMP Classic Medicare that could result in significant retiree monthly premium savings:

- The greatest savings would come from converting the UMP Medicare pharmacy benefit to a self-funded Part D Employer Group Waiver Plan (EGWP), which would take advantage of federal subsidies and drug discounts. Additionally, an EGWP could be customized to provide pharmacy coverage that is like the current coverage offered through UMP. This would limit the impact to retirees' out-of-pocket costs, although there could be some disruption due to differences in how the pharmacy benefit would be administered under Part D.
- Premiums could be lowered by changing the UMP coordination provisions when Medicare pays primary. This would shift retiree costs from premium to out-of-pocket spending (deductible and cost-share).

Finally, the pharmacy and medical options could be combined for even greater premium relief. For example, changing the UMP coordination provisions to a carve out with no coordination of benefits (COB) savings bank, combined with a standard self-funded Part D EGWP, could result in additional savings. Milliman's full report provides projected savings for each of these coverage combinations.

Background

PEBB Program overview

HCA purchases and manages health care and other insurance benefits for more than 385,000 eligible public employees, retirees, continuation coverage members, and their dependents through the PEBB Program and over 273,000 eligible school employees and their dependents through the School Employees Benefits Board (SEBB) Program. SEBB members are eligible for PEBB retiree benefits upon retirement from school employment. Employers who access PEBB Program coverage include state agencies, institutions of higher education, and a variety of public agencies who contract with HCA for these benefits (e.g., counties, municipalities, tribal governments, and political subdivisions). The PEBB Program in its current form dates to the 1980s. Before that, state employee and higher education employee benefits were provided through the Department of Personnel and the State Employee Insurance Board.

The PEBB Program is overseen by the PEB Board, which is comprised of 8 members appointed by the Governor. Each Board member serves two-year terms; one of the Board members serves in a non-voting capacity. The Board meets from January to July each year to authorize employee and retiree health care benefits¹, and each year approves the benefit design and premium rates that will be offered to employees and retirees in the following year. The PEBB Program's plan year for benefits coverage begins in January and annual open enrollment occurs November of each year.

Proposals for new or enhanced benefits come from many sources including Federal and state regulatory sources, the state Legislature, the PEB Board, HCA customer service, payers, and through monitoring of trends in industry benefits. The timeline for consideration of a benefit enhancement can run from 12 months to 36 months, and is constrained by the calendar year plan design, competitive procurement requirements, HCA staff workloads, and, in some cases, legislative action or input.

Figure 1 - PEBB Program benefit planning cycle

Decision	D	raft the Ri	P	Bidder Su	ubmission	HCA Bid	Review	Contra	ct Negoti	ations			lmp	olementat	ion			Go-Live
JUL	AUG	SEP	OCT	NOV	DEC	JAN	FEB	MAR	APR	MAY	JUN	JUL	AUG	SEP	OCT	NOV	DEC	JAN
		20	23								20	24						2025

PEBB Retiree Medicare Benefits

December 1, 2023

Page | 5

¹ RCW 41.05.065 describes the duties of the PEB Board and establishes the level of benefits for employees and retirees: RCW 41.05.065 (2) "The public employees' benefits board shall develop employee benefit plans that include comprehensive health care benefits for employees." (3) "To maintain the comprehensive nature of employee health care benefits, benefits provided to employees shall be substantially equivalent to the state employees' health benefit plan in effect on January 1, 1993." (4) "Except if bargained for under chapter 41.80 RCW, the public employees' benefits board shall design benefits and determine the terms and conditions of employee and retired or disabled school employee participation and coverage, including establishment of eligibility criteria..."

As shown in the above example, a decision in July 2023 (by the PEB Board or at the end of a legislative session) may not be implemented until January 2025, and could be later if it involves a complex procurement, or encounters complications or delays.

PEBB Medicare retirees – enrollment trends

As of June 2023, 76,547 PEBB Medicare retiree subscribers, and 30,229 spouses and dependents were enrolled in one of the Medicare plans offered through the PEBB Program for a total of 106,776 PEBB Medicare retiree members.

As shown in Chart 1 below, since 2018, the total number of PEBB Medicare subscribers has increased an average of 2.9 percent per year increasing from 66,206 in 2018 to 76,547 subscribers in 2023.

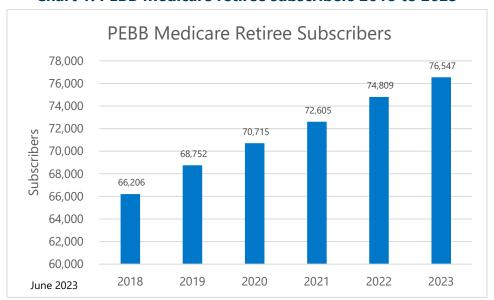


Chart 1: PEBB Medicare retiree subscribers 2018 to 2023

Every year, approximately 5,400 PEBB and SEBB active employees retire from employment. During the period from 2018 to 2022, an average of 2,890 PEBB subscribers and 2,525 SEBB subscribers changed to retiree status each year. Some employees retire before reaching age 65 and are not eligible for the PEBB Medicare plans upon retirement, but they may be able to continue with their PEBB or SEBB plans through COBRA, choose a non-Medicare retiree plan, or defer PEBB coverage until they reach age 65. ²

An average of 8,184 PEBB and SEBB subscribers enrolled for the first time in one of the PEBB Medicare health plans during each of the years 2021 and 2022.

As shown in Table 1 below, the proportion of Medicare retiree members (including spouses and dependents) within PEBB compared to other PEBB & SEBB members (including active employees, retirees

PEBB Retiree Medicare Benefits

December 1, 2023

Page | 6

² The Consolidated Omnibus Budget Reconciliation Act (COBRA) gives workers the right to choose to continue their group health benefits for limited periods of time after a job loss.

who are not yet on Medicare, and spouses and dependents) has remained relatively stable since 2020. As of June 2023, PEBB Medicare retiree membership (including spouses and dependents) comprised 16 percent of overall PEBB and SEBB membership; a proportion that has trended slightly upward since 2020.

Table 1: PEBB Medicare retiree members compared with total

	2020	2021	2022	2023
PEBB Medicare Retiree Members	98,942	101,743	104,815	106,776
Other PEBB & SEBB Members	540,803	546,214	549,516	558,348
Total PEBB & SEBB Members	639,745	647,957	654,331	665,124

Enrollment by plan

As of June 2023, approximately 42 percent of PEBB Medicare subscribers (32,455) were enrolled in Uniform Medical Plan (UMP) Classic Medicare; 25 percent were enrolled in one of the Kaiser plans (18,971); 20 percent were enrolled in Premera Plan F or G (14,894); and 13 percent were enrolled in one of the UnitedHealthcare (UHC) plans (10,227).

PEBB Medicare Subscribers 35,000 32,455 30,000 25,000 Subscribers 18,971 20,000 14,894 15,000 10,227 10,000 5,000 UMP Kaiser Premera UHC

Chart 2: PEBB Medicare subscribers by plan

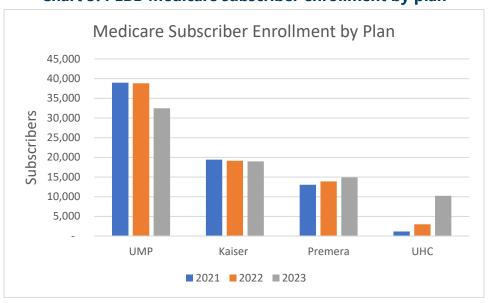
During the period from 2021 to 2023, the Kaiser and UMP plans lost enrollment, while Premera and UHC each gained enrollment in their plans. UHC added 7,221 new subscribers in 2023 and Premera gained

1,003 new subscribers. This jump in enrollment for both UHC and Premera in 2023 coincided with a large increase in premium costs in 2023 for the UMP Classic Medicare plan.

Table 2: Medicare subscriber enrollment by plan-2021 to 2023

	2021	2022	2023	Change 2021 - 2023	Pct. Change 2021 - 2023
UMP	38,965	38,784	32,455	(6,510)	-16.7%
Kaiser	19,425	19,128	18,971	(454)	-2.3%
Premera	13,036	13,891	14,894	1,858	14.3%
UHC	1,179	3,006	10,227	9,048	767.4%

Chart 3: PEBB Medicare subscriber enrollment by plan



PEBB Medicare Subscribers 65+

12%
50%

Chart 4: PEBB Medicare retiree Subscribers by age group 65 and older

Half (37,867) of all PEBB Medicare retiree subscribers are aged 65 to 74. Another 37 percent (28,574) are aged 75 to 84; 12 percent (8,822) are age 85 to 94; and 1 percent (863) are age 95 or older.

■ 65-74 ■ 75-84 ■ 85-94 ■ 95+

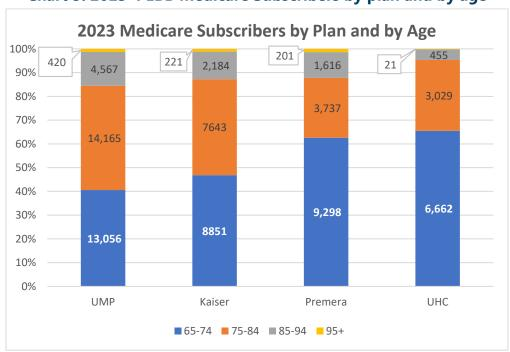


Chart 5: 2023 PEBB Medicare Subscribers by plan and by age

As of 2023, UMP had the oldest subscriber membership, with only 41 percent of UMP subscribers in the age 65 to 74 group (compared with 50% in that age group for the PEBB Medicare population overall). Forty-seven percent of Kaiser subscribers were in the 65 to 74 age group. UHC and Premera had the youngest subscriber membership, 66 percent in UHC and 63 percent in Premera were in the 65 to 74 age group.

Chart 6 below shows the aging trend for UMP since 2018. Those in the 65 to 74 age group have been leaving the plan since 2018 with a steep drop from 2022 to 2023, again coinciding with large premium increases for those last two years.

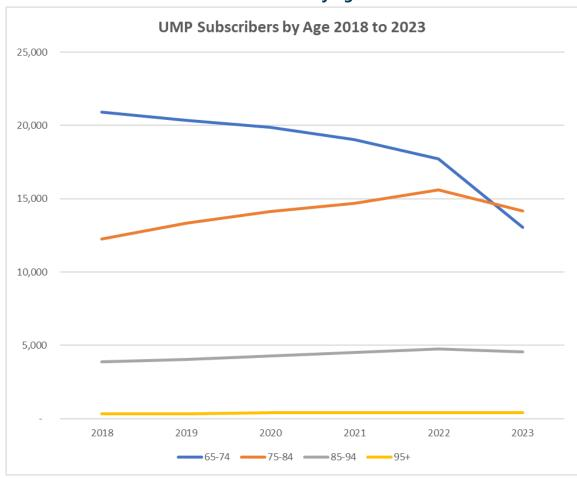


Chart 6: UMP subscribers by age 2018 to 2023

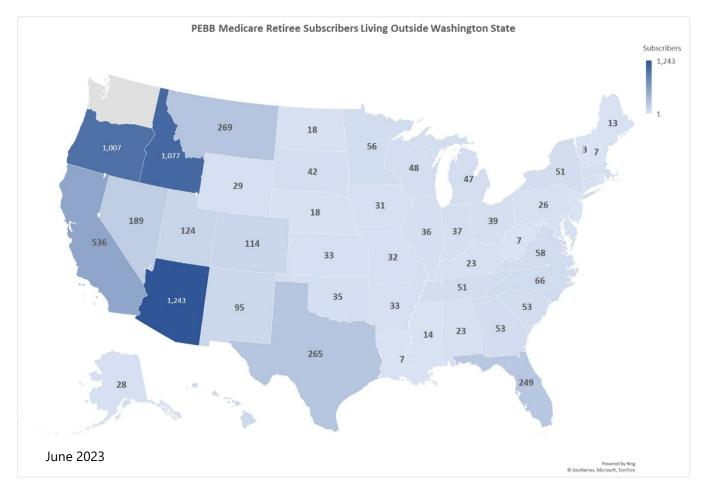
PEBB Medicare subscribers by state

Ninety-two percent of PEBB Medicare subscribers receive their benefits in Washington state, and the rest are in every state in the US, plus Washington, D.C. The table below shows the top ten states (after Washington) where PEBB Medicare subscribers receive their benefits, and the map on the following page shows additional states where there are PEBB Medicare retirees. A full list of the number of subscribers by state is shown in Appendix 1.

Table 3: PEBB Medicare retiree subscribers by state – Washington plus top 10

State	Subscribers
WA	70,375
AZ	1,243
ID	1,077
OR	1,007
CA	536
MT	269
TX	265
FL	249
NV	189
UT	124
СО	114





Overview of PEBB Medicare plans

PEBB Medicare retiree risk pool and plan offerings

Under RCW 41.05.080, eligible state and school employees may continue their participation in PEBB medical plans after retirement or disablement. The premium rates for those who are eligible for and enroll in Medicare Part A and Part B are calculated separately from the non-Medicare risk pool, which includes employees and non-Medicare retirees.

Since January 2021, the PEBB Program has offered four different Medicare plan types and eight distinct plans to eligible retirees and their dependents who are enrolled in Medicare.

Figure 3: PEBB Program Medicare Plan Types

Coordination of Benefits (COB) (UMP Classic Medicare, Kaiser WA Original Medicare)

Medical

- Health plans pay secondary to Medicare for services covered under Medicare Part A (hospital) and Medicare Part B (outpatient/professional)
- Health plans may offer supplemental benefits not covered by Medicare, such as vision and hearing

Pharmacy

- Creditable drug coverage, at least as generous as standard Part D benefit
- UMP is the only payer; no coordination with Medicare

Medicare Advantage (Kaiser WA and Kaiser NW MA)

Medical

- Plans receive risk-adjusted prospective reimbursement from CMS to cover all benefits under Medicare Parts A and B
- Health plans may offer supplemental benefits not covered by Medicare, such as vision and hearing

Pharmacy

 Creditable drug coverage, at least as generous as standard Part D benefit

Medicare Advantage plus Part D (UHC MA-PD Complete & Balance)

Medical

 Plans receive risk-adjusted prospective reimbursement from CMS to cover all benefits under Medicare Parts A and B

Pharmacy

- Part D drug coverage
- Plans receive some riskadjusted reimbursement to cover a portion of prescription drug expenses.
 Other indirect sources of funding include the drug manufacturer Coverage Gap Discount Program (CGDP) and federal reinsurance (catastrophic coverage phase)
- Formulary requirements and member cost-sharing established by Medicare but may be customized for employer groups

Medicare Supplement (Premera Plans F & G)

- Supplemental (Medigap) plans for PEBB retirees enrolled in Medicare due to age or disability
- Plans supplement Original Medicare (A & B) coverage by reducing out-of-pocket expenses and providing additional benefits
- <u>Do not</u> include prescription drug coverage

UMP Classic Medicare has the same benefits as UMP Classic offered to PEBB employees, but coordinates coverage with Medicare for medical services covered by Medicare Part A and Part B³. This means that Medicare is the primary payer (i.e., pays first) for these medical services, and UMP is the secondary payer (pays after Medicare). UMP Classic Medicare also includes the same prescription drug benefits that

³ Medicare Part A covers inpatient care in hospitals, skilled nursing facility care, hospice care, and home health care. Medicare Part B helps cover services from doctors and other health care providers.

employees receive, but the plan is the only payer for these pharmacy claims. Original Medicare (Part A and Part B) does not cover prescription drugs with the exception that some infusions and vaccines are covered under Part B. The UMP Classic Medicare prescription drug benefit is creditable drug coverage, not a Part D product, and does not receive several sources of federal funding that are only available to Part D prescription drug plans.

The Kaiser Washington Original Medicare plan is only intended for PEBB Medicare retirees who are outside of the Kaiser Washington Medicare Advantage (MA) service area. The premiums for this plan are calculated independently and then blended with the Kaiser Washington MA plan premium based on enrollment. Retirees who enroll in either plan pay the same blended premium.

The United HealthCare Medicare Advantage plus Part D (MA-PD) plans are the only plans in the PEBB Medicare risk pool that offer prescription drug coverage through Part D. The Medicare Modernization Act (MMA) of 2003 created Medicare Part D, which covers prescription drugs for Medicare enrollees through private insurance plans. Part D plans may be offered through an employer, on the individual market, or they may be integrated with medical coverage under an MA-PD plan.

- Employers Part D Prescription Drug Plans (PDPs) can be offered exclusively by an employer to its eligible retirees via an Employer Group Waiver Plan (EGWP).
- Individual Market Part D Prescription Drug Plans (PDP) are available to all Medicare enrollees.
- Integrated Medicare Advantage plans may also offer Part D prescription drug coverage. MA-PD
 plans may be offered by employers or available to all Medicare enrollees on the individual market.

A plan's list of covered drugs is called a "formulary," and each plan has its own unique formulary. Plans typically place drugs into different levels, called "tiers," that have an associated patient cost-share. All Medicare Part D drug plans must cover a wide range of prescription drugs including most drugs in protected classes like cancer drugs, antivirals to treat HIV/AIDS, antipsychotics, and antidepressants.

Commercial prescription drug plans, such as that offered through UMP, and Medicare Part D drug plans also have coverage rules for managing utilization, such as:

- Prior Authorization the prescriber must contact the plan before covering certain prescriptions. The prescriber may need to show that the drug is medically necessary for the plan to cover it.
- Quantity limits for safety or cost reasons, plans may limit the amount of prescription drugs they cover over a certain period. Some plans have an administrative process for requesting an exception to the quantity limits.
- Step therapy –a type of prior authorization where the subscriber needs to try certain, less expensive drugs on the plan's formulary that are considered effective for most people with the condition before they can move up a "step" to the requested drug.

PEBB Medicare subsidies

There are several different subsidies related to PEBB Medicare retiree coverage, as described in the table below.

Figure 4: Types of PEBB Medicare Subsidies

To the plan	To retirees	To the State
Federal Medicare subsidies for Part C (Medicare Advantage) and Part D (Prescription Drug) plans	Washington State "Medicare Explicit Subsidy"	Federal Retiree Drug Subsidy (RDS)
 Provided by Centers for Medicare and Medicaid Services (CMS) to the plan to reimburse for Medicare-covered services and a large portion of prescription drug costs (for Part D Plans). Reduces overall plan costs and the amount members pay in premiums. Risk-adjusted and varies by plan, but typically covers 100% of Medicare-covered medical services and ~74.5% of pharmacy costs based on the Standard Defined Part D benefit. 	Described in the state budget. Subsidizes a portion of the member's monthly premium (In 2024, \$183 or 50% of the carrier's final bid rate, whichever is less). Premiums approved by the PEB Board have the subsidy applied.	 A subsidy received by the state and deposited into the General Fund each year for offering prescription drug coverage to retirees that is at least as generous as Medicare Part D. Historically, the annual RDS equals ~\$22-\$26M. This is intended to offset the cost to the employer of offering prescription drug coverage. Within UMP, the subsidy is a small percentage of plan spending on prescription drugs. Not directly applied to member premiums.

Federal Medicare subsidies for Part C (Medicare Advantage) and D (Prescription Drug) plans. Direct and indirect funding for Part C and Part D plans is described in more detail in the following section.

Washington State "Medicare Explicit Subsidy"

This is described in RCW 41.05.085 and is provided to retirees via a reduction to monthly PEBB Medicare health plan premiums. The amount of the premium reduction is established by the PEB Board and shall not be more than fifty percent of the premium. The maximum value of the subsidy is set by the Legislature in the state budget. For 2024 it is \$183 or 50 percent of the plan's premium, whichever is less. The premiums approved by the Board have the maximum value of the subsidy applied. HCA collects the

subsidized (lower) premiums from the retiree and pays the health plans the full premiums (i.e., the "bid rate").⁴

Federal Retiree Drug Subsidy (RDS)

The state also receives a subsidy for providing creditable prescription drug coverage through UMP Classic Medicare, Kaiser Permanente Washington (Kaiser Permanente WA) Original Medicare and Medicare Advantage, and Kaiser Permanente Northwest (Kaiser Permanente NW) Senior Advantage. To be eligible for this subsidy, called the Retiree Drug Subsidy or RDS, prescription drug coverage must be at least as rich as the standard Part D benefit. The total value of the subsidy is historically around \$22-\$26M but varies based on enrollment and drug expenditures. It is deposited into the General Fund – State. Table 4, below, shows how the maximum dollar limit of the subsidy has changed from 2016 to 2023.

Table 4: Medicare Explicit Subsidy maximum dollar limit, 2016 to 2024

2016	2017	2018	2019	2020	2021	2022	2023	2024
\$150	\$150	\$150	\$168	\$183	\$183	\$183	\$183	\$183

MA and Medicare Part D subsidies

CMS pays a per beneficiary capitated payment to MA plans based on average spending under traditional fee-for-service (FFS) Medicare, adjusted for the MA plan's service area. This establishes the benchmark that MA plans bid against based on their projected costs. Plans with bids above the benchmark have higher premiums. Most plans bid below the benchmark and can use the resulting rebate to lower out-of-pocket costs and/or cover supplemental benefits.

Medicare Part D plans and MA-PD plans receive federal funding to reimburse a portion of prescription drug costs. This revenue reduces the plans' overall costs and therefore the amount that is passed to members as a monthly premium. The payments are adjusted based on the reported risk of the population and cover about 74.5 percent of pharmacy costs based on the standard Part D benefit. This funding is provided directly from CMS and indirectly through drug manufacturer discounts:

- A per beneficiary capitated payment from CMS, or direct subsidy, calculated as a share of the adjusted national average of plan bids.
- Individual reinsurance through which CMS pays 80 percent per enrollee of drug spending above the standard Part D out-of-pocket threshold.
- Manufacturer discount program, or drug manufacturer discounts for brand name drugs in the Part D coverage gap.

Medicare also pays all or most of the premium for low-income beneficiaries up to a threshold that is established based on the enrollment-weighted average premium per Part D region.

PEBB Retiree Medicare Benefits

December 1, 2023

Page | 16

⁴ UMP Classic Medicare is a self-insured plan that pays its own claims; HCA does not pay a monthly premium to Regence, the third-party administrator.

Retiree Drug Subsidy Program

Congress enacted the Retiree Drug Subsidy (RDS) Program in December 2003 to reimburse plan sponsors for a portion of their covered retirees' qualifying costs for prescription drugs. Through the subsidy, CMS reduces employers' financial obligation for offering non-Part D prescription drug coverage by reimbursing the equivalent of 28 percent of each retiree's allowable drug expenses that fall between the federally designated cost threshold amount and the cost limit. The amount up to the cost threshold is not eligible for subsidy, and the amount exceeding the cost limit is not eligible for subsidy. These amounts are adjusted annually by CMS.

Table 5 5: RDS cost threshold and cost limit by plan year

Plan Year Ending	Cost Threshold	Cost Limit
2020	\$435	\$8,950
2021	\$445	\$9,200
2022	\$480	\$9,850
2023	\$505	\$10,350
2024	\$545	\$11,200

To qualify for the subsidy, a plan sponsor, in this case HCA, must show that its eligible plans' drug coverage is "actuarially equivalent" to, or at least as generous as, the defined standard Medicare Part D benefit. This test looks at a plan's spending on prescription drugs and the amount that enrollees pay for premiums and cost-shares (copays/coinsurance and deductibles) compared to what they would pay under the standard Part D benefit. It also factors in the value of employer financing of drug coverage, such as the Medicare Explicit Subsidy.

RCW 41.05.068 authorizes HCA to participate as an employer-sponsored program to receive the RDS "for continuing to provide retired employee health coverage, including a pharmacy benefit" and "any employer subsidy moneys received from participation in the federal employer incentive program shall be deposited in the state general fund."

The HCA has qualified for the RDS since 2006 for UMP Classic Medicare, Kaiser Permanente WA Original Medicare and Medicare Advantage, and Kaiser Permanente NW Senior Advantage plans. However, as retiree premiums have increased, particularly for UMP Classic Medicare, the HCA may eventually no longer meet the actuarial equivalence test to qualify for the RDS. The Medicare Explicit Subsidy is a key component for PEBB to qualify for the RDS. If the explicit subsidy is fixed at a certain dollar amount, eventually the plans' increasing pharmacy costs will lower the value of the pharmacy benefit below the standard Part D benefit. In other words, the plans will not pass the required actuarial equivalence test for "net value" after the explicit subsidy is applied.

For 2024 the Legislature set the monthly retiree subsidy at a maximum of \$183 per member per month. Based on pharmacy claims costs through part of 2022 and pharmacy trend assumptions, HCA is projected

to retain eligibility for the RDS through 2025. However, this timeline may be earlier if pharmacy costs rise more swiftly, or if changes are made to the pharmacy benefits offered by the plans.

While the RDS provides revenue to the state, it is a small amount relative to what is spent on the Medicare Explicit Subsidy and as a percentage of overall prescription drug spending. The line graphs below show: 1) RDS revenue for all eligible plans (UMP Classic Medicare, Kaiser Permanente WA Medicare Advantage and Original Medicare, and Kaiser Permanente NW Senior Advantage) compared to total state expenditure on the Medicare Explicit Subsidy; and 2) RDS revenue attributed to UMP Classic Medicare from 2016 through 2021, which is the last reconciled year, compared to prescription drug spending by the plan gross of rebates. Furthermore, the value of the RDS contributes indirectly to the explicit subsidy as a deposit into the General Fund but is not directly factored into PEBB Medicare retiree premiums. If RDS revenue came directly to HCA, the reduction to premiums would likely be minimal given the value compared to the plan's total drug costs. This would also represent an increase to the state's investment in PEBB Medicare premiums (i.e., the explicit subsidy).

Chart 7: Medicare Explicit Subsidy expenditures vs. RDS revenue, 2010 to 2022 (projected)

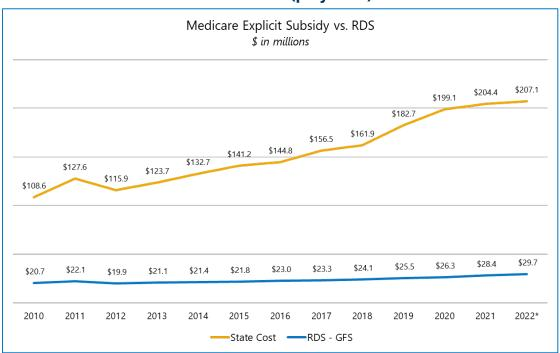
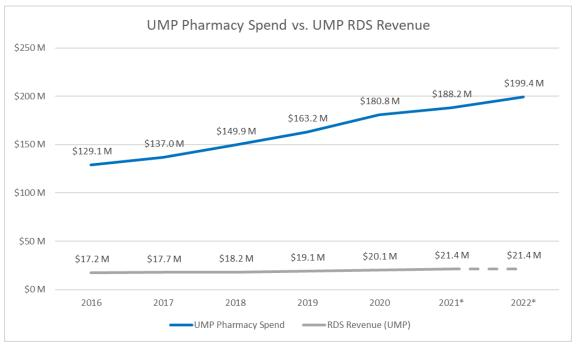


Chart 8: UMP Classic Medicare Prescription Drug Cost (Gross of Rebates) vs. RDS Revenue, 2016 to 2021



UMP Classic Medicare

UMP Classic Medicare is a self-insured coordination of benefits (COB) plan with creditable (non-Part D) prescription drug coverage. Due to this structure, and because the plan is not eligible for several sources of federal funding only available to Part D plans, UMP's premium is significantly higher than other PEBB Medicare plans. Without structural changes to UMP Classic Medicare, this trend of steadily increasing premiums that are higher than other plans will continue.

Coordination of Benefits & COB Savings Bank

There are several ways that plans can design coordination provisions for retirees who have Medicare as their primary medical coverage (Original Medicare Part A and Part B):

- Carve-out: the plan calculates what it would pay toward the claim (the "normal benefit"), then
 reduces its payment by the amount that Medicare pays. Any remaining amount is the member's
 cost-share.
- Maintenance of benefits (MOB): the plan subtracts Medicare payments from the total allowed amount, then applies the plan's benefit limits and cost sharing to whatever amount remains. Any remaining amount is the member's cost-share.
- Coordination of benefits (COB): Medicare is treated as the primary carrier and plans pay all
 amounts not covered by Medicare up to the amount that would be paid in the absence of
 Medicare. This typically results in no member cost-share for Medicare-covered services.

UMP Classic Medicare uses a COB approach to pay secondary to Medicare for services covered by Medicare Part A and Part B. This means that when UMP pays secondary to Medicare, the plan covers any member cost-sharing. If the service is not covered at all by Medicare, UMP is the primary, or only, payer. COB plans have the most generous coverage levels, followed by MOB and carve-out. The table below provides a hypothetical illustration of how member cost-share is calculated under each of these types of coordination provisions.

Table 6: Types of coordination plans - illustration

Provider billed Plan allowed amount Plan normal benefit	\$200 \$100 \$85	Maintenance of Benefits \$200 \$100 \$85	Coordination of Benefits \$200 \$100 \$85
Medicare pays	\$80	\$80	\$80
Plan pays	\$5	\$17	\$20
Member cost-share	\$15	\$3	\$0

In this hypothetical scenario a provider bills \$200 for a service. The plan allowed amount, which is also the Medicare allowed amount, is \$100. In each case, the member pays a 15 percent coinsurance, and the plan pays the remaining 85 percent. If the plan were primary, it would pay \$85 of the \$100 allowed amount. But Medicare is the primary payer, and covers 80 percent, or \$80 of the \$100.

Under a carve-out design, the plan calculates what it would pay toward the claim, which is \$85, and reduces its payment by the amount that Medicare pays, which is \$80. The plan then pays \$5, and the retiree pays the remaining \$15.

Under a maintenance of benefits design, the plan subtracts the Medicare payment (\$80) from the total allowed amount (\$100) and applies the plan's benefit limits and cost-sharing to the amount that remains. In this case \$20 remains, so the plan covers 85 percent of \$20, or \$17. The retiree then pays the remaining example \$3 for services.

Under a coordination of benefits design, Medicare pays first (\$80), and the plan pays the rest of the allowed amount (\$20). The retiree pays \$0. UMP Classic Medicare also has a unique feature that allows members to use savings accrued in their "COB Savings Bank" to cover out-of-pocket costs for the UMP deductible or services not covered by Medicare. The COB Savings Bank transfers the plan's savings (resulting from Medicare primary coverage) to the member, up to the amount of the member's out-of-pocket spending. In other words, the COB Savings Bank gives back to retirees the amount that the plan

-

⁵ In addition to medical services and prescription drugs, UMP Classic Medicare covers benefits not covered by Original Medicare such as massage therapy, hearing aids, routine hearing exams, and vision care. See the 2023 UMP Classic (PEBB) Certificate of Coverage for a full listing of benefits.

saves with Medicare as the primary payer for Part A- and Part B-covered services. For services not covered by Medicare Part A and Part B, such as massage therapy, hearing aids, or vision hardware, the amount of COB savings is typically enough to cover any out-of-pocket costs for those services plus some or all the UMP Classic Medicare deductible.

Below is an example of how COB savings are accrued after a retiree meets the \$250 UMP medical deductible:

Table 7: Illustration of how COB Savings are acrued

Benefit calculation	Amount
Medicare allowed amount	\$100
Medicare pays (80% coverage)	\$80
Remaining balance	\$20
UMP Classic typical benefit (85% coverage)	\$85
UMP Classic pays (remaining balance)	\$20
Retiree pays	\$0
COB Savings Accrued	ćcs
(\$85-\$20 = \$65)	دود

In 2022, more than 95 percent of UMP Classic Medicare members accrued COB savings. Regence as third-party administrator (TPA) tracks how much members have paid out of pocket during the year, and the amount of COB savings accrued. They send a check to pay back out-of-pocket expenses, such as the medical deductible or retiree cost-share, for services not covered by Medicare. Members only receive a COB Savings Bank check for non-Medicare covered services that they have paid for out-of-pocket; UMP Classic Medicare does not reimburse members for more than they have paid. Members who use more Medicare-covered services accrue greater COB savings which can be used to pay for non-Medicare benefits. The COB Savings Bank lowers or eliminates cost-sharing for members who use non-Medicare covered services but increases overall plan costs and therefore monthly premiums.

Rate development

UMP Classic Medicare is a self-insured plan⁶ that coordinates coverage with traditional Medicare and is administered by Regence BlueShield. As the TPA, Regence provides full claims services, manages the provider network, performs utilization management, administers specialized benefit programs, and provides member services including customer service, plan materials, and other resources. The HCA sets

PEBB Retiree Medicare Benefits

December 1, 2023

Page | 21

⁶ In a self-insured, or self-funded plan, the sponsor (typically an employer or union) pays the health claims of the members enrolled in the plan. This is in contrast with a fully insured plan, where the sponsor pays a per member monthly premium to the health insurance company.

UMP rates each year in consultation with contracted actuaries at Milliman. The goal of this annual process is to set rates based upon projected costs to pay claims (including statutorily mandated reserves) and administer the plan. UMP rates do *not* include a profit margin.

The bid rate reflects the total average price per member, per month, to enroll in a plan. The premium is the amount that retirees pay per month for coverage and is calculated as the bid rate minus the Medicare explicit subsidy, plus the HCA administrative fee. The value of the Medicare Explicit Subsidy is calculated according to each plan's final accepted bid rate, as illustrated in the example below.

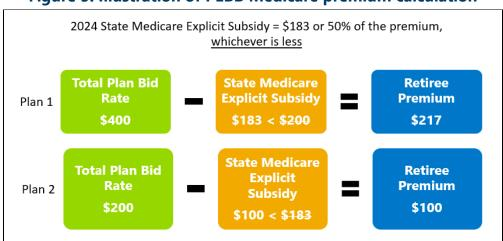
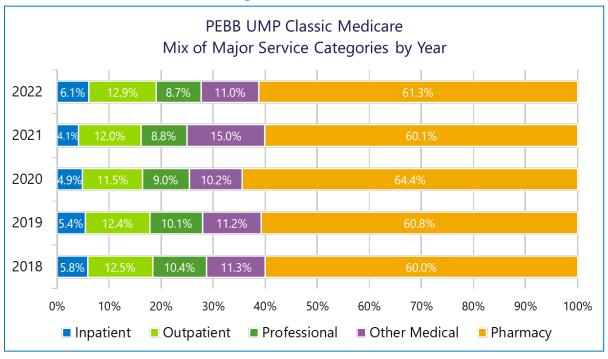


Figure 5: Illustration of PEBB Medicare premium calculation

The UMP Classic Medicare bid rate is comprised of projected pharmacy and medical costs. While UMP coordinates payment of Medicare-covered medical services with CMS, UMP is the only payer for pharmacy; there is no coordination with Medicare for incurred pharmacy costs. Therefore, pharmacy costs are a significant contributor to UMP Medicare's annual bid rate development and represent more than 60% of plan spending, as reflected in Figure 6, below.

Figure 6: UMP Classic Medicare percentage of total spend by major service categories, 2018 -- 2022



Additionally, UMP Classic Medicare covers supplemental benefits such as vision and hearing instruments that Medicare does not cover. For these medical services, UMP does not coordinate payment with Medicare. UMP Classic Medicare's unique COB Savings Bank, discussed earlier, is often applied to cover out-of-pocket retiree costs for the UMP deductible and services not covered by Medicare. The COB Savings Bank transfers the plan's savings resulting from Medicare primary coverage to the member, up to the member's out-of-pocket spending, leaving most retirees with \$0 out-of-pocket medical costs. If these savings were to remain with the plan instead of being passed to the individual member, the premium for all members would be reduced while most members' out-of-pocket costs would increase. This is discussed later in the *Options and Considerations* section of this report.

The UMP Medicare rate is significantly higher than other plans in the risk pool due to a combination of the cost of prescription drug coverage (which is not offset by federal subsidies available to Part D plans), coverage for many non-Medicare covered services, and low or no member cost-sharing for non-Medicare covered medical services through the COB savings bank. The figure below captures this dynamic (all numbers are for illustrative purposes only).

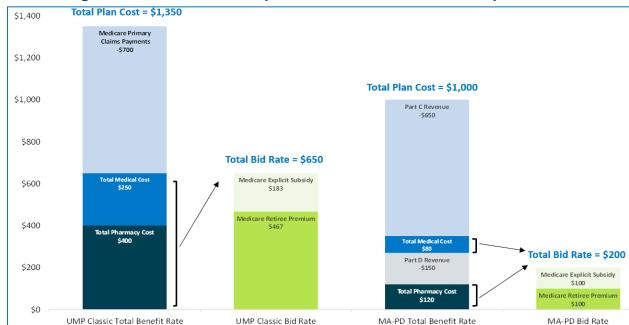


Figure 7: Illustration of impact of Medicare subsidies on premiums

For UMP Classic Medicare, the total average cost is \$1,350 per member for monthly medical and pharmacy claims. Medicare pays primary on the portion of the medical claims that are covered by Medicare (\$700). The medical cost (\$250) and pharmacy cost (\$400) are not covered by Medicare but are covered by UMP and represent the total bid rate of \$650. The bid rate is discounted by the state-applied \$183 Medicare Explicit Subsidy, leaving \$467 to be paid by the retiree as a monthly premium.

For the MA-PD plan, the total average is \$1,000 per member for monthly medical and pharmacy claims. The Part C medical portion (\$650) and the Part D pharmacy portion (\$150) of the member's costs is covered by Medicare, for a total bid rate of \$200. The total bid rate represents the cost of non-Medicare covered benefits (supplemental benefits) and lower member cost-sharing compared to Original Medicare. This amount is discounted by the \$100 Medicare Explicit Subsidy, leaving \$100 to be paid by the retiree as a monthly premium.

Despite paying secondary to Medicare on most medical claims, UMP total plan costs and member premiums are higher than the MA-PD plans. This is because UMP provides full coverage for certain non-Medicare covered medical services, reimburses members through the COB savings bank, and does not benefit from risk-adjusted CMS Part D subsidies and Part D pharmacy discounts. Part D plans are significantly advantaged over creditable drug coverage plans because there are several different sources of federal funding, as described earlier in this report (*Risk-adjusted direct subsidy, Federal reinsurance*, and *Coverage gap/manufacturer drug discount program*) that cover a large portion of drug costs and keep premiums low.

Chart 9 shows that even before the introduction of MA-PD plans in the PEBB Medicare risk pool, UMP Medicare had historically higher bid rates than the other plan offerings. High annual rate increases for UMP Medicare are expected to continue in future years, particularly if members continue to shift to the other plans.

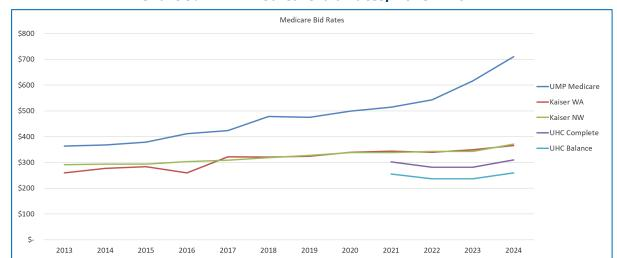


Chart 9: PEBB Medicare bid rates, 2013 - 2024

In 2023 there was a large outflow of members from UMP Medicare when the monthly premium increased by 20 percent, or \$73. As described earlier, the UMP Medicare bid rate is the projected average per member, per month cost for the members expected to be enrolled in the plan. For the 2024 UMP Classic Medicare bid rate development, HCA's contracted actuaries at Milliman used a clinical risk grouping tool to determine the relative health status and cost of members who stayed in UMP following the large enrollment shift in 2023. The analysis found that in 2023 relative to 2022, a greater proportion of less healthy members, that is, those who use more benefits, were retained in UMP Classic Medicare, which resulted in increased average projected per-member cost. As future UMP Classic Medicare rate increases are realized, additional loss of members from UMP is expected. This phenomenon is likely to continue to intensify future UMP Classic Medicare premium increases.

2018 Medicare portfolio expansion project

As a result of high and increasing UMP Classic Medicare premiums during the 2017 rate setting process for 2018 plan year premiums, the Legislature provided funding in the 2018 supplemental budget and directed HCA to analyze options for stabilizing costs in the Medicare portfolio. From mid-2018 through the end of 2019, HCA researched options to provide greater choice and value to PEBB Medicare retirees. The goal was to identify benefit options that would allow for lower retiree premiums and out-of-pocket costs, while maintaining comprehensive benefits with coverage levels like that of UMP. This led to an 18 month-long competitive procurement to contract with one or more MA-PD plans. There were two apparently successful bidders, and although contracts with both bidders were possible HCA was able to complete negotiations and reach an agreement with only one bidder for the 2021 plan year. Two UnitedHealthcare (UHC) MA-PD plans were then authorized by the PEB Board and added to the PEBB Medicare portfolio beginning January 2021.

Overview of CMS Medicare Advantage Program

MA plans are offered by private companies approved by Medicare, and they provide a member's Part A and Part B benefits. In addition, the plan may cover things that Original Medicare doesn't cover, like gym memberships, vision, hearing, and dental services.

This type of risk-based plan within Medicare had its beginnings in the 1980s and was introduced with the goal of reducing costs, improving choice, and enhancing quality, but MA plans have undergone significant policy changes since their beginnings.⁷

Over the last decade, enrollment in MA plans has grown considerably and in 2022 more than 28 million Medicare beneficiaries were enrolled in an MA plan (nearly half of the Medicare population).⁸ In total, 3,998 MA plans were available nationwide for individual enrollment in 2023, 228 more plans than were offered in 2022 and the largest number of plans offered since 2010. About 5 million beneficiaries were enrolled in Employer Group Waiver Plans (EGWP) through their employers or unions, comprising about 29 percent of total MA plan enrollment in 2021.⁹ Medicare Advantage enrollment is projected to increase to 60 percent of eligible Medicare beneficiaries by 2031.¹⁰

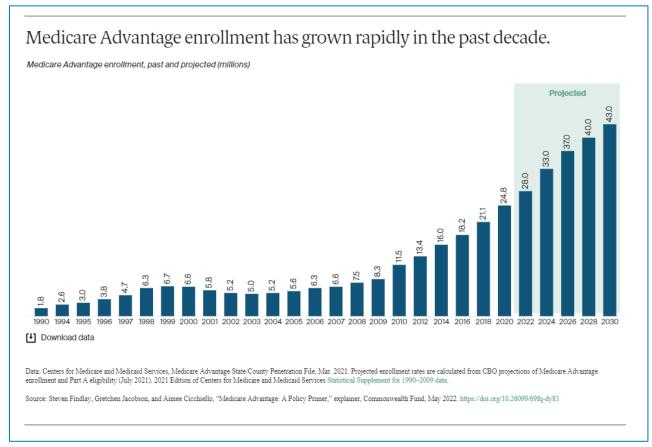
PEBB Retiree Medicare Benefits

December 1, 2023

Page | 26

 ⁷ Patel, Yash M., and Guterman, Stuart, The Evolution of Private Plans in Medicare, The Commonwealth Fund, December 8, 2017. The Evolution of Private Plans in Medicare (commonwealthfund.org)
 ⁸ Freed, Meredith, Biniek, Jeannie Fuglesten, Damico, Anthony and Neuman, Tricia. Medicare Advantage 2023 Spotlight: First Look. KFF, November 10, 2022. Medicare Advantage 2023 Spotlight: First Look | KFF
 ⁹ Better Medicare Alliance, March 21, 2022, Separating Fact from Fiction on Medicare Advantage EGWPs.
 Separating Fact from Fiction on Medicare Advantage EGWPs - Better Medicare Alliance
 ¹⁰ Medicare - May 2022 Baseline (cbo.gov)

Chart 10: MA enrollment 1990 to 2030 (projected)



Most MA plans (89 percent) include prescription drug coverage (MA-PDs), and in 2022, 69 percent of enrollees in MA-PD plans paid no premium other than the Medicare Part B premium. (KFF). MA plans are allowed to provide extra benefits that are not available in traditional Medicare and can use federal subsidies to help cover the cost of these extra benefits such as vision, hearing, gym memberships, telehealth, or dental benefits. Other extra benefits include over-the-counter items such as bandages, meal delivery, transportation, massage, and adult day health services. (KFF)

During the last five years, concerns about "widespread and persistent problems related to inappropriate denials of services and payments" ¹¹, ¹² have led CMS to issue new rules aimed at addressing some of these concerns. The new rules, issued by CMS on April 5, 2023, are intended to ensure timely access to care through utilization management requirements, protect Medicare beneficiaries from confusing and

PEBB Retiree Medicare Benefits

December 1, 2023

Page | 27

¹¹ Medicare Advantage Plans Often Deny Needed Care, Federal Report Finds - The New York Times (nytimes.com)

¹² Some Medicare Advantage Organization Denials of Prior Authorization Requests Raise Concerns About Beneficiary Access to Medically Necessary Care" (OEI-09-18-00260) (hhs.gov)

potentially misleading marketing, strengthen the Quality Star Ratings Program, advance health equity, and improve access to behavioral health care. 13

Historical and projected Medicare spending

According to the Medicare Trustees report (April 2022), Medicare spending on Part A, Part B, and Part D benefits in 2021 totaled \$829 billion, up from \$541 billion in 2011.14 Projected spending growth for Medicare is due in part to growing enrollment in Medicare due to the aging of the US population, increased use of services and intensity of care, and rising health care costs. (KFF). Spending on benefits in each part of Medicare (A, B, and D) increased in dollar terms between 2011 and 2021, but the distribution of payments by Part has changed over time. Spending on Part B benefits, including physician services, hospital outpatient services, physician-administered drugs, and other outpatient services now accounts for the largest share of total spending on Medicare benefits. (KFF) Spending on Part D prescription drug benefits has stayed roughly constant since the drug benefit began in 2006 and is expected to remain constant through 2031 as shown in Chart 11 below.

Spending on Physician Services and Other Medicare Part B Services Now Accounts for the Largest Share of Total Medicare Benefits Spending 37 % 39 % Part A 47 % 52 % Part B 41 % 12 % 13 % 11 % Part D 2031 2021 NOTE: Amounts in billions. Amounts include spending on both traditional Medicare and Medicare Advantage. KFF SOURCE: KFF analysis of Medicare spending data from the 2022 Annual Report of the Boards of Trustees of the Federal Hospital Insurance and Federal Supplementary Medical Insurance Trust Funds. • PNG

Chart 11: Spending on Medicare services by Part A, B, and D

History of Medicare Advantage plans within PEBB

Group Health Cooperative of Puget Sound (GHC) was one of the earliest staff model HMOs (where the HMO hires its own physicians) in the US and was offered as a Part C plan choice to state employees prior

PEBB Retiree Medicare Benefits December 1, 2023 -Page | 28

¹³ 2024 Medicare Advantage and Part D Final Rule (CMS-4201-F) | CMS

¹⁴ What to Know about Medicare Spending and Financing | KFF

to the creation of the PEBB Program. In 2003, GHC converted its Medicare+Choice plan to a MA plan with the establishment of the Medicare Modernization Act of 2003. In 2017, GHC was acquired by Kaiser Foundation Health plan of Washington and the plan was renamed "Kaiser Washington Medicare Advantage" and as of May 2023 had 23,294 total members. The Kaiser Medicare Advantage plan includes creditable coverage for prescription drugs, meaning that the plan offers prescription drug coverage at least as generous as a Part D plan, but with a formulary that is not governed by CMS rules. ¹⁵

Kaiser Permanente NW has offered a managed care plan to PEBB members since the 1990s in counties along the Columbia River that weren't covered by Group Health. In 2003 when GHC adopted the Medicare Advantage plan, Kaiser Permanente NW did the same, naming it the "Senior Advantage" plan. Today, the Kaiser Permanente NW Senior Advantage plan is offered in Washington counties not covered by Kaiser Permanente WA and select counties in Oregon. This plan also includes creditable drug coverage and as of May 2023 total membership in this plan was 2,343.

In 2021 UnitedHealthcare began offering two MA-PD plans within the PEBB portfolio after negotiating the benefit design with HCA and gaining PEBB Board approval in July 2020. The plan was designed to mirror UMP benefits as closely as possible. The pandemic limited HCA's ability to provide the kind of outreach it would have liked to provide when introducing a new plan (e.g., there were no in-person benefits fairs), and enrollment in the first year was low. As of May 2023, total membership in the two plans was 14,903.

Benefit of remaining in PEBB Medicare plans

As discussed above, SEBB and PEBB members have the opportunity, when they retire, to continue to receive medical benefits through the PEBB Program either through COBRA or, if they are eligible, through a PEBB Medicare plan. Because enrolling in Medicare can be a confusing process (as described in the findings from the listening sessions, discussed later in this report), and there are many options available to Medicare members in the individual market, the benefit of remaining in one of the plans offered through PEBB may not be evident to PEBB members. Nevertheless, these can be substantial and include the following:

- PEBB retirees have access to the state's Medicare Explicit Subsidy that subsidizes a portion of their monthly premium as described in RCW 41.05.085.
- PEBB retiree insurance coverage has less restrictive enrollment rules compared to individual MA/Medigap products. PEBB retirees can choose any retiree plan that is available, whereas a Medigap plan in the commercial market may deny their applications based on health status if they apply outside of their quaranteed issued periods.
- PEBB retirees will be covered if they meet the eligibility and enrollment requirements.

In addition, there are differences in the MA-PD and Medicare Supplemental Plans offed through PEBB versus in the individual market, including:

¹⁵ An MA-PD plan is required to offer a formulary governed by CMS' formulary rules.

MA-PD Plan:

- The PEBB MA-PD plan offerings are stable, unlike individual MA-PD plans which may terminate after the end of a plan year.
- Some rural counties in Washington have limited access to individual MA-PD plans. PEBB members who live in Klickitat, Pend Oreille, Lincoln, Skamania, Garfield, and Whitman counties each only have one MA-PD plan available to them through the individual market.
- There is no enrollment limitation penalty within PEBB as there is in the individual market.
- Although some of the MA-PD plans in the individual market have \$0 or low premiums, their maximum out-of-pocket costs can be as high as \$8,300. The PEBB MA-PD plan maximum out-of-pocket costs are no more than \$2,000.
- The UHC plans are rated 4.5/5 stars (a measure of quality). The individual MA-PD plans in Washington State are rated between 2.5 and 4.5 stars.
- PEBB offers both local HMO and extended PPO plans (nation-wide coverage) whereas the individual MA-PD plans offered in Washington State are either local HMO or local PPO.
- The Part D drug coverage offered by individual MA-PD plans has up to a \$505 deductible; the UHC plan offered through PEBB which has a \$100 deductible amount.

Premera Medicare Supplement Plan F/G:

- PEBB Premera Plan G has no health screening or pre-existing condition waiting period. An applicant who applies for a Medicare supplement plan in the individual market may be subject to a 90-day pre-existing condition waiting period with a 90-day look back period if they apply outside of their guaranteed issued period, such as during their Medicare initial enrollment period.
- The PEBB Medicare Supplement Plan G is one of the most affordable Plan G Supplement plans in the market.

HCA survey of PEBB retirees

In 2020, HCA surveyed PEBB retirees to gain a better understanding of their needs. The survey was made available on the HCA website over a three-week period in August 2020. To promote the survey HCA sent emails to PEBB retirees through the GovDelivery system and promoted it through stakeholders. The purpose of the survey was to hear what retirees' priorities were when it came to their PEBB health coverage, and to help HCA determine which areas to focus on to improve retirees' experience with the PEBB Program.

Responses were collected from 7,364 members, although not every member answered every question. More than 4,500 members provided narratives, which were reviewed and analyzed by HCA staff. The following is a summary of the survey responses.

The question "How could we improve your experience as a PEBB Retiree?" had 4,212 respondents with-34% reporting being satisfied, 29% feeling that improvements could be made to the cost of their benefits, 19% wanting improvements to coverage, and 18% listing improved customer service.

By far, the main concern of members responding to the survey was the cost of PEBB benefits, including the monthly premiums and the out-of-pocket costs. Out of 6,766 responses: 4,397 chose "Affordable monthly premiums"; 3,817 selected "Comprehensive benefits" including coverage for prescription drugs; and 3,583 selected "Affordable costs" (deductibles coinsurance and copays), as the top three priorities. (Respondents were allowed to select more than one priority.)

When asked to provide more detail, 929 members responded wanting better coverage for gym memberships (23%), prescription drugs (20%), vision (19%), dental (12%), and hearing aids (7%).

There were 767 responses identifying the types of customer service support they felt would improve their experience, with 30% identifying live customer service, 19% HCA communications, (15%) web customer service, 12% outreach/other, 11% enrollment, 9% plan communications, and 4% payment options. ¹⁶

HCA has incorporated these responses into annual planning cycles and has begun to implement several improvements which are detailed later in this report.

2022 Proposal to consider closing UMP Classic Medicare Plan

UMP Classic Medicare's premium increases had become an issue as early as 2016 when retirees, who are often on fixed incomes and particularly vulnerable to cost increases, began to raise concerns in public comment at PEBB Board meetings. In 2021, HCA staff began hearing anecdotally that in some cases the monthly premium for UMP Classic Medicare had exceeded the retiree's monthly pension income.

Given retirees' concerns about the cost of UMP, and projected increases in UMP premiums, in June 2022 HCA made a recommendation to the PEB Board to consider an orderly closing of the UMP Classic Medicare plan at the end of the 2023 plan year. After many PEBB members and stakeholders voiced their concerns with the possible closing of UMP, the PEB Board instead passed a resolution to "postpone action on closure of the UMP Classic Medicare plan until at least January 2024 to allow staff to interact in earnest with stakeholders."

In September 2022, HCA began working with the Stakeholders Medicare Coalition,¹⁷ to conduct a series of statewide listening sessions with PEBB retirees regarding their health benefits. Although the initial request

¹⁷ The Stakeholders' Medicare Coalition is made up of representatives from Retired Public Employees Council, Washington Education Association Retirees, Puget Sound Advocates for Retirement Action, Health Care as a Human Right, Washington State Alliance for Retired Americans, Washington State Senior Citizens Lobby, Social Security Works Washington, the Washington Federation of State Employees, and the Washington American Federation of Teachers. This Coalition includes a wide range of organizations who

PEBB Retiree Medicare Benefits December 1, 2023

-Page | 31

¹⁶ Source: PEB Board meeting Briefing Book January 27, 2021 (wa.gov) Tab 6. The high response rate requesting live customer service may have been a result of the pandemic, as such customer service delivery methods had been suspended for months prior to the survey.

was to offer six listening sessions with PEBB retirees, HCA ended up conducting 24 sessions. The Coalition and HCA developed a joint statement that read: "The UMP Classic Medicare is not closing and there is no recommendation, proposal, or intended action by current HCA Leadership for the foreseeable future, demonstrating HCA listens to and respects the voices of PEBB members."

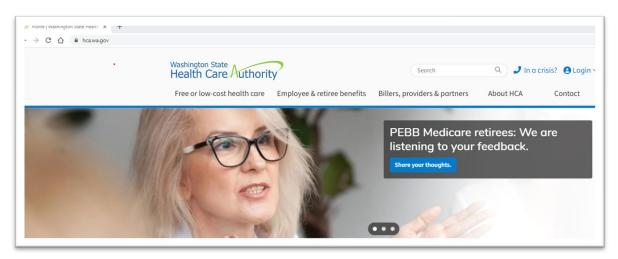
represent a significant number of the PEBB Program's enrolled retiree population, there are also a significant number of PEBB retirees who are represented by organizations that are not part of the Coalition (such as Washington State School Retirees Association (WSSRA), University of Washington Retiree Association, and Washington State University – Emeritus) and PEBB retirees who do not belong to any formal retiree organization.

PEBB Retiree Medicare Benefits December 1, 2023

Findings

2023 PEBB retiree listening sessions

From February 28 to May 31, 2023, HCA conducted 24 listening sessions with PEBB retirees to hear how the portfolio of PEBB Medicare plans might better meet members' needs. The sessions were facilitated by a consultant from Ernst and Young. Twenty of the sessions were conducted virtually, and four were conducted in person. Members were recruited largely through the Stakeholders Medicare Coalition and were able to sign up for their preferred session via the HCA website. Participants were sent a list of questions in advance that included what members liked about their current plan, what could be better, and how they like to receive communication from HCA.



Participation in listening sessions

Two hundred and sixty-eight PEBB members registered for the sessions, and 193 participated. After the initial five listening sessions, HCA researched the reasons why those who signed up may not have ultimately participated and learned:

- The sign-up process limited the number of attendees for each group, unlike other Zoom meetings
 that don't have a capped number of attendees. Although most of the registrants were able to
 access the meeting for which they had registered, it created some confusion and even impacted
 the observers from the Coalition and HCA for the first few meetings. The issue was identified, and
 participation instructions better clarified how to attend the meetings, which resolved the issue for
 the rest of the listening sessions.
- HCA determined that users were having trouble finding the original confirmation email that they
 had been sent, which has a unique login link. This was addressed by HCA resending the
 confirmation email with the unique link the day before the event.
- HCA attempted to contact anyone who had registered but hadn't logged in by the start of the listening session to help with technical issues. These contacts were made either by email or by

- phone, when possible. HCA also offered to help users sign up for a different session if they were no longer able to attend the one they had signed up for.
- In some cases, HCA learned that a registered attendee had changed their mind and didn't cancel their registration. Reasons included not feeling well, needing to focus on home repairs, or thinking that what they signed up for was a webinar. Some registrants never responded to the day of outreach. HCA was able to change the Zoom confirmation language to highlight how to cancel the registration if the attendee's plans changed.
- Some registrants had technical challenges that could not be resolved. In those few cases, HCA encouraged attending an in-person session if possible.

After discussion with the Coalition regarding recruitment efforts, HCA began connecting with retiree organizations such as Washington State School Retirees Association (WSSRA), University of Washington Retiree Association, and Washington State University – Emeritus (entities who are not part of the Stakeholders Medicare Coalition) to encourage attendance. HCA staff also reached out to Eastern Washington University, Central Washington University, and Evergreen State College to encourage retiree participation in the in-person sessions near those campuses, as well as in the online sessions. In addition, HCA created a script for the HCA customer service staff to use at the end of retiree phone calls and inperson lobby visits.

While most participants were in Washington, there were members with experience accessing PEBB Medicare benefits from Arizona, California, Florida, Idaho, Oklahoma, and Oregon. The ability to travel while maintaining coverage was often cited as one of the benefits of several of the plans. Although an effort was made to ensure broad participation from members in each plan, UMP and UHC members were slightly over-represented in the listening sessions, while Kaiser and Premera members were underrepresented. Of the 193 members participating in the listening sessions, 88 were in UMP, 46 in UHC, 32 in Kaiser, 15 were in Premera, and the balance was made up of participants who had not yet retired but were interested in learning what other members were saying about their plans in anticipation of signing up for Medicare. Members' experience with their plans ranged from as little as four months to as long as 40 years.

-

¹⁸ UMP membership is 42 percent of total PEBB members compared with 49 percent participation in the listening sessions. UHC membership is 13 percent of total PEBB members compared with 25 percent participation. Kaiser members are 23 percent of total PEBB membership compared with 18 percent participation. Premera is 20 percent of PEBB membership but only 8 percent of participation in the listening sessions.

Participation by Plan

100

80

60

20

UMP

UHC

Kaiser

Premera

Chart 12: Listening session participation by plan

Limitations

While the number of listening sessions offered many opportunities for members to participate, it should be noted that the opinions expressed through the listening sessions may not be fully representative of the PEBB membership overall. Recruitment efforts for attendees prioritized retirees from the Coalition's organizations, which worked with HCA over a series of months to create the format and content of the listening sessions. Members who are unaffiliated with the Stakeholders Medicare Coalition participating retiree associations may not have been aware of the sessions and so were less likely to participate. In addition, although most of the sessions were held online, which provided access to members regardless of where they lived, it limited participation to members who have access to a computer and who are comfortable using Zoom technology. The in-person sessions were held in four locations across the state to allow face-to-face participation from members in different regions, however, lack of transportation may have been an issue for some participants. In addition, the UHC enrollees had at most two years with the plan (and many had only four months of experience), so comments, both negative and positive, may reflect limited experience with that plan.

Qualitative analysis - themes from the listening sessions and public forums

Comments from the listening sessions were categorized into themes using the affinity diagram methodology, where comments are organized into groups or themes based on their relationships. Representative quotes from participants are included to demonstrate member feedback on their needs, expectations, understandings, and desires for improvement. The full set of summary notes from the listening sessions, including additional comments from the Coalition, is included in the appendices. Summary comments and themes from the listening sessions are shown below first, by health plan, and then, by overall theme.

Health Plans

Kaiser

Positive Comments: Members reported that the plan offered good coverage and felt they paid very little out-of-pocket even though they had received very expensive treatments. They felt the prescription drug cost was affordable and liked the fact that they only had copays when seeking specialty care. One person described it as a "self-contained system" with all the coordination between providers done internally rather than the individual having to do it. Members liked the coordination and that they can get their lab tests, x-rays, and prescriptions done in one place.

Negative Comments: A few members reported having been with Group Health previously and when it was acquired by Kaiser, they felt that the quality of care had declined. Members commented on limited provider availability and reported that wait times to see a doctor or get a response can be long, sometimes as long as one or two months to get an appointment, and there is no guarantee that you can see your primary care physician. Seeing a new doctor who is unfamiliar with your needs for each appointment is a concern.

Some members felt that decisions were not made locally but with Kaiser in California. Several members expressed disappointment that they were unable to have the same coverage in other states, even though Kaiser has a presence there, and there was some confusion about the difference between Kaiser Original Medicare and Kaiser Medicare Advantage plans.

Members in rural areas expressed frustration with the mail order prescription service known as "First Fill" and worry that they can't talk to their local pharmacy as they once could. ¹⁹

¹⁹ Kaiser Permanente WA's First Fill Program was designed to be safer and more cost effective for members by requiring that maintenance drugs—those for long-term use—would be filled via mail order. The policy stated that members could fill their first prescription at any in-network pharmacy, where pharmacists could review the prescription to ensure members avoided negative drug interactions and other risks, but subsequent refills must be filled via mail order or at a Kaiser Permanente retail pharmacy. This allowed the use of generic drugs when medically appropriate and allowed Kaiser Permanente Washington to negotiate better drug prices. The program was removed for the 2024 plan year because of member dissatisfaction and the inherent risks of delivery via mail for rural members without secure mail drop points.

Premera Plan F/G

Positive Comments: Members felt that the plan had good coverage, and liked the fact that there are no deductibles, you never have to worry about copays, and it is affordable. They liked the flexibility the plan offers in seeing physicians, and several reported that they haven't had any issues. Members liked that it was a "traditional Medicare" plan. One person reported having a rotator cuff injury and was able to go straight to an orthopedic surgeon without seeing their family doctor first. They were able to get an MRI within two days. Another participant noted that the lower cost of premiums made the cost of eyewear more affordable.

One of the members felt that "Plan G does not get adequate exposure (i.e., positive promotion); after the deductible it pays everything...PEBB needs to do a better job getting information out about Plan G."

Negative Comments: Several members felt that the "benefits were skinny," and wished the plan covered things such as hearing, vision, a gym membership, and naturopathy.

Members did not like having to wait for approval to get a referral, and although they liked being on "Original Medicare" they did not like the fact that they must sign up for a separate Part D plan, which is not available through PEBB, and a separate dental plan. They felt that signing up for those additional plans and then managing multiple bills is challenging.

Uniform Medical Plan

Positive Comments: Members liked the dependability of the plan and the fact that it can be used anywhere. They felt secure that any health care needs will be taken care of.

"You don't need to worry about what will be paid or not. Health is stressful enough."

There is no delay in treatment. They felt that it provided excellent access to providers, with a minimum of pre-authorizations, denials, and appeals. Several stated that it had been important to have UMP as they or their spouses experienced serious health concerns. They liked that it offered a seamless transition between coverage as an employee and coverage as a retiree, and coverage includes benefits that Medicare does not cover, including chiropractic, massage, acupuncture, ²⁰ vision, and hearing aids. Participants felt that the travel coverage was good, and several mentioned that their physicians are happy that they have UMP coverage since Regence is known to pay physicians promptly.

The UMP members felt that the drug coverage was good, and at least one member indicated that they were on a medication that is effective for them and that only UMP covers it. For the most part, members reported receiving good customer service when they called the plan, and they appreciated the relative ease of getting reimbursement for services such as naturopathy, and physical therapy. Participants liked

-

²⁰ Starting in January 2020, Medicare began covering acupuncture for low back pain. Acupuncture coverage (medicare.gov)

the fact that UMP is a state-sponsored plan, and not operated by a private, for-profit company because they are concerned about what they see as an increase in the privatization of Medicare. Finally, participants liked that UMP is "traditional Medicare" and does not have the incentives that some MA plans are perceived to have to deny coverage.

Negative Comments: Many UMP members reported that they felt that the cost of premiums was high, although some members felt that the value they received was worth the cost. A few members said they want the best coverage they can buy, even if they must pay more. As one member put it, when asked what could be better about UMP: "The cost, but I wouldn't trade benefits in order to lower costs."

A few wondered why UMP was so expensive and if it was worth the cost. Some said that the increasing cost of the premiums had driven them to try out another plan, even if only temporarily. Many of the participants attributed the cost of the premiums to the fact that UMP does not receive the same federal subsidies that the Medicare Advantage plans enjoy and would like to see HCA and their legislators work to try to fix what they see as an unfair playing field. They objected to what they see as the privatization of a federal program and were concerned that this was the direction that Medicare was taking.

A few members had concerns about the length of time to get an appointment, although acknowledging that this may be due to provider shortages. In a related comment, one member said that there were no massage therapists in their area who would take UMP because the provider payment is so low, and another felt that UMP requirements for mental health counselors to continue to qualify made it more difficult for their provider.

One member was unhappy with the process they had to go through to get the right medication but felt this might be an issue that needs to be addressed at the federal level.

Some said that they would like to see an improved vision benefit, that dental services should be offered, and they wished that the plan offered a gym membership.

United Healthcare

Positive Comments: Although most members had relatively little experience with this plan since it has only been offered since 2021, many reported positive experiences with the plan. They liked the lower premiums, that they could keep their same doctors, and coordinating services is easy. They liked the \$0 copays, the massage benefits, and the gym benefits. As this was a new plan, several members said they had worked hard to understand what would be different from their previous plan, and what they would be missing by not being on UMP. One member indicated that so far, they have been able to see any doctor that they would have seen on UMP.

Several members expressed appreciation for the state offering an MA plan.

• "The state has done a great job of negotiating an MA plan to give us some good benefits. Some of them are better than UMP."

One member said they were grateful that the state was offering the MA plans, since the costs are lower than what is available in the general market. But some members felt that they did not completely

understand what was in these offerings. Also, since the plan is so new, there was some skepticism that the plan would turn out to be as good as it initially appeared.

• "The power of a very large group and the negotiation power has been great. So far so good. Check back with me at the end of year."

One member said they always had UMP but switched in January to UHC and had no adverse issues with the plan. The cost is much lower than UMP and all their doctors are in network. Another member said they had a lot of referrals for tests with no denials from UHC. One member who "almost exclusively used alternative health care providers" said that they were "thrilled that UHC covers chiropractic, acupuncture and naturopathy pretty completely." Another member said that they wished they had switched to UHC when the plan first became available.

• "It has been a godsend because my wife and I had serious health issues, and the coverage was phenomenal."

Negative Comments: Members expressed frustration with UHC customer service and criticized the fact that there was not a dedicated phone line as they had anticipated. Some said that the customer service representative had no special knowledge about the plan and couldn't answer questions and that it was hard to get information about prescriptions. Several members had negative experiences with the Optum mail order through UHC. They described errors in filling the prescriptions and mailing them to the members, although they have used mail order successfully in the past. Although some members reported satisfaction with the coverage, and reimbursement process for services such as massage and naturopathy, others cited it as a frustrating experience with reimbursement taking a long time.

Some members said they were uncomfortable with the fact that UHC is a for-profit insurance company and that they were in essence giving money to a private company. A few members noticed that their medication copays were higher than when they were on UMP.

One participant said they were not happy with the plan as the gym membership was not useful to them. They were told that the plan would reimburse them for physical therapy with massage but then they were reimbursed for less than what they paid, which felt like a "bait and switch."

A few participants said they felt overwhelmed with the amount of information from UHC in the form of calls, emails, and mail. These included requests to check in to make sure medications were being taken, and requests to send out a doctor and a nurse for an in-home visit.

Additional themes from the listening sessions

Assistance in plan selection

One common theme throughout the listening sessions was the desire to have more information to compare plans, and more assistance in understanding which plan to select. It is worth noting that the in-person benefit fairs, that are normally held in October and November of each year, were suspended for two years during the pandemic emergency and retirees, who normally attend these to learn more about the plans, had to find other ways to get assistance in plan selection.

Also, PEBB has a policy of passive enrollment, i.e., if you do nothing during open enrollment your plan choices remain the same. Until members were faced with a steep increase in UMP premiums for 2022, they were less inclined to want to consider changing plans and weren't seeking information on the plans either from HCA or other sources. Finally, retirees who were considering changing plans were unfamiliar with the new UHC plans and required more assistance before deciding if this would be a good choice for them.

Members wondered about the differences between HMOs and the other plans and wanted help in understanding how the prior authorization process worked. A few members wondered why they should stay with a PEBB plan and not use a market-based plan, particularly since they are told that if they leave PEBB they can never come back into it. The SHIBA Program, the WEA and RPEC were all mentioned by participants as valuable and trusted sources of information when deciding what plans to choose. At least one former SEBB member recalled having an interactive plan selection tool available when SEBB was initially launched and suggested that something similar might be helpful for PEBB retirees. A few participants had the inaccurate perception that if they changed from UMP to another plan, they could never re-enroll with UMP.

- "When the UHC plan came out in 2022, I was trying to figure out how the two plans (UHC/UMP) could be so comparable and such a difference in cost. I couldn't find anyone to talk to and PEBB didn't have any guidance either. So that was a concern."
 - Members said that open enrollment was a confusing time; it is difficult to change plans and the timing is bad because of the conflict with the federal Medicare open enrollment and the holidays. It is frustrating that there are only twenty working days in November and the forms must be *received* by the last day of the month. They appreciated the Zoom webinars that are presented to retirees and being able to attend an in-person benefit fair.
- "The open enrollment period is very short, and I would like to have more time to consider options.
 Alerting people to something earlier would be a good idea. HCA should provide something three months in advance that compares plans."
 - One participant said that they appreciated dealing with the HCA customer service and found that dealing with a live person was more helpful than just having the online forms. However, some said that the wait times to speak with an HCA representative are very long.
- "It's a foregone conclusion that you are going to be on hold with PEBB because there are not enough people to answer questions."
- "I had to call PEBB with some questions when I was first retiring, and I was on hold for 1.5 hours. A call back system would be great."

Medicare Enrollment

A common theme among participants was that the process of retiring and signing up for Medicare with the federal government and separately with the state for the PEBB health plans was confusing and overwhelming. Members were sometimes surprised that they were now writing several checks for their coverage to Medicare, HCA, and for their life insurance. The process of

retiring and signing up for Medicare left many participants feeling confused and anxious. As one participant said: "Lots of effort is made to try to prepare people and [provide] options but [HCA] should provide an overall sense that it's not going to be like it was, [it's] going to be really different, so people are not so shocked with the complexity." Another member felt that "the sign-up process with PEBB is a complete and total labyrinth."

- "It's the signing up for me. I was panicking with the wording on how to sign up for insurance. I
 wish I just got a postcard that said, 'this will be seamless, you had Medicare before, and you will
 still be on UMP."
- "I retired from teaching in September 2022, and I found it to be one of the most confusing processes. Especially the health insurance part. I thought I would be eligible for Medicare, and I would need to purchase additional insurance. I don't understand the Medicare Advantage. Deductions are taken out from Medicare and my health care premiums. I understand that MA is Medicare. It's Medicare Part C so it covers drugs and throws in some other things like glasses and maybe dental. I'm not clear what I'm buying."

Communications

In addition to wanting to understand the plans and have better comparisons of the plans, members said they were surprised to find out that HCA was planning on closing the UMP Classic Medicare plan and only found out through their retiree association. They were surprised that the information on discontinuing UMP was not in the PEBB quarterly newsletter.

Multiple attendees stated that they preferred email communications, but there seemed to be a consensus that mail was important too, since they like to retain the hard-copy information that HCA sends out so they can refer to it later. Emails tend to get lost.

- "Having something arrive in the mail, I pay attention to that. But I also appreciate getting email reminders."
 - While some felt the website was helpful, others felt it was cumbersome and difficult to use.
- "The HCA website is hard to manage and not very user-friendly. It is hard to get to where you want to go; hard to find things."
 - Participants felt that significant changes in plans or rates should be communicated via mail.
- "Retirees have more medical issues and have a bigger stake in these decisions. If there's something really important that people need to know (rates or plan no longer available) it should be in a letter not email."
- "I'm a tech person but I like paper, I don't like backing things up to the cloud. I appreciate hard copies, but I don't have to have them."
- "I am a Luddite. I feel that way about most electronics. It doesn't mean it shouldn't be used. Most things I get that I want to keep, I print it."
- "Emails with very clear subject lines would be helpful."
- "Every person's needs are different. What I think would work is a good website to start with. A lot of specificity so you can drill down into a subject as far as you want."

Medicare Advantage plans

Some participants expressed the desire to have a health plan that is "consumer oriented rather than profit centered" and are concerned that Medicare is forcing people into MA plans without their knowledge. One member expressed concern about what they saw as an increase in the ACO REACH program²¹ and the fear that "Wall Street taking over Medicare would result in higher costs." Several members who attended the listening sessions expressed the concern that Medicare seems to be headed toward more privatization.

- "When you are part of an MA plan, the money is going into private pockets and not back into the system and I don't like that. I don't want to go back to what it was before the Affordable Care Act when it was all private."
 - One member said that they wanted "traditional Medicare run by a not-for-profit company that is more in line" with their values. Several members cited newspaper articles indicating that UHC and other MA plans were under investigation for incorrect charges and billing practices. One member said they were concerned that the low rates currently charged by UHC were a loss-leader to grow their membership within PEBB and that they will increase their premiums later.
- "I don't trust United. The media is full of stories about the company not being trustworthy. I am
 concerned that if UMP goes away, UHC will be more expensive and less trustworthy. I want the
 state to do whatever they can to advocate for subsidies from the federal government for UMP."
- "We need to be equal with the private sector. They shouldn't get a handout that we don't get."

Provider availability

Many participants shared their challenges related to the healthcare system in general. These comments were not attributable to a specific health plan but seemed to be a common theme across all the plans. Access to providers can be challenging in certain communities, but especially in rural areas where it can be hard to find a physical therapist. A few members expressed concern that providers aren't available for people on Medicare because Medicare doesn't pay doctors enough.

• "There is a dearth of doctors and providers; there is a loss of specialists. You need to take care of yourself. How about the people who are incapacitated; how are they dealing with this, if I am having issues?"

PEBB Retiree Medicare Benefits
December 1, 2023

– Page | 42

²¹ The Accountable Care Organizations Realizing Equity, Access and Community Health model, (ACO REACH), encourages health care providers to form an Accountable Care Organization to improve care and manage costs for patients. In this model, participating providers accept Medicare claims reductions and agree to receive at least some compensation from their ACO. The model puts a strong emphasis on health equity and ACOs have to develop a plan for health equity. Beneficiaries in ACO REACH keep all of their rights, coverage and benefits and can see any willing Medicare provider. ACO REACH Brings Next Era of Medicare Payment Models (ajmc.com)

Preserving UMP

Members expressed concern about the possibility that the plan they had always relied on would not be available in the future and they want to preserve it.

- "I was distraught when I thought UMP wouldn't be available. It is a godsend, and I don't want it to go away."
 - A few members said that, although the UMP Plan was more expensive, they were willing to pay more for quality care. A few members suggested using higher drug copays to help keep costs lower in the UMP plan.
- "I chose to work for the state because of the medical and retirement package; enjoyed state service but it was part of the tradeoff for lower salary to have better retirement benefits."
- "Cost is my biggest concern. I have worked since I was 15 years old and I saved and I contributed to my savings plans, I paid for myself to get through school. I've been fiscally responsible and even with that, is the money that we've saved going to last?"
 - There was a sense that the subsidies received by the MA plans presented an unfair advantage and the belief that the state-sponsored plan should receive those same subsidies.

Listening sessions

Several participants said that they appreciated the opportunity to provide feedback directly to HCA via the listening sessions, and wondered how the listening session feedback would be used to improve services and address their concerns.

- "Thanks for being receptive to the concerns about losing UMP and doing these sessions and getting feedback."
- "I appreciate the listening sessions and because I am in Kentucky and can't participate in person it gave me a chance to give my input."
- "I debated if I knew enough to participate in the listening session and I was anxious and not sure what I was going to say, getting all the materials, etc. But I really appreciate the process and I've learned a lot."
- "I do appreciate how thorough PEBB is to keep in touch. There is a sincere desire to know how we feel about the plans. And I feel like I am being heard. I don't expect miracles, I do expect to be treated with respect and I am getting that."

Public forum comments

HCA held a series of three public forums in April and May 2023. Like the listening sessions, participants were recruited largely through efforts by the Stakeholders Medicare Coalition and participants could sign up through the HCA website. The forums were not as well attended as the listening sessions: out of 90 open slots, 17 members participated in the forums. The format of the meetings differed from the listening sessions in that, although the Public Forums were held using Zoom, the sessions were not facilitated and allowed the speaker three minutes to deliver any message of their choosing. Nevertheless, many of the themes were like those in the listening sessions.

Assistance with plan selection

- "We want more information about the ways to change from one plan to another, and what points to consider before changing."
- "We need people on the phone and in person, as well as the web to provide information about these changes that people are trying to make."
- "HCA could provide more information about prior authorization and provide links to prior authorization policy for different plans in the newsletters on the rates. They should include the denial rates for claims for each insurer."
- "Overall, my ask is that HCA provide more information that is clear and complete to make appropriate health care choices."
- "We need better education about plan choices."
- "The good thing about HCA is if you are placed on hold or have trouble with the website, you can go down to their headquarters and see someone face to face. I got my questions cleared up right away."

Medicare Enrollment

- "It was challenging, and the premiums are much higher than were paid as an active employee".
- "There needs to be more clarity for people who plan to continue working...I have an MBA and I
 want to cry sometimes with how complex and difficult it is. I wonder how many people out there
 just give up."
- "We need better education for those near retirement to choose the best plan based on lifestyle, such as traveling or living in two states."
- "It was never explained to me that as a retiree I now pay about four times as much as I paid in premiums as an active employee."

Medicare Advantage

- "It is a fact that Medicare Advantage plans are profit driven. UHC only adds to the confusion; several friends thought Medicare Advantage was real Medicare."
- "What is being done to educate the Washington federal congressional delegation about the fact that UMP Classic Medicare can't get the same subsidies given to Medicare Advantage plans?"
- "Private equity is destroying the health system in this country."

Preserving UMP

- "UMP premiums are the highest, but don't let that scare you. It has worked for my wife and I...coordination with original Medicare works seamlessly."
- "I would like to see UMP cost less."
- "I like what I have, and I want to keep it. I have friends who switched to the United Healthcare plan, and they will live with it for a year and then tell me what to think about it."
- "A COB plan should always be part of the portfolio."

Concern about costs

- "I am paying so much [for the Kaiser plan] but it is not clear to me what I am getting for that money compared to the marketplace plans."
- "What steps are being taken by HCA to decouple the pharmacy benefit from UMP?"
- "Are a small group of people taking very expensive drugs, driving up the cost?"

UHC

- "The process for establishing naturopathic doctor claims reimbursement has to be fixed; it is totally broken...Naturopaths won't bill United directly, so you have to pay and get reimbursement."
- "I have specific concerns about United's customer service...They should have specially trained agents for PEBB Complete and PEBB Balance."
- "It seems very patient centered. There are more resources like gyms and home health visits...I have never had an issue with accessing the plan and I have seen specialists. All of my providers are covered. I never had one who didn't accept the plan."

Listening Sessions

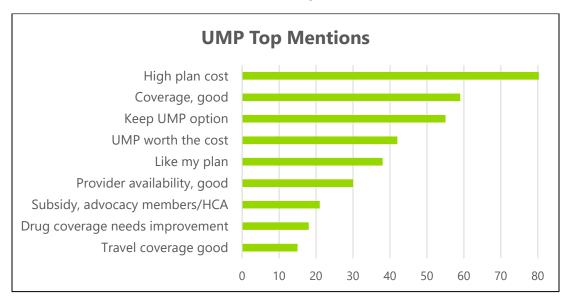
• "It is a disservice to not have the listening sessions recorded or notes not taken by an unbiased professional notetaker or scribe".

Quantitative Analysis

Each comment in the final version of the summary notes from each of the listening sessions was categorized in several ways: Plan Type, Statement Type, and Message Category. Plan Type aligned statements with the relevant plan type or category of question from the listening session. The options included UMP, UHC, Kaiser, Premera, General, Communication, and Motivation. The Statement Type categorized statements based on whether it was Positive, Negative, or Neutral. Message Category involved sorting statements into options, such as "High plan cost" or "I like my plan." After the categorizing of all the statements, results were tabulated, and charts created to highlight the most frequently mentioned messages received from the participants.

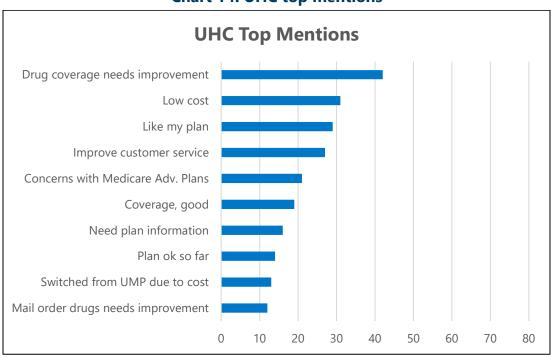
It is important to note that these charts display the messages with *the highest frequency of mentions, not necessarily the number of participants who mentioned it.* This limitation, along with those mentioned at the beginning of this section related to participant self-selection, should be considered when drawing conclusions from the data. While not statistically significant, the data in these charts is nevertheless both representative of the responses from the participants in the listening sessions and is consistent with the themes from the qualitative analysis.

Chart 13: UMP top mentions



UMP members feel their plan is costly but want to keep it as an option. They feel that the coverage is good, they like the plan, and feel that UMP is worth the cost. They like the provider availability but feel that UMP has an unfair disadvantage compared to the MA plans because it is unable to receive the federal subsidies that they receive. Members like the travel coverage. They feel that the overall cost of prescriptions is driving up the cost of the premiums.

Chart 14: UHC top mentions



UHC members felt that the drug coverage was more costly than they expected (coinsurance vs. copays)²² and were unhappy with the Optum Rx administration. They liked the low cost of the plan, and in general, said they liked their plan. They would like UHC to improve its customer service, but felt the coverage was good and that the plan is okay, although their experience with the plan is short. Participants had concerns about MA plans in general and felt that UHC had a little too much outreach. A number mentioned that they switched from UMP due to cost.

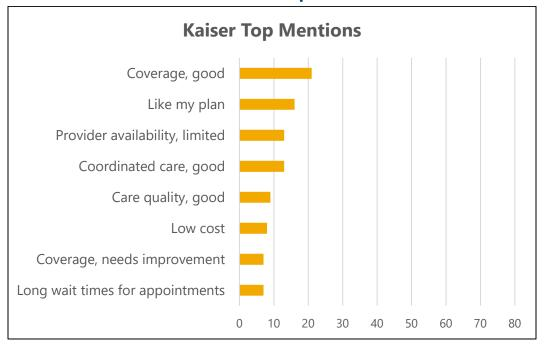


Chart 15: Kaiser top mentions

Kaiser members felt that their coverage was good, and they said they liked their plan because of the coordination and quality of care, and the low cost. They had concerns about provider availability and the coverage and felt that appointment scheduling was challenging with long wait times for appointments.

²² UHC pharmacy benefit design initially included coinsurance, where the member pays a percentage of the cost of the drug. This was changed to a copay, where the member pays a set amount for the drug, e.g., a \$5 copay, to provide members with greater certainty about their out-of-pocket costs.

Premera Top Mentions Coverage, good Like my plan Drug coverage good Need plan information Low cost Provider availability, good Drug coverage/cost, needs improvement Plan comparisons Switched from UMP due to cost Plan ok so far 0 10 20 30 40 50 60 70 80

Chart 16: Premera top mentions

Premera participants liked their plan overall, felt that the coverage was good, the plan is low cost, and the provider availability was good. They don't particularly like the fact that they must separately purchase a Part D drug plan. A number had switched recently from UMP and felt that given the short time they had been on the plan, they felt it was okay.

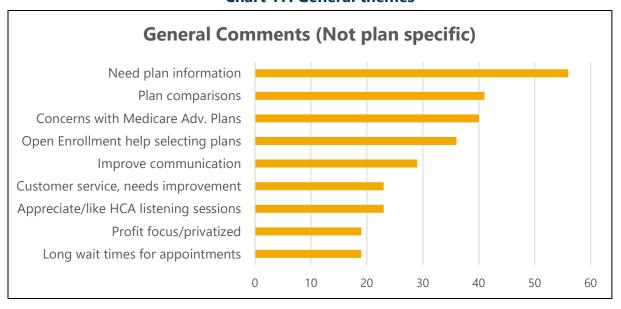


Chart 17: General themes

Participants mentioned that they had concerns about MA plans, which they see as a move toward the privatization of Medicare. They would like to have better communication, more information to be able to

compare the different plans and would like to have help during OE in selecting or changing plans. They appreciated the listening sessions and appreciated that HCA and PEBB had negotiated better plans than they could get on the individual market.



Chart 18: Motivation for listening session participation

Participants mentioned that they appreciated the listening sessions and being able to provide input to HCA. They were not happy about the proposal to close UMP and appreciated that their retiree associations were able to share information with them. They felt strongly about the impact that health care has on their lives and would like to see members and HCA work together to improve communications and improve the plans.

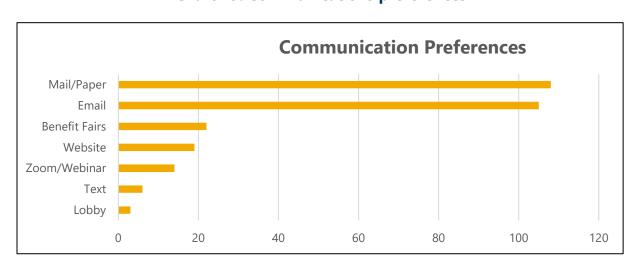


Chart 19: Communications preferences

Many participants indicated they appreciated all the different ways that HCA communicates with members, including paper/mail, emails, website, videos, the HCA lobby, in-person events (e.g., benefit fairs), and online events (webinars). They want HCA to continue using all these communication methods. Most participants indicated a preference for receiving communications through both paper and email. Some participants felt it was important to bring to HCA's attention that there are retirees who do not use computers or access the internet. For this group, receiving information through paper communications was deemed crucial and valuable.

Participants also identified some areas for improvement, including:

- Emails should include HCA in the subject, so that member knows the email is from HCA.
- Emails should provide links to where to find additional information on the HCA website.
- Communications material should be plan-specific.
- All newsletters should include retiree-specific information.
- Improve website navigation.
- Improve plan comparison information.
- Improve open enrollment processes, communications, and support.
- Improve customer service (i.e., HCA and plans).

50 State comparison of state-sponsored health benefits for public sector Medicare retirees report

The budget proviso requires HCA to "conduct an analysis of government self-insured plans with benefits that are equal to or richer, and with more affordable premiums, than Uniform Medical Plan Classic Medicare." HCA received assistance on this analysis from its contracted actuaries at Milliman, who maintain a proprietary data library with information on state-offered health plans in all 50 states. The full report is available in Appendix 3. The slide deck of the report that was presented to the PEB Board in June 2023 is included as Appendix 4.

Milliman researched how other states provide health benefits to state government/public sector retirees who are enrolled in Medicare, including the types of plans that are offered, the benefits that are covered, premiums, and whether and how states provide subsidies. At a high level, the report found that there is great variability in employer-sponsored supplementary Medicare coverage for state retirees. Few states offer self-insured COB plans, and none have benefits equal to or richer than UMP Classic Medicare with lower premiums. Washington is unique in that it is the only state offering every type of employer-sponsored Medicare plan identified in this analysis.

Employer sponsored health benefit options for Medicare retirees

Employers have several options for offering health benefits to retirees who are enrolled in Medicare.

Medical

 Coordination of coverage plans pay secondary to Medicare for services covered by Original Medicare, which includes Part A and Part B. Part A covers hospital care and Part B covers doctor visits (as well as durable medical equipment, vaccines, and infusion therapies). These plans often, but not always, mirror coverage provided to employees and may also include pharmacy coverage.

- MA plans cover all services under Parts A and B of Medicare. They usually include additional, non-Medicare benefits and often also include pharmacy coverage under Part D.
- Medicare Supplement plans cover some degree of member cost-sharing under Original Medicare and do not include pharmacy coverage.

Pharmacy

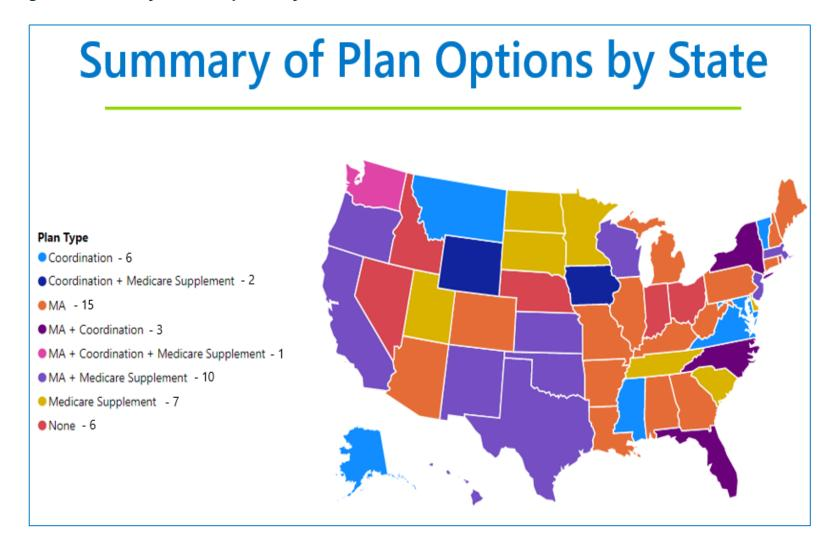
- States may offer medical plans with or without prescription coverage, or standalone prescription drug plans under Medicare Part D.
- States can provide pharmacy coverage through a self-insured or fully-insured Part D prescription drug plan, which has a standard benefit design defined by CMS with the option of enhanced coverage. Part D plans can be standalone or integrated with medical coverage and are administered by private insurance companies or pharmacy benefit managers.
- States can also provide pharmacy coverage that is not through Part D and that is integrated with medical coverage. If the prescription drug coverage is at least as rich as the standard Part D benefit it is considered creditable and may be eligible for the RDS.

The map shows the distribution of Medicare retiree plan types by state. Twenty-nine states have MA plans, twenty states have Medicare Supplement plans, and twelve states have coordination plans. Of the six states without plan options for Medicare retirees, three offer a subsidy through a Health Reimbursement Account (HRA) that retirees can use to purchase coverage through the individual market.

For states that offer retiree plans, the average number of plans is approximately four, but the range is one to twenty. Washington's offerings are slightly higher than the average (excluding the Kaiser WA Original Medicare plan and the grandfathered Medicare Supplement Plan F, which is not open to new enrollment). Greater plan choice appears to correlate with larger retiree populations and/or regional availability of plans.

Many states choose to offer plans that are fully-insured. MA plans are always fully-insured, but Medicare Supplement plans may be fully-insured or self-insured. Twenty states have only fully-insured plans and eleven states have both fully-insured and self-insured plans. Thirteen states have only self-insured plans that are coordination plans or Medicare Supplement plans. As stated previously, there are six states that do not offer any plans to Medicare eligible retirees. Fifteen states offer only an MA plan to their retirees, and fourteen states offer a Medicare Advantage plan along with another type of plan (either Medicare Supplement or coordination plan[s]). Washington is the only state that offers all three types of plans to its retirees: MA, Medicare Supplement, and coordination with Medicare (COB).

Figure 8: Summary of Plan Options by State



Benefits and premiums

The study found that benefit provisions vary widely according to factors such as whether a plan has a narrow or broad network; the cost-share structure, including deductibles, out-of-pocket limits, and coinsurance or copays; and the services that are covered. As mentioned, some states do not offer any plans to public retirees.²³

In addition, there is wide variation in the amount of premium charged to public retirees. The total premium is the entire monthly amount charged by the insurance carrier or set by an employer for a self-insured plan; the retiree premium is the monthly amount charged to retirees who enroll in the plan. These may be the same or they may be different if an employer offers a contribution toward the premium. State subsidies, if available, may take the form of a fixed dollar or fixed percentage of total premium regardless of what plan a member selects, or may vary based on the cost of the plan, the type of plan, a retiree's years of service, or other factors. The fixed contribution approach is the most common, and this is how the explicit subsidy is set by the Legislature in Washington.

The median total premium for all MA plans was \$200 with a minimum of \$0 and a maximum of \$625. For Medicare Supplement plans the median total premium was \$411 with a minimum of \$96 and a maximum of \$660. Coordination plans had a median total premium of \$462 with a minimum of \$213 and a maximum of \$699. The lowest cost coordination plan with a \$213 total premium does not include prescription drug coverage.

Table 8: Summary of total 2023 monthly premium by state (before employer contribution, if any)

	Medicare Advantage	Medicare Supplement	Coordination with Medicare
Median	\$200	\$411	\$462
Minimum	\$0	\$96	\$213*
Maximum	\$625	\$660	\$699

Note: total premium costs were unavailable for NY, PA, and GA. Benefit coverage levels varied across states and plans significantly.

Overall, this shows that the MA plans have the lowest premiums, the Medicare Supplement Plans are in the middle, and the Coordination plans have the highest premiums. While it can be helpful to do this type of summary comparison, costs do not necessarily reflect the richness of benefits for each plan. Benefit coverage levels vary significantly, and premium costs are influenced by a multitude of factors including

^{*}Lowest cost plan does not include prescription drug coverage

²³ Among all large firms offering health benefits to current workers, only 13 percent offer retiree health benefits to Medicare-age retirees. Section 11: Retiree Health Benefits – 10020 | KFF

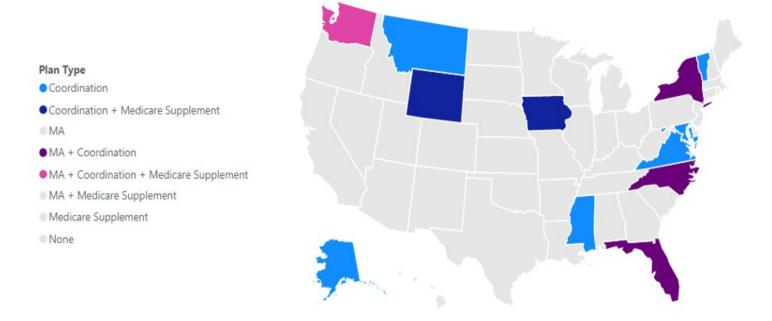
federal subsidies, relative cost of health care, negotiated allowed amounts, population demographics, and more.

States with coordination plans

Twelve states have at least one plan that coordinates benefits with Medicare through Coordination of Benefits (COB), Maintenance of Benefits (MOB), or carve-out provisions: Alaska, Florida, Iowa, Maryland, Mississippi, Montana, New York, North Carolina, Vermont, Virginia, Washington, and Wyoming. All these plans are self-insured. Only six states have COB plans as defined earlier in this report: Florida, Mississippi, Montana, Virginia, Washington, and Wyoming.

Figure 9: States with Coordination Plans

States with Coordination Plan(s)



An exact comparison of benefits provided by the COB plans in these states presents a challenge because of the many differences in COB provisions and how the plans are administered. For example, the COB savings bank is a unique feature of UMP that typically results in a full reimbursement of the UMP deductible and zero out-of-pocket costs. This is not reflected in the plan benefit design. Pharmacy is another area where benefits are difficult to compare because of the different tier structures and cost-shares. The following chart shows the 2023 total premiums for the six states that offer Medicare COB plans, broken down by retiree premium in lighter blue and state contribution in darker blue, where applicable. Only Washington and Wyoming have state contributions toward premiums.

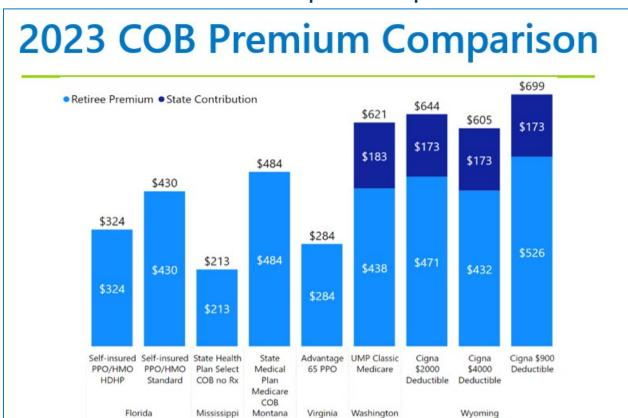


Chart 20: 2023 COB premium comparison

Total monthly premiums for these COB plans range from the lowest at \$213 (Mississippi) to the highest at \$699 (Wyoming). The state with the lowest premium (Mississippi) does not include prescription drug coverage, and the state with the highest premium (Wyoming) has significantly higher deductibles than UMP Classic Medicare. Of the three states with COB plan premiums that are lower than UMP, Florida's plan is a high-deductible plan without vision or hearing coverage, Mississippi offers a plan with no pharmacy coverage, and Virginia's COB plan has Part D drug coverage but does not cover routine vision or hardware. ²⁴

²⁴ Virginia's COB plan "Advantage 65 PPO", is not an MA plan. It is a self-insured COB plan and although the name of the plan is "Advantage 65" it is not a Medicare Advantage plan.

Table 9: COB benefits comparison

COB Benefits Comparison

	Medical	Pharmacy	Vision Hardware	Hearing aids	State Premium Contribution
Florida	COB	Standard	Offered separately	Not covered	No
Mississippi	COB	None	Offered separately	Not covered	No
Montana	COB	Part D	Offered separately	Not covered*	No
Virginia	COB	Part D	Offered separately	Included in medical**	No
Washington	COB	Standard	Included in medical	Included in medical	Yes
Wyoming	COB	Part D	Offered separately	Not covered	Yes

^{*}Hearing aids (for dependent children under age 19, and medically necessary cochlear implants, per medical policy)

In summary, HCA conducted an analysis of state government self-insured plans across all fifty states and found that there is wide variability in retiree health coverage. Most states offer at least one health plan for retirees who are enrolled in Medicare. Washington is the only state that offers all plan types and is one of only six states that has a COB plan. There is a broad range of cost-shares and supplemental benefits across state plans. Compared to other states with COB plans, UMP has more comprehensive benefits and this contributes to a higher premium. About two thirds of states subsidize retiree premiums, but only two of the six states that have COB plans provide any subsidy, Washington being one of these states. In short, this study found that there are no other states offering self-insured plans with benefits that are equal to or richer, and with more affordable premiums, than UMP Classic Medicare. Those that have lower premiums than UMP Classic Medicare either have benefits that are not as comprehensive as UMP, or they do not provide a subsidy. In the next section of this report, HCA will explore several options that, if adopted, could potentially reduce UMP Classic Medicare premiums going forward.

^{**\$40} copayment for one hearing test every 48 months; up to \$1200 limit for hearing aids and/or supplies every 48 months

Options and considerations to reduce UMP Medicare premiums

HCA, with help from Milliman, analyzed several options to reduce UMP Classic Medicare premiums while retaining the program's self-insured status and coordination with Original Medicare. Some of these options result in a reduction in benefit coverage levels, such as through increased member cost-sharing at the aggregate level or changes to prescription drug formulary and tiers. Others represent changes to how certain benefits are administered but could be actuarially equivalent to current UMP Classic Medicare coverage. The options have been organized by changes to pharmacy benefits versus medical benefits, although they could be combined for greater retiree premium savings.

The results of Milliman's analyses, summarized below and available in full in Appendices 5 and 8, are projections based on a set of assumptions outlined in their reports and subject to change according to actual experience and federal law or guidance. HCA's annual procurement cycle and rate setting which takes place each spring, and projected premiums as contained in this report, or its attachments, should not be relied upon for future budgets or rate setting periods.

Changes to pharmacy coverage

Option 1: Changes to UMP Classic Medicare pharmacy benefit design

Following the 2023 premium increase for UMP Classic Medicare, HCA received stakeholder feedback regarding the need to reduce retiree premiums. Much of this feedback included suggestions for changing the pharmacy benefit, which contributes to more than 60 percent of plan costs. HCA worked with Milliman to analyze the impact of different pharmacy benefit design scenarios on total pharmacy costs and retiree out-of-pocket cost (prescription cost-share). This analysis was presented to the PEB Board on March 9, 2023. The full report is available in Appendix 8.

For this analysis, Milliman modeled what each member's cost-sharing and plan paid amounts would have been under each scenario based on actual 2019 through 2021 spending and utilization. These modeled amounts were compared with actual spending for this period to estimate the total claims savings. The results indicate there are potential pharmacy claims savings, or plan savings, for UMP Classic Medicare under alternative pharmacy benefit designs that could result in lower monthly premiums. However, these savings are generated by increased out-of-pocket costs for most members when they fill prescriptions at the pharmacy.

The benefit design scenarios were variations on the following:

• Change from member paid coinsurance, which is a percentage of the allowed cost of the drug, to a predictable copay amount.

- Increase the pharmacy maximum out-of-pocket limit; currently set at \$2,000 for a single subscriber.²⁵
- Create a separate coverage tier for high-cost specialty drugs.

It is important to note that because the study was based on historical data, findings do not account for future changes to enrollment, the drug formulary, member behavior and health status, drug prices and the practice patterns of medical providers and drug suppliers.

Co-insurance to copay

These scenarios tested the impact of moving from a co-insurance payment to a defined copay. Currently, in UMP Classic Medicare, members pay 5% of the allowed cost of prescriptions up to a cap of \$10 for the Value Tier. Tier 1 is 10% up to a cap of \$25, and Tier 2 is 30% up to a cap of \$75. The maximum that members pay out of pocket is \$2,000 per member up to \$4,000 maximum for a family of two or more.

Under a different benefit structure, members would instead pay a copay, and for the Value Tier they would pay up to \$5 (if the prescription cost is less than \$5, they would pay the actual price). Tier 1 would have up to \$10 copay and Tier 2 would have up to a \$75 copay. Specialty drugs would be covered under Tiers 1 or 2 as they are today.

Current Benefits Scenario 1a Scenario 1b Scenario 1c Value Tier 5% up to \$10 up to \$5 up to \$5 up to \$5 Tier 1 10% up to \$25 up to \$10 up to \$10 up to \$10 Tier 2 30% up to \$75 up to \$75 up to \$75 up to \$75 Cost share Cost share Cost share Cost share Specialty according to tier according to tier according to tier according to tier MOOP \$2,000 \$2,000 \$3,000 \$4,000 -3.4% Cost vs. Current N/A -3.3% -3.4%

Table 10: Scenario 1-Co-insurance to copay

Total pharmacy claims impact:

Cost vs. current, as shown in the last line in Table 10 above, represents the estimated average difference in paid claims between the current UMP Classic Medicare pharmacy benefit and the modeled scenario for claims incurred from 2019 – 2021. In other words, this is what the plan actually paid for pharmacy claims versus what the plan would have paid for the same claims under the modeled benefit design. The modeled copay benefit design resulted in about a 3.3% reduction in pharmacy claims spending for this historical period. Milliman also modeled the same copay structure with higher maximum out-of-pocket (MOOP) amounts of \$3,000 and \$4,000. The \$3,000 limit resulted in an additional 0.1% in estimated claims

PEBB Retiree Medicare Benefits
December 1, 2023

²⁵ Note: The Inflation Reduction Act includes a yearly cap (\$2,000 in 2025) on out-of-pocket prescription drugs in Medicare. HCA has not yet received guidance on whether this would apply to creditable coverage plans, such as UMP.

savings, or 3.4% total. There was no additional incremental savings to premiums from increasing the MOOP to \$4,000.

Retiree cost-share impact:

In aggregate, more than 95% of members would have paid on average about \$122 more per year in prescription drug cost-share under a copay benefit design compared to the current coinsurance structure. Only about 1.8% of members would have paid, on average, about \$30 less out-of-pocket, and about 3% would have had no change in their out-of-pocket pharmacy costs. This scenario was estimated to result in a monthly premium savings of around \$11.

Table 11: Scenario 1a – Annual member cost-share impacts

Pays Less		Pays	More	No Change		
% Members Impacted	Annual Difference in Cost Share	% Members Impacted	Annual Difference in Cost Share	% Members Impacted	Annual Difference in Cost Share	
1.8%	-\$30.35	95.1%	\$122.52	3.1%	\$0.00	

Specialty Tier

Total pharmacy claims impact

The second set of scenarios analyzed the impact of creating a separate tier for high-cost specialty drugs. These scenarios resulted in minimal plan savings. The estimated average difference in paid claims between the current benefit and the modeled scenarios ranged from -0.1% for a Specialty Tier with a \$100 maximum copay to -0.5% for a Specialty Tier with a \$300 maximum copay.

Table 12: Scenario 2 - Specialty Tier

	Current Benefits	Scenario 2a	Scenario 2b	
Value Tier 5% up to \$10		5% up to \$10	5% up to \$10	
Tier 1	10% up to \$25	10% up to \$25	10% up to \$25	
Tier 2	30% up to \$75	30% up to \$75	30% up to \$75	
Specialty	Cost share according to tier	30% up to \$100	30% up to \$300	
MOOP	MOOP \$2,000		\$2,000	
Cost vs. Current	N/A	-0.1%	-0.5%	

Retiree cost-share impact

For the period analyzed, HCA found that most members, on average, would not have experienced a difference in their out-of-pocket prescription drug costs under these Specialty Tier scenarios. Almost 98% of members would have averaged the same amount of out-of-pocket costs for the year on covered prescription drugs. This is because most members do not use drugs that would fall into the new Specialty Tier. However approximately 2% of members who do use specialty drugs would have paid more. Under Scenario 2a, which caps the member's cost-share at \$100 for the Specialty Tier, these members would have paid about \$200 more per year. Under Scenario 2b, which caps the member's cost-share at \$300, this same group of members would have paid about \$860 more per year for their specialty prescriptions.

Table 13: Scenario 2 – Annual member cost-share impacts

	Pays Less		Pays	More	No Change		
	% Members Impacted	Annual Difference in Cost Share	% Members Impacted	Annual Difference in Cost Share	% Members Impacted	Annual Difference in Cost Share	
Scenario 2a	0%	\$0.00	2.2%	\$207.68	97.8%	\$0.00	
Scenario 2b	0%	\$0.00	2.2%	\$862.92	97.8%	\$0.00	

Copay plus Specialty Tier

This scenario is a hybrid of the copay and Specialty Tier scenarios described above. It shifts the Value Tier, Tier 1, and Tier 2 from coinsurance to a set copay and creates a separate tier for high-cost specialty drugs. It also models the impact of a Specialty Tier cap of \$100 vs. \$300. Under these scenarios, HCA found that the potential claims savings are slightly higher than the switch to copays alone. This is because both changes shift more cost to members who use the prescription drug benefit. The estimated average difference in paid claims between these modeled scenarios and actual claims for 2019 – 2021 is -3.4% for Scenario 3a and -3.7% for Scenario 3b, outlined in Table 14. The scenarios described here do not include a change to the pharmacy MOOP, but additional details are available in Milliman's report in the appendices.

Table 14: Scenario 3 – Copay + Specialty Tier

	Current Benefits	Scenario 3a	Scenario 3b	
Value Tier	5% up to \$10	up to \$5	up to \$5	
Tier 1	10% up to \$25	up to \$10	up to \$10	
Tier 2	30% up to \$75	up to \$75	up to \$75	
Specialty	Cost share according to tier	30% up to \$100	30% up to \$300	
MOOP	\$2,000	\$2,000	\$2,000	
Cost vs. Current	N/A	-3.4%	-3.7%	

At the population level, under Scenario 3 95% of members would have paid between \$125 and \$40 more on average per year. This is very similar to Scenario 1 but claims savings and member out-of-pocket costs are slightly higher.

Table 15: Scenario 3 – Annual member cost-share impacts

	Pays Less		Pays	More	No Change		
	% Members Impacted	Annual Difference in Cost Share	% Members Impacted	Annual Difference in Cost Share	% Members Impacted	Annual Difference in Cost Share	
а	1.7%	-\$30.44	95.2%	\$126.90	3.1%	\$0.00	
b	1.7%	-\$30.46	95.2%	\$139.50	3.1%	\$0.00	

Scenario 3a Scenario 3b

Summary of Option 1 findings

While there are potential cost savings for UMP Classic Medicare under different pharmacy benefit designs, all the scenarios in this study showed an increase to out-of-pocket pharmacy costs to members. The estimated potential premium savings under Scenario 1 could have been as much as \$11 per month. But, since most members would spend on average \$122 more per year on their prescription drugs under this benefit design, the potential reduction in premiums would be offset by greater out-of-pocket spending.

Option 2: Transition UMP Classic Medicare pharmacy coverage to Part D Self-funded EGWP

HCA also considered structural changes to the UMP Classic Medicare pharmacy benefit to address high pharmacy costs; specifically, converting coverage to Medicare Part D through an Employer Group Waiver Plan. As mentioned earlier, Part D plans receive subsidies and discounts that are not available to plans with creditable drug coverage, which results in significantly lower premiums. EGWPs are exclusively offered to retirees under a group policy, may be self-funded or fully-insured, and often have enhanced benefits over individual Part D plans.

HCA worked with Milliman to analyze the potential retiree premium savings if the UMP Medicare pharmacy benefit converted to a self-funded or fully-insured Part D EGWP (either with enhanced

coverage²⁶ or Defined Standard²⁷ coverage). This summary will only cover results for the self-funded EGWP options. Details on the fully-insured costs can be found in the full report.²⁸

Self-funded EGWP

The study found that compared to current UMP Classic Medicare creditable drug coverage, converting the pharmacy benefit to a self-funded EGWP (SF EGWP) could reduce prescription drug spending and resulting retiree premiums significantly. The following table reflects projected UMP pharmacy spending and retiree monthly premiums for 2025. All modeling assumes ongoing authorization and use of a state explicit subsidy amount of \$183 or 50% of premium, whichever is less.

Table 16: Projected 2025 UMP Classic Medicare total pharmacy costs and retiree premiums (per adult unit per month, "PAUPM"), status quo versus self-funded EGWP

	Status Quo (Creditable Drug Coverage)	SF EGWP (Enhanced)	SF EGWP (Standard)
Total Annual Rx Costs*	\$223.7	\$132.4	\$118.0
Total Annual Rx (Savings)*	N/A	\$91.3	\$105.7
Medical Claims + Administration	\$286.61	\$286.61	\$286.61
Rx Claims + Administration	\$514.57	\$304.6	\$271.5
Explicit Subsidy	\$183	\$183	\$183
Retiree Monthly Premium	\$618.18	\$408.22	\$375.06
Retiree Monthly Premium Costs/(Savings)	N/A	(\$209.96)	(\$243.12)

^{*}in Millions

As shown, UMP Classic Medicare could save up to one hundred and six million dollars in projected 2025 pharmacy spending, or approximately \$243 off monthly retiree premiums, under a self-funded EGWP with Defined Standard Part D coverage. These savings are driven by leaner pharmacy coverage (i.e., through higher member cost-shares) and the Manufacturer Discount Program (MDP), federal reinsurance, and direct subsidy for Part D plans. Under an enhanced EGWP with wrap coverage (like the current UMP Classic Medicare pharmacy benefit) retirees could potentially save over \$200 on their monthly premium.

The primary advantages and disadvantages of status quo versus an EGWP are discussed in Table 17.

²⁶ Plan Sponsors may offer enhanced Part D coverage, typically lower member cost sharing and coverage for over-the-counter drugs via a "wrap" benefit.

²⁷ The standard Part D benefit defined by CMS, including deductible and cost-share amounts by coverage phase.

²⁸ Attached in Appendix 5

Table 17: Advantages and disadvantages of creditable drug coverage compared with EGWP for UMP Classic Medicare

Option	Advantages	Disadvantages
Creditable drug coverage (status quo)	 Maintains current benefits. More formulary flexibility. Highest level of program control within HCA. 	 Does not receive federal subsidies and discounts for Part D plans, resulting in significantly higher premiums. Will require eventual increases in the explicit subsidy to continue receiving RDS.
Employer Group Waiver Plan	 Significantly lower premiums compared to creditable drug coverage, with the option to customize benefits to retain similar coverage to status quo. Provides protection against catastrophic (very high) drug costs, as defined by CMS. Lowers administrative burden in the long term after the initial setup. 	 Introduces members to disruption through changes to the benefit design and formulary. Can require education to help members understand their benefit. Some members may pay more out-of-pocket for prescriptions depending on the plan's formulary and cost-shares. Subjects HCA to increased regulatory uncertainty. Increases administrative costs. Additional resources will be needed to implement and to educate members about their new benefits. Longer implementation timeline. Transition would need to begin in late 2023 to early 2024 for an effective date of January 2025.

Changes to medical coverage

Option 3: Changes to UMP's Medicare coordination provisions

To explore all options for addressing UMP Classic Medicare premium affordability, HCA also elicited analysis from Milliman on possible changes to the medical benefit that would retain the plan's self-funded status and coordination with Original Medicare. Specifically, these would be changes to the plan's Medicare coordination provisions that would lower premiums but shift more cost-sharing to members at the point-of-service. UMP Classic Medicare's covered benefits and visit limits would not change; however,

members would pay more for some or all medical services depending on how the plan coordinates coverage when Medicare pays primary.

Table 20 describes these alternative medical benefit options and how they impact retirees' out-of-pocket costs.

Table 18: UMP Classic Medicare optional medical benefit changes

	Status Quo	Eliminate COB Savings Bank	Eliminate COB Savings Bank, Increase Deductible	Maintenance of Benefits	Carve-out
Deductible	\$250, but usually reimbursed with COB Savings Bank	\$250	\$500	\$250	\$250
Medical out- of-pocket maximum	\$2,000	\$2,000	\$2,250	\$2,000	\$2,000
Cost-sharing	\$0 for Medicare- covered services; typically, \$0 for supplemental benefits with COB Savings Bank	\$0 for Medicare- covered services; 15% (or \$15 copay) for supplemental benefits	\$0 for Medicare- covered services; 15% (or \$15 copay) for supplemental benefits	15% of the difference between the Medicare allowed amount and Medicare paid amount; 15% (or \$15 copay) for supplemental benefits	15% of the Medicare allowed amount; 15% (or \$15 copay) for supplemental benefits

As shown below, based on 2025 projected costs these alternative medical coverage provisions could save retirees approximately \$27 to \$104 in monthly premium compared to the status quo. These premium savings are offset by increased cost-sharing at the aggregate level, and members who use more benefits would incur greater out-of-pocket costs. Modeling did not assume any change to the pharmacy benefit or explicit subsidy of \$183 or 50% of the premium, whichever is less.

Table 19: Projected 2025 UMP Classic Medicare retiree premium cost/(savings) per adult unit per month ("PAUPM"), status quo versus medical coverage alternatives

				C	alen	ıdar Year 2025	,		
Pricing Component		Current		No bank		\$500 Ded no bank	1	MOB, no bank	Carve-out, no bank
Medical Claims + Administration (1)	\$	280.59	\$	253.42	\$	248.64	\$	217.87	\$ 177.05
Rx Claims + Administration		514.57		514.57		514.57		514.57	514.57
Total Claims + Administration	\$	795.16	\$	767.99	\$	763.21	\$	732.44	\$ 691.62
HCA Explicit Subsidy	\$	183.00	\$	183.00	\$	183.00	\$	183.00	\$ 183.00
HCA Administrative Fee	\$	6.02	\$	6.02	\$	6.02	\$	6.02	\$ 6.02
Retiree Premium (2)	\$	618.18	\$	591.01	\$	586.23	\$	555.46	\$ 514.64
Retiree Premium Costs / (Savings)			\$	(27.17)	\$	(31.95)	\$	(62.72)	\$ (103.54)
(1) We excluded the HCA Administrative fee from the Medical Claims + Administration line.									
(2) Equals Total Claims + Administration	less HCA E	xplicit Subs	sidy p	lus HCA Adm	inistr	ative Fee			

Summary of pharmacy and coverage alternatives for UMP Classic Medicare

There are several pharmacy and medical coverage alternatives for UMP Classic Medicare that could result in retiree monthly premium savings. The greatest savings would be gained from converting the UMP Classic Medicare pharmacy benefit to a self-funded Part D EGWP, which would take advantage of federal subsidies and drug discounts to reduce total plan spending and retiree premiums. Additionally, an enhanced EGWP could be customized to offer similar pharmacy coverage to the status quo. This would limit the impact to retirees' out-of-pocket costs, although there would be some disruption due to differences in how the pharmacy benefit would be administered under Part D. Premiums could also be lowered by changing the UMP coordination provisions when Medicare pays primary. This would shift retiree costs from premium to out-of-pocket spending (deductible and cost-share). Finally, the pharmacy and medical options could be combined for even greater premium relief. Milliman's full report provides projected savings for each of these coverage combinations.

Addressing feedback from the listening sessions

HCA is appreciative of the participation of the PEBB members as well as the Stakeholders Medicare Coalition in providing feedback on the retiree experience and is in the process of developing improvements in processes and communications materials to address the challenges and concerns of the members. Below is a partial listing of these ongoing process improvement projects.

Table 20: PEBB Medicare Retiree Process Improvement Projects

Member Challenge	Response
Assistance in understanding plan comparisons and plan selection	Changes to communications materials, improvements to benefits fairs.
Additional time to work on enrollment change (OE) forms	HCA is planning to have the Open Enrollment change form available earlier in October so members can begin completing it earlier.
Access to information	Benefits fairs are being restructured to allow for more time for retirees to meet with plan representatives as well as HCA representatives. More benefits fairs are being offered compared to those offered in Fall 2022. Retiree-specific information will be available in one location on the website so members can quickly identify the issues that are specific to them. Added Medicare FAQs and Medicare Myth Busters documents to website as a response to listening session feedback.
Tools for retirees	HCA is streamlining the Open Enrollment form to allow members to only complete the relevant portions of the form. The Open Enrollment form tutorial will be made more accessible.
Assistance in enrolling or changing plans	See benefits fairs improvements, one-on-one support. HCA will be mailing to members a customized letter showing what plans they currently have and providing a premium comparison with other plans that are available.
Advocacy for subsidies to UMP	HCA has written a letter to this effect to the state congressional delegation, available in the appendices to this report. HCA leadership also met and discussed this issue with the CMS Administrator in February 2023.

Opportunities for one-on-one support	HCA is working on establishing a scheduling system for members wanting one-on-one support at the HCA office. HCA is also exploring the ability to do virtual appointments (most likely via Zoom) and establishing a scheduling system.
Better communication regarding significant changes in benefits or plans	Benefits 24/7 is a new online portal for PEBB subscribers, including retirees. This will allow members, including retirees, to provide their emails which will facilitate faster and more widespread communication of benefits changes or plan changes that will be of interest to members. Changes in the readability of the retiree guide.
Ability to upload documents	Benefits 24/7 will allow members to upload documents directly into the system and provide feedback regarding whether HCA has received them. Members can already provide documents electronically through the HCA Support Portal.
Support for Secure Access Washington sign-ups	Providing a toll-free number for members to reach out for technical support help if needed.
Improved OE communications	See benefits fairs, Open Enrollment forms improvements and tools for retirees.
Decreasing wait times for customer service during open enrollment	HCA requested additional Medicare support positions in a supplemental budget decision package
Additional opportunities to provide direct feedback	HCA is planned a focus group of retirees to design the Benefits 24/7 wizard tool prior to its go-live in 2024. HCA will be offering listening sessions on an ongoing basis after determining the best time of year in terms of the balancing timely responsiveness to feedback with the cyclical work of the Legislature, PEB Board, and agency.

Conclusion

During the spring of 2023 HCA conducted a series of listening sessions with PEBB members to gather feedback regarding their health plan needs. This feedback is included in summary form in this report. In addition, HCA conducted a study to determine if there were other states with similar, but more affordable, plan options and found none. Finally, HCA studied three potential changes to the current UMP pharmacy and medical benefits to determine their likely impact on member premiums.

Summary of listening session feedback

From February 28 to May 31, 2023, HCA held 24 listening sessions and three public forums to gather feedback from PEBB Medicare retirees about their current health plan options available through the PEBB Program. One hundred and ninety-three retirees participated in the listening sessions and 17 retirees participated in the Public Forums. Participants provided feedback on what they liked and didn't like about their current health plans and offered additional insights into challenges they encountered while selecting health plans.

- **Kaiser** members felt that their coverage was good, and they said they liked their plan because of the coordination and quality of care, and the low cost. They had concerns about provider availability and the coverage and felt that appointment scheduling was challenging with long wait times for appointments.
- **Premera** participants liked their plan overall, felt that the coverage and provider availability was good, and the plan is low cost. They don't particularly like the fact that they must purchase a Medicare Part D drug plan. A number had switched recently from UMP and felt that given the short time they had been on the plan, they felt it was okay.
- **UHC** members felt that the drug coverage was more costly than they expected due to the use of a copay rather than coinsurance and were unhappy with the Optum administration. They liked the low cost of the plan, and in general, said they liked their plan. They would like UHC to improve its customer service, but felt the coverage was good and felt that the plan is okay, although their experience with the plan is short. Participants had concerns about MA plans in general and felt that UHC had too many communications. A number mentioned that they switched from UMP due to cost.
- **UMP** members feel their plan is costly but want to keep it as an option. They feel that the coverage is good, like the plan, and feel that UMP is worth the cost. They like the provider availability but feel that UMP has an unfair disadvantage with the MA plans because it is unable to receive the federal subsidies that they receive. They like the travel coverage but feel that the overall cost of prescriptions is driving up the cost of the premiums.

Participants provided insights into their communications preferences, indicating that they would like HCA to continue to use the existing methods including paper/mail, emails, website, videos, the HCA lobby, inperson events (e.g., benefit fairs), and online events (webinars).

In addition, participants mentioned that they had concerns about MA plans, which they see as a move toward the increased privatization of Medicare. They would like to have better communication, more information to be able to compare the different plans and would like to have help during Open

Enrollment in selecting or changing plans. They appreciated that HCA and PEBB had negotiated better plans than they could get on the individual market.

Finally, participants mentioned that they valued the listening sessions and being able to provide input to HCA. They were not happy about the 2022 proposal to close UMP Classic Medicare and were glad that their retiree associations were able to share information with them about it. They felt strongly about the impact that healthcare has on their lives and would like to see members and HCA work together to improve communications and improve the plans.

Summary of 50 state comparison of state-sponsored Health Benefits for Public Sector Medicare Retirees

An analysis of other government self-insured plans with comparable but more affordable benefits found great variability in employer sponsored supplementary Medicare coverage for state retirees. Few states offer self-insured COB plans, and none have benefits equal to or richer than UMP Classic Medicare with lower premiums. Washington is unique in that it is the only state offering every type of employer sponsored Medicare plan identified in the analysis.

Recognizing that lower UMP premiums can only be attained through changes in the plan itself, HCA studied several options that might serve to reduce retiree premiums while still maintaining the plan's self-insured status and coordination with Original Medicare. These are discussed below.

Summary of options and considerations to reduce UMP Classic Medicare premiums

HCA, with help from Milliman, analyzed several options to reduce UMP Classic Medicare premiums, while retaining the program's self-insured status and coordination with Original Medicare. These options included changes to pharmacy benefits and/or medical benefits.

• Option 1: Pharmacy – changes in pharmacy benefit designs

While there are potential premium savings for UMP Classic Medicare under different pharmacy benefit designs, all the scenarios in this study showed an increase in out-of-pocket pharmacy costs to members. The potential premium savings that could have been achieved under Option 1 could have been as much as \$11 per month. But, since most members would spend on average \$122 more per year on their prescription drugs under this benefit design, the potential reduction in premiums would be offset by greater out-of-pocket spending.

Option 2: Pharmacy – transition UMP Classic Medicare pharmacy coverage to Part D

The greatest premium savings to members, while maintaining a pharmacy benefit that could potentially be like that of UMP, would be gained from converting the UMP Medicare pharmacy benefit to a self-funded Part D EGWP. This option would take advantage of federal subsidies and drug discounts to reduce total plan spending and retiree premiums compared to creditable drug coverage.

Additionally, an EGWP could be "enhanced" to offer pharmacy coverage that is like that currently offered through UMP Classic Medicare. This would limit changes to the drug formulary and cost-sharing, although there would be some disruption due to differences in how the pharmacy benefit would be administered under Part D.

• Option 3: Medical – changes to UMP Classic Medicare's coordination of benefits provisions

Retiree premiums could be lowered by changing the UMP coordination provisions when Medicare pays primary. This would shift retiree costs from premium to out-of-pocket spending (deductible and cost-share).

Finally, the pharmacy and medical options outlined in the Milliman report could be combined for even greater premium relief. For example, changing the UMP coordination provisions to a carve out with no COB Savings Bank, combined with a standard self-funded Part D EGWP, could result in additional savings. Milliman's full report provides projected savings for each of these coverage combinations.

Appendix

- 1. Medicare Subscribers by State
- 2. Medicare Listening Sessions Summary Notes
- 3. Milliman Report Medicare Benefits 50 States
- 4. June 2023 PEB Board Coordination of Benefits State Analysis
- 5. UMP Pharmacy Benefit Change Impact Analysis
- 6. Milliman Report UMP Medicare Analysis
- 7. Congressional Delegation Letter Medicare subsidies
- 8. Evolution of private plans in Medicare
- 9. PEB Board Proposed Resolution UMP Medicare Closure
- 10. PEB Board Resolution Postpone Closure of UMP
- 11. December 19, 2022 HCA and Coalition agreement
- 12. June 12, 2023 PEB Board Benefit Cycle
- 13. Listening Sessions Guide