## Uniform Medical Plan (UMP) coverage limits for drugs covered under UMP's prescription drug benefit

Updates effective July 01, 2025

These coverage limits apply to all UMP Plans that the Public Employees Benefits Board (PEBB) and the School Employees Benefits Board (SEBB) offer.

As a state-sponsored health plan, UMP follows the Washington State Pharmacy and Therapeutics (P&T) Committee's coverage recommendations. The committee consists of Washington health care professionals, including physicians and pharmacists. The UMP Preferred Drug List (PDL) aligns with the committee's coverage recommendations and contains useful information such as a drug's coverage limits. The UMP PDL is the same for both Public Employees Benefits Board (PEBB) and School Employees Benefits Board (SEBB) members.

The Washington State P&T committee does not review all drug classes. For all other prescription drug classes, the Washington State Rx Services P&T Committee makes coverage recommendations for UMP to consider. UMP then determines a drug's coverage, including any coverage limits. These drugs are also included on the UMP PDL.

Some prescription drugs require preauthorization to determine whether they are medically necessary and meet UMP coverage criteria. If you do not receive approval for your preauthorization, UMP will not cover these drugs. To request a preauthorization, a member, pharmacy, or prescribing provider can call Washington State Rx Services at 1-888-361-1611 (TRS: 711).

Some drugs may only be covered under UMP medical benefits and have different rules for preauthorization. To request a preauthorization for a drug covered under UMP medical benefits, call UMP Customer Service at:

PEBB Members: 1-888-849-3681 (TRS: 711)
SEBB Members: 1-800-628-3481 (TRS: 711)

#### For more information:

- Refer to your plan's current certificate of coverage by visiting Forms and publications at hca.wa.gov/ump-coc
- Call Washington State Rx Services at 1-888-361-1611 (TRS: 711)
- Refer to the **UMP Preferred Drug List by visiting** <u>hca.wa.gov/assets/pebb/ump-preferred-drug-list-2024.pdf</u>



# acalabrutinib (Calquence®)



Policy Type: PA/SP Pharmacy Coverage Policy: UMP108

Split Fill Management\*

#### **Description**

Acalabrutinib (Calquence) and its active metabolite inhibit Bruton tyrosine kinase (BTK) by irreversibly bonding to the active BTK site. This prevents activation of the signaling proteins CD86 and CD69, as well as inhibits proliferation and survival of malignant B cells.

#### **Length of Authorization**

Initial: Six monthsRenewal: 12 months

#### **Quantity Limits**

<b>Product Name</b>	Dosage Form	Indication	Quantity Limit
acalabrutinib	100 mg capsule	Mantle cell lymphoma (previously treated); Chronic lymphocytic leukemia	60 capsules/30 days
(Calquence)	100 mg tablets	(CLL); small lymphocytic lymphoma (SLL)	60 tablets/30 days

#### **Initial Evaluation**

- I. **Acalabrutinib (Calquence)** may be considered medically necessary when the following criteria below are met:
  - A. Member is 18 years of age or older; AND
  - B. Medication is prescribed by, or in consultation with, an oncologist or hematologist; AND
  - C. Member has <u>not</u> experienced disease progression while on a BTK inhibitor [e.g. zanubrutinib (Brukinsa®), ibrutinib (Imbruvica®)]; **AND**
  - D. A diagnosis of one of the following:
    - 1. Chronic Lymphocytic Leukemia (CLL) or small lymphocytic lymphoma (SLL); AND
      - i. Medication is used in **one** of the following settings:
        - a. Previously untreated CLL/SLL; AND
          - i. Medication will be used as monotherapy or in combination with obinutuzumab (Gazyva); **OR**
        - Relapsed or refractory after at least <u>one</u> prior systemic therapy;
           AND
          - Member has <u>not</u> experienced disease progression while on venetoclax (Vencelxta) or a phosphoinositide-3 kinase inhibitor [e.g. duvelisib (Copiktra), idelalisib (Zydelig)]; AND



- Medication will <u>not</u> be used in combination with other oncologic medications (i.e., will be used as monotherapy)
- II. Acalabrutinib (Calquence) is considered <u>investigational</u> when used for all other conditions, including but not limited to:
  - A. Mantle cell lymphoma (MCL)
  - B. Diffuse Large B-Cell Lymphoma
  - C. Head and neck squamous cell carcinoma
  - D. Ovarian cancer
  - E. Non-small cell lung cancer (NSCLC)
  - F. Severe Chronic Graft Versus Host Disease
  - G. Waldenström's macroglobulinemia (WM)

#### **Renewal Evaluation**

- I. Member has received a previous prior authorization approval for this agent through this health plan or has been established on therapy from a previous health plan; **AND**
- II. Member is not continuing therapy based off being established on therapy through samples, manufacturer coupons, or otherwise. Initial policy criteria must be met for the member to qualify for renewal evaluation through this health plan; **AND**
- III. Medication will <u>not</u> be used in combination with other oncologic medications (i.e., will be used as monotherapy); **OR** 
  - A. Acalabrutinib (Calquence) will be used in combination with obinutuzumab (Gazyva) in the setting of previously untreated CLL/SLL; **AND**
- IV. Member has exhibited improvement or stability of disease symptoms (e.g., no signs of disease progression).

#### **Supporting Evidence**

- I. Safety and efficacy of acalabrutinib (Calquence) has not been established in the pediatric population.
- II. CLL and SLL are difficult, life threatening diseases, accordingly treatment with acalabrutinib (Calquence) requires consultation with an oncologist or hematologist.
- III. There is no published data from a head-to-head studies between acalabrutinib (Calquence) and other BTK inhibitors [zanubrutinib (Brukinsa), ibrutinib (Imbruvica)] to show superiority of one BTK inhibitor over another. There is also no published data in the use of BTK inhibitors in patients diagnosed with MCL or CLL/SLL that have relapsed or are refractory to other BTK inhibitors. Additionally, no data is available to show one BTK inhibitor could overcome common mechanisms of resistance of BTK inhibitors.
- IV. The efficacy of acalabrutinib (Calquence) in patients with CLL was demonstrated in two randomized, controlled trials which included patients with SLL because it is the same disease. In the ELEVATE-TN trial, a randomized, multicenter, open-label, actively controlled, three-arm trial of acalabrutinib (Calquence) in combination with obinutuzumab, acalabrutinib (Calquence) monotherapy, and obinutuzumab in combination with chlorambucil in patients with previously untreated chronic lymphocytic leukemia, both the acalabrutinib (Calquence) monotherapy arm

- and acalabrutinib (Calquence) in combination with obinutuzumab arm significantly prolonged progression free survival (PFS) when compared to obinutuzumab plus chlorambucil.
- V. The efficacy of acalabrutinib (Calquence) in patients with relapsed or refractory CLL was based on a multicenter, randomized, open-label trial (ASCEND). The trial enrolled patients with relapsed or refractory CLL after at least one prior systemic therapy, while excluding those with transformed disease, prolymphocytic leukemia, or who had previous treatment with venetoclax, a Bruton tyrosine kinase inhibitor, or a phosphoinositide-3 kinase inhibitor. Interim analysis results indicate acalabrutinib (Calquence) significantly prolonged PFS when compared to rituximab combined with idelalisib or bendamustine.

#### **Investigational or Not Medically Necessary Uses**

- I. Acalabrutinib (Calquence) has not been sufficiently evaluated outside CLL/SLL. Limited evidence is available consisting of early phase studies evaluating use in other cancers; however, safety and efficacy have not been established in these conditions:
  - A. Mantle cell lymphoma (MCL)
    - For the treatment of MCL, acalabrutinib (Calquence) was FDA-approved under the
      accelerated approval pathway based on overall response rate (ORR). Continued
      approval for this indication may be contingent upon verification and description of
      clinical benefit in confirmatory trials.
    - ii. Acalabrutinib (Calquence) was studied in an open-label, phase 2 study in 124 patients with relapsed or refractory mantle cell lymphoma. Oral acalabrutinib (100 mg twice per day) was given until disease progression or unacceptable toxicity. At a median follow-up of 15.2 months, 100 (81%) patients achieved an overall response. The most common prior therapies in clinical trials included rituximab, bendamustine + rituximab, CHOP (cyclophosphamide, doxorubicin, vincristine, and prednisone) based regimen, Hyper-CVAD (cyclophosphamide, vincristine, doxorubicin, and dexamethasone), bortezomib or carfilzomib, stem-cell transplant and lenalidomide.
    - iii. Treatment of MCL with acalabrutinib (Calquence) remains experimental and investigational. The quality of evidence is considered low due to observational nature of clinical trial (single-arm, open-label study design) with unknown clinical impact on the overall survival rate, health-related quality of life, or symptom improvement in treated patients. Confirmatory trials are needed to definitively establish benefit and value of this agent in MCL.
  - B. Diffuse Large B-Cell Lymphoma
  - C. Head and neck squamous cell carcinoma
  - D. Ovarian cancer
  - E. Non-small cell lung cancer (NSCLC)
  - F. Severe Chronic Graft Versus Host Disease
  - G. Waldenström's macroglobulinemia (WM)

<sup>\*</sup> The Moda Split Fill program is a physician-centric, patient engagement program intended to provide enhanced patient and physician support while accomplishing the goals of minimizing waste and avoiding incremental healthcare costs due to medication intolerance and unexpected change or termination of therapy regimen. Under the Split Fill program, the identified



medications are programmed for fills of up to a 14 or 15-day supply for the duration of the first three months (86 or 90 days) of therapy. This program affords additional interactions with a specialty pharmacist, allowing more frequent assessments of side effects and barriers to adherence. Each fill is administered at half of the member cost-share, thereby reducing the economic burden if they must discontinue therapy mid-month.

#### References

- 1. Calquence [Prescribing Information]. Wilmington, DE: AstraZeneca; November 2019.
- Wang M, Rule S, Zinzani PL, et al. Acalabrutinib in relapsed or refractory mantle cell lymphoma (ACE-LY-004): a singlearm, multicentre, phase 2 trial. Lancet. 2018;391(10121):659-667.
- 3. ClinicalTrials.gov. Elevate CLL TN: Study of Obinutuzumab + Chlorambucil, Acalabrutinib (ACP-196) + Obinutuzumab, and Acalabrutinib in Subjects With Previously Untreated CLL. NCT02475681
- 4. ClinicalTrials.gov. A Study of Acalabrutinib vs Investigator's Choice of Idelalisib Plus Rituximab or Bendamustine Plus Rituximab in R/R CLL. NCT02970318.
- 5. AstraZeneca (2019). ELEVATE-TN: Phase 3 Study of Acalabrutinib Combined with Obinutuzumab or Alone vs Obinutuzumab plus Chlorambucil in Patients with Treatment-Naïve Chronic Lymphocytic Leukemia [PowerPoint slides]. Retrieved from AstraZeneca.
- 6. AstraZeneca (2019). Acalabrutinib vs Rituximab plus Idelalisib or Bendamustine by Investigator's Choice in Relapsed/Refractory Chronic Lymphocytic Leukemia: Results from a Pre-Planed Interim Analysis of Phase 3 Ascend Study [PowerPoint slides]. Retrieved from AstraZeneca.

#### **Policy Implementation/Update:**

<u> </u>	
Action and Summary of Changes	Date
Revised renewal criteria for clarity	02/2025
Added 100mg tablet formulation to the policy	08/2022
Removed initial criteria and moved MCL indication to investigational or not medically necessary uses section	01/2022
Updated criteria to policy format. Addition of age requirement to ages 18 and older. Require member has not experienced disease progression while on a BTK inhibitor. Added new indication of CLL/SLL.	12/2019
Previous Reviews	02/2018
Criteria created	01/2018



## adagrasib (Krazati®) **UMP POLICY**



Policy Type: PA/SP Pharmacy Coverage Policy: UMP265

Split Fill Management\*

#### **Description**

adagrasib (Krazati®) is an orally administered selective inhibitor of Kirsten Rat Sarcoma viral oncogene homologue (KRAS) and targets tumors harboring KRAS G12C mutation.

#### **Length of Authorization**

N/A

#### **Quantity Limits**

<b>Product Name</b>	Indication	Dosage Form	Quantity Limit
adagrasib (Krazati)	Non-Small Cell Lung Cancer (NSCLC), advanced or metastatic with a KRAS G12C mutation	200 mg tablets	180 tablets/30 days
	Colorectal cancer, metastatic with		
	a KRAS G12C mutation		

#### **Initial Evaluation**

Adagrasib (Krazati) is considered investigational when used for all conditions, including but not limited to Non-Small Cell Lung cancer (NSCLC) and colorectal cancer (CRC).

#### **Renewal Evaluation**

I. N/A

#### **Supporting Evidence**

Adagrasib (Krazati) is the second FDA-approved therapy under accelerated pathway for advanced or metastatic NSCLC that harbors a KRAS G12C mutation in adults patients who have received at least one prior systemic therapy. It follows sotorasib (Lumakras), which received accelerated FDA approval in this setting. Adagrasib (Krazati) was granted accelerated FDA approval in combination with cetuximab (Erbitux) for treatment of metastatic colorectal cancer harboring KRAS G12C mutation, in adults who have received prior treatment with fluoropyrimidine-, oxaliplatin-, and irinotecan-based chemotherapy in June 2024.

#### **NSCLC**

- ١. KRAS mutations account for up to 25% of mutations in NSCLC and are often associated with resistance to targeted therapies and generally poor patient outcomes in patients with cancer. KRAS G12C, a subset of KRAS mutations, accounts for about 13% of mutations in NSCLC.
- II. Most patients with NSCLC including KRAS-mutated tumors are treated with systemic chemotherapy, which includes carboplatin, pemetrexed, cisplatin, and paclitaxel. Additionally, targeted immunotherapy such as inhibitors of programmed death-1 (PD-1) or programmed

Washington State Rx Services is administered by

- death-ligand 1 (PD-L1) (e.g., pembrolizumab (Keytruda), atezolizumab (Tecentriq), nivolumab (Opdivo)) are also recommended. Vascular Endothelial Growth Factor (VEGF) inhibitor ramucirumab (Cyramza) in combination with docetaxel (Taxotere) has shown success as a subsequent-line therapy in refractory disease.
- III. Adagrasib (Krazati) is a subsequent-line therapy in the advanced or metastatic NSCLC, after progression on or after at least one prior systemic chemotherapy and is indicated for patients 18 years of age and older.
- IV. The National Comprehensive Cancer Network (NCCN) treatment guideline for NSCLC has given adagrasib (Krazati) a Category 2A recommendation as a subsequent-line treatment for NSCLC harboring KRAS G12C mutation, after progression on or after conventional chemotherapy and/or immunotherapy.
- V. The New Drug Application (NDA) for adagrasib (Krazati) for the treatment of NSCLC was based on results from a subset of participants (cohort A) in an open-label, Phase 1/2, single-arm trial (KRYSTAL-1). Patients (N=116) with KRAS G12C mutated NSCLC, who had disease progression after platinum-based chemotherapy and/ or immunotherapy received adagrasib (Krazati) 600 mg orally twice daily for a median 15.7 months. The primary efficacy outcome was Objective Response Rate (ORR). Key secondary outcomes were Progression-free Survival (PFS), duration of response (DoR), and Overall Survival (OS). Adagrasib (Krazati) showed an ORR of 42.9% (95% CI; 33.5, 52.6), which included one patient (0.9%) complete response (CR) with remainder (n= 47) exhibiting partial responses. Additionally, participants in this cohort showed DoR of 8.5 months (95% CI; 6.2, 13.8), PFS 6.5 months (95% CI; 4.7, 8.4), and OS 12.6 months (95% CI; 9.2, 19.2).
- VI. Based on the data from KRYSTAL-1 trial, the quality of the evidence to support efficacy of adagrasib (Krazati) is considered low at this time. Given the lack of comparator and single-arm open-label trial design, as well as lack of clinically meaningful outcomes in morbidity, mortality, and quality of life medication efficacy remains uncertain.
- VII. The safety of adagrasib (Krazati) was based on drug exposure during the clinical trial (N=116). All participants reported any grade adverse reactions (AE) with 81.9% suffering a grade ≥ 3 AE. The most common AE included diarrhea, nausea and vomiting, fatigue, dyspnea, and increased creatinine and aspartate aminotransferase (AST). Anemia, hyponatremia, and dyspnea were reported as serious (grade ≥ 3) AE. Adagrasib (Krazati) led to 82.8% dose reduction or therapy interruptions, with 15.5% of patients requiring permanent discontinuation. Twenty (17.2%) patient deaths were reported during the trial, of which, two (1.7%) were ascribed as treatment-emergent (cardiac failure and pulmonary hemorrhage). Current patient exposure to adagrasib (Krazati) is limited to clinical trial participants; thus, the real-world safety profile and patient experience with this drug remain undefined. Based on a single-arm, open-label clinical trial in a small patient population, the overall safety profile of adagrasib (Krazati) is largely unknown.
- VIII. Single-arm, open-label clinical trial may provide indicators of primary efficacy. However, data from these trials are insufficient to determine causal relationship between the drug use with patient outcomes and may not be clinically meaningful to make healthcare decisions.

  Additionally, the primary endpoint, ORR, despite being considered an optimal marker for a single-arm study design, is not a strong surrogate marker. Overall Response Rate (ORR) is not a direct measure of benefit and cannot be used as a comprehensive measure of drug activity.
- IX. Targeted therapies for treatment of NSCLC have garnered interest in recent years and may be considered part of a paradigm shift in the management of NSCLC based on histology and actionable driver mutations. However, while initially effective, many targeted therapies have been associated with increased drug resistance after their initial use. Acquired resistance to current molecularly targeted therapies in lung cancer presents a major clinical challenge. Additionally, targeted therapy approach is also susceptible to failure due to escape mutations.

X. Ongoing research focuses on identifying potential novel biomarkers and mechanisms involved in resistance to these therapies. In this regard, conventional chemotherapy agents (e.g., docetaxel, pemetrexed) and immune checkpoint inhibitors (e.g., nivolumab, pembrolizumab) remain practical and established therapeutic options for members, after progression on or after first-line therapies (e.g., platinum-based chemotherapy). Additionally, combination regimens containing angiogenesis inhibitors with conventional chemotherapy agents (e.g., ramucirumab and docetaxel) have been successful treatment options based on a Phase 3 clinical trial reporting OS of 10.5 months versus docetaxel monotherapy 9.1 months (HR 0.86; 95% CI 0.75, 0.98; p 0.023). The efficacy and safety of targeted agents such as adagrasib (Krazati) in comparison with, or in combination with, currently established regimens, have not been studied and remain unknown.

#### **Colorectal cancer**

- I. Colorectal cancer (CRC) is the third most prevalent cancer worldwide and the second most common cause of cancer death in the United States. Initial clinical presentation as mCRC occurs in approximately 20% of patients and nearly 70% of patients with localized disease eventually develop metastases. In 2023, approximately 150,000 individuals will be diagnosed with CRC and over 50,000 individuals will die from the disease. KRAS mutation presents in more than 50% of CRC cases. The KRAS glycine-to-cysteine mutation at codon 12 (KRAS G12C) occurs in up to 4% of patients and is associated with short responses to standard chemotherapy and worse overall survival (OS) compared to wildtype tumors.
- II. The National Comprehensive Cancer Network (NCCN) recommends fluoropyrimidine-based regimen in combination with oxaliplatin and/or irinotecan in the first- and second-line setting. In patients with mCRC with confirmed KRAS G12C mutation, sotorasib (Lumakras) and adagrasib (Krazati) with cetuximab (Erbitux) or panitumumab (Vectibix) are recommended as second-line and subsequent therapy options (category 2A recommendation).
- III. Adagrasib (Krazati) was studied in a Phase 1/2, open-label, non-randomized, single arm trial. The trial evaluated the efficacy of adagrasib (Krazati) monotherapy (n=44) and adagrasib (Krazati) in combination with IV cetuximab (Erbitux) (n=32) in a total of 76 participant 18 years and older with metastatic colorectal cancer with confirmed KRAS G12C mutation. Participants had at least one prior platinum-containing chemotherapy regiment or check point inhibitor. Participants with brain metastases or other malignancies were excluded. Baseline characteristics were similar between both cohorts, all participants had received fluoropyrimidine-based chemotherapy, majority had also received oxaliplatin, irinotecan or both, median number of previous lines of systemic therapy was three.
- IV. After a median follow up of 20.1 months and 17.5 months, the primary endpoint of objective response rate (ORR) was 19% (95% CI, 8 to 33) in the monotherapy group and 46% (95% CI, 28 to 66) in the combination group. Median PFS was 5.6 months (95% CI, 4.1 to 8.3) and 6.9 months (95% CI, 5.4 to 8.1) and OS was 19.8 months (95% CI, 12.5 to 23.0) and 13.4 months (95% CI, 9.5 to 20.1), respectively.
- V. Longer follow up analysis from KRYSTAL-1 presented with the 2025 Gastrointestinal Cancer Symposium demonstrated that at a median follow-up of 20.4 months (original trial's median follow-up was 20.1 months), updated data showed that the overall response rate (ORR) was 34% (95% CI, 25%-45%) in the combination group.
- VI. Events that occurred in at least 20% of the patients were diarrhea (66%), nausea (57%), vomiting (45%), and fatigue (45%). Treatment related adverse events that led to dose reductions occurred in 17 patients (39%) in the monotherapy group. In the combination group, nausea (62%), diarrhea (56%), vomiting (53%), dermatitis acneiform (47%), fatigue (47%), dry skin (41%), headache (31%), dizziness (25%), maculopapular rash (25%), and stomatitis (22%) were the most

- common adverse events. Treatment related adverse events that led to dose reductions occurred in 10 patients (31%) and 5 patients (16%) discontinued due to treatment related adverse events.
- VII. Single-arm, open-label clinical trial may provide indicators of primary efficacy. However, data from these trials are insufficient to determine causal relationship between the drug use with patient outcomes and may not be clinically meaningful to make healthcare decisions.

  Additionally, the primary endpoint, ORR, despite being considered an optimal marker for a single-arm study design, is not a strong surrogate marker. Overall Response Rate (ORR) is not a direct measure of benefit and cannot be used as a comprehensive measure of drug activity.
- VIII. Due to lack of conclusive clinical data to direct a path to curative therapies, NCCN guidelines for NSCLC note that the best management for any patient with cancer is in a clinical trial setting, and participation in trial is especially encouraged. Patients participating in clinical trials receive regular care, often at leading health care facilities with experts in the field while participating in important medical research and further advancements in treatment, with close safety monitoring and follow-up. Participation in a clinical trial remains the most favorable treatment option for patients with advanced NSCLC. Despite the accelerated FDA-approval, continued approval of adagrasib (Krazati) as a subsequent-line treatment of NSCLC and mCRC, remains contingent upon verification of clinical benefit in confirmatory trials. Additionally, an expanded access program via manufacturer, as part of the ongoing clinical studies of adagrasib (Krazati), remains a practical option and an alternative path to treatment for qualifying patients.
- IX. Currently, there are multiple clinical trials (Phase 1b / 2) ongoing for adagrasib (Krazati) in the settings of NSCLC, colorectal cancer, and other solid tumors harboring KRAS G12C mutation. Additionally, adagrasib (Krazati) is being studied as a combination regimen with other targeted therapies (e.g., MEK inhibitor, EGFR inhibitor, SHP2 inhibitor) for the treatment of NSCLC. These clinical trials are in early phases and as of June 2025, data is not available for review.

#### **Investigational or Not Medically Necessary Uses**

I. Adagrasib (Krazati) has not been sufficiently studied for safety and efficacy for any condition to date.

#### References

- 1. Jänne PA, Riely GJ, et al. Adagrasib in Non-Small-Cell Lung Cancer Harboring a *KRASG12C* Mutation. N Engl J Med. 2022 Jul 14;387(2):120-131.
- Takamasa K, Suda K, et al. KRAS Secondary Mutations That Confer Acquired Resistance to KRAS G12C Inhibitors, Sotorasib and Adagrasib, and Overcoming Strategies: Insights From In Vitro Experiments. J Thor Oncol. 2021 16 (8): 1321-1332.
- 3. Black RC, Khurshid H. NSCLC: an update of driver mutations, their role in pathogenesis and clinical significance. R I Med J. (2013). 2015; 98: 25-8.
- Aggarwal S, Whipple S, Hsu H, et al. 1339P: Clinicopathological characteristics and treatment patterns observed in real-world care in patients with advanced non-small cell lung cancer (NSCLC) and KRAS G12C mutations in the Flatiron Health (FH)-Foundation Medicine (FMI) Clinico-Genomic Database (CGDB). Ann Oncol. 2020;31: S860.



<sup>\*</sup> The Moda Split Fill program is a physician-centric, patient engagement program intended to provide enhanced patient and physician support while accomplishing the goals of minimizing waste and avoiding incremental healthcare costs due to medication intolerance and unexpected change or termination of therapy regimen. Under the Split Fill program, the identified medications are programmed for fills of up to a 14 or 15-day supply for the duration of the first three months (86 or 90 days) of therapy. This program affords additional interactions with a specialty pharmacist, allowing more frequent assessments of side effects and barriers to adherence. Each fill is administered at half of the member cost-share, thereby reducing the economic burden if they must discontinue therapy mid-month.

- 5. Hayashi H, Okamoto I, Taguri M, Morita S, & Nakagawa K. Post-progression survival in patients with advanced non-small-cell lung cancer who receive second-line or third-line chemotherapy. *Clin Lung Cancer*. 2013; 14:261-266.
- 6. National comprehensive Cancer Network. NCCN Guidelines: Non-small Cell Lung Cancer V3.2025. Available at: <a href="http://www.nccn.org/professionals/physician\_gls/pdf/nscl.pdf">http://www.nccn.org/professionals/physician\_gls/pdf/nscl.pdf</a>. Updated January 14, 2025.
- 7. Yaeger R, Weiss J, Pelster MS, et al. Adagrasib with or without Cetuximab in Colorectal Cancer with Mutated KRAS G12C. N Engl J Med. 2023;388(1):44-54.
- 8. National comprehensive Cancer Network. NCCN Guidelines: Colon Cancer Versions 3.2025. Available at: <a href="http://www.nccn.org/professionals/physician\_gls/pdf/nscl.pdf">http://www.nccn.org/professionals/physician\_gls/pdf/nscl.pdf</a>. Updated April 24, 2025.
- 9. National comprehensive Cancer Network. NCCN Guidelines: Rectal Cancer Versions 2.2025. Available at: <a href="http://www.nccn.org/professionals/physician\_gls/pdf/nscl.pdf">http://www.nccn.org/professionals/physician\_gls/pdf/nscl.pdf</a>. Updated March 31, 2025.

#### **Related Policies**

Policies listed below may be related to the current policy. Related policies are identified based on similar indications, similar mechanisms of action, and/or if a drug in this policy is also referenced in the related policy.

Policy Name	Disease state
regorafenib (Stivarga®)	Gastrointestinal stromal tumor, metastatic colorectal cancer, hepatocellular
	carcinoma
trifluridine/tipiracil (Lonsurf®)	Stomach or esophagogastric adenocarcinoma, metastatic colorectal cancer
encorafenib (Braftovi®), binimetinib	Malignant melanoma (BRAF V600E mutation), metastatic colorectal cancer with BRAF
(Mektovi®)	V600E mutation
fruquintinib (Fruzaqla™)	Metastatic colorectal cancer (mCRC)
sotorasib (Lumakras™)	Non-Small Cell Lung Cancer (NSCLC), advanced or metastatic with a KRAS G12C
	mutation, Colorectal cancer, metastatic with a KRAS G12C mutation

#### Policy Implementation/Update

, , , , , , , , , , , , , , , , , , , ,	
Action and Summary of Changes	Date
Added new FDA approved indication for treatment of metastatic colorectal cancer with KRAS G12C mutation to E/I section with supporting evidence. Updated related polices table. Updated QL table to reflect correct 200mg tablet.	06/2025
Policy created	11/2022



## **ALK+ Inhibitors**



#### **UMP POLICY**

Policy Type: PA/SP Pharmacy Coverage Policy: UMP002

Split Fill Management\* (applies to ensartinib [Ensacove], lorlatinib [Lorbrena], crizotinib [Xalkori], ceritinib [Zykadia] and brigatinib [Alunbrig] only)

#### **Description**

Crizotinib (Xalkori), ceritinib (Zykadia), alectinib (Alecensa), brigatinib (Alunbrig), lorlatinib (Lorbrena), and ensartinib (Ensacove) are orally administered anaplastic lymphoma kinase positive (ALK+) tyrosine kinase inhibitors (TKI).

#### **Length of Authorization**

- Initial: Six months
- Renewal: 12 months
  - Up to a maximum duration of 2 years for alectinib (Alecensa) for adjuvant treatment of NSCLC

#### **Quantity limits**

<b>Product Name</b>	Indication	Dosage Form	Quantity Limit	
	ALK+ NSCLC, metastatic; ROS1+ NSCLC, metastatic;	200 mg capsules	60 capsules/30 days	
crizotinib	ALK+ IMT, unresectable, recurrent, nib refractory	250 mg capsules	60 capsules/30 days	
(Xalkori)	ALK+ systemic ALCL, relapsed/refractory;	200 mg capsules	120 capsules/30 days	
	ALK+ IMT, unresectable, recurrent, refractory	250 mg capsules	120 capsules/30 days	
alectinib	ALK+ NSCLC,	150 mg capsules	240 capsules/30 days	
(Alecensa) ceritinib	adjuvant treatment, metastatic	150 mg capsules	84 capsules/28 days	
(Zykadia)		150 mg tablets	84 tablets/28 days	
-		30 mg tablets	180 tablets/30 days	
brigatinib		90 mg tablets	30 tablets/30 days	
brigatinib (Alunbrig)		90 mg and 180 mg	30 tablets/30 days	
(Aldibrig)	ALK+ NSCLC, metastatic	tablet titration pack	30 tablets/30 days	
		180 mg tablets	30 tablets/30 days	
lorlatinib		25 mg tablets	90 tablets/30 days	
(Lorbrena)		100 mg tablets	30 tablets/30 days	
ensartinib		25 mg capsule	90 capsules/30 days	
(Ensacove)		100 mg capsule	60 capsules/30 days	



#### **Initial Evaluation**

- I. Crizotinib (Xalkori), ceritinib (Zykadia), alectinib (Alecensa), brigatinib (Alunbrig), lorlatinib (Lorbrena), and ensartinib (Ensacove) may be considered medically necessary when the following criteria below are met:
  - A. The medication is prescribed by, or in consultation with, an oncologist; AND
  - B. The medication will not be used in combination with other agents and will be used as monotherapy for the diagnosis submitted; **AND**
  - C. A diagnosis of Non-Small Cell Lung Cancer (NCSLC); AND
  - D. Meets one of the following:
    - 1. Request is for the adjuvant treatment following complete tumor resection; AND
      - Member has completely resected stage II–IIIA or stage IIIB (T3, N2) NSCLC or tumors are ≥ 4 cm or node positive; AND
      - ii. Disease is anaplastic lymphoma kinase (ALK)-positive as detected by an FDA-approved test; **OR**
    - 2. Member has recurrent, advanced or metastatic (stage IV) disease; AND
      - Disease is anaplastic lymphoma kinase (ALK)-positive as detected by an FDA-approved test; AND
        - The request is for alectinib (Alecensa), ceritinib (Zykadia), or brigatinib (Alunbrig); AND
          - i. The member has not progressed on any other agent listed in this policy; **OR**
          - ii. The member has progressed on or after use of crizotinib (Xalkori); OR
        - b. The request is for crizotinib (Xalkori) or ensartinib (Ensacove); AND
          - i. The member has not progressed on any other agent listed in this policy; **OR**
        - c. The request is for Iorlatinib (Lorbrena); OR
      - ii. Disease is ROS1+ as detected by an FDA-approved test; AND
        - a. The request is for crizotinib (Xalkori) or ceritinib (Zykadia)
- II. Crizotinib (Xalkori), ceritinib (Zykadia), alectinib (Alecensa), brigatinib (Alunbrig), lorlatinib (Lorbrena), and ensartinib (Ensacove) are considered <u>investigational</u> when used for all other conditions, including but not limited to:
  - A. ALK+ systemic Anaplastic Large Cell Lymphoma (ALCL) in patients one year of age and older
  - B. Inflammatory myofibroblastic tumors (IMT)
  - C. NSCLC outside of the ROS1+ or ALK mutation (e.g., RET-rearranged NSCLC)
  - D. Erdheim-Chester Disease (ECD) with ALK fusion
  - E. Large B-Cell Lymphoma (LBCL)
  - F. NSCLC in combination with other therapies
  - G. Thyroid cancer
  - H. Melanoma
  - I. Gastrointestinal cancer
  - J. Prostate cancer
  - K. Leukemias or lymphomas
  - L. Urothelial cancer



#### **Renewal Evaluation**

- I. Member has received a previous prior authorization approval for this agent through this health plan or has been established on therapy from a previous health plan; **AND**
- II. Member is not continuing therapy based off being established on therapy through samples, manufacturer coupons, or otherwise. If they have, initial policy criteria must be met for the member to qualify for renewal evaluation through this health plan; **AND**
- III. Medication will not be used in combination with another targeted chemotherapy (e.g. Alectinib (Alecensa), brigatinb (Alunbrig), ceritinib (Zykadia), crizotinib (Xalcori)); **AND**
- IV. There is documentation of disease response with treatment, defined by stabilization of disease, decrease in tumor size, or tumor spread.

#### **Supporting Evidence**

- I. There is currently no evidence for safety and efficacy of any of these agents in combination with another ALK inhibitor, or in combination with any other therapies for the treatment of non-small-cell lung cancer (NSCLC). Any open prior authorizations for other ALK-inhibitors will be closed if coverage is approved for an agent in this policy. These agents have only been studied for the adjuvant treatment, metastatic, and adult populations with NSCLC in clinical trials.
- II. The National Comprehensive Cancer Network guidelines for treatment of ALK-positive NSCLC (version 3.2025) recommend alectinib (Alecensa), brigatinib (Alunbrig), lorlatinib (Lobrena), and ensartinib (Ensacove) as first line treatment (category 1, preferred) and crizotinib (Xalkori) and ceritinib (Zykadia) as useful in certain circumstances (category 1).

#### Alectinib (Alecensa)

- III. Alectinib (Alecensa) is indicated as adjuvant treatment in adult patients following tumor resection of anaplastic lymphoma kinase (ALK)-positive non-small cell lung cancer (NSCLC) (tumors ≥ 4 cm or node positive), as detected by an FDA-approved test. Alectinib (Alecensa) was evaluated in the international, open-label, phase 3 ALINA trial which assessed the efficacy and safety of 24 months of adjuvant alectinib vs. platinum-based chemotherapy in 257 patients with completely resected stage IB to IIIA ALK-positive NSCLC. The primary endpoint was disease-free survival (DFS). Patients were randomized to receive oral alectinib (600 mg twice daily) for 24 months or chemotherapy (cisplatin and vinorelbine, gemcitabine, or pemetrexed) for four 21-day cycles. Treatment with alectinib reduced the risk of recurrence or death by 76% (HR, 0.24; 95% CI, 0.13–0.45; P<0.001) compared with adjuvant chemotherapy alone. The alectinib group also had a 78% improvement in central nervous system DFS (HR, 0.22; 95% CI, 0.08–0.58). Alectinib was well tolerated with no new safety signals. Therapy with alectinib (Alecensa) for two years is recommended as a category 1 treatment for patients with completely resected stage and positive for ALK rearrangements.
- IV. Alectinib (Alecensa) has been evaluated in the first-line setting for metastatic ALK+ NSCLC, or after progression on crizotinib (Xalkori). A class review was done in 2018 which revealed advantages with alectinib (Alecensa) including superior head-to-head progression-free survival (PFS), intracranial response compared to crizotinib, and a more favorable safety profile via indirect comparison. As of September 2024, NCCN guideline for NSCLC list the following as first line therapy for ALK-positive NSCLC when ALK rearrangement is discovered prior to first line systemic therapy (all category 1): alectinib (Alecensa), brigatinib (Alunbrig), and lorlatinib (Lorbrena) are preferred, ceritinib (Zykadia) is marked as "other recommended treatment," and crizotinib ((Xalkori) marked useful in certain circumstances for performance status 0-4.



- V. A review of clinical data indicates that all ALK+ tyrosine kinase inhibitors indicated in the first-line treatment setting have comparable evidence with no agent standing out as superior to others (based on efficacy analysis supported by improvement in PFS, comparable toxicity profiles, and no clear survival advantage reported for any of the agents). Alectinib was recommended as the preferred first-line therapy of ALK-positive NSCLC by National Comprehensive Cancer Network (NCCN) NSCLC panel (V9.2024) (based on clinical trial data from ALEX and J-ALEX trials). As of September 2024, this recommendation remains unchanged. Additionally, alectinib (Alecensa) has been evaluated after progression on crizotinib (Xalkori) or lorlatinib (Lorbrena); however, safety and efficacy after progression on ceritinib (Zykadia) and/or brigatinib (Alunbrig) are unknown.
- VI. Patients typically have disease progression after first-line therapy with alectinib, brigatinib, ceritinib, crizotinib, or lorlatinib; subsequent therapy recommendations are described in the algorithm and often include continuing the first-line targeted therapies, depending on the type of progression. In the second line setting, several agents have been evaluated after progression on crizotinib (Xalkori). Lorlatinib (Lorbrena) is the only agent at this time that has been evaluated in the third line setting following progression on crizotinib (Xalkori) and one other ALK+ TKI for NSCLC.

#### Lorlatinib (Lobrena)

- VII. Lorlatinib (Lorbrena) received its FDA-approval for second or greater line therapy in the metastatic setting of NSCLC. In March 2021, Iorlatinib (Lorbrena) received expanded approval in the first line setting for metastatic ALK+ NSCLC based on the data from a phase 3, open-label, randomized clinical trial (CROWN study). In 296 previously untreated patients with advanced metastatic ALK+ NSCLC, lorlatinib (Lorbrena) showed higher efficacy as compared to crizotinib (Xalkori) based on a 12-month PFS rate of 78% (95% CI; 70, 84) versus that of 39% (95% CI, 30 to 48) in crizotinib arm [HR 0.28; (95% CI, 0.19 to 0.41); P<0.001]. Median PFS for lorlatinib (Lorbrena) was not reached while that for crizotinib (Xalkori) was 9.3 months (95% CI; 7.6, 11.1). In an updated analysis from the CROWN study, after 5 years of follow-up, lorlatinib continued to show superior efficacy over crizotinib in patients with ALK+ NSCLC, with at a median follow-up of 60.2 months, median PFS was still NR with lorlatinib. Most (76%) PFS events occurred in the first 2 years with lorlatinib in the CROWN study, with only six additional PFS events occurring between 3 years and 5 years. At the time of this analysis in May 2024, the required number of OS events for a protocol-specified second interim analysis was not met. Overall survival (OS) follow-up is currently ongoing in the CROWN study.
- VIII. ROS1 gene rearrangements occur in an estimated 1% 2% of patients with NSCLC. The NCCN guidelines recommend crizotinib, entrectinib, or ceritinib as first-line monotherapy options for patients with ROS1+ metastatic NSCLC. Ceritinib (Zykadia) is an "other recommended" first-line therapy option for patients with ROS1+ metastatic NSCLC and provides a cost-effective treatment option. Crizotinib (Xalkori) is currently FDA-approved for ROS1+ NSCLC and ALK+ systemic ALCL.

#### **Brigatinib** (Alunbrig)

IX. Brigatinib (Alunbrig) was evaluated in an open-label, Phase 3, randomized trial against crizotinib (Xalkori) in metastatic ALK+ NSCLC. The study included 275 subjects, and those receiving brigatinib (Alunbrig) had a greater PFS (12-month PFS was 67% versus 43%; HR 0.49, p<0.001). The intracranial response was 78% for brigatinib (Alunbrig) and 29% for crizotinib (Xalkori). The data is not considered high quality due to open label trial design, and lack of clinically significant outcomes such as overall survival and quality of life parameters.



#### **Ensartinib** (Ensacove)

- X. Ensartinib (Ensacove) is the sixth FDA-approved ALK inhibitor for the treatment of ALK-positive NSCLC and joins crizotinib (Xalkori), ceritinib (Zykadia), alectinib (Alecensa), brigatinib (Alunbrig), and lorlatinib (Lobrena). Ensartinib (Ensacove) exhibits brain-penetrant properties like alectinib (Alecensa), brigatinib (Alunbrig), and lorlatinib (Lobrena).
- XI. Ensartinib (Ensacove) was studied in a Phase 3, open-label, randomized study (eXALT3). The study included 290 participants 18 years and older with confirmed locally advanced or metastatic ALK-positive NSCLC. Participants with prior ALK inhibitors were not permitted. Participants were randomized to receive ensartinib (Ensacove) 225mg orally once daily or crizotinib (Xalkori) 250mg orally twice daily. Baseline characteristics were similar between both groups: median age 54 years, mostly men (51%), Asian (56%), and never smokers (62%). The primary endpoint was PFS, which was significantly higher in the ensartinib (Ensacove) group compared to crizotinib (25.8 months vs 12.7 months, HR 0.51 (0.35, 0.72), p<0.001. Overall survival (OS) was not mature at the time of PFS analysis.
- XII. There is currently no evidence that ALK-inhibitors improve clinical outcomes (e.g., overall survival, quality of life) in patients with NSCLC. Quality of life parameter improvements were reported in CROWN study for lorlatinib (Lorbrena). However, this improvement was not clinically significant. Although PFS data is promising, PFS is a surrogate endpoint in NSCLC that has not been correlated with improved outcomes.
- XIII. Insight from oncology specialists indicate that the diagnosis of stage IV metastatic disease can include intra-pulmonary (disease contained within the lungs) and extra-pulmonary (disease spread to organs outside the lungs) metastases. Intra-pulmonary metastases are typically staged as M1a and described as one of the following situations: separate nodule in the other lung, pleural or pericardial nodules, or malignant pleural or pericardial effusions. The treatment approach for those with intra-pulmonary metastases should be individualized and include surgery and, when surgery is not feasible, standard systemic therapy.
- XIV. Information on FDA-approved tests for the detection of ALK rearrangements in NSCLC is available at http://www.fda.gov/CompanionDiagnostics

#### **Investigational or Not Medically Necessary Uses**

- I. The agents in this policy have not been sufficiently evaluated in the following settings. There may be NCCN recommendations or low-quality data available; however, safety and efficacy have not been established for:
  - A. ALK+ systemic Anaplastic Large Cell Lymphoma (ALCL) in patients one year of age and older
    - i. In January 2021, crizotinib (Xalkori) received expanded approval in patients aged one and older with ALK+ relapsed or refractory systemic anaplastic large cell lymphoma (ALCL) based on a phase 2, open-label, single-arm study in 26 patients aged one to ≤ 21 years with ALK+ ALCL. All enrolled patients were refractory to systemic chemotherapy, two patients were refractory to a monoclonal antibody, and one patient was refractory to brentuximab. Primary outcome studied was objective response rate (ORR), which was 88% [95% CI 71-96]. There were 21 (81%) and 2 (8%) of patients who achieved complete response (CR) and partial response (PR), respectively. The median time to first response was 3.9 weeks (range: 3.5-9.1 weeks). Progression free survival and overall survival were not evaluated.



- ii. The NCCN guidelines for peripheral T-cell lymphoma version 4.2024 recommend ALK+ Inhibitors (alectinib, brigatinib, ceritinib, crizotinib, and lorlatinib) as other recommended regimens for the treatment ALK+ ALCL. Enrollment in clinical trial remains the preferred regimen for ALCL. There is currently no evidence that crizotinib (Xalkori) or other ALK inhibitors improves clinically meaningful outcomes (e.g., overall survival, quality of life) in patients with ALCL. Improvement in ORR has not been correlated with improved clinically meaningful outcomes. While Alectinib is approved for relapsed/refractory ALCL in Japan, crizotinib (Xalkori) and remaining ALK inhibitors remain an investigational treatment in all patients with ALCL.
- B. Inflammatory myofibroblastic tumors (IMT)
  - i. In July 2022, crizotinib (Xalkori) received FDA approval for the treatment of adult and pediatric patients one year and older with unresectable, recurrent, or refractory ALK+ IMT. The medication received the approval based on two clinical trials, one in the pediatric space and one in adults.
  - ii. The efficacy of crizotinib (Xalkori) in pediatrics was evaluated in a multicenter, single-arm, open-label Phase 2 study in fourteen patients aged 1 to 21 with unresectable, recurrent, or refractory ALK+ IMT. Twelve patients had undergone prior therapy, most commonly surgery, but also chemotherapy and radiation. Twelve of the fourteen patients received 280mg/m^2 twice daily until disease progression or unacceptable toxicity; two patients received a lower dose. The primary endpoint was objective response rate (ORR); five patients attained a complete response and seven had a partial response.
  - iii. The efficacy of crizotinib (Xalkori) in adults was evaluated in a multicenter, singlearm, open-label phase 1b study of seven patients with unresectable, recurrent, or refractory ALK+IMT. Patients received 250 mg twice daily in evaluation of the primary outcome of ORR. Of the seven patients, one patient had a complete response, five patients had a partial response, and the median duration of treatment was nearly three years in 67% of these patients.
  - iv. The NCCN soft tissue sarcoma version 2.2024 guidelines recommend ALK+ Inhibitors (alectinib, brigatinib, ceritinib, crizotinib, and Iorlatinib) ) as preferred category 2A regimens for the treatment of IMT with ALK+ translocation.
  - v. Currently, there is no evidence that crizotinib (Xalkori) improves clinically meaningful outcomes (e.g., overall survival, quality of life) in patients with ALK+IMT. Improvement in ORR has not been correlated with improved clinically meaningful outcomes. ALK+ inhibitors remain an investigational treatment in all patients with ALK+IMT.
- C. ROS1+ NSCLC for any agent in this policy except for crizotinib (Xalkori)
- D. NSCLC outside of the ROS1+ or ALK mutation (e.g., RET-rearranged NSCLC)
- E. Erdheim-Chester Disease (ECD) with ALK fusion
  - i. The NCCN recommends the use of ALK+ inhibitors (alectinib, brigatinib, ceritinib, crizotinib, and lorlatinib) for anaplastic lymphoma kinase (ALK)-fusion targeted symptomatic Erdheim-Chester Disease in certain circumstances. However their use in histiocytic neoplasms like ECD has not been evaluated for efficacy and safety in phase III clinical trials.
- F. Large B-Cell Lymphoma (LBCL)
- G. NSCLC in combination with other therapies
- H. Thyroid cancer



- Melanoma
- J. Gastrointestinal cancer
- K. Prostate cancer
- L. Leukemias or lymphomas
- M. Urothelial cancer

#### References

- 1. Lorbrena [Prescribing Information]. New York, NY: Pfizer, April 2023.
- 2. Xalkori [Prescribing Information]. New York, NY: Pfizer, September 2023
- 3. Zykadia [Prescribing Information]. East Hanover, NJ: Novartis Pharmaceuticals, October 2021.
- Alunbrig [prescribing information]. Cambridge, MA: Ariad Pharmaceutical. February 2022.
- 5. Alecensa [prescribing information]. San Francisco, CA: Genentech USA, Inc. April 2024.
- 6. NCCN: NCCN Non-Small Cell Lung Cancer Guidelines Versions 3.2025 January 14, 2025
- 7. NCCN Guidelines for the treatment of T-Cell Lymphomas. Version 4.2024. National Comprehensive Cancer Network. Available at: https://www.nccn.org/.
- 8. NCCN Guidelines for the treatment of Soft Tissue Sarcoma Version 2.2024 National Comprehensive Cancer Network. Available at: https://www.nccn.org/..
- NCCN Guidelines for the treatment of Histiocytic Neoplasms Version 2.2024. National Comprehensive Cancer Network. Available at: <a href="https://www.nccn.org/">https://www.nccn.org/</a>.
- 10. Up To Date. Uncommon Sarcoma Subtypes, Inflammatory Myofibroblastic Tumor; updated August 24, 2022.
- 11. Bauer T., Besse B., Solomon, B., et at. Lorlatinib in patients with ALK-positive non-small-cell lung cancer: results from a global phase 2 study. Lancet Oncol. 2018. 19: 1654-1667
- 12. Xcovery Holding Company LLC. Study comparing X-396 (ensartinib) to crizotinib in ALK positive non-small-cell lung cancer (NSCLC) patients. U.S. National Library of Medicine Clinical Trials website. https://clinicaltrials.gov/ct2/show/NCT02767804. May 22, 2017. Accessed December 21, 2017.
- European Society. ELCC 2017 News: ensartinib demonstrates CNS activity in ALK-positive NSCLC patients. European Society for Medical Oncology website. <a href="http://www.esmo.org/Conferences/Past-Conferences/ELCC-2017-Lung-Cancer/News-Press-Releases/Ensartinib-Demonstrates-CNS-Activity-in-ALK-positive-NSCLC-Patients">http://www.esmo.org/Conferences/Past-Conferences/ELCC-2017-Lung-Cancer/News-Press-Releases/Ensartinib-Demonstrates-CNS-Activity-in-ALK-positive-NSCLC-Patients</a>. May 06, 2017. Accessed December 21, 2017.
- Pfizer. A study of pf-06463922 an ALK/ROS1 inhibitor in patients with advance non-small-cell lung cancer with specific molecular alterations. U.S. National Library of Medicine Clinical Trials website. <a href="https://clinicaltrials.gov/ct2/show/NCT01970865">https://clinicaltrials.gov/ct2/show/NCT01970865</a>. November 22, 2017. Accessed December 21, 2017.
- 15. Peters S, Camidge DR, Shaw AT, et al. Alectinib versus Crizotinib in Untreated ALK-Positive Non-Small-Cell Lung Cancer. N Engl J Med. 2017.
- 16. Solomon BJ, Mok T, Kim DW, et al. First-line crizotinib versus chemotherapy in ALK-positive lung cancer. *N Engl J Med*. 2014;371(23):2167-77.
- 17. Soria JC, Tan DS, Chiari R, et al. First-line ceritinib versus platinum-based chemotherapy in advanced ALK-rearranged non-small-cell lung cancer (ASCEND-4): a randomized, open-label, phase 3 study. *Lancet*. 2017;389(10072):917-929.
- 18. Gadgeel SM, Shaw AT, Govindan R, et al. Pooled Analysis of CNS Response to Alectinib in Two Studies of Pretreated Patients with ALK-Positive Non-Small-Cell Lung Cancer. *J Clin Oncol*. 2016;34(34):4079-4085.
- 19. Gadgeel S, Shaw AT, Barlesi F, et al. Cumulative incidence rates for CNS and non-CNS progression in two phase II studies of alectinib in ALK-positive NSCLC. *Br J Cancer*. 2018;118(1):38-42.
- 20. Shaw AT, Kim TM, Crinò L, et al. Ceritinib versus chemotherapy in patients with ALK-rearranged non-small-cell lung cancer previously given chemotherapy and crizotinib (ASCEND-5): a randomised, controlled, open-label, phase 3 trial. *Lancet Oncol.* 2017;18(7):874-886.
- 21. Kim DW, Tiseo M, Ahn MJ, et al. Brigatinib in Patients with Crizotinib-Refractory Anaplastic Lymphoma Kinase-Positive Non-Small-Cell Lung Cancer: A Randomized, Multicenter Phase II Trial. *J Clin Oncol.* 2017:JCO2016715904.



<sup>\*</sup> The Moda Split Fill program is a physician-centric, patient engagement program intended to provide enhanced patient and physician support while accomplishing the goals of minimizing waste and avoiding incremental healthcare costs due to medication intolerance and unexpected change or termination of therapy regimen. Under the Split Fill program, the identified medications are programmed for fills of up to a 14 or 15-day supply for the duration of the first three months (86 or 90 days) of therapy. This program affords additional interactions with a specialty pharmacist, allowing more frequent assessments of side effects and barriers to adherence. Each fill is administered at half of the member cost-share, thereby reducing the economic burden if they must discontinue therapy mid-month.

- 22. Camidge DR, Kim HR, Ahn MJ, et al. Brigatinib versus Crizotinib in ALK-Positive Non-Small-Cell Lung Cancer. N Engl J Med. 2018;379(21):2027-2039.
- 23. Shaw AT, Bauer TM, de Marinis F, Felip E, Goto Y, Liu G, Mazieres J, Kim DW, Mok T, Polli A, Thurm H, Calella AM, Peltz G, Solomon BJ; CROWN Trial Investigators. First-Line Lorlatinib or Crizotinib in Advanced *ALK*-Positive Lung Cancer. N Engl J Med. 2020 Nov 19;383(21):2018-2029. doi: 10.1056/NEJMoa2027187. PMID: 33207094.
- 24. Mossé YP, Voss SD, Lim MS, et al. Targeting ALK With Crizotinib in Pediatric Anaplastic Large Cell Lymphoma and Inflammatory Myofibroblastic Tumor: A Children's Oncology Group Study. J Clin Oncol. 2017;35(28):3215-3221. doi:10.1200/JCO.2017.73.4830
- 25. Foster JH, Voss SD, Hall DC, et al. Activity of Crizotinib in Patients with ALK-Aberrant Relapsed/Refractory Neuroblastoma: A Children's Oncology Group Study (ADVL0912). Clin Cancer Res. 2021 Jul 1;27(13):3543-3548. doi: 10.1158/1078-0432.CCR-20-4224. Epub 2021 Feb 10. PMID: 33568345; PMCID: PMC8254744.
- 26. Gambacorti-Passerini C, Orlov S, Zhang L et al. Long-term effects of crizotinib in ALK-positive tumors (excluding NSCLC): A phase 1b open-label study. Am J Hematol. 2018 May;93(5):607-614. doi: 10.1002/ajh.25043. Epub 2018 Feb 8. PMID: 29352732; PMCID: PMC5947833.
- 27. Hotta K, Hida T, Nokihara H, et al. Final overall survival analysis from the phase III J-ALEX study of alectinib versus crizotinib in ALK inhibitor-naïve Japanese patients with ALK-positive non-small-cell lung cancer. *ESMO Open*. 2022;7(4):100527. doi:10.1016/j.esmoop.2022.100527
- 28. Shaw AT, et al. Alectinib in ALK positive, crizotinib resistant, non small cell lung cancer: a single group, multicentre, phase 2 trial. Lancet Oncol 2016;17:234-242
- 29. Hida T, et al. Alectinib versus crizotinib in patients with ALK-positive non-smallcell lung cancer (J-ALEX): an open-label, randomised phase 3 trial. Lancet 2017;390:29-39.
- 30. Ou SI, et al. Alectinib in crizotinib refractory ALK rearranged non small cell lung cancer: a phase II global study. J Clin Oncol 2016;34:661-668
- 31. Naito T, Shiraishi H, Fujiwara Y. Brigatinib and Iorlatinib: their effect on ALK inhibitors in NSCLC focusing on resistant mutations and central nervous system metastases. *Jpn J Clin Oncol*. 2021;51(1):37-44. doi:10.1093/jjco/hyaa192
- 32. Lim SM, et al. Open-label, multicenter, phase II study of ceritinib in patients with non-small-cell lung cancer harboring ROS1 rearrangement. J Clin Oncol 2017;35:2613-2618.
- 33. Shaw AT, et al. Crizotinib in ROS1-rearranged non-small-cell lung cancer. N Engl J Med 2014;371:1963-1971.
- 34. Solomon BJ, Liu G, Felip E, et al. Lorlatinib Versus Crizotinib in Patients With Advanced *ALK*-Positive Non-Small Cell Lung Cancer: 5-Year Outcomes From the Phase III CROWN Study. *J Clin Oncol*. Published online May 31, 2024. doi:10.1200/JCO.24.00581
- 35. Ensacove (ensartinib) [prescribing information]. Miami, FL: Xcovery Holdings Inc; December 2024.
- 36. Horn L, Wang Z, Wu G, et al. Ensartinib vs Crizotinib for Patients With Anaplastic Lymphoma Kinase-Positive Non-Small Cell Lung Cancer: A Randomized Clinical Trial. JAMA Oncol. 2021;7(11):1617-1625.

#### **Related Policies**

Policies listed below may be related to the current policy. Related policies are identified based on similar indications, similar mechanisms of action, and/or if a drug in this policy is also referenced in the related policy.

Policy Name	Disease state
entrectinib (Rozlytrek)	ROS1+ metastatic NSCLC
repotrectinib (Augtyro)	ROS1+ metastatic NSCLC, NRTK fusion solid tumors

#### **Policy Implementation/Update:**

Action and Summary of Changes	Date
Added criteria and supporting evidence for ensartinib (Ensacove) for treatment of ALK+NSCLC (newly FDA approved October 2024).	05/2025
Removed step through alectinib as the preferred treatment option in advance/metastatic NSCLC. Added criteria for alectinib for adjuvant treatment of ALK+ NSCLC. Added certinib as a treatment option in ROS1+ NSCLC. Updated requirements for lorlatinib in ALK+ NSCLC. Removed oncologist specialist requirement in renewal. Updated supporting evidence, E/I, references, related policies.	
Added expanded indication for crizotinib (Xalkori) for ALK+ IMT as investigational and updated quantity limit table to include this indication	04/2023
Updated supporting evidence around alectinib being the preferred first-line therapy	11/2021



Added supporting evidence around stage IV metastatic disease and metastases.	10/2021
Added expanded indication for lorlatinib (Lorbrena) in the first-line treatment setting; added indication of ALK+ systemic ALCL for crizotinib (Xalkori) as investigational, updated quantity level limits for crizotinib (Xalkori), updated the supporting evidence section to include crizotinib (Xalkori) in the setting of ALK+ systemic ALCL	04/2021
Criteria update: Transitioned prior authorization criteria to policy format and consolidated all agents into one policy. Brigatinib now allowed for first-line setting if member has CI or intolerance to preferred therapy. Quantity level limits updated to reflect currently available products and package sizes. Addition of Zykadia tablets that are available in addition to the capsules.	07/2019
Criteria updates: Crizotinib updated criteria to new format, moved new start versus continuation question up. Updated prescriber question to fit current format, updated and added a question regarding both of the FDA-approved indications. Added a question regarding other therapies tried and failed or contraindicated. Zykadia updated to new format, deleted try and fail crizotinib question as this agent can now be used first line, added try and fail alectinib question, as per class review this is Moda Health's preferred agent. Removed age question, removed LFT question, QT prolongation question, and placed new versus continuation question up front. Alecensa criteria updated criteria to new format, deleted try and fail crizotinib question as this agent can now be used first line, removed age question. Alunbrig criteria updated to add question regarding prescribed and preferred therapy.	01/2018
Past criteria reviews	12/2012, 09/2014, 12/2015, 06/2017
Criteria created	12/2011



# alpelisib (Piqray®, Vijoice®) UMP POLICY



Policy Type: PA/SP Pharmacy Coverage Policy: UMP003

Split Fill Management\* [Applies to alpelisib (Pigray) ONLY]

#### Description

Alpelisib (Piqray, Vijoice) is an orally administered kinase inhibitor with predominant activity against PIK3CA gene.

#### **Length of Authorization**

• Initial: Six months (first three months split fill for alpelisib [Pigray] only)

Renewal: 12 months

#### **Quantity limits**

Product Name	Indication	Dosage Form	Quantity Limit*
	Advanced or metastatic breast cancer, PIK3CA mutation positive,	150 mg tablets	56 tablets/28 days
		(300 mg daily dose pack)	
alpelisib (Pigray)		200 mg tablets	28 tablets/28 days
alpelisib (Figlay)		(200 mg daily dose pack)	
	HR+, HER2-	200 mg and 50 mg tablets	56 tablets/28 days
	TINT, HENZ-	(250 mg daily dose pack)	ou tablets/26 days
		50 mg tablets	28 tablets/28 days
	PIK3CA-Related Overgrowth Spectrum (PROS) <sup>T,</sup> **	(50 mg daily dose pack)	Zo tablets/ Zo days
alpelisib (Vijoice)		125 mg tablets	28 tablets/28 days
		(125 mg daily dose pack)	
		200 mg and 50 mg tablets	56 tablets/28 days
		(250 mg daily dose pack)	Ju tablets/ 20 days

<sup>\*</sup>Quantity limit exceptions not allowed, except for dose reductions.

#### **Initial Evaluation**

- I. Alpelisib (Pigray) may be considered medically necessary when the following criteria are met:
  - A. The member is 18 years of age or older; AND
  - B. The medication is prescribed by, or in consultation with, an oncologist; AND
  - C. A diagnosis of advanced or metastatic breast cancer; AND
    - 1. The request is for alpelisib (Pigray); AND
    - 2. The breast cancer is HR-positive, HER2-negative; AND
    - 3. PIK3CA mutation has been tested and confirmed; AND
    - 4. Provider attestation that the member is endocrine resistant or refractory; AND
    - 5. The medication will be used in combination with fulvestrant (Faslodex) only; AND



<sup>&</sup>lt;sup>™</sup>Experimental/ Investigational indication.

<sup>\*\*</sup>Disclaimer: In the event an exception is granted for alpelisib (Vijoice) for any condition, a trial of a comparable, cost-effective formulation of alpelisib will be required [i.e., alpelisib (Piqray)].

- 6. Alpelisib (Piqray) will not be used in combination with <u>any</u> other oncolytic medication including but not limited to CDK4/6 inhibitors (e.g., palbociclib [Ibrance], abemaciclib [Verzenio], ribociclib [Kisqali], etc.]
- II. Alpelisib (Piqray) is considered <u>not medically necessary</u> when the criteria above are not met and/or when used for:
  - A. Breast cancer that is not PIK3CA mutated.
- III. Alpelisib (Piqray, Vijoice) is considered <u>investigational</u> when used for all other conditions, including but not limited to:
  - A. PIK3CA- Related Overgrowth Spectrum (PROS)
  - B. Overgrowth Spectrum disorders without PIK3CA mutation
  - C. Breast cancer that is not HR+, HER2-, PIK3CA mutated, and/or advanced or metastatic
  - D. Meningioma
  - E. Oropharyngeal cancer
  - F. Melanoma
  - G. Renal cell cancer
  - H. Pancreatic cancer
  - I. Head and neck cancers
  - J. Ovarian cancer

#### **Renewal Evaluation**

- I. Member has received a previous prior authorization approval for this agent through this health plan or has been established on therapy from a previous health plan; **AND**
- II. Member is not continuing therapy based off being established on therapy through samples, manufacturer coupons, or otherwise. If they have, initial policy criteria must be met for the member to qualify for renewal evaluation through this health plan; **AND**
- III. Alpelisib (Pigray) will be used in combination with fulvestrant (Faslodex); AND
  - A. Alpelisib (Piqray) will not be used in combination with <u>any</u> other oncolytic medication including but not limited to CDK4/6 inhibitors (e.g., palbociclib [Ibrance], abemaciclib [Verzenio], ribociclib [Kisqali], etc.]; **AND**
- IV. Member has exhibited a positive response to treatment or stability of disease symptoms (e.g., stabilization of disease, a decrease in tumor size or tumor spread)

#### **Supporting Evidence**

I. Alpelisib (Piqray, Vijoice) is an orally administered kinase inhibitor with predominant activity against PIK3CA gene. It is FDA-approved for the treatment of advanced or metastatic breast cancer with PIK3CA mutation, and for PIK3CA-Related Overgrowth Spectrum (PROS). The FDA approvals for these indications are specific to the respective formulation of alpelisib as well as recommended dosing. Alpelisib (Piqray) is indicated for the treatment of breast cancer, and alpelisib (Vijoice) is indicated for the treatment of PROS. Of note, use of alpelisib (Vijoice) for the treatment of PROS is considered experimental and investigational (please see the experimental and investigational section below).

- II. Given the complexities involved with the diagnosis, treatment approaches and management of therapy for the indicated population, the treatment with alpelisib (Piqray) should be initiated by or in consultation with an oncologist.
- III. Alpelisib (Piqray) was evaluated in one double-blind, Phase 3, placebo-controlled randomized trial (SOLAR-1). Both arms were in combination with fulvestrant. The trial evaluated adult subjects with and without the PIK3CA mutation; however, those without the mutation did not show favorable outcomes; thus, the efficacy information stated here is specific to those with the PIK3CA mutation. Safety information was pulled from the entirety of the population.
- IV. Subjects in the pivotal trial had HR+, HER2-, advanced or metastatic breast cancer; 98% of which had received prior endocrine therapy and were deemed to be endocrine resistant. The trial focused on the endocrine-refractory population. The primary efficacy outcome was progression free survival (PFS), and secondary outcomes included PFS per a blinded review committee, overall response (OR) and clinical benefit (CB) (i.e., complete or partial response or stable disease). The primary outcome, PFS, was 11 months versus 5.7 months for alpelisib (Piqray) plus fulvestrant versus placebo plus fulvestrant (HR 0.65, p<0.001). Overall response was 26.6% versus 12.8% respectively, and CB was 61.5% versus 45.3% respectively.</p>
- V. There is a high risk of serious adverse events with alpelisib (Piqray). Serious adverse events occurred in 34.9% versus 16.7% for the placebo group. Adverse events of serious grade that occurred more often in the alpelisib (Piqray) arm versus placebo included: hyperglycemia, diarrhea, abdominal pain, acute kidney injury, anemia, nausea, osteonecrosis of the jaw, rash, stomatitis, erythema multiforme, hypokalemia, mucosal inflammation, maculopapular rash, creatinine increased, brain edema, renal failure, bacteremia, Steven's Johnson Syndrome, and many other cases of serious safety concerns. Common adverse reactions occurring in more than 20% of subjects included laboratory abnormalities (glucose, creatinine, lymphocyte, GGT, ALT, lipase, calcium, hemoglobin), fatigue, decrease appetite, stomatitis, vomiting, weight loss, aPTT prolongation, and alopecia. Tolerability of alpelisib (Piqray) is of concern; 74% of subjects from the treatment arm in SOLAR-1 required a dose-interruption and 64% required a dose-reduction versus 32% and 9% for the placebo arm respectively. Permanent discontinuation of drug due to adverse events occurred in 25% of alpelisib (Piqray) subjects versus 4.2% for subjects in the placebo group.
- VI. The safety and efficacy of alpelisib (Piqray) in patients with HR+, HER2-, advanced or metastatic breast cancer with PIK3CA mutation and prior CDK4/6 inhibitor use has not been extensively studied due to evolving standard of care to include front-line use of CDK4/6 inhibitors.

  Nevertheless, the use of alpelisib (Piqray) may be supported in this setting by a small number of patients included in the SOLAR-1 trial, a Phase 2, open-label trial, BYLieve, as well as several non-interventional, retrospective studies which demonstrate modest efficacy and comparable safety in the real-world setting.

#### **Investigational or Not Medically Necessary Uses**

- I. PIK3CA-Related Overgrowth Spectrum (PROS):
  - \*\* Disclaimer: In the event an exception is granted for alpelisib (Vijoice) for any condition, a trial of a comparable, cost-effective formulation of alpelisib will be required [i.e., alpelisib (Piqray)].
    - A. Alpelisib (Vijoice) received accelerated FDA-approval and a breakthrough therapy designation for the treatment of PIK3CA-related overgrowth spectrum (PROS) in patients two years of age and older, who require systemic therapy. This approval was based on the data of an open-label, retrospective chart review study, and continued approval remains contingent upon confirmatory trials.

- B. Alpelisib (Vijoice) is available as monthly therapy packs consisting of 50 mg, 125 mg and 200 mg tablets. The recommended dose of alpelisib (Vijoice) is 250 mg once daily for adults. For pediatric patients, the dose is age dependent. For children 2 to 6 years of age: 50 mg once a day; and for children ≥6 years of age and adolescents <18 years of age: initial dose of 50 mg daily for 6 months, followed by dose titration to 125 mg once a day to optimize clinical response.
- C. As of September 2022, the monthly cost of alpelisib (Vijoice) remains significantly higher (>2 fold) than that of comparable formulations (therapy packs) of alpelisib (Piqray). In the event an exception is granted for alpelisib (Vijoice) for the treatment of PROS, alpelisib (Piqray) may serve as a comparable cost-effective formulation.
- D. According to the prescribing information for alpelisib (Piqray, Vijoice), there is no well-established maximum dose for the approved indications. It is expected that alpelisib (Vijoice) may be utilized at higher doses in order to optimize clinical response. Availability of alpelisib (Piqray) therapy packs consisting of alpelisib (Piqray) 50 mg, 150 mg, and 200 mg tablets, may provide an avenue for dose escalations and optimizations. As an example, for an adult member requiring 250 mg daily dose of alpelisib (Vijoice), a 250 mg daily dose pack of alpelisib (Piqray) may be considered as an alternative. Similarly, a provider outreach may be needed in order to achieve optimized dosing for adolescent members, for whom the recommended daily dose of alpelisib (Vijoice) is 125 mg. It is estimated that these members may see dose escalations to 150 mg or beyond. In absence of concerns regarding drug toxicity, a daily dose of 150 mg may be efficacious alternative to a 125 mg daily dose.
- E. PIK3CA-related overgrowth spectrum (PROS) is a heterogeneous group of rare, asymmetric overgrowth disorders caused by postzygotic variants in the PIK3CA gene. One PIK3CA encodes the p110 $\alpha$  catalytic subunit of phosphoinositide 3-kinase (PI3K), which transduces activation of tyrosine kinase growth factor and hormone receptors into activation of AKT and mTOR signaling to promote tissue growth.
- F. Overgrowth includes adipose tissue, muscle, skin, bone, blood or lymph vessels, or neural tissue, among others. Adipose and vascular components are particularly striking, reflecting the inherent plasticity and postnatal growth potential of these tissues. Complications of PROS depend on the anatomical site and extent of overgrowth, but may include functional impairment (e.g., of walking or swallowing), pain, recurrent superficial infections, thromboembolism, and/or hemorrhage, all of which may be debilitating, and cause early mortality. Based on the organ system involvement and the types of lesions, PROS may present as heterogeneous segmental overgrowth phenotypes with or without vascular anomalies. Some of the prominent anomalies classified under PROS include CLOVES Syndrome, Klippel-Trenaunay Syndrome (KTS), Fibroadipose Infiltrating Lipomatosis (FIL), and Megalencephaly-Capillary Malformation (MCAP, or M-CM).
- G. Current standard of care for PROS involves regular monitoring, debulking surgery, amputation, and/or endovascular occlusive procedures. Regrowth following surgery occurs frequently and repeated surgery is common.
- H. Allosteric mTOR inhibitors such as sirolimus, which is approved for posttransplant immunosuppression, have been utilized for PROS treatment. Sirolimus may potently attenuate pathological AKT signaling and reduces cell proliferation in dermal fibroblasts derived from people with PROS, which suggests that it could be an effective treatment of PROS. However, it is important to note that the use of sirolimus may only be applicable to the patient population, whose PROS involves vascular and lymphatic malformations with predominant adipose overgrowth. These lesions are typically seen in CLOVES syndrome,

- FIL, and MCAP, and manifest as visible lesions on the contralateral limb, truncal region, and/or face. In absence of these anomalies, the use of sirolimus may be deemed inappropriate by the treating provider.
- I. A non-randomized, single-arm, open-label clinical trial (N=39) assessed the efficacy and safety of low-dose sirolimus (median target plasma levels of 3.3 ng/mL). Patients aged from three years to 65 years were included. For the primary outcome, tissue volumes at affected and unaffected sites were measured by dual-energy X-ray absorptiometry during 26 weeks of untreated run-in and 26 weeks of sirolimus therapy. Among the 30 participants, who completed the study, sirolimus led to a change in mean percentage total tissue volume of −7.2% (SD 16.0, p 0.04) at affected sites, but not at unaffected sites (+1.7%, SD 11.5, p 0.48) (n = 23 evaluable). No differences were detected in QOL scores before and after sirolimus treatment among adults or children. During run-in, five hospitalizations in five participants and two surgical interventions in two participants were recorded. In the treatment phase 15 hospitalizations in 9 participants and no surgical interventions arose. This difference was not significant (p = 0.24). Twenty-eight of 39 (72%) participants had ≥1 adverse event related to sirolimus of which 37% were grade 3 or 4 in severity and 7/39 (18%) participants were withdrawn consequently.
- Efficacy of alpelisib (Vijoice) was evaluated using real-world data from EPIK-P1, a singlearm, open-label retrospective chart review study in patients, who received alpelisib (Vijoice) as part of an expanded access program for compassionate use. Eligible patients had clinical manifestations of PROS that were assessed by the treating physicians as severe or life-threatening and necessitating systemic treatment and had documented evidence of mutation in the PIK3CA gene. The efficacy of alpelisib (Vijoice) was evaluated in a total of 37 patients with at least one target lesion identified on imaging performed within 24 weeks prior to receipt of the first dose. The major efficacy outcome measure was the proportion of patients with a radiological response at week 24 as determined by blinded independent central radiology review, defined as a ≥20% reduction from baseline in the sum of measurable target lesion volume in up to 3 lesions confirmed by at least 1 subsequent imaging assessment. Duration of response was an additional efficacy outcome measure. Of the 37 patients included in the efficacy population, 27% (95% CI: 14, 44) had a radiological response at week 24. The most common (≥10%) adverse reactions occurring in patients were diarrhea, stomatitis, and hyperglycemia. Additionally, improvements in functionality were observed as determined by Eastern Cooperative Oncology Group Performance Status (ECOG PS) scale and Lansky and Karnofsky scales: at baseline, the performance status was recorded for 47 patients: at the 24 weeks follow-up, 30% of patients showed ECOG PS improvement of at least 1 point and Karnofsky scale at least 20
- K. Despite accelerated approval and orphan designation, continued approval of alpelisib (Vijoice) remains contingent upon the verification of clinical benefit in confirmatory trials. Although FDA-approved for the treatment of PROS, efficacy data for alpelisib (Vijoice) is based on a retrospective chart review of a small patient population. The quality of data is considered low and the true clinical value of alpelisib (Vijoice) for the treatment of PROS remains undetermined.
- L. Given the lack of curative therapy options and paucity of clinical data supporting the use of currently approved therapies, enrollment in a clinical trial may remain a practical management approach for patients with PROS. Patients participating in clinical trials receive regular care, often at leading health care facilities with experts in the field, while participating in important medical research and further advancements in treatment, with

close safety monitoring and follow-up. Participation in a clinical trial remains the most favorable treatment option for patients with advanced diseases with limited or no treatment options. As of September 2022, alpelisib (Vijoice) is available to patients via ongoing clinical trial and an expanded access program across the US and other countries.

- II. Breast cancer without PIK3CA mutation.
  - A. Alpelisib (Piqray) was evaluated in breast cancer patients that did not have the PIK3CA mutation and statistical significance over placebo was not reached.
- III. Aleplisib (Piqray, Vijoice) is currently being investigated for safety and efficacy in many oncolytic disease states and potentially other non-oncolytic conditions. Safety and efficacy have not yet been determined in the following:
  - A. Breast cancer that is not HR+, HER2-, PIK3CA mutated, and/or advanced or metastatic
  - B. Meningioma
  - C. Oropharyngeal cancer
  - D. Melanoma
  - E. Renal cell cancer
  - F. Pancreatic cancer
  - G. Head and neck cancers
  - H. Ovarian cancer

#### References

- 1. Pigray [Prescribing Information]. Novartis Pharmaceuticals Corporation. East Hanover, NJ. June 2019.
- 2. National Comprehensive Cancer Network. NCCN Guidelines: Breast Cancer V5.2020. Available at: <a href="https://www.nccn.org/professionals/physician\_gls/pdf/breast.pdf">https://www.nccn.org/professionals/physician\_gls/pdf/breast.pdf</a>. Updated July 15, 2020.
- 3. André F, Ciruelos E, Rubovszky G, et al. Alpelisib for -Mutated, Hormone Receptor-Positive Advanced Breast Cancer. N Engl J Med. 2019;380(20):1929-1940.
- 4. Rugo HS et al. Alpelisib + fulvestrant in patients with PIK3CAmutated hormone-receptor positive (HR+), human epidermal growth factor receptor-2-negative (HER2-) advanced breast cancer (ABC) previously treated with cyclindependent kinase 4/6 inhibitor (CDKi) + aromatase inhibitor (AI): BYLieve study results. Oral presentation at: American Society of Clinical Oncology (ASCO); May 29 May 31, 2020; Chicago, IL. Presentation 1006.
- 5. Canaud G, et al. EPIK-P1: Retrospective Chart Review Study of Patients With PIK3CA-Related Overgrowth Spectrum Who Have Received Alpelisib as Part of a Compassionate Use Programme. Presented at the 2021 ESMO Congress; September 17-21, 2021.
- 6. Alpelisib (Vijoice) prescribing information, Novartis Pharmaceutical Corp., East Hanover, NJ, USA. April 2022.
- Alpelisib (Vijoice) clinical trial data (unpublished). <a href="https://www.hcp.novartis.com/products/vijoice/pik3ca-related-overgrowth-spectrum/efficacy/">https://www.hcp.novartis.com/products/vijoice/pik3ca-related-overgrowth-spectrum/efficacy/</a>.

#### **Related Policies**

Policies listed below may be related to the current policy. Related policies are identified based on similar indications, similar mechanisms of action, and/or if a drug in this policy is also referenced in the related policy.

Policy Name	Disease state



<sup>\*</sup> The Moda Split Fill program is a physician-centric, patient engagement program intended to provide enhanced patient and physician support while accomplishing the goals of minimizing waste and avoiding incremental healthcare costs due to medication intolerance and unexpected change or termination of therapy regimen. Under the Split Fill program, the identified medications are programmed for fills of up to a 14 or 15-day supply for the duration of the first three months (86 or 90 days) of therapy. This program affords additional interactions with a specialty pharmacist, allowing more frequent assessments of side effects and barriers to adherence. Each fill is administered at half of the member cost-share, thereby reducing the economic burden if they must discontinue therapy mid-month.

Cyclin-Dependent Kinase (CDK) 4/6 Inhibitors	Breast cancer, HER2-negative, HR-positive, advanced, or
	metastatic

### Policy Implementation/Update:

Action and Summary of Changes	Date
Removal of criterion requiring CDK4/6 inhibitor naïve patient population from the metastatic breast cancer indication	08/2023
Inclusion of new indication for PROS in the QL table; added PROS as E/I indication; added supporting evidence for PROS; format changes to align with current policy format	11/2022
Updated supporting evidence section to include data from BYLieve clinical trial	09/2020
Policy created	08/2019



# amifampridine (Firdapse®, Ruzurgi®)



### Policy Type: PA/SP Pharmacy Coverage Policy: UMP030

#### **Description**

Amifampridine (Firdapse, Ruzurgi) are orally administered, broad-spectrum potassium channel blockers.

#### **Length of Authorization**

Initial: Three monthsRenewal: 12 months

#### **Quantity limits**

Product Name	Indication	Dosage Form	Quantity Limit
amifampridine (Firdapse)	Lambert-Eaton myasthenic	10 mg tablets	240 tablets/30 days
amifampridine (Ruzurgi)*	syndrome	10 mg tablets	240 tablets/30 days

<sup>\*</sup>In a January 2022 court ruling, the FDA converted the final approval of the Ruzurgi new drug application to a tentative approval. Therefore, Ruzurgi may not be legally marketed or distributed in the United States at this time

#### **Initial Evaluation**

- I. Amifampridine (Firdapse, Ruzurgi) may be considered medically necessary when the following criteria are met:
  - A. Prescribed by, or in consultation with, a neurologist; AND
  - B. A diagnosis of Lambert-Eaton Myasthenic Syndrome (LEMS); AND
    - a. Documentation of a confirmatory diagnostic test:
      - i. Repetitive Nerve Stimulation (RNS); OR
      - ii. Positive anti-P/Q type voltage-gated calcium channel (VGCC) antibody test;AND
    - b. Member is experiencing moderate to severe weakness that interferes with function
- II. Amifampridine (Firdapse, Ruzurgi) is considered <u>investigational</u> when used for all other conditions, including but <u>not limited to</u> the diagnosis of:
  - A. Inflammatory muscle disease
  - B. Limb-girdle muscular dystrophy
  - C. Myasthenia gravis
  - D. Congenital myasthenic syndrome
  - E. Motor neuron disease (i.e. amyotrophic lateral sclerosis, multifocal motor neuropathy)



#### **Renewal Evaluation**

- I. Member has received a previous prior authorization approval for this agent through this health plan or has been established on therapy from a previous health plan; **AND**
- II. Member is not continuing therapy based off being established on therapy through samples, manufacturer coupons, or otherwise. If they have, initial policy criteria must be met for the member to qualify for renewal evaluation through this health plan; **AND**
- III. Member has exhibited improvement or stability of disease symptoms [e.g., improved muscle strength

#### **Supporting Evidence**

- I. LEMS is a rare presynaptic disorder of neuromuscular transmission in which the release of acetylcholine is impaired. Disruption of a subset of P/Q-type CA2+ channels causes proximal muscle weakness, depressed tendon reflexes, post-tetanic potentiation, and autonomic dysfunction. Major clinical presentation is progressive proximal muscle weakness. Forty to 60% of LEMs cases are paraneoplastic, involving and correlated with a [usually new] cancer diagnosis. Remaining patients with autonomic LEMS and without cancer, expect normal longevity.
- II. Patients with LEMS who have mild weakness that does not interfere with function can be monitored without the use of symptomatic or immunologic therapy. Amifampridine (also known as 3,4-diaminopyridine) is the recommended therapy in patients with moderate or severe weakness that interferes with functions of daily living. Guanidine is approved for the treatment of LEMS, however, is associated with a high-level of toxicity and adverse effects, limiting its use. Pyridostigmine is known to be less toxic overall and is sometimes taken as in conjunction with guanidine. Use of pyridostigmine is generally accepted if amifampridine is not accessible, however its use is not supported by high-quality data. When used as monotherapy it has been shown to be only mildly effective with no effect on muscle strength. Immunoglobulin is often used in patients specifically for refractory weakness, which may or may not be associated with the underlying cancer in paraneoplastic LEMS. Alternative immunotherapies used include prednisone, azathioprine, plasma exchange, mycophenolate, rituximab.
- III. In trials LMS-002, LMS-003, and DAPPER, subjects were confirmed of diagnosis of LEMS by nerve conduction findings OR positive anti-P/Q type voltage-gated calcium channel (VGCC) antibody test. This appears to be aligned with practice as the diagnosis is made via clinical features (e.g., muscle weakness, autonomic dysfunction, ptosis and diplopia) and electrodiagnostic studies (e.g., VGCC or repetitive nerve stimulation) as confirmatory evidence.
- IV. The clinical presentation of LEMS that of slowly progressive, symmetric and proximal weakness, among other clinical symptoms, indicates a need of specific diagnosis by an experienced specialist.
- V. There is a lack of strong scientific evidence to support the safety and efficacy for an increased dosing frequency or doses above the recommended. Trials were too small to indicate a dose-related trend of improvement or indicate a variation in effectiveness among subgroup populations.



#### **Investigational or Not Medically Necessary Uses**

- I. Diagnosis of LEMS is largely based on clinical assessment and rule-out of other symptomatically similar disease. The following disease states have a similar presentation or relatedness to LEMS, however, randomized controlled trials to support the efficacy and safety of amifampridine (Firdapse, Ruzurgi) have yet to be completed.
  - A. Inflammatory muscle disease
  - B. Limb-girdle muscular dystrophy
  - C. Myasthenia gravis
  - D. Congenital myasthenic syndrome
  - E. Motor neuron disease (i.e. amyotrophic lateral sclerosis, multifocal motor neuropathy)

#### References

- 1. Firdapse [prescribing information]. Coral Gables, FL: Catalyst Pharmaceuticals; February 2021.
- 2. Ruzurgi [prescribing information]. Plainsboro, NJ: Jacobson Pharmaceutical Company; May 2019.
- FDA. Center for Drug Evaluation and Research. Application number: 208078Orig1s000 Summary Review. Available from: https://www.accessdata.fda.gov/drugsatfda\_docs/nda/2018/208078Orig1s000SumR.pdf. Accessed December 21, 2018.
- 4. FDA. Center for Drug Evaluation and Research. Application number: 2093210rig1s000 Summary Review.
- 5. UpToDate, Inc. Lambert-Eaton myasthenic syndrome: Clinical features and diagnosis. UpToDate [Online Database]. Waltham, MA. Last updated July 15, 2021. Available from: http://uptodate.com/home/index.html. Accessed March 21, 2022.
- UpToDate, Inc. Lambert-Eaton myasthenic syndrome: Treatment and prognosis. UpToDate [Online Database].
   Waltham, MA. Last updated January 07, 2021. Available from: http://uptodate.com/home/index.html. Accessed March 21, 2022.
- 7. GuaTitulaer MJ, Lang B, Verschuuren J. Lambert–Eaton myasthenic syndrome: from clinical characteristics to therapeutic strategies. Lancet Neurol. 2011;10:1098-107.
- 8. Guanidine [prescribing information]. Whitehouse Station, NJ: Merck Sharp & Dohme; November 2017.
- 9. FDA. Letter to Jacobus Pharmaceutical Company, Inc: Conversion to NDA Tentative Approval. February 01, 2022. Available from: https://www.accessdata.fda.gov/drugsatfda\_docs/appletter/2022/209321Orig1s000TA\_ltr.pdf

#### **Related Policies**

Currently there are no related policies.

#### **Policy Implementation/Update:**

Action and Summary of Changes	Date
Removal of requirement to trail Ruzurgi prior to Firdapse due to removal of Ruzurgi from market. In a	
January 2022 court ruling, the FDA converted the final approval of the Ruzurgi new drug application to a	
tentative approval. Therefore, Ruzurgi may not be legally marketed or distributed in the United States at	04/2022
this time. Addition of criteria requiring symptomatic disease. Removal of initial criteria requiring trial of	
pyridostigmine or IVIG. Updated renewal section to include samples language and previous approvals.	
Addition of Ruzurgi to policy	07/2019
Policy created	02/2019





Policy Type: PA/SP Pharmacy Coverage Policy: UMP201

#### **Description**

Amikacin liposomal (Arikayce) is an aminoglycoside antibiotic administered via nebulizer with the Lamira™ Nebulizer System

#### **Length of Authorization**

Initial: Six months

Renewal: Twelve months

#### **Quantity limits**

amikacin liposomal (Arikayce)	Indication	Quantity Limit	DDID
590 mg/8.4 mL suspension	Mycobacterium avium complex	252 mL/30 day	204273

#### **Initial Evaluation**

- I. Amikacin liposomal (Arikayce) may be considered medically necessary when the following criteria are met:
  - A. Prescribed by an infectious disease specialist; AND
  - B. Patient is 18 years of age; AND
  - C. A diagnosis of refractory *Mycobacterium avium* complex (MAC) lung disease as confirmed by a MAC-positive sputum culture when the following are met:
    - Positive sputum culture obtained after at least six months of compliant use of a multi-drug regimen for MAC lung disease such as clarithromycin (or azithromycin), rifampin, and ethambutol within the past 12 months; AND
    - 2. Will be used as part of a multi-drug regimen; AND
    - 3. HIV negative
- II. Amikacin liposomal (Arikayce) is considered <u>investigational</u> when used for all other conditions, including but <u>not limited to</u>:
  - A. Cystic fibrosis patients with *Pseudomonas aeruginosa*
  - B. Non-refractory MAC lung disease
  - C. Use of amikacin liposomal (Arikayce) alone

#### **Renewal Evaluation**

- I. Received therapy with amikacin liposomal (Arikayce) as part of a multi-drug regimen; AND
- II. Has not received or will not receive 18 months or more of therapy with amikacin liposomal (Arikayce); **AND**
- III. Negative sputum culture obtained within the last 30 days; AND



IV. Absence of unacceptable toxicity from the medication

#### **Supporting Evidence**

- I. Amikacin liposomal (Arikayce)is FDA-approved as part of a combination regimen for the treatment of treatment of MAC lung disease in adults who do not achieve negative sputum cultures after 6 months of a multidrug background regimen therapy.
- II. As per the package insert: Continued approval for this indication may be contingent upon verification and description of clinical benefit in confirmatory trials. Clinical benefit has not yet been established due to uncertainties with sputum culture conversion predicting clinical benefit in this patient population. As only limited clinical safety and effectiveness data for Arikayce is currently available, use should be reserved to adults who have limited or no alternative treatment options.
- III. In the pivotal trial leading to approval, patients with a diagnosis of cystic fibrosis or HIV were excluded. The study met the primary efficacy outcome of culture conversion (three consecutive monthly negative sputum cultures) by month six.
- IV. Per ATS/ISDA guidelines, the goals of therapy include symptomatic, radiographic, and microbiologic improvement. The primary microbiologic goal of therapy is 12 months of negative sputum cultures while on therapy; therefore, sputum must be collected from patients throughout treatment. Patients should show clinical improvement within 3 to 6 months and should convert their sputum to negative within 12 months on macrolide-containing regimens. Failure to respond in these time periods should prompt investigation for possible noncompliance (perhaps due to drug intolerance) or macrolide resistance or the presence of anatomic limitations to successful therapy (e.g., focal cystic or cavitary disease).
- V. Recent genotyping studies support 12 months of culture-negative sputum as a reasonable treatment endpoint because new positive sputum cultures for MAC after initial sputum conversion and culture negativity for 10 to 12 months are usually due to reinfection (new MAC genotype) rather than disease relapse.
- VI. The ATS/IDSA guidelines state that patients should continue to be treated until they have negative cultures for one year. Patients that have had negative cultures for 1 year will not be approved for continued treatment.
- VII. Treatment beyond the first renewal approval (after 18 months) will not be approved as amikacin liposomal (Arikayce) has not been studied beyond 18 moths nor in the reinfection or disease relapse setting.

#### **Investigational or Not Medically Necessary Uses**

- I. Cystic fibrosis patients with Pseudomonas aeruginosa
  - A. Use in cystic fibrosis patients with *Pseudomonas aeruginosa* was evaluated in a phase 3 study (NCT01315678), comparing amikacin liposomal (Arikayce) to inhaled tobramycin (Tobi). Results from the study are not yet available.
- II. Non-refractory MAC lung disease



- A. Per FDA label, the use of Arikayce is not recommended for patients with non-refractory MAC lung disease. Arikayce has only been studied in patients with refractory MAC lung disease defined as patients who did not achieve negative sputum cultures after a minimum of 6 consecutive months of a multidrug background regimen therapy.
- III. Use of amikacin liposomal (Arikayce) alone
  - A. In the pivotal trial leading to approval amikacin liposomal (Arikayce) was studied as part of a multi-drug regimen for treatment of refractory MAC. Monotherapy treatment with amikacin liposomal (Arikayce) is not supported by clinical evidence.

#### References

- FDA approves a new antibacterial drug to treat a serious lung disease using a novel pathway to spur innovation [FDA Press Release]. Available at: https://www.fda.gov/NewsEvents/Newsroom/PressAnnouncements/ucm622048.htm.
- 2. Insmed Announces FDA Approval of ARIKAYCE® (amikacin liposome inhalation suspension), the First and Only Therapy Specifically Indicated for the Treatment of Mycobacterium Avium Complex (MAC) Lung Disease in Adult Patients with Limited or No Alternative Treatment Options [press release]. Available at: http://investor.insmed.com/news-releases/news-release-details/insmed-announces-fda-approval-arikaycer-amikacin-liposome.
- 3. Daley, DL. Mycobacterium avium Complex Disease. Microbiol Spectrum. April 2017. 5(2):TNMI7-0045-2017.
- 4. UpToDate, Inc. Overview of nontuberculous mycobacterial infections in HIV-negative patients. UpToDate [database online]. Waltham, MA. Last updated Oct 08, 2017 Available at: http://www.uptodate.com/home/index.html.
- UpToDate, Inc. Epidemiology of nontuberculous mycobacterial infections. UpToDate [database online].
   Waltham, MA. Last updated Apr 06, 2017 Available at: http://www.uptodate.com/home/index.html. Accessed
- Griffith DE, Aksamit T, Brown-Elliot BA, et al. An official ATS/IDSA statement: diagnosis, treatment, and prevention of nontuberculous mycobacterial diseases. Am J Respir Crit Care Med. February 2015; 175(4):367-416
- Griffith DE, Eagle G, Thomson R, et al. Amikacin Liposome Inhalation Suspension for Treatment-Refractory Lung
  Disease Caused by Mycobacterium avium Complex (CONVERT): A Prospective, Open-Label, Randomized Study.
  Am J Respir Crit Care Med. September 2018; epub ahead of print.
- FDA Briefing Document: Amikacin liposome inhalation suspension (ALIS) Meeting of the Antimicrobial Drugs Advisory Committee (AMDAC). Updated August 7, 2018. Available at: https://www.fda.gov/downloads/AdvisoryCommittees/CommitteesMeetingMaterials/Drugs/Anti-InfectiveDrugsAdvisoryCommittee/UCM615721.pdf.

#### Policy Implementation/Update:

Date Created	January 2019
Date Effective	February 2019
Last Updated	
Last Reviewed	

Action and Summary of Changes	Date





## **Amyloid Cardiomyopathy**

### **UMP POLICY**



Policy Type: PA/SP Pharmacy Coverage Policy: UMP034

#### **Description**

Acoramidis (Attruby), tafamidis meglumine (Vyndaqel), and tafamidis (Vyndamax) are orally administered transthyretin stabilizers.

#### **Length of Authorization**

Initial: 12 monthsRenewal: 12 months

#### **Quantity limits**

Product Name	Indication	Dosage Form	Quantity Limit
acoramidis (Attruby)	Cardiomyopathy of wild	356 mg tablets	112 tablets/28 days
tafamidis meglumine (Vyndaqel)	type or hereditary transthyretin-mediated	20 mg capsules	120 capsules/30 days
tafamidis (Vyndamax)	amyloidosis	61 mg capsules	30 capsules/30 days

#### **Initial Evaluation**

- I. Acoramidis (Attruby), tafamidis meglumine (Vyndaqel), or tafamidis (Vyndamax) may be considered medically necessary when the following criteria below are met:
  - A. Member is 18 years of age or older; AND
  - B. Medication is prescribed by, or in consultation with a cardiologist; AND
  - C. Medication will not be used in combination with other agents for the treatment of transthyretin-mediated amyloidosis [i.e., inotersen (Tegsedi), patisiran (Onpattro), eplontersen (Wainua), acoramidis (Attruby), tafamidis meglumine (Vyndaqel), tafamidis (Vyndamax)]; AND
  - D. A diagnosis of cardiomyopathy of wild type (wATTR-CM) or hereditary transthyretin-mediated amyloidosis (hATTR-CM) when the following are met:
    - Provider attestation a monoclonal protein screening shows a normal serum kappa/lambda free light chain ratio (<0.26 or >1.65) and no presence of serum/urine immunofixation is detected; AND
      - i. Prescence of transthyretin precursor protein confirmed by scintigraphy (i.e., radiotracer 99m technetium pyrophosphate (99mTc-PYP); **OR**
      - ii. Documented presence of amyloid deposit by endomyocardial biopsy; AND
    - Provider attestation of history of heart failure evidenced by at least one prior
      hospitalization for heart failure or clinical evidence of heart failure such as volume
      overload, elevated intracardiac pressures, heart failure symptoms requiring
      management with a diuretic; AND
    - 3. New York Heart Association (NYHA) functional class I-III; AND
    - 4. No prior history of liver or heart transplantation



- II. Acoramidis (Attruby), tafamidis meglumine (Vyndaqel) and tafamidis (Vyndamax) are considered not medically necessary when used for all other conditions, including but not limited to:
  - A. Cardiomyopathy of wild type or hereditary transthyretin-mediated amyloidosis in members with NYHA functional class IV
- III. Acoramidis (Attruby), tafamidis meglumine (Vyndaqel) and tafamidis (Vyndamax) are considered investigational when used for all other conditions, including but not limited to:
  - A. Polyneuropathy of hereditary transthyretin-mediated amyloidosis (ATTR-PN) or familial amyloid polyneuropathy (FAP)
  - B. Primary (light chain) amyloidosis

#### **Renewal Evaluation**

- I. Member has received a previous prior authorization approval for this agent through this health plan or has been established on therapy from a previous health plan; **AND**
- II. Member is not continuing therapy based off being established on therapy through samples, manufacturer coupons, or otherwise. If they have, initial policy criteria must be met for the member to qualify for renewal evaluation through this health plan; **AND**
- III. Documentation that the patient has experienced a positive clinical response therapy (e.g., reduced cardiovascular hospitalizations, improved quality of life, slowing of disease progression, etc.); AND
- IV. No prior history of liver or heart transplantation; AND
- V. New York Heart Association (NYHA) functional class I-III; AND
- VI. Medication will not be used in combination with other agents for the treatment of transthyretin-mediated amyloidosis [i.e., inotersen (Tegsedi), patisiran (Onpattro) eplontersen (Wainua), acoramidis (Attruby), tafamidis meglumine (Vyndaqel), tafamidis (Vyndamax)].

#### **Supporting Evidence**

- I. Acoramidis (Attruby), tafamidis meglumine (Vyndaqel), and tafamidis (Vyndamax) are transthyretin (TTR) stabilizers FDA approved for the treatment of cardiomyopathy (CM) of wild type or hereditary transthyretin-mediated amyloidosis (ATTR-CM) in adults to reduce cardiovascular mortality and cardiovascular-related hospitalization.
- II. Given the complexity of diagnosis and treatment of ATTR-CM, therapy should be prescribed by, or in consultation with, a cardiologist.
- III. Transthyretin amyloid cardiomyopathy (ATTR-CM) is a restrictive heart disease caused by extracellular deposits of amyloid fibrils, clumps of misfolded TTR proteins which normally circulate through the body carrying retinol (vitamin A) and thyroxine. This condition results in heart failure, usually with a preserved ejection fraction, due to walls of the heart stiffening and preventing the heart from filling properly. Shortness of breath, arrhythmias, and death are all results of the disease. There are two types of ATTR-CM, hereditary (hATTR-CM), sometimes called variant, and wild type (wATTR-CM). Hereditary cases are due to a variant in the TTR gene, with symptoms presenting as early as the 30s, and more commonly affects African Americans in the United States with one in 25 Black individuals having the gene variant. Wild type does not include the gene mutation and makes up about 90% of all cases of ATTR-CM, and while it affects the heart, it can also cause carpal tunnel syndrome and peripheral neuropathy, mainly affecting

- elderly men regardless of any one race, with an average age of 74 years at diagnosis. Historically, considered a rare disease, advancements in cardiac imaging and better understanding of the TTR gene have led to 5,000-7,000 new cases identified per year. A conservative estimate suggest that 50,000 to 150,000 adults in the US have ATTR-CM. Life expectancy for untreated patients with ATTR-CM is about two to five years after diagnosis.
- IV. Cardiomyopathy (CM) of wild type or hereditary transthyretin-mediated amyloidosis (ATTR-CM) should be suspected in all elderly patients with recurrent HF exacerbations, irrespective of their ejection fraction status. Often, patients will present with fatigue, poor exercise tolerance, and shortness of breath with the New York Heart Association (NYHA) functional class I to III. In addition, patients may have significant right ventricular involvement, causing peripheral congestive symptoms like elevated jugular venous pressure, lower extremity edema, hepatic congestion, and ascites. Those with wATTR-CM additionally develop extracardiac symptoms due to nerve entrapment with amyloid deposits. Bilateral carpal tunnel syndrome and lumbar spinal stenosis are commonly associated with wATTR-CM, and often occur five to ten years before a diagnosis of ATTR-CM occurs.
- ٧. The cardiac amyloidosis diagnostic process begins with clinical history, electrocardiogram (ECG), and transthoracic echocardiogram. Echocardiographic clues can also rule out other causes of heart failure (HF), but it is not diagnostic to ATTR-CM alone. The 2022 American Heart Association also notes that patients may undergo cardiovascular magnetic resonance (CMR) imaging which can further identify amyloidosis with sensitivity and specificity of 85 to 90%, but cannot distinguish between light chain amyloidosis heart failure (AL-CM) and ATTR-CM. If the above is consistent with cardiac amyloidosis, monoclonal protein tests are performed. Patients who test positive for serum/urine immunofixation electrophoresis (IFE) and have a serum kappa/lambda free light chain abnormality, should be further screened for AL-CM as treatment in conjunction with a hematologist should begin as soon as possible. If the protein test is negative, cardiac scintigraphy with technetium pyrophosphate (Tc-PYP) is preformed, with a positive test indicative of ATTR-CM. Patients may also elect to undergo genetic testing to see if positive for the gene variation due to high likelihood of familial inheritance of the gene mutation. A diagnostic pitfall would be to interpret a cardiac scintigraphy scan without a concomitant monoclonal protein screen; a scintigraphy scan alone is neither appropriate nor valid for distinguishing ATTR-CM from AL-CM. An endomyocardial biopsy with congo red staining, has a sensitivity and specificity of 100%, and remains the gold standard to diagnose ATTR-CM, but patients and physicians may prefer the other less invasive measures for confirmation such as scintigraphy.
- VI. There are no guidelines specific to ATTR-CM in the U.S.; however, the American Heart Association (2022) and American College of Cardiology (2023) have recommendations for the treatment of hATTR-CM and wATTR-CM. Currently only the TTR stabilizer, tafamidis (Vyndamax/Vyndaqel) is noted as first line use in cardiomyopathy on top of standard of care HF medications (e.g. diuretics, beta-blockers) and anti-arrhythmics. The guidelines have not been updated to include acoramidis (Attruby). The guidelines do not comment on using other TTR agents in combination, such as TTR silencers with TTR stabilizers. Clinical trial programs for acoramidis (Attruby) and tafamidis (Vyndamax/Vyndaqel) did not study these medications in combination with TTR silencers, therefore such use would not be appropriate due to lack of safety and efficacy data supporting such a treatment approach (i.e., in combination with inotersen (Tegsedi), patisiran (Onpattro), and/or eplontersen (Wainua)). Additionally, use of

tafamidis (Vyndamax/Vyndaqel) in combination with acoramidis (Attruby) is not permitted as combination treatment is not expected to result in greater efficacy or better patient outcomes, as demonstrated in the ATTRibute-CM clinical trial.

#### tafamidis (Vyndamax/Vyndaqel)

- I. Tafamidis meglumine (Vyndaqel) was studied in a Phase 3, multicenter, international, randomized, double-blind, placebo-controlled study in 441 patients with wild type or hereditary ATTR-CM (ATTR-ACT trial). Patients included in the pivotal trial had a history of heart failure, evidence of cardiac involvement by echocardiography with an end-diastolic interventricular septal wall thickness > 12 mm and confirmed transthyretin-mediated amyloidosis by documented presence of amyloid deposit by biopsy and/or presence of transthyretin precursor protein confirmed by scintigraphy. Patients were excluded if they had NYHA Class IV heart failure, primary amyloidosis, or a history of liver or heart transplantation. Patients on average were 74 years of age, 90% male, with wild-type TTR (65%); they were randomized 1:2:2: to tafamidis 20mg, 80mg, or placebo once daily.
- II. The trial met its primary endpoint, demonstrating a significant reduction (p=0.0006) in all-cause mortality and frequency of cardiovascular-related hospitalizations (p<0.0001) in the prespecified pooled tafamidis meglumine (Vyndaqel) 20-mg and 80-mg groups versus placebo at 30 months. Tafamidis meglumine (Vyndaqel) also showed a lower rate of decline in distance for the 6-minute walk test and lower rate of decline in the Kansas City Cardiomyopathy Questionnaire Overall Summary score (KCCQ-OS). Of note, subgroup analysis of patients identified as NYHA class III at baseline did not show a reduction in all-cause mortality or cardiovascular related hospitalizations. In NYHA class III patients, cardiovascular related hospitalizations were actually higher among patients receiving tafamidis meglumine (Vyndaqel) than those receiving placebo.
- III. Tafamidis meglumine (Vyndaqel) was studied as monotherapy. There is no data on the use of combination therapy with other medications indicated for different types of amyloid disease.
- IV. Within the pivotal trial results, a greater proportion of patients in the tafamidis meglumine group either improved upon or remained at their respective NYHA baseline classification compared with patients in the placebo group.
- V. Vyndamax (tafamidis) was developed for patient convenience. Vyndaqel (tafamidis meglumine) and Vyndamax (tafamidis) are not substitutable on a per-mg basis.

#### acoramidis (Attruby)

I. The safety and efficacy of acoramidis (Attruby) was studied in a Phase 3, randomized, double-blind, placebo-controlled study (ATTRibute-CM) that ran for 30 weeks. A total of 632 adult patients were randomized 2:1 to receive acoramidis (N=421) 800 mg twice daily or matching placebo (n=211) on top of standard heart failure medications (e.g., diuretics 93%, beta-blockers 57%). On average, patients were aged 77 years, White (87%), male (90%), with wild-type TTR (90%), and New York Heart Association (NYHA) class II (69.6%). Due to a protocol amendment post the approval of tafamidis (Vyndamax/Vyndaqel) patients were allowed to begin tafamidis (Vyndamax/Vyndaqel); 61 patients (15.9%) in the acoramidis (Attruby) arm and 46 in the placebo arm (22.8%) were on tafamidis (Vyndamax/Vyndaqel) plus the respected study arm agent. Patients were required to be on 12 months of single arm study agent before allowance of tafamidis (Vyndamax/Vyndaqel) and average exposure of tafamidis (Vyndamax/Vyndaqel) was

11 months. Patients with NYHA Class IV and chronic kidney disease (CKD) stage IV were excluded from the study. The primary endpoint was a four-step hierarchical test that included: death from any cause (which was defined in the trial as death from any cause, receipt of a heart transplant, or receipt of an implanted cardiac mechanical assist device), cumulative frequency of cardiovascular-related hospitalization (CVH), the change from baseline in the N-terminal pro-B-type natriuretic peptide (NT-proBNP) level, and the change from baseline in the 6-minute walk distance in the modified intent to treat (mITT) population, those with an estimated glomerular filtration rate (eGFR) ≥30; analyzed using the Finkelstein-Schoenfeld Method of wins versus losses on matched pair tests.

- II. The primary analysis met statistical significance in the percent number of wins versus placebo; 63.7 with acoramidis (Attruby) versus 35.9 with placebo, a win ratio of 1.8 (95% CI:1.4-2.2), p<0.001.
  - Furthermore, all cause-mortality (ACM) and cardiovascular related hospitalizations (CVH) sub-composite met statistical significance, with hazard ratio (HR) of 0.645 (95%CI: 0.500-0.832, p=0.0008). This indicates a 35% risk reduction for ACM and CVH associated with acoramidis (Attruby).
  - Additional individual components of the hierarchical composite that were statistically significant in favor of acoramidis (Attruby) versus placebo were reduction of CVH, improvement in NT-proBNP levels, and changes in 6MWD.
  - The ACM component by itself was not statistically significant in the modified intention to treat (mITT) population, with 19.3% versus 25.7% of patients achieving this endpoint in the acoramidis (Attruby) vs placebo arm and a relative risk reduction (RRR) of 25% in favor of acoramidis (Attruby) p=0.057. However, ACM evaluated in the intention to treat (ITT) population (prespecified secondary endpoint) which included patients with eGFR of 15-30, was statistically significant, with 20.0% of patients in the acoramidis (Attruby) arm reaching this endpoint versus placebo at 27.0%, p=0.039.
  - Secondary outcomes included health-related quality of life assessment utilizing the KCCQ-OS questionnaire. The results was -11.48 in the acoramidis (Attruby) arm versus -21.42 in placebo, difference of 9.94 [5.19-14.10] p<0.0001.
  - Sensitivity analyses indicated that receiving tafamidis (Vyndamax/Vyndaqel) with acoramidis (Attruby) showed no additional benefit.
- III. Upon completion of ATTRibute-CM, 389 patients enrolled in the open-label extension study. Continuous use of acoramidis (Attruby) was associated with sustained clinical benefits at month 42, with HR for all-cause mortality of 0.64.
- IV. The overall quality of evidence for acoramidis (Attruby) is considered moderate. ATTRibute-CM demonstrated statistically significant and clinically meaningful benefits in favor of acoramidis (Attruby) when evaluating the primary endpoint (composite) and select hierarchical components. Most importantly, all-cause mortality (ITT population only) and cardiovascular related hospitalizations risk was reduced with acoramidis (Attruby) treatment by 35%. While all-cause mortality alone was not statistically significant at the end of 30 months in the modified intent to treat group, this may be due to the relative short-term study time frame and a healthier overall population at baseline. Real world applications to excluded populations, such as those with NYHA class IV symptoms, are unknown at this time.

#### **Investigational or Not Medically Necessary Uses**

- I. Cardiomyopathy of wild type or hereditary transthyretin-mediated amyloidosis in members with NYHA functional class IV
  - A. In both the ATTR-ACT trial and ATTRibute-CM trial, patients with NYHA Class IV were excluded from the pivotal trial. The progressive nature of the disease underscores the importance of early diagnosis and suggests tafamidis meglumine and acoramidis treatment may be most beneficial when initiated in early stages of the disease when heart failure is less severe and may be more easily reversed compared with later stages. Disease-modifying treatments, such as tafamidis meglumine (Vyndaqel) and acoramidis (Attruby) may be less effective once amyloid deposition has caused irreversible organ damage.
- II. Polyneuropathy of hereditary transthyretin-mediated amyloidosis or familial amyloid polyneuropathy (FAP)
  - A. Coelho et al. 2012 reported no significant changes in patients with early-stage V30M transthyretin familial amyloid polyneuropathy (TTR-FAP) as coprimary endpoints were not met in the ITT population.
  - B. The US FDA did not approve tafamidis meglumine (Vyndaqel) use in FAP during a filing in 2012, due to limited efficacy data. The agency requested the completion of a second efficacy study to establish substantial evidence of effectiveness prior to approval.
- III. Primary (light chain) amyloidosis
  - A. In both pivotal trials, patients with primary amyloidosis were excluded. Primary amyloidosis is caused by a bone marrow disorder. Treatment consists of chemotherapy or bone marrow transplant.

#### References

- Vyndamax (tafamidis)/Vyndaqel (tafamidis megluime) [prescribing information]. New York, NY: Pfizer Labs; May 2019. Updated 10/2023.
- Buxbaum J. Oligonucleotide Drugs for Transthyretin Amyloidosis. NEJM. 2018;379(1):82-85. doi:10.1056/NEJMe1805499.
- Center for Drug Evaluation and Research. Tegsedi (inotersen) Summary Review. Application Number: 211172Orig1s000. Available at: https://www.accessdata.fda.gov/drugsatfda\_docs/nda/2018/211172Orig1s000SumR.pdf
- 4. Coelho T, Ericzon B, Falk R, et al. A Guide to Transthyretin Amyloidosis. Available at: http://www.amyloidosis.org/wp-content/uploads/2017/05/2017-ATTR-guide.pdf.
- 5. Ando Y, Coelho T, Berk JL, et al. Guideline of transthyretin-related hereditary amyloidosis for clinicians. Orphanet J Rare Dis. 2013;8(1):1-18. doi:10.1186/1750-1172-8-31.
- 6. Maurer MS, Schwartz JH, Gundapaneni B, et al. Tafamidis Treatment for Patients with Transthyretin Amyloid Cardiomyopathy. N Engl J Med. 2018;379(11):1007-1016.
- 7. U.S. FDA Approves VYNDAQEL and VYNDAMAX for Use in Patients with Transthyretin Amyloid Cardiomyopathy, a Rare and Fatal Disease. [press release]. Pfizer Inc. May 6, 2019.
- 8. Coelho T, Maia LF, Martins da silva A, et al. Tafamidis for transthyretin familial amyloid polyneuropathy: a randomized, controlled trial. Neurology. 2012;79(8):785-92.
- 9. Barroso FA, Judge DP, Ebede B, et al. Long-term safety and efficacy of tafamidis for the treatment of hereditary transthyretin amyloid polyneuropathy: results up to 6 years. Amyloid. 2017;24(3):194-204.
- FDA Issues Complete Response Letter For Pfizer's Tafamidis Meglumine New Drug Application [press release]. Pfizer Inc, June 18, 2012
- 11. The Criteria Committee of the New York Heart Association. Nomenclature and Criteria for Diagnosis of Diseases of the Heart and Great Vessels, 9th ed, Little, Brown & Co, Boston, 1994. p.253.

- 12. AL Amyloidosis. Amyloidosis Foundation website. Available at: <a href="www.amyloidosis.org/facts/al/#faqs">www.amyloidosis.org/facts/al/#faqs</a>
- 13. Vyndagel (tafamidis meglumine) AMCP Dossier. New York, NY: Pfizer Labs May 24, 2019
- 14. Gillmore JD, Judge DP, Cappelli F, et al. Efficacy and Safety of Acoramidis in Transthyretin Amyloid Cardiomyopathy. N Engl J Med. 2024;390(2):132-142. doi:10.1056/NEJMoa2305434
- 15. Kittleson MM, Ruberg FL, Ambardekar AV, et al. 2023 ACC expert consensus decision pathway on comprehensive multidisciplinary care for the patient with cardiac amyloidosis: a report of the American College of Cardiology Solution Set Oversight Committee. J Am Coll Cardiol. 2023;81:1076-1126.
- 16. Kittleson MM, Maurer MS, Ambardekar AV, et al. Cardiac Amyloidosis: Evolving Diagnosis and Management: A Scientific Statement From the American Heart Association [published correction appears in Circulation. 2021 Jul 6;144(1):e10. doi: 10.1161/CIR.000000000000997]
- 17. Jain A, Zahra F. Transthyretin Amyloid Cardiomyopathy (ATTR-CM) [Updated 2023 Apr 27]. In: StatPearls [Internet]. Treasure Island (FL): StatPearls Publishing; 2024 Jan-. Available from: <a href="https://www.ncbi.nlm.nih.gov/books/NBK574531/">https://www.ncbi.nlm.nih.gov/books/NBK574531/</a>
  Judge, Daniel P., Alexander, Kevin M., Cappelli, Francesco. "Acoramidis Improves Clinical Outcomes in Patients With Transthyretin Amyloid Cardiomyopathy: Post Hoc Recurrent Event Analyses of ATTRibute-CM" Poster presented at 2024 HEART FAILURE SOCIETY OF AMERICA ANNUAL SCIENTIFIC MEETING, SEPTEMBER 27-30; ATLANTA, GA, USA

#### **Related Policies**

Policies listed below may be related to the current policy. Related policies are identified based on similar indications, similar mechanisms of action, and/or if a drug in this policy is also referenced in the related policy.

Policy Name	Disease State	
eplontersen (Wainua)	Hereditary transthyretin-mediated amyloidosis with	
inotersen (Tegsedi)	polyneuropathy	

Action and Summary of Changes	Date
Reformatting to align with new policy format. Addition of acoramidis (Attruby) for indication of ATTR-CM.	
Expansion of heart failure definition in initial criteria. Addition of monoclonal protein screening to initial	02/2025
criteria. Updates to supportive evidence section.	
Policy created	08/2019



## Anabolic Steroids UMP POLICY



## Policy Type: PA

## Pharmacy Coverage Policy: UMP109

#### **Description**

Oxymetholone (Androl-50) enhances production of erythropoietin in patients with anemias due to bone marrow failure. It stimulates erythropoiesis in anemias due to deficient red cell production.

Oxandrolone is a synthetic testosterone derivative with similar androgenic and anabolic actions.

#### **Length of Authorization**

- Oxymetholone (Anadrol-50)
  - i. Anemias

1. Initial: Six months

2. Renewal: 12 months

ii. Cachexia associated with AIDS:

1. Initial: Three months

2. Renewal: Three months

#### Generic oxandrolone

i. Initial: Three months

ii. Renewal: Not eligible. If additional treatment courses are requested, please see initial criteria.

#### **Quantity Limits**

<b>Product Name</b>	Dosage Form	Indication	Quantity Limit
oxymetholone (Anadrol-50)	50 mg tablets	Anemias caused by deficient red cell production; Cachexia associated with AIDS	Anemias: 1 to 5 mg/kg/day Cachexia: 90 tablets/30 days
ovandrolono	2.5 mg tablets	Weight gain associated with surgery, infections, trauma; Catabolism with prolonged	Adults: 60 tablets/30 days
oxandrolone	10 mg tablets	corticosteroid use; Bone pain associated with osteoporosis; Cachexia associated with AIDS	Pediatrics: ≤0.1 mg/kg/day

#### **Initial Evaluation**

- I. **Oxymetholone (Anadrol-50)** may be considered medically necessary when the following criteria below are met:
  - A. Member has a diagnosis of **anemia caused by deficient red cell production** associated with <u>one</u> of the following conditions:
    - 1. Acquired aplastic anemia; OR



- 2. Congenital aplastic anemia; OR
- 3. Fanconi's anemia; OR
- 4. Hypoplastic anemias caused by the administration of myelotoxic drugs, or myelosuppression due to chemotherapy; **OR**
- 5. Myelofibrosis; OR
- B. Member has a diagnosis of cachexia associated with AIDS; AND
  - 1. Medication is prescribed by, or in consultation with, a specialist in gastroenterology, nutritional support, or infectious disease; **AND** 
    - i. Member has ≥ 10% <u>unintentional</u> weight loss over a 12 month period; OR
    - ii. Member has ≥ 7.5% <u>unintentional</u> weight loss over a 6 month period; **OR**
    - iii. Member has ≥ 5% body cell mass (BCM) loss within 6 months; **OR**
    - iv. For males, BCM < 35% and body mass index (BMI) < 27 kg/m<sup>2</sup>; **OR**
    - v. For females, BCM < 23% and BMI < 27 kg/m<sup>2</sup>; **OR**
    - vi.  $BMI < 18 \text{ kg/m}^2$ ; **AND**
    - vii. Weight loss is not attributable to other causes
- II. **Generic oxandrolone** may be considered medically necessary when the following criteria below are met:
  - A. Medication will be used as adjunctive therapy to promote weight gain; AND
    - 1. Weight loss is due to <u>one</u> of the following conditions:
      - i. Extensive surgery; **OR**
      - ii. Chronic infections; OR
      - iii. Severe trauma; OR
      - iv. Member fails to gain or maintain normal weight without definite pathophysiological reasons; **OR**
  - B. Medication will be used to offset the protein catabolism associated with prolonged administration of corticosteroids; **OR**
  - C. Medication will be used for the treatment of bone pain associated with osteoporosis; OR
  - D. Member has a diagnosis of cachexia associated with AIDS; AND
    - Medication is prescribed by, or in consultation with, a specialist in gastroenterology, nutritional support, or infectious disease; AND
      - i. Member has ≥ 10% <u>unintentional</u> weight loss over a 12 month period; **OR**
      - ii. Member has ≥ 7.5% unintentional weight loss over a 6 month period; **OR**
      - iii. Member has ≥ 5% body cell mass (BCM) loss within 6 months; **OR**
      - iv. For males, BCM < 35% and body mass index (BMI) < 27 kg/m<sup>2</sup>; **OR**
      - v. For females, BCM < 23% and BMI < 27 kg/m<sup>2</sup>; **OR**
      - vi. BMI <  $18 \text{ kg/m}^2$ ; **AND**
      - vii. Weight loss is <u>not</u> attributable to other causes; **OR**
  - E. Member has a diagnosis of Turner Syndrome
- III. Oxymetholone (Anadrol-50) and oxandrolone are considered <u>investigational</u> when used for all other conditions.



- . Oxymetholone (Anadrol-50)
  - Member has received a previous prior authorization approval for this agent through this health plan; AND
  - Member is not continuing therapy based off being established on therapy through samples, manufacturer coupons, or otherwise. Initial policy criteria must be met for the member to qualify for renewal evaluation through this health plan; AND
  - Member has exhibited improvement or stability of disease symptoms (e.g. weight gain, reduction in pain, resolution of symptoms)
- II. Oxandrolone: If an additional treatment course is requested, please see initial criteria.

#### **Supporting Evidence**

- I. Oxymetholone (Anadrol-50) is FDA-approved for the treatment of anemias caused by deficient red blood cells. Common conditions associated with this include acquired and congenital aplastic anemia, myelofibrosis, and hypoplastic anemias due to the administration of myelotoxic drugs. Other supportive measures for these anemias include transfusion, correction of iron, folic acid, vitamin B12 or pyridoxine deficiency, antibacterial therapy, and the appropriate use of corticosteroids.
  - Oxymetholone (Anadrol-50) is the most commonly used androgen in Fanconi's anemia, but danazol and oxandrolone have also been used. The efficacy of androgens in Fanconi's anemia was evaluated in a retrospective series that included 37 patients with available medication records. Of these patients, 68% had an improvement in hemoglobin level, and 32% showed improvements in hemoglobin, white blood cell count, and platelet count. In most cases, the responses were sufficient enough to convert the patient from transfusion-dependent to transfusion-independent. The median time to response was 12 to 14 weeks.
  - Although FDA-approved for myelofibrosis-associated anemia, oxymetholone (Anadrol-50) is not routinely recommended for use. Danazol, another oral anabolic steroid, is considered an NCCN Category 2A option in patients with anemia associated with myelofibrosis when serum EPO remains above 500 mU/mL despite treating coexisting causes. Other options include lenalidomide (Revlimid) and thalidomide.
- II. For treatment of anemias caused by deficient red blood cells, if there is no response seen after three to six months, therapy should be discontinued. If blood counts stabilize or improve, the daily dose may be tapered to the minimum effective dose to avoid non-hematologic toxicity.
- III. Oxandrolone is FDA-approved as adjunctive therapy to promote weight gain after weight loss following extensive surgery, chronic infections, or severe trauma, and in some patients who without definite pathophysiological reasons, fail to gain or maintain normal weight. It is also indicated to offset the protein catabolism associated with prolonged administration of corticosteroids, and for the relief of bone pain that may accompany osteoporosis.



- Current osteoporosis guidelines do not make recommendations regarding use of oxandrolone for osteoporosis related pain.
- IV. A two to four week course of oxandrolone is usually adequate depending on clinical response and tolerance. Therapy should be intermittent (vs chronic).
- V. Testosterone and its derivatives, such as oxandrolone, have been studied in patients with HIV/AIDS. A 2004 review concluded that improvements in body composition and muscle strength were significant with oxandrolone in the majority of well-designed trails, although longterm safety and optimal dose were yet to be determined. Historically, weight loss and tissue wasting were common in HIV/AIDS; however, the incidence of wasting has declined since the introduction of effective antiretroviral treatment.
- VI. Anabolic steroids, such as oxandrolone may be used as an adjunct to growth hormone (GH) in patients with Turner Syndrome. It is well established that GH therapy is effective in increasing final adult height. For those less than nine years of age, growth-promoting therapy is generally initiated with GH alone. However, in older patients, or those with extreme short stature, consideration can be given to adding an agent such as oxandrolone.
  - Therapy should be continued until a satisfactory height has been attained or until little growth potential remains (e.g. bone age ≥ 14 years and growth velocity < 2 cm/year)
- VII. Androgen therapy can be associated with a number of side effects, including virilization, growth abnormalities, behavioral changes, and hypertension. Serious side effects involve the liver, and include transaminitis, cholestasis, peliosis hepatitis, and liver tumors. Given these concerning risks, patients receiving androgen therapy should have liver chemistry profiles monitored every one to two months, and liver ultrasounds performed every six to 12 months.

#### **Investigational or Not Medically Necessary Uses**

IV. Due to a lack of high-quality, prospective clinical trials, oxymetholone (Anadrol-50) and oxandrolone are considered investigational for all other conditions.

#### References

- 1. Oxandrin prescribing information. Savient Pharma, Inc. June 2005
- 2. Anadrol-50 prescribing information. Unimed Pharma, Inc. October 2012
- 3. Olson, TS. Management and prognosis of Fanconi anemia. In: UpToDate, Mahoney, DH (Ed), UpToDate, Waltham, MA, 2019
- Bruera, E. Assessment and management of anorexia and cachexia in palliative care. In: UpToDate, Smith, TJ (Ed), UpToDate, Waltham, MA, 2019
- 5. Orr R, Singh F. The anabolic androgenic steroid oxandrolone in the treatment of wasting and catabolic disorders: review of efficacy and safety. Drugs 2004; 64(7):725-50
- 6. Myeloproliferative Neoplasms. NCCN Clinical Practice Guidelines in Oncology. Version 3.2019 September 4, 2019
- 7. National Osteoporosis Foundation. Clinician's Guide to Prevention and Treatment of Osteoporosis. Washington, DC: National Osteoporosis Foundation; 2014
- 8. Camacho PM, Petak SM, Binkley N, et al. American association of clinical endocrinologists and american college of endocrinology clinical practice guidelines for the diagnosis and treatment of postmenopausal osteoporosis 2016. Endocr Pract. 2016 Sep 2; 22(Suppl 4):1-42.
- 9. Bondy CA, for the Turner Syndrome Consensus Study Group. Care of girls and women with Turner syndrome: a guideline of the Turner Syndrome Study Group. J Clin Endocrinol Metab 2007;92:10-25



Date Created	December 2019
Date Effective	December 2019
Last Updated	
Last Reviewed	

Action and	Summary of Changes	Date
New policy	created	12/2019



## apomorphine (Apokyn®, Kynmobi™, Onapgo™) UMP POLICY



## Policy Type: PA/SP

### Pharmacy Coverage Policy: UMP087

#### **Description**

Apomorphine (Apokyn, Kynmobi), a non-ergoline dopamine agonist, is administered as a subcutaneous injection. It possesses an unknown mechanism in the treatment of Parkinson's disease but is suggested that its effects are attributed to stimulation of post-synaptic D(2)-type receptors within the brain.

#### **Length of Authorization**

Initial: Three monthsRenewal: 12 months

#### **Quantity limits**

<b>Product Name</b>	Dosage Form	Indication	Quantity Limit
apomorphine (Apokyn)	10 mg/mL subcutaneous injection	Parkinson's Disease	54 mL/30 days
	10 mg sublingual film		150 films/30 days
	15 mg sublingual film		150 films/30 days
apomorphine	20 mg sublingual film	Darkinson's Discoss	150 films/30 days
(Kynmobi)	25 mg sublingual film	Parkinson's Disease	150 films/30 days
	30 mg sublingual film		150 films/30 days
	10/15/20/25/30 mg titration kit		1 kit/30 days
apomorphine (Onapgo)	4.9 mg/mL subcutaneous injection	Parkinson's Disease	600 mL/30 days

#### **Initial Evaluation**

- I. **Apomorphine (Apokyn, Kynmobi, Onapgo)** may be considered medically necessary when the following criteria below are met:
  - A. Member is 18 years of age or older; AND
  - B. Must be prescribed by, or in consultation with, a neurologist; AND
  - C. Not used in combination with a 5-HT₃ receptor antagonist (e.g. ondansetron, granisetron, dolasetron, etc.); AND
  - D. A diagnosis of **Parkinson's disease** when the following are met:
    - Member experiences predictable acute, intermittent hypomobility "off" episodes;
       AND
    - 2. Provider must attest that the first dose will be done in office and the member will be monitored; **AND**
    - 3. Member will be taking carbidopa/levodopa concurrently with apomorphine (Apokyn, Kynmobi, Onapgo); **AND**
    - 4. Treatment with ONE of the following has been ineffective, contraindicated, or not tolerated:
      - i. Dopamine agonist (e.g. pramipexole, ropinirole, rotigotine)



Washington State Rx Services is administered by

- ii. Monoamine oxide-B (MAO-B) inhibitor (e.g. selegiline, rasagiline)
- iii. Catechol-O-methyl transferase (COMT) inhibitors (e.g. entacapone, tolcapone)
- II. Apomorphine (Apokyn) is considered <u>investigational</u> when used for all other conditions, including but not limited to:
  - A. Erectile dysfunction

- I. Member has received a previous prior authorization approval for this agent through this health plan or has been established on therapy from a previous health plan; **AND**
- II. Member is not continuing therapy based off being established on therapy through samples, manufacturer coupons, or otherwise. If they have, initial policy criteria must be met for the member to qualify for renewal evaluation through this health plan; **AND**
- III. Member has demonstrated benefit through reduction of "off" episodes/hypomobility

#### **Supporting Evidence**

- I. Apomorphine subcutaneous injection (Apokyn) was studied in three randomized controlled trials. All patients in the studies were on L-dopa, 86% of patients were on oral dopaminergic agonists, 31% were on catechol-ortho-methyl transferase inhibitors, and 10% were on monoamine B oxidase inhibitors.
  - Study one was a randomized, double-blind, placebo-controlled, parallel-group trial evaluating 29 patients with advanced Parkinson's disease who had at least two hours of "off" time per day. Apomorphine (Apokyn) demonstrated a statistically significant decrease in the Unified Parkinson's Disease Rating Scale (UPDRS) compared to placebo, with a mean change from baseline of -23.9 and -0.1 (p<0.001) respectively.
  - Study two was a randomized, placebo-controlled crossover trial evaluating 17 patients with Parkinson's disease who had been using apomorphine (Apokyn) for at least three months. Apomorphine (Apokyn) demonstrated a statistically significant decrease in UPDRS compared to placebo, with a mean change from baseline of -20 and -3 respectively.
  - Study three was a randomized, double-blind, placebo-controlled, trial evaluating 62 patients with Parkinson's disease who had been using apomorphine (Apokyn) for at least three months. Apomorphine (Apokyn) demonstrated a statistically significant decrease in UPDRS at 20 minutes compared to placebo, with a mean change from baseline of -24.2 vs -7.4 (p<0.0001) respectively.
- II. Apomorphine sublingual tablet (Kynmobi) was studied in one phase 3 clinical trial that consisted of an open label dose-titration phase followed by a 12 week randomized, double-blind, placebo-controlled trial in 109 patients who had diagnosis of Parkinson's Disease and had at least two hours of 'off' time per day with predictable morning 'off' periods. Patients continued concomitant Parkinson's Disease medications including levodopa-containing agents (100% apomorphine and placebo group), dopamine agonists (56% apomorphine and placebo group), monoamine oxidase-B inhibitors (41% apomorphine, 44% placebo), amantadine (15%



apomorphine, 29% placebo) and catechol-O-methyltransferase inhibitors (9% apomorphine and placebo groups).

- The primary efficacy endpoint, mean change from pre-dose to 30 minutes post-dose in MDS-UPDRS Part 3 score at week 12, was significantly greater in the apomorphine group compared to placebo (change -11.1, SE 1.46, 95% CI -14.0 to -8.2, with apomorphine sublingual film VS -3.5, 1.29, -6.1 to -0.9, with placebo) with a least squares mean difference of -7.6 (SE 1.96, 95% CI -11.5 to -3.7; p=0.0002).
- The key secondary endpoint, percentage of patients with a self-rated full on response within 30 minutes at the 12-week visit, was significantly greater in the apomorphine group (35%, SE 21 to 35) compared to placebo (16%, SE 8 to 30) (OR 2.81, 1.04 to 7.64; p=0.043).
- III. Use of apomorphine (Apokyn, Kynmobi) with 5-HT<sub>3</sub> antagonists (e.g. ondansetron, granisetron, dolasetron, or alosetron) is contraindicated. There have been reports of profound hypotension and loss of consciousness when administered together.
- IV. Adverse events are similar between both the sublingual and subcutaneous formulations of apomorphine (Apokyn, Kynmobi), including syncope, hypotension, orthostatic hypotension, nausea, vomiting, falling asleep during activities of daily living, somnolence, and hallucinations or psychotic-like behavior. Oral mucosal irritation was common during the clinical trials for apomorphine sublingual films (Kynmobi) with approximately 20% of patients developing mild to moderate oral mucosal ulcerations or stomatitis, oral soft tissue pain or paresthesia, oral/pharyngeal soft tissue swelling or oral mucosal erythema.
- V. Because of the high incidence of nausea and vomiting with apomorphine (Apokyn, Kynmobi) at recommended doses, a non 5HT-3 antagonist antiemetic (e.g. trimethobenzamide) should be initiated beginning three days prior to starting apomorphine (Apokyn, Kynmobi). Treatment with the antiemetic should be continued only as long as necessary to control nausea and vomiting symptoms, and ideally is discontinued no longer than two months after initiation of apomorphine (Apokyn, Kynmobi).
- VI. Due to high incidence of syncope/hypotension/orthostatic hypotension with apomorphine (Apokyn, Kynmobi), dose initiation should occur under the supervision of a healthcare provider where blood pressure and pulse can be monitored according to the package insert.
- VII. According to the prescribing information for apomorphine subcutaneous injection (Apokyn), there is no evidence from controlled trials that doses greater than 0.6mL (6mg) gave an increased effect and therefore, individual doses exceeding 0.6mL (6mg) are not recommended. The average frequency of dosing in the developmental program is 3 times per day. Additionally, there is limited experience with single doses greater than 0.6 mL (6mg), dosing more than five times per day, and with total daily doses greater than 2mL (20mg).
- VIII. According to the prescribing information for apomorphine sublingual tablets (Kynmobi), the dose range is 10mg to 30mg per dose. The maximum single dose should not exceed 30mg; do not administer more than five doses per day.

#### **Investigational or Not Medically Necessary Uses**

I. Apomorphine (Apokyn) has not been adequately studied in patients with erectile dysfunction.



#### References

- 1. Apokyn [prescribing information]. USWorldMeds: Louisville, KY; November 2019.
- 2. Pfeiffer RF, Gutmann L, Hull KL, Bottini PB, Sherry JH. Continued efficacy and safety of subcutaneous apomorphine in patients with advanced Parkinson's disease. Parkinsonism Relat Disord. 2007;13(2):93-100.
- 3. Dewey RB, Hutton JT, Lewitt PA, Factor SA. A randomized, double-blind, placebo-controlled trial of subcutaneously injected apomorphine for parkinsonian off-state events. Arch Neurol. 2001;58(9):1385-92.
- Uptodate, Inc. Medical management of motor fluctuations and dyskinesia in Parkinson disease [database online].
   Waltham, MA. Updated 09/16/19. Available at: http://www.uptodate.com/home/index.html. [Accessed 11/04/19]
- Orlanow CW et al. Apomorphine sublingual film for off episodes in Parkinson's disease: a randomized, double-blind, placebo-controlled phase 3 study. Lancet Neurol 2020; 19:135-44.
- 6. Kynmobi [prescribing information]. Sunovion Pharmaceuticals, Inc.: Marlborough, MA; May 2020.

Action and Summary of Changes	
Added Onapgo to the policy	
<ul> <li>Added apomorphine sublingual films (Kynmobi) to policy</li> <li>Added requirement of member is experiencing predictable acute, intermittent hypomobility "off" episodes</li> <li>Updated renewal criteria to require prior approval through this OR prior health plan (not established via samples)</li> <li>Removed renal criteria requirement confirming lack of toxicity to therapy</li> <li>Updated apomorphine subcutaneous injection (Apokyn) QLL to align with FDA label and package size of 3mL/cartridge</li> </ul>	03/2021
Criteria transitioned to policy	10/2019
Previous reviews	
Criteria created	



## aprocitentan (Tryvio™) UMP POLICY



Policy Type: PA/SP Pharmacy Coverage Policy: UMP299

#### **Description**

Aprocitentan (Tryvio) is an orally administered endothelin receptor antagonist.

#### **Length of Authorization**

Initial: Length of BenefitRenewal: Lenth of Benefit

#### **Quantity Limits**

Product Name	Indication	Dosage Form	Quantity Limit
aprocitentan (Tryvio) Resistant hypertension		12.5 mg tablets	30 tablets/30 days*

<sup>\*</sup>Quantity exceptions exceeding quantity limit are not allowed

#### **Initial Evaluation**

- I. Aprocitentan (Tryvio) may be considered medically necessary when the following criteria are met:
  - A. Member is 18 years of age or older; **AND**
  - B. Medication is prescribed by, or in consultation with, a cardiologist or hypertension specialist; **AND**
  - C. A diagnosis of **resistant hypertension** when the following are met:
    - 1. Provider attestation that the member's blood pressure remains above target goal despite appropriate adherence to standard of care therapies; **AND**
    - 2. Provider attestation that secondary causes of hypertension have been ruled out (i.e. pseudo-resistant hypertension, white coat hypertension); **AND**
    - 3. Treatment with at least <u>one</u> agent in <u>all</u> of the following groups has been ineffective or not tolerated, or all are contraindicated:
      - i. Group 1: renin-angiotensin system (RAS) inhibitors (e.g., losartan, valsartan, lisinopril, enalapril)
      - ii. Group 2: calcium channel blockers (CCB) (e.g., amlodipine, felodipine, nifedipine, verapamil, diltiazem)
      - iii. Group 3: thiazide/thiazide-like diuretics (e.g., hydrochlorothiazide, chlorthalidone, indapamide); **AND**
      - iv. Group 4: mineralocorticoid receptor antagonist (e.g., spironolactone, eplerenone); **AND**
    - 4. Treatment with an additional antihypertensive agent of a different mechanism of action (e.g., beta blockers [e.g., bisoprolol, atenolol, metoprolol], hydralazine, clonidine, etc.) has been ineffective, not tolerated, or all are contraindicated; AND
    - 5. Background blood pressure therapies will be continued along with aprocitentan (Tryvio), unless contraindicated or not tolerated.



- II. Aprocitentan (Tryvio) is considered <u>investigational</u> when used for all other conditions, including but not limited to:
  - A. Pulmonary hypertension

- I. Member has received a previous prior authorization approval for this agent through this health plan or has been established on therapy from a previous health plan; **AND**
- II. Member is not continuing therapy based off being established on therapy through samples, manufacturer coupons, or otherwise. If they have, initial policy criteria must be met for the member to qualify for renewal evaluation through this health plan; **AND**
- III. Member has exhibited improvement or stability of disease symptoms (e.g., reduced blood pressure) **AND**
- IV. Background blood pressure therapies will be continued along with aprocitentan (Tryvio), unless contraindicated or not tolerated.

#### **Supporting Evidence**

- I. Aprocitentan (Tryvio) was studied in a multicenter, blinded, randomized, parallel-group Phase 3 trial (PRECISION). The main portion of the trial included a 4-week, double-blind, randomized treatment of aprocitentan 12.5 mg, aprocitentan 25 mg, or placebo (part 1), followed by a single (patient)-blind, active treatment portion for 32 weeks where all participants received aprocitentan 25 mg (part 2), and concluded with a 12-week, double-blind, re-randomized withdrawal phase to either aprocitentan 25 mg or placebo (part 3).
- II. The primary outcome was the change of sitting office systolic BP (SBP) from baseline to week 4 and the key secondary outcome was change of sitting office SBP from withdrawal baseline (week 36) to week 40. The primary outcome was met with a decrease in SBP by -15.3 mmHg and -11.5 mmHg for aprocitentan 12.5mg and placebo, respectively (difference of -3.8 mmHg [97.5% CI, -6.8 to -0.8; p=0.0042].
- III. Although the change in SBP from baseline was found to be numerically larger and statistically significant, the difference in mean change of aprocitentan (Tryvio) compared to placebo is not considered to be clinically meaningful. Additionally, sustained reduction at the FDA approved dose (12.5mg) is questionable as readable data for this dose is limited to 4 weeks post-initiation, limiting the confidence in the clinical benefit in the FDA-approved population. Therefore, due to the lack of clinically meaningful benefit compared to placebo and limited data to support long-term efficacy of the FDA-approved dose in a chronic disease state, the overall quality of evidence is low.
- IV. Edema or fluid retention was the most reported adverse event during the trial in the aprocitentan groups, with most cases considered mild to moderate in severity, and found to be dose dependent. The incidence rates were 9.1% vs. 2.1% for the 12.5mg and placebo, respectively. This adverse event occurred most frequently in patients with CKD. One other side effect of note was anemia at 3.7% vs. 0% between the 12.5mg tablet and placebo, respectively. There was a total of 13 deaths reported, 11 of which were considered treatment emergent and ultimately were ruled as not being related to the study drug. Five deaths were CV-related and primarily occurred in the 25mg arm. There were no documented deaths in the 12.5mg group.



- V. The 25mg is not FDA approved as it did not demonstrate a meaningful improvement in blood pressure reduction when compared to the 12.5 mg dose and there was an increase in ADEs especially edema and fluid retention. For this reason, quantity exceptions to allow for a quantity above 12.5 mg are not allowed.
- VI. The 2017 High Blood Pressure Guidelines from American College of Cardiology /American Heart Association (ACC/AHA) define resistant hypertension as not achieving blood pressure (BP) control despite taking three or more agents with complementary mechanisms of action (MOAs) or achieving BP control but requiring at least four medications to do so. Their treatment recommendations for resistant hypertension include a triple-therapy regimen consisting of a thiazide diuretic, calcium channel blocker (CCB), and an angiotensin converting enzyme inhibitor (ACE-I) OR angiotensin receptor blocker (ARB). Guidelines recommend addition of spironolactone (or other agent with a complementary or a different mechanism if intolerable) if BP goal is not achieved despite proper adherence on triple-therapy regimen.
- VII. The European Society for Hypertension (ESH) 2023 guidelines defines resistant hypertension as failure to lower BP to <140/90 mmHg despite appropriate lifestyle measures and maximized dose with at least three or more medications. Their recommendations for resistant hypertension treatment includes maximizing a triple-therapy regimen that should include an ACE-I OR ARB, a CCB, and a thiazide diuretic. If not controlled, then other agents with other MOAs can be included, preferring spironolactone (if not contraindicated). Other agents that could be added instead are beta-blockers, alpha blockers, or centrally acting agents.

#### References

- 1. Tryvio. Package Insert. Idorsia Pharma; March 2024.
- Food and Drug Administration. NDA Approval letter, March 2024. Accessed March 2024. https://www.accessdata.fda.gov/drugsatfda\_docs/appletter/2024/217686Orig1s000ltr.pdf
- 3. Schlaich MP, Bellet M, Weber MA, et al. Dual endothelin antagonist aprocitentan for resistant hypertension (PRECISION): a multicentre, blinded, randomised, parallel-group, phase 3 trial [published correction appears in Lancet. 2023 Jan 28;401(10373):268]. *Lancet*. 2022;400(10367):1927-1937. doi:10.1016/S0140-6736(22)02034-7
- 4. Whelton PK, Carey RM, Aronow WS, et al. 2017 ACC/AHA/AAPA/ABC/ACPM/AGS/APhA/ASH/ASPC/NMA/PCNA Guideline for the Prevention, Detection, Evaluation, and Management of High Blood Pressure in Adults: A Report of the American College of Cardiology/American Heart Association Task Force on Clinical Practice Guidelines [published correction appears in Hypertension. 2018 Jun;71(6):e140-e144]. Hypertension. 2018;71(6):e13-e115. doi:10.1161/HYP.000000000000065
- 5. Mancia G, Kreutz R, Brunstrom M, et al. 2023 ESH Guidelines for the management of arterial hypertension The Task Force for the management of arterial hypertension of the European Society of Hypertension: Endorsed by the International Society of Hypertension (ISH) and the European Renal Association (ERA). Journal of Hypertension 41(12):p 1874-2071, December 2023. | DOI: 10.1097/HJH.000000000003480

#### **Related Policies**

Currently there are no related policies.

Action and Summary of Changes	
Policy created	05/2024





# arimoclomol (Miplyffa™) and levacetylleucine (Aqneursa™) UMP POLICY



## Policy Type: PA/SP

## Pharmacy Coverage Policy: UMP318

#### Description

Arimoclomol (Miplyffa) is a synthetic pyridine derivative that is not currently identified within a specific drug class. Levacetylleucine (Aqneursa) is a is a modified amino acid (N-acetyl-L-leucine; NALL) that uses monocarboxylate transporters to cross the blood-brain barrier and reach the central nervous system.

#### **Length of Authorization**

Initial: 12 monthsRenewal: 12 months

#### **Quantity Limits**

Product Name	Indication	Dosage Form	Quantity Limit
	Treat neurological manifestations of	47 mg capsule	
arimoclomol	Niemann-Pick disease type C (NPC) in	62 mg capsule	90 capsules/30 days
(Miplyffa)	adult and pediatric patients 2 years	93 mg capsule	30 capsules/ 30 days
	of age and older	124 mg capsule	
	Treat neurological manifestations of		
levacetylleucine	Niemann-Pick disease type C (NPC) in	1 g unit dose	112 unit-dose
(Aqneursa)	adult and pediatric patients weighing	packet	packets/28 days
	≥15 kg		

#### **Initial Evaluation**

- I. **Arimoclomol (Miplyffa) or levacetylleucine (Aqneursa)** may be considered medically necessary when the following criteria below are met:
  - A. The medication is prescribed by, or in consultation with, a neurologist, endocrinologist, metabolic disorder specialist, or a physician specializing in the treatment of Niemann-Pick disease type C; **AND**
  - B. Member has a diagnosis of **Niemann-Pick disease type C (NPC)** when the following are met:
    - 1. Presence of a genetically confirmed mutation in both alleles of NPC1 or NPC2; OR
      - Mutation in only one allele of NPC1 or NPC2 plus either positive filipin staining or elevated cholestane-triol/oxysterols level (i.e., greater than two times the upper limit of normal); AND
    - Member has one or more neurological symptom(s) of Niemann-Pick disease type C (e.g., loss of motor function, difficulty swallowing, speech and cognitive impairment, etc.); AND
    - 3. Member can walk independently or with assistance; AND
  - C. The request is for:
    - 1. Levacetylleucine (Aqneursa); AND
      - i. Member is 4 years of age or older; AND
      - ii. Member weighs 15 kg or more; AND



- iii. Levacetylleucine (Aqneursa) will not be used in combination with arimoclomol (Miplyffa); **OR**
- 2. Arimoclomol (Miplyffa); AND
  - i. Member is 2 years of age or older; AND
  - ii. Member weighs 8 kg or more; AND
  - iii. The medication will be taken in combination with miglustat\*; AND
  - iv. Arimoclomol (Miplyffa) will not be used in combination with levacetylleucine (Agneursa)
- \*Please note: medications notated with an asterisk may require additional review.
- II. Arimoclomol (Miplyffa) and levacetylleucine (Aqneursa) are considered <u>investigational</u> or <u>not medically necessary</u> when used for all other conditions, including but <u>not limited to</u>:
  - A. Amyotrophic Lateral Sclerosis
  - B. Arimoclomol (Miplyffa) and levacetylleucine (Aqneursa) used in combination with each other for any indication, including Niemann-Pick disease type C (NPC)
  - C. Gaucher Disease
  - D. Myositis

- I. Member has received a previous prior authorization approval for this agent through this health plan or has been established on therapy from a previous health plan; **AND**
- II. Member is not continuing therapy based off being established on therapy through samples, manufacturer coupons, or otherwise. If they have, initial policy criteria must be met for the member to qualify for renewal evaluation through this health plan; **AND**
- III. Member's weight is documented; AND
- IV. Arimoclomol (Miplyffa) and levacetylleucine (Aqneursa) will not be used in combination with each other; **AND**
- V. Member has experienced benefit from treatment defined as disease stabilization or slowed disease progression and treatment provides clinical benefit to the member (e.g., improvement in gait, sitting, stance, speech, fine motor skills, etc.); **AND**
- VI. If the request is for arimoclomol (Miplyffa), arimoclomol (Miplyffa) will be used in combination with miglustat\*

#### **Supporting Evidence**

I. Niemann-Pick disease type C (NPC) is a rare, inherited lysosomal storage disorder characterized by the abnormal accumulation of cholesterol and other lipids in the cells. These genetic mutations impair the intracellular trafficking of lipids, leading to progressive neurological and hepatic dysfunction. Biomarker profile genetic testing identifying two alleles with known disease-causing mutations in either NPC1 or NPC2 gene confirms the diagnosis of NPC, and is the most reliable way to confirm the diagnosis of NPC. As a neurodegenerative disease with a very heterogeneous presentation, symptoms typically appear in childhood and can include developmental delay, ataxia, seizures, and progressive liver enlargement, with later stages often involving cognitive decline, motor impairment, and difficulty swallowing. The age of onset of

<sup>\*</sup>Please note: medications notated with an asterisk may require additional review.

neurological symptoms predicts the severity of the disease and determines life expectancy. The prevalence of NPC is estimated to be approximately 1 in 100,000 to 150,000 live births, and it is estimated that there are 900 people in the United States with NPC. The spectrum of NPC ranges from a neonatal rapidly progressive fatal disorder to an adult-onset chronic neurodegenerative disease. The late-infantile and juvenile-onset forms account for the majority of NPC cases. Across all phenotypes, the median age of death is 13 years (range, 0.1 to 69 years), most often due to respiratory failure.

- II. Therapeutic management of NPC primarily focuses on symptom management and slowing disease progression, as there is no cure. Supportive therapies, such as physical and occupational therapy, anti-seizure medications, and interventions to manage liver complications, are often recommended to address specific symptoms. Early diagnosis and intervention are crucial for improving the quality of life and prolonging survival, but the overall prognosis remains poor, particularly in later stages of the disease. Regular monitoring and a multidisciplinary care approach are essential to optimize treatment and manage complications.
- III. Miglustat (Opfolda, Yargesa, Zavesca) has been approved in the European Union, Canada, and Japan and is considered a standard of care for treating progressive neurological complications in NPC internationally. Niemann-Pick Type C Guidelines Working Group and the International Niemann-Pick Disease Alliance 2018 consensus clinical management recommend miglustat as an effective and recommended treatment option in the management of existing neurologic manifestations of NPC in children and adults who exhibit symptoms of neurological decline (Strength of recommendation: 2; Level of evidence: C). Clinical evidence suggests that miglustat can help slow the progression of the disease particularly in patients with moderate symptoms or in the early stages of the disease, with effects noted on motor and cognitive functions. Data from a randomized, controlled trial and a retrospective, observational cohort study support the use of miglustat in the treatment of NPC disease in adults and children 12 years and older. Administered orally, miglustat's dosage depends on the patient's age and weight, with treatment often beginning in early childhood for those with signs of neurological involvement. However, common side effects, including gastrointestinal issues such as diarrhea, nausea, and weight loss require careful monitoring. Dose adjustments are often necessary to manage these side effects. Despite miglustat's position as a standard of care, there has been no significant change in the survival of patients with NPC.
- IV. From the 2018 International NPC guidelines, "miglustat therapy is not appropriate for patients who have profound neurological disease, which, in the opinion of the attending physician, would make it difficult to assess for any improvements with therapy. Such symptoms may include but are not limited to:
  - a. Profound dementia resulting in the need for 24 h care
  - b. Inability to ambulate without a wheelchair
  - c. Complete lack of verbal communication
  - d. Swallowing difficulties profound enough to require tube feeding through a percutaneous gastrostomy..."

Additionally, the guidelines do not recommend miglustat therapy in the following situations: patients who are pre-symptomatic or only have spleen/liver enlargement, patients with another life-threatening illness with estimated life span less than 1 year (Strength of recommendation: 2; Level of evidence: C).

#### Arimoclomol (Miplyffa)

V. As of September 2024, there are two FDA-approved therapies for NPC: arimoclomol (Miplyffa) and levacetylleucine (Agneursa). Arimoclomol (Miplyffa) is an orally administered capsule that is



indicated for use in combination with miglustat for the treatment of neurological manifestations of NPC in adult and pediatric patients two years of age and older and weigh >8kg. The approval of arimoclomol (Miplyffa) was based on data from a Phase 3, randomized, double-blind, placebo-controlled, 12-month trial in patients aged two to 18 years with NPC1 or NPC2. Fifty patients were randomized 2:1 to treatment with weight-adjusted arimoclomol (Miplyffa) (31 to 124 mg) or placebo orally three times per day. Inclusion criteria included participants with at least one neurological sign of NPC, ability to walk independently or with assistance, and on stable dose of miglustat for at least 6 continuous months. Among these 50 patients, 39 (78%) received miglustat as background treatment in the trial. The primary endpoint evaluated a rescored 4-domain NPC Clinical Severity Scale (R4DNPCCSS) score in the patients who used miglustat as their background treatment at 12 months. The R4DNPCCSS is a measure of NPC disease progression that looks at four items that patients with NPC, their caregivers and physicians have identified as most relevant including ambulation, speech, swallow and fine motor skills. Higher scores signify a greater severity of the disease. A 0.2-point decrease on the R4DNPCCSS was observed in patients who received arimoclomol (Miplyffa) in combination with miglustat, compared with an increase of 1.9 points in patients who received placebo with miglustat. Secondary endpoints (change from baseline in CGI-I, R4DNPCCSS, 17-domain NPCCSS, NPC-cdb, EQ-5D-y, 9HPT, SARA) were assessed and found to be not statistically significant. While the primary outcome was assessed via a validated assessment tool, the quality of evidence is considered low as there are several uncertainties that remain including lack of additional welldesigned confirmatory trials, lack of a well-established MOA, unknown effectiveness without miglustat, and a small population size that could impact the interpretability of the rescored R4NPCCSS which limit the durability of results. Although arimoclomol (Miplyffa) showed a statistically significant difference in the modified R4DNPCCSS score, the effect of treatment was relatively small. The most common adverse reactions in arimoclomol (Miplyffa)-treated patients (≥15%) were upper respiratory tract infection, diarrhea, and decreased weight. Serious adverse reactions reported in arimoclomol (Miplyffa)-treated patients were three hypersensitivity reactions including urticaria and angioedema. Three (6%) of the arimoclomol (Miplyffa)-treated patients had the following adverse reactions that led to withdrawal: increased serum creatinine (one patient), and progressive urticaria and angioedema (two patients). One patient in the arimoclomol group died, assessed as related to NPC progression. There are no specific contraindications to using arimoclomol (Miplyffa); however, warnings and precautions include: hypersensitivity reactions, embryofetal toxicity, and increase creatinine.

VI. Arimoclomol (Miplyffa) is administered orally three times daily, with or without food, and is dosed based on patient body weight (see appendix for dosing). Arimoclomol (Miplyffa) must be administered with miglustat. There are limited data to determine the efficacy of arimoclomol (Miplyffa) without miglustat at this time.

#### Levacetylleucine (Agneursa)

VII. Levacetylleucine (Aqneursa) is available as orally dosed unit packets given three times daily to treat neurological manifestations of NPC in adults and pediatric patients weighing ≥15 kg. The approval of levacetylleucine (Aqneursa) was based on data from a Phase 3, randomized, double-blind, placebo-controlled, two-period crossover study, which evaluated 12 weeks of levacetylleucine (Aqneursa) therapy in two groups. Patients were randomized in a 1:1 ratio to one of the two treatment sequences:

- Treatment Sequence 1 (N=30): levacetylleucine (Aqneursa) in Treatment Period I, followed by immediate crossover to placebo in Treatment Period II
- Treatment Sequence 2 (N=30): placebo in Treatment Period I, followed by immediate crossover to levacetylleucine (Agneursa) in Treatment Period II

Most participants continued to receive background miglustat throughout the trial. Although the FDA label does not mandate the concurrent administration of miglustat with levacetylleucine (Agneursa), it is probable that healthcare providers will choose to continue miglustat therapy when prescribing levacetylleucine (Agneursa) as a majority of participants in the pivotal clinical trial were on concomitant miglustat (85%). Key inclusion criteria included patients aged four years or older, weighing >15kg, with a confirmed diagnosis of NPC, and at least mild diseaserelated neurological symptoms (SARA score between 7 – 34). The primary outcome was the functional Scale for the Assessment and Rating of Ataxia (fSARA). The estimated mean fSARA total score was 5.1 when patients were treated with Agneursa and 5.6 when treated with placebo with an estimated treatment difference for the fSARA total score at -0.4 (95% CI (-0.7, -0.2); p<0.001). Most common adverse reactions (incidence ≥5%) in levacetylleucine (Agneursa)-treated patients were abdominal pain, dysphagia, upper respiratory tract infections, and vomiting. Three patients had transient adverse events that were judged to be related to treatment (anal incontinence, restless-leg, rosacea). No serious adverse events occurred that were considered by an investigator to be related to levacetylleucine (Agneursa) or placebo. One death was due to aspiration pneumonia after a preplanned placement of a percutaneous endoscopic gastrostomy tube and therefore was not related to trial treatment. There are no specific contraindications, but embryo-fetal toxicity is listed as a warning and precaution to using levacetylleucine (Agneursa).

- VIII. Although levacetylleucine (Agneursa) showed a statistically significant difference in fSARA score, the clinical significance of these results are of low confidence. Considering NPC is a neurodegenerative disease with a very heterogeneous presentation, the short trial duration is a limitation of the study as a 12-week duration may not have been enough to be able to demonstrate benefit in a patient who is not progressing quickly and may explain why the treatment effect was small, albeit statistically significant. While the observed average treatment effect in fSARA is -0.45, at least a 1-point improvement in any of the four fSARA domains were seen more often when subjects received levacetylleucine (Agneursa) than received placebo. As improvements in neurological symptoms would not be expected given the known natural history of NPC, this change is considered to be clinically meaningful. Furthermore, the two treatment sequences had significantly different baseline fSARA scores and the primary outcome analysis averaged the levacetylleucine (Agneursa) response in each sequence. Extended followup data up to 12 months was presented at the European Academy of Neurology Congress in 2024 that evaluated 54 patients on levacetylleucine (Agneursa). At 12 months, the mean change from baseline on the 5-domain Niemann-Pick disease type C Clinical Severity Scale (NPCCSS) was -0.115 in the levacetylleucine (Agneursa) arm and 1.5 ± 3.1 in the historical cohort (mean difference 1.56; 95% CI, 0.31-2.92; P < 0.017). Given the limited data available, it is difficult to reliably determine whether there was a further decrease in fSARA as time on therapy increased. Longer-term data will help to ascertain treatment benefits.
- IX. Due to differences in trial design, a formal cross-trial comparison of the pivotal trials for levacetylleucine (Aqneursa) and arimoclomol (Miplyffa) is not possible. Both treatments are

backed by a single small, relatively short randomized clinical trial, with each demonstrating a statistically significant but modest difference in the primary outcome. However, even a 1- to 2-point difference on each scale can lead to a meaningful improvement in a patient's quality of life.

#### **Investigational or Not Medically Necessary Uses**

- I. Arimoclomol (Miplyffa) and levacetylleucine (Aqneursa) have not been FDA-approved, or sufficiently studied for safety and efficacy for the conditions or settings listed below:
  - A. Amyotrophic Lateral Sclerosis
  - B. Arimoclomol (Miplyffa) and levacetylleucine (Aqneursa) used in combination with each other for any indication, including Niemann-Pick disease type C (NPC)
    - i. Arimoclomol (Miplyffa) and levacetylleucine (Aqneursa) have distinct mechanisms of action, although the exact ways in which they produce clinical effects in NPC are not fully understood. Sequential or combined use of Arimoclomol (Miplyffa) and levacetylleucine (Aqneursa) has not been studied in clinical trials, there is currently no evidence to support a synergistic effect, additive benefits, or assess safety when arimoclomol (Miplyffa) and levacetylleucine (Aqneursa) are used combination.
  - C. Gaucher Disease
  - D. Myositis

#### **Appendix**

I. Arimoclomol (Miplyffa) dosing recommendation

Table 1. Recommended Dosage of Arimoclomol (Miplyffa) Based on Body Weight (kg)		
Patient Body Weight Recommended Dosage		
8 - 15 kg	47 mg three times a day	
>15 - 30 kg	62 mg three times a day	
>30 - 55 kg	93 mg three times a day	
>55 kg 124 mg three times a day		

- a. Miplyffa capsules may be swallowed whole or the contents of the capsule can be added to a suitable beverage, soft food, or added to water to allow administration via a feeding tube
- b. For patients with an eGFR 15 to < 50 mL/minute, the recommended oral dosage of arimoclomol (Miplyffa) in combination with miglustat is based on actual body weight and given twice daily.
- II. Levacetylleucine (Aqneursa) recommended dosage: supplied in unit dose packets, each containing 1 g of levacetylleucine as granules for oral suspension

Table 2. Recommended	Table 2. Recommended Dosage of Levacetylleucine Based on Body Weight (kg)				
Body Weight (kg)	Total Daily Dose				
15 to <25 kg	1g	No dose	1g	2g	
25 to <35 kg	1g	1g	1g	3g	
35 kg or more	2g	1g	1g	4g	

a. Aqneursa packets can be added to water, orange juice, or almond milk. Contents can be administered via gastronomy tube (G-tube) by mixing with water.

III. While not FDA-approved, miglustat dosing is based on the doses studied in clinical trials/compendia and dose approved in the European Union for NPC. Miglustat use requires careful monitoring for side effects and regular treatment adjustments to optimize patient outcomes. Some forms of miglustat (Opfolda) are available in 65-mg capsules, therefore certain treatment regimens may not allow for exact dosing. Please refer to updated clinical compendia for dosing recommendations. Generic miglustat along with brand (Opfolda, Yargesa, Zavesca) may require additional clinical review and prior authorization criteria to be met.

,					
Table 3. Off-label dosing for miglustat based on clinical compendia					
Patient population BSA Miglustat dose					
	BSA ≤0.47 m <sup>2</sup>	100 mg once daily			
<12 years of age	BSA >0.47 to 0.73 m <sup>2</sup>	100 mg 2 times daily			
	BSA >0.73 to 0.88 m <sup>2</sup>	100 mg 3 times daily			
	BSA >0.88 to 1.25 m <sup>2</sup>	200 mg 2 times daily			
	BSA >1.25 m <sup>2</sup>	200 mg 3 times daily			
≥12 years of age and older	-	200 mg 3 times daily			

IV. BSA (m<sup>2</sup>) = 
$$\sqrt{\frac{\text{height (cm) x weight (kg)}}{3600}}$$

#### References

- 1. MIPLYFFA. Package Insert. Zevra Therapeutics; September 2024.
- 2. AQNEURSA. Package Insert. IntraBio Inc.; September 2024.
- 3. Geberhiwot T, Moro A, Dardis A, et al. Consensus clinical management guidelines for Niemann-Pick disease type C. *Orphanet J Rare Dis*. 2018;13(1):50.
- 4. Burton BK, et al. Estimating the prevalence of Niemann-Pick disease type C (NPC) in the United States. *Mol Genet Metab*. 2021;134(1-2):182–187.
- 5. Cortina-Borja M, et al. Annual severity increment score as a tool for stratifying patients with Niemann-Pick disease type C and for recruitment to clinical trials. *Orphanet J Rare Dis.* 2018;13(1):143.
- 6. Mengel E, et al. Efficacy and safety of arimoclomol in Niemann-Pick disease type C: results from a double-blind, randomized, placebo-controlled, multinational phase 2/3 trial of a novel treatment. *J Inheri Metab Dis*. 2021;44(6):1463–1480.
- 7. Patterson MC, et al. Validation of the 5-domain Niemann-Pick type C clinical severity scale. *Orphanet J Rare Dis.* 2021;16(79):1–9.
- 8. Bremova-Ertl T, Ramaswami U, Brands M, et al. Trial of N -Acetyl- I -Leucine in Niemann–Pick Disease Type C. *N Engl J Med.* 2024;390(5):421-431.
- 9. Martakis K, et al. Long-term findings of N-acetyl-L-leucine for Niemann-Pick disease type C. *Neuropediatrics*. 2024;55(S01):S1–S25.

#### **Related Policies**

Policies listed below may be related to the current policy. Related policies are identified based on similar indications, similar mechanisms of action, and/or if a drug in this policy is also referenced in the related policy.

Policy Name	Disease state
miglustat (Opfolda, Yargesa, Zavesca) and	Niemann-Pick disease type C (off-label)
eliglustat (Cerdelga) Policy	Memanii-Pick disease type C (0)J-10bei)

Action and Summary of Changes	Date
Policy created	02/2025





## asciminib (Scemblix™) UMP POLICY



Policy Type: PA/SP Pharmacy Coverage Policy: UMP251

Split Fill Management\*

#### **Description**

Asciminib (Scemblix) is an orally administered BCR-ABL1 tyrosine kinase inhibitor (TKI) specifically targeting the ABL myristoyl pocket (STAMP) of BCR-ABL protein.

#### **Length of Authorization**

Initial: Six monthsRenewal: 12 months

#### **Quantity Limits**

Product Name	Dosage Form	Indication	Quantity Limit
asciminib	20 mg tablets	Philadelphia chromosome- positive (Ph+) chronic myeloid leukemia in chronic	60 tablets/30 days*
(Scemblix)	40 mg tablets	phase (CP-CML) with resistance or intolerance to two prior tyrosine kinase inhibitors	60 tablets/30 days*
asciminib (Scemblix)	20 mg tablets	Philadelphia chromosome- positive (Ph+) chronic myeloid leukemia in chronic	60 tablets/30 days*
	40 mg tablets	phase (CP-CML) with T315I	300 tablets/30 days*
	100 mg tablets	mutation	120 tablets/30 days*

<sup>\*</sup>Quantity exceptions are not allowed.

#### **Initial Evaluation**

- I. Asciminib (Scemblix) may be considered medically necessary when the following criteria are met:
  - A. Member is 18 years of age or older; AND
  - B. Medication is prescribed by, or in consultation with, an oncologist or hematologist; AND
  - C. Medication will <u>not</u> be used in combination with any other BCR-ABL1 tyrosine kinase inhibitor (e.g., imatinib [Gleevec], dasatinib [Sprycel], bosutinib [Bosulif]); **AND**
  - D. A diagnosis of **Chronic Myeloid Leukemia (CML)** when the following are met:
    - The member has chronic phase Philadelphia chromosome-positive CML (Ph+ CP-CML); AND
      - a. Documented resistance, or intolerance to, <u>two</u> prior BCR-ABL1 tyrosine kinase inhibitors (TKIs) (e.g., imatinib (Gleevec), dasatinib



- (Sprycel), nilotinib (Tasigna), bosutinib (Bosulif), ponatinib (Iclusig)); **AND**
- b. Requested total daily dose of asciminib (Scemblix) does not exceed 80 mg per day (40 mg twice a day); **OR**
- ii. The member has chronic phase Philadelphia chromosome-positive CML (Ph+ CP-CML) with T315I mutation; **AND** 
  - a. Ponatinib (Iclusig) has been ineffective, or not tolerated; **OR** 
    - Documentation that the member has pre-existing cardiovascular and/ or hepatic comorbidity that precludes the use of ponatinib (Iclusig); AND
  - Requested total daily dose of asciminib (Scemblix) does not exceed 400 mg per day (200 mg twice a day)
- II. Asciminib (Scemblix) is considered <u>investigational</u> when used for all other conditions, including but not limited to:
  - A. Newly diagnosed CP-CML not previously treated with a TKI
  - B. CML in accelerated phase (AP-CML) or blast phase (BP-CML)
  - C. Any myeloproliferative neoplasm other than CP-CML (e.g., acute myeloid leukemia (AML), chronic lymphocytic I CLL)

- I. Member has received a previous prior authorization approval for this agent through this health plan or has been established on therapy from a previous health plan; **AND**
- II. Member is not continuing therapy based off being established on therapy through samples, manufacturer coupons, or otherwise. If they have, initial policy criteria must be met for the member to qualify for renewal evaluation through this health plan; **AND**
- III. Medication will <u>not</u> be used in combination with any other BCR-ABL1 tyrosine kinase inhibitor [e.g., imatinib (Gleevec), dasatinib (Sprycel), bosutinib (Bosulif)]; **AND**
- IV. Member has exhibited improvement or stability of disease symptoms [e.g., complete cytogenic response (CCyR), major molecular response (MMR)]

#### **Supporting Evidence**

I. Asciminib (Scemblix) is a BCR-ABL1 tyrosine kinase inhibitor (TKI). Unlike previous generation TKIs, which bind to the ATP binding pocket on BCR-ABL1 protein, asciminib (Scemblix) is purported to specifically target the ABL myristoyl pocket (STAMP), thus named a STAMP-inhibitor. Asciminib (Scemblix) is the first BCR-ABL1 STAMP inhibitor, FDA-approved as a third-line treatment option after resistance or intolerance to two or more prior TKIs for the treatment of Philadelphia chromosome positive chronic phase Chronic Myeloid Leukemia (Ph+CP-CML). Additionally, it may be a treatment option for PH+ CP-CML with T315I mutation. The NCCN guideline for CML has included asciminib (Scemblix) as a Category 2A recommendation in these settings.



- II. Given the complexities involved in diagnosis and management of CML, therapy decisions regarding initiation of asciminib (Scemblix) must be made by, or under the supervision of, a specialist practicing in this setting, (e.g., an oncologist, hematologist).
- III. Asciminib (Scemblix) has ongoing clinical trials in the setting of treatment of CML in combination with another TKI (e.g., imatinib). However, such combination therapy has not been sufficiently supported by available clinical data and/or FDA approval.
- IV. CML is classified into three groups that help predict its outlook. The phases are based mainly on the number of immature white blood cells (blasts) in the blood or bone marrow. Different groups of experts have suggested different cutoffs to define the phases, but a common system (proposed by the World Health Organization (WHO)) is widely accepted, described below:
  - <u>Chronic Phase (CP-CML):</u> Less than 10% blasts in their blood or bone marrow samples. Generally mild symptoms (if any) and usually respond to standard treatments. Most patients are diagnosed in the chronic phase.
  - Accelerated Phase (AP-CML): If any of the following are true: Blood samples have > 15% but < 30% blasts; plasma basophils ≥ 20%; ≥ 30% plasma (peripheral) blasts and promyelocytes combined; Very low platelet counts (100 x 1,000/mm³ or less); or new chromosome changes in the leukemia cells with the Philadelphia chromosome.</li>
  - Blast phase (acute phase or blast crisis): Bone marrow and/or blood samples have ≥ 20% blasts. Large clusters of blasts are seen in the bone marrow. The blast cells have spread to tissues and organs beyond the bone marrow. CML acts like an AML in this phase.
- V. Asciminib (Scemblix) is an oral tablet taken once or twice a day (dose based on indication) and is available as a 20 mg and 40 mg formulation. The dose for CP-CML refractory to ≥ 2 TKI is up to 80 mg per day (40 mg BID), while in the setting of CP-CML with T315I mutation, recommended dose of asciminib (Scemblix) is 200 mg twice a day. Dose reductions may be necessary due to drug related adverse reactions. Consequently, 20 mg tablet may be necessary to achieve dose modification for members requiring a lower dose. However, it should be noted that any increments of dosing up to 200 mg (each dose) may be achievable by use of a maximum 60 tablets of asciminib (Scemblix) 20 mg tabs. Similarly, in the setting of CP-CML refractory to ≥ 2 TKI, based on the maximum recommended dose (80 mg per day), quantity limit exceptions to asciminib (Scemblix) 40 mg tablet are not advised given excessive additional cost.
- VI. More than 95% cases of CML are caused by the BCR-ABL1 fusion gene (Ph chromosome) and are usually diagnosed in its chronic phase when the treatment is very effective for most patients. Current standard of care for the treatment of CP-CML involves use of BCR-ABL1 TKI and allogenic hematopoietic cell transplant (HCT). First-generation TKI (imatinib) is the preferred initial therapy for patients with low-risk scores, while second-generation TKI (e.g., bosutinib, dasatinib, nilotinib) are the preferred regimens for intermediate or high-risk cases of CP-CML. The NCCN treatment guideline for CML recommends use of an alternative second-generation TKI for CP-CML refractory to first-generation TKI. Ponatinib (Iclusig) is a third-line therapy option for CP-CML resistant to at least two prior TKIs, or for patients with T315I mutation. Additionally, omacetaxine (Synribo) is recommended in cases with T315I mutation and on progression from CP-CML to accelerated phase CML (AP-CML).
- VII. <u>Clinical Trials:</u> Asciminib (Scemblix) was evaluated in two open-label clinical trials, one for each FDA-approved indication, a Phase 3 randomized trial (ASCEMBL) and a Phase 1, single-arm trial (X2101).
  - Phase 3: A randomized (2:1), open-label trial of asciminib (Scemblix) (40 mg BID) versus bosutinib (Bosulif) (500 mg QD) as active comparator. This trial was designed for the treatment of CP-CML in adult patients (N=233) refractory to ≥ 2 TKIs or

- intolerance to the most recent TKI therapy. The rate of major molecular response (MMR) at week 24 was the primary endpoint along with MMR and rate of complete cytogenic response (CCyR) at 96 weeks, as key secondary endpoints. Known T315I mutations were excluded. At Week 24, the MMR rate was 25.5% for patients receiving asciminib (Scemblix) and 13.2% for those receiving bosutinib (Bosulif). The between-arm common treatment difference was 12.2% (95% CI: 2.19, 22.30; p=0.029). Additionally, asciminib arm reported a deep molecular response (MMR4.5; BCR-ABL1 < 0.0032%) in 10.8% (n=17) versus 5.3% (n=4) for those in bosutinib (Bosulif) arm.
- Phase 1: A single-arm dose exploration trial (N= 150), which was expanded for assessing asciminib (Scemblix) in Ph+ CP-CML patients (n=52) with T315I mutation. Majority of patients were refractory to ≥ 2 prior TKI therapies, however patients with T315I mutation were enrolled if refractory to one prior TKI. Although the primary endpoint was determination of maximum tolerated dose of asciminib (Scemblix), MMR was used as an objective measure of efficacy. At week 24, four out of 17 evaluable patients (24%) in the T315I+ CML cohort, who did not have MMR at baseline, achieved MMR (BCR-ABL ≤0.1%).
- VIII. Asciminib (Scemblix) received accelerated FDA-approval as a third-line treatment for Ph+ CP-CML, refractory to two or more TKI therapies, and a full FDA-approval for treatment of CP-CML with T315I mutation. Continued approval in the third-line treatment setting remains contingent upon verification of clinical benefits in confirmatory trials.
- IX. The safety data of asciminib (Scemblix) was based on all participants exposed to therapy. The most common adverse events (AE) included: <a href="Phase 1 trial">Phase 1 trial</a>: fatigue, increased lipase, thrombocytopenia, and hypertension. <a href="Phase 3 trial">Phase 3 trial</a>: 89.7% of patients in the asciminib arm and 96.1% of patients in the bosutinib arm experienced an AE with most common AE: diarrhea, increased ALT, and AST. Participants in the asciminib (Scemblix) arm reported significantly higher neutropenia (21.8% versus 21.1%) and thrombocytopenia (28.8% versus 18.4%) compared to bosutinib (Bosulif). During the Phase 3 clinical trial, asciminib (Scemblix) led to 36% dose reductions and 52% therapy interruptions, majority due to AE.
- X. Asciminib (Scemblix) has not been compared with ponatinib (Iclusig) in head-to-head clinical trials. The majority of the safety and efficacy data for the use of TKIs in the setting of T315+ CP-CML are rooted in the previous clinical trials and established real-world efficacy and safety data of ponatinib (Iclusig). Additionally, omacetaxine (Synribo), a protein synthesis inhibitor, is indicated for the treatment of CP-CML with T315I mutation. Prescribing information for ponatinib (Iclusig) includes warnings and precautions related to cardiovascular toxicities, hepatic impairment, pancreatitis, hypertension, neuropathy, among others. It should be noted that proposed benefit of asciminib (Scemblix) over ponatinib (Iclusig) may be based on purported safety profile and lack of severe adverse events in the clinical trial population. The real-world long-term safety of asciminib (Scemblix) remains unknown. Weighing the safety, efficacy, cost, and clinical experience, ponatinib (Iclusig) may be considered an appropriate high-value treatment option in this space. Coverage of asciminib (Scemblix) in ponatinib-naïve population may be considered based on medical necessity (e.g., history of cardiovascular disorders, uncontrolled hypertension etc.).

#### **Investigational or Not Medically Necessary Uses**

- There are several clinical trials underway for assessing efficacy of asciminib (Scemblix) in the firstline treatment setting for CML as well as in combination with other TKIs. Trials have not been completed, and safety and efficacy in this setting and/or as a combination therapy remain unknown.
- II. Asciminib (Scemblix) has not been FDA-approved, or sufficiently studied for safety and efficacy for the treatment of other conditions or settings, including CML in accelerated phase (AP-CML) or blast phase (BP-CML).

#### References

- 1. Rea D, Mauro MJ et al. A Phase 3, Open-Label, Randomized Study of Asciminib, a STAMP Inhibitor, vs Bosutinib in CML After ≥2 Prior TKIs. Blood. 2021 Aug 18: blood.2020009984. doi: 10.1182/blood.2020009984. PMID: 34407542.
- Hughes TP, Mauro MJ, et al. Asciminib in Chronic Myeloid Leukemia after ABL Kinase Inhibitor Failure. N Engl J Med. 2019 Dec 12;381(24):2315-2326.
- NCCN Clinical practice Guidelines in Oncology for chronic myeloid leukemia; V2.2022; updated November 15<sup>th</sup>, 2021.
- 4. Novartis. Scemblix (asciminib) [Prescribing Information]. 2021. Novartis Pharmaceutical Corp.; East Hanover, NJ.

Action and Summary of Changes	Date
Added 100mg tablets to the QL table	07/2024
Policy created	02/2022

<sup>\*</sup> The Moda Split Fill program is a physician-centric, patient engagement program intended to provide enhanced patient and physician support while accomplishing the goals of minimizing waste and avoiding incremental healthcare costs due to medication intolerance and unexpected change or termination of therapy regimen. Under the Split Fill program, the identified medications are programmed for fills of up to a 14 or 15-day supply for the duration of the first three months (86 or 90 days) of therapy. This program affords additional interactions with a specialty pharmacist, allowing more frequent assessments of side effects and barriers to adherence. Each fill is administered at half of the member cost-share, thereby reducing the economic burden if they must discontinue therapy mid-month.



## asfotase alfa (Strensiq™)

**UMP POLICY** 



## Policy Type: PA

## Pharmacy Coverage Policy: UMP006

#### Description

Asfotase alfa (Strensiq<sup>™</sup>) is a tissue nonspecific alkaline phosphatase fusion protein considered a form of enzyme replacement therapy.

#### **Length of Authorization**

Initial: Six monthsRenewal: 12 months

#### **Quantity Limits**

Product Name	Dosage Form	Indication	Quantity Limit
	18mg/0.45mL vial	infantila madiatuia au	24 vials/28 days
asfotase alfa (Strensiq)	28mg/ 0.7mL	infantile, pediatric, or	24 vials/ 28 days
	40mg/ 1 mL vial	juvenile onset hypophosphatasia	24 vials/ 28 days
	80mg/ 0.8 mL vial	пурорнозрнатазіа	24 vials/ 28 days

<sup>\*</sup>See appendix A for dose recommendations

#### **Initial Evaluation**

- I. Asfotase alfa (Strensig) may be considered medically necessary when the following criteria below are met:
  - A. Diagnosis is made by, or in consultation with, a geneticist, metabolic specialist, endocrinologist, or bone and mineral specialist; **AND**
  - B. A diagnosis of **perinatal/infantile-onset and juvenile-onset hypophosphatasia (HPP)** when the following are met:
    - Documented tissue-non-specified alkaline phosphatase (TNSALP) gene mutation status;
       OR
    - Documented serum alkaline phosphatase (ALP) level below the age and gender-adjusted normal range; AND
      - i. Elevated TNSALP substrate levels as determined by age and gender specific reference range of one of the following:
        - a. Plasma pyridoxal-5'-phosphate (PLP); OR
        - b. Urine concentration of phosphoethanolamine (PEA); OR
        - Urinary inorganic pyrophosphate level (PPi); AND
    - Onset of perinatal/infantile or juvenile-onset HPP occurring prior to the age of 18, as
      documented by signs and/or symptoms (e.g., respiratory insufficiency, vitamin B6
      responsive seizures, failure to thrive, delayed walking, waddling gait, dental abnormalities,
      low trauma fracture, etc.); OR
      - Radiographic evidence supporting the diagnosis of HPP prior to the age of 18 (e.g. craniosynostosis, infantile rickets, non-traumatic fracture); AND
      - ii. Provider attestation member will be monitored for ectopic calcification



- II. Asfotase alfa (Strensiq) is considered <u>not medically necessary</u> when criteria above are not met and/or when used for:
  - A. Adult-onset HPP
  - B. Odontohypophosphatasia
  - C. Pseudophypophosphatasia
  - D. Other forms or causes of osteomalacia: X-linked hypophosphatemia, low bone mass, inappropriate treatment with bisphosphonates, osteoporosis

- I. Member has received a previous prior authorization approval for this agent through this health plan; AND
- II. Member is not continuing therapy based off being established on therapy through samples, manufacturer coupons, or otherwise. Initial policy criteria must be met for the member to qualify for renewal evaluation through this health plan; **AND**
- III. Diagnosis is made by, or in consultation with, a geneticist, metabolic specialist, endocrinologist, or bone and mineral specialist; **AND**
- IV. A diagnosis of perinatal/infantile-onset and juvenile-onset hypophosphatasia (HPP); AND
- V. Documentation of a positive response to therapy with asfotase alfa, which includes improvement and/or stabilization in the clinical signs and symptoms of hypophosphatasia (e.g. improvement in ALP/PLP/PEA/PPi levels, improvement in respiratory function/breathing, weight gain, improvement in milestones, absence of new fractures/reduction in fracture occurrence, radiographic evidence of improvement, etc).

#### **Supporting Evidence**

- I. Perinatal/infantile and juvenile-onset HPP are the pediatric variants of hypophosphatasia, which is a rare genetic disorder that impairs bone metabolism. HPP is associated with a high mortality rate, with survival rate estimated at less than 50% by one year of age in infancy due to rachitic deformities developed by six months of age; the diagnosis is lethal in the perinatal setting. Juvenile HPP is associated with premature loss of deciduous teeth, delayed walking, and waddling gait. Due to the risk of fractures, bone deformities and failure to thrive, there is risk for abnormal growth and development in pediatric patients diagnosed with perinatal/infantile or juvenile-onset HPP.
  - Approval by the FDA was based on three pivotal trials (ENB-002-08/ENB-003-08, ENB-010-10, and ENB-006-09/ENB-008-10) conducted in 13 pediatric patients (five subjects with perinatal/infantile-onset HPP; eight subjects with juvenile-onset HPP).
    - A Kaplan-Meier analysis of pooled overall survival data (n=68) was compared with a natural history group (n=48). This analysis showed an overall survival rate of 91% (n=68) of treated subjects when compared with 27% (n=48) of the historical control group.
    - ii. In the juvenile-onset population, efficacy was assessed based on the Tinetti Modified Performance Oriented Mobility Assessment Gait (mPOMA-G) scale. It was agreed by the FDA that change in gait is considered a surrogate marker and is not interpreted as an improvement in clinical outcomes. Radiographic analysis showed improvement in all subjects with treatment; however, using change in rickets severity and assessed by the Radiographic Global Impression of Change (RGI-C) scale, when compared to control group.



- HPP is a broadly expressed disorder ranging from death to arthropathy without bone disease. Prognosis is largely based on skeletal complications, with the most severe disease affecting patients with perinatal/infantile or juvenile-onset of HPP.
- Adult-onset hypophosphatasia is characterized by poor healing, bone pain, recurrent
  fracture, and increased incidence of pyrophosphate arthropathy and chondrocalcinosis. As
  onset presents during middle-age, the benefit of enzyme replacement in the adult
  population is unknown.
- The presence of a defective TNSALP allele without sign or symptoms of dental or arthritic complications helps determine the patient is a carrier only.
- As ectopic calcification has been reported, monitoring for ectopic calcification by means of ophthalmic examination and renal ultrasound is recommended by label at baseline and periodically throughout treatment.

#### **Investigational or Not Medically Necessary Uses**

#### I. Adult-onset HPP

- A. Asfotase alfa (Strensiq) is FDA-indicated for the treatment of members with perinatal/infantile- and juvenile-onset HPP; these populations are known to have the most severe disease and the benefit of enzyme replacement therapy is supported by data.
- B. There are limited to no research studies to support the efficacy of asfotase alfa (Strensiq) in the setting of adult-onset HPP <u>without</u> history of infantile and/or juvenile onset HPP. Evidence is currently limited to case-reports only.
- C. Adult-onset HPP treatment is currently limited to supportive therapy.

#### II. Odontohypophosphatasia

A. Odontohypophosphatasia, expressed in dental complications alone, is the mildest and most prevalent form of hypophosphatasia. This diagnosis is typically associated with otherwise normal and/or good health condition.

#### III. Pseudohypophosphatasia

- A. Resembles infantile hypophosphatasia, however, without low serum alkaline phosphatase. Use of age-dependent reference range is important to differentiate between infantile-onset and pseudohypophosphatasia, or simply a transient elevation in TNSALP substrate.
- B. Causes of pseudohypophosphatasia can include, but are not limited to: cardiac bypass surgery, Celiac disease, Cushing syndrome, hypothyroidism, multiple myeloma, starvation, certain vitamin or mineral deficiencies or intoxications, or improperly collected blood sampling.
- IV. Other forms or causes of osteomalacia: X-linked hypophosphatemia, low bone mass, inappropriate treatment with bisphosphonates, osteoporosis.

#### **Appendix**

#### Weight-Based Dosing for Administration of 2 mg/kg three times per week

BodyWeight(kg)	Dose to Inject	Volume to Inject	Vial Configuration	Number of Vials per 28 days
3	6 mg	0.15 mL	18mg/0.45mL	12
4	8 mg	0.2 mL	18mg/0.45mL	12
5	10 mg	0.25 mL	18mg/0.45mL	12
6	12 mg	0.3 mL	18mg/0.45mL	12
7	14 mg	0.35 mL	18mg/0.45mL	12
8	16 mg	0.4 mL	18mg/0.45mL	12

9	18 mg	0.45 mL	18mg/0.45mL	12
10	20 mg	0.5 mL	28mg/0.7kmL	12
15	30 mg	0.75 mL	40mg/mL	12
20	40 mg	1 mL	40mg/mL	12
25	50 mg	1.25 mL	Two 28mg/0.7mL	24
30	60 mg	1.5 mL	Two 40mg/mL	24
35	70 mg	1.75 mL	Two 40mg/mL	24
40	80 mg	0.8 mL	80mg/0.8mL	12
50	100 mg	1 mL	Two 80mg/0.8mL	24
60	120 mg	1.2 mL	Two 80mg/0.8mL	24
70	140 mg	1.4 mL	Two 80mg/0.8mL	24
80	160 mg	1.6 mL	Two 80mg/0.8mL	24

Weight-Based Dosing for Administration of 1 mg/kg six times per week

BodyWeight(kg)	Dose to Inject	Volume to Inject	Vial Configuration	Number of Vials per 28 days
3	3 mg	0.08 mL	18mg/0.45mL	24
4	4 mg	0.1 mL	18mg/0.45mL	24
5	5 mg	0.13 mL	18mg/0.45mL	24
6	6 mg	0.15 mL	18mg/0.45mL	24
7	7 mg	0.18 mL	18mg/0.45mL	24
8	8 mg	0.2 mL	18mg/0.45mL	24
9	9 mg	0.23 mL	18mg/0.45mL	24
10	10 mg	0.25 mL	18mg/0.45mL	24
15	15 mg	0.38 mL	18mg/0.45mL	24
20	20 mg	5 mL	28mg/0.7mL	24
25	25 mg	1.63 mL	28mg/0.7mL	24
30	30 mg	0.75 mL	40mg/mL	24
35	35 mg	0.88 mL	40mg/mL	24
40	40 mg	1 mL	40mg/mL	24
50	50 mg	0.5 mL	80mg/0.8mL	24
60	60 mg	1.6 mL	80mg/0.8mL	24
70	70 mg	0.7 mL	80mg/0.8mL	24
80	80 mg	0.8 mL	80mg/0.8mL	24

#### References

- 1. Strensiq [package insert]. Cheshire, CT: Alexion Pharmaceuticals; January 2018.
- 2. Whyte MP. Hypophosphatasia- aetiology, nosology, pathogenesis, diagnosis and treatment. Nature Reviews Endocrinology, 2016. I12: 233-246. Available at https://www.nature.com/articles/nrendo.2016.14 [Accessed September 9, 2019].
- 3. Update on the Management of Hypophosphatasia. Therapeutic Advances in Musculoskeletal Disease. Sage Journals; 2019 June.
- 4. Cohen A, and Drake MT (2019) Epidemiology and etiology of osteomalacia. In J.A. Melin (Ed.) UpToDate. Retrieved September 9, 2019 from https://www-uptodate-com.liboff.ohsu.edu/contents/epidemiology-and-etiology-of-osteomalacia.
- FDA [Online Press Release]. FDA approves new treatment for rare metabolic disorder. Available at: http://www.fda.gov/NewsEvents/Newsroom/PressAnnouncements/ucm468836.htm [Accessed November 2, 2015]
- National Organization for Rare Disorders. Hypophosphatasia. Available at: https://rarediseases.org/rarediseases/hypophosphatasia/ [Accessed November 2, 2015]
- 7. Beck C., Morbach H., Stenzel M., Colmann H., Schneider P., and Girschick HJ. Hypophosphatasia- Recent Advances in Diagnosis and Treatment. The Open bone Journal, 2009; I:8-15. Available at: http://benthamopen.com/contents/pdf/TOBONEJ/TOBONEJ-1-8.pdf [Accessed November 2, 2015]

Action and Summary of Changes	Date
Updated the age of onset of symptoms from 12 years of age to 18 years of age. Updated renewal criteria to be limited to requirements around being prescribed by a specialist, confirmation of indication, and documented improvements in signs/symptoms rather than repetition of all initial criteria.	12/2020
Transfer to policy format. Added NMC and Supportive Evidence sections. Addition of criterion for appropriate diagnosis, as is recommended by compendia and medical literature. Addition of requirement of diagnosis by a specialist: diagnosis requires assessment of multiple laboratory levels, and combined/compared with clinical presentation. Potential for differential diagnosis is high. Change to initial approval of six months and renewal at 12 months from 3 month initial approval and 6 month renewal. As the overall benefit of Strensiq is seen over the course of pediatric development, a longer renewal period was implemented.	09/2019
Previous reviews	8/2017
Policy created	11/2015



## avacopan (Tavneos™)



Policy Type: PA/SP Pharmacy Coverage Policy: UMP237

#### Description

Avacopan (Tavneos) is a complement C5a receptor antagonist for the treatment of antineutrophil cytoplasmic autoantibody (ANCA)-associated vasculitis (AAV).

#### **Length of Authorization**

Initial: Six monthsRenewal: 12 months

#### **Quantity Limits**

<b>Product Name</b>	Dosage Form	Indication	Quantity Limit
avacopan (Tavneos)	10 mg capsules	Antineutrophil cytoplasmic autoantibody (ANCA)-associated vasculitis	180 capsules/30 days

#### **Initial Evaluation**

- I. Avacopan (Tavneos) may be considered medically necessary when the following criteria are met:
  - A. Member is 12 years of age or older; AND
  - B. Medication is prescribed by, or in consultation with, a nephrologist, rheumatologist, pulmonologist, or a specialist in the treatment of vasculitis associated disorders; **AND**
  - C. A diagnosis of antineutrophil cytoplasmic autoantibody (ANCA)-associated vasculitis (AAV) when the following are met:
    - 1. Diagnosis is classified as **granulomatosis with polyangiitis (GPA)** or **microscopic polyangiitis (MPA)**; **AND**
    - 2. Presence of organ-threatening manifestations (e.g., severe and progressive kidney involvement, severe lung or nervous system involvement); **AND**
    - 3. Treatment with high dose glucocorticoids in combination with standard of care agents (e.g., cyclophosphamide, rituximab) has been ineffective, contraindicated, or not tolerated; **AND**
    - 4. INDUCTION: Medication will be used in combination with cyclophosphamide or rituximab (e.g., Rituxan, Ruxience); **AND**
    - 5. MAINTENANCE: Medication will **NOT** be used in combination with rituximab (e.g., Rituxan, Ruxience)
- II. Avacopan (Tavneos) is considered <u>investigational</u> when used for all other conditions, including but <u>not limited to</u>:
  - A. MPA or GPA in patients less than 12 years of age
  - B. Eosinophilic granulomatosis with polyangiitis (Churg-Strauss)
  - C. Systemic lupus erythematosus



- D. IgA vasculitis
- E. Rheumatoid vasculitis

- I. Member has received a previous prior authorization approval for this agent through this health plan or has been established on therapy from a previous health plan; **AND**
- II. Member is not continuing therapy based off being established on therapy through samples, manufacturer coupons, or otherwise. If they have, initial policy criteria must be met for the member to qualify for renewal evaluation through this health plan; **AND**
- III. For maintenance treatment, medication will **NOT** be used in combination with rituximab (e.g., Rituxan, Ruxience); **AND**
- IV. Member has exhibited improvement or stability of disease symptoms (e.g., achievement of long-standing remission, decrease in rates of relapse); **OR**
- V. Medication will be used for induction treatment in combination with cyclophosphamide or rituximab (e.g., Rituxan, Ruxience)

#### **Supporting Evidence**

- I. ANCA-associated vasculitis (AAV) are a group of rare autoimmune disorders characterized by inflammation and destruction of small to medium-sized blood vessels and presence of circulating ANCA. Specific subtypes include GPA, MPA, renal-limited vasculitis, and eosinophilic granulomatosis with polyangiitis (EGPA). The presentation of AAV is highly variable and spectrum of disease may range from relatively mild and localized to the upper respiratory tract to life-threatening involvement of multiple organ systems. If left untreated AAV is a fatal disorder, with the main cause of death due to respiratory or renal failure.
- II. Assessment of AAV requires expert guidance to differentiate activity from damage or infection and to consider differential diagnoses. Patients may require interventions by multiple different specialists depending on organ involvement and disease severity and may require services such as immunological monitoring, specialized radiography, assessment of eye involvement, and renal transplantation. The 2015 European League Against Rheumatism (EULAR) clinical guidelines recommend that all AAV patients should be managed in close collaboration with, or at, centers of expertise (Grade of recommendation: C).
- III. The diagnosis of GPA or MPA is suspected in patients presenting with constitutional symptoms (e.g., fever, weight loss, arthralgias) with clinical evidence of renal or respiratory tract involvement. Testing for ANCA should be performed using assays for proteins within neutrophils called proteinase 3 (PR3) and myeloperoxidase (MPO). Approximately 82 to 94 percent of patients with either GPA or MPA have a positive ANCA, depending on severity of disease. GPA is primarily associated with PR3-ANCA (65 to 75 percent of cases), while MPA is primarily associated with MPO-ANCA (55 to 65 percent of cases). A negative assay does not exclude the diagnosis of GPA or MPA and ANCA status may change over time. Tissue biopsies should be considered in cases of suspected AAV to confirm diagnosis. Tissue biopsy is particularly important in patients who are ANCA-negative or in whom there is a degree of diagnostic uncertainty. A negative or "nondiagnostic" biopsy does not exclude a diagnosis of AAV as diagnostic sensitivities vary depending on the organ biopsied.

- IV. Disease severity is characterized as either organ or life threatening or non-organ threatening. Examples of non-organ threatening disease include skin involvement without ulceration, myositis, nasal, and paranasal disease without bony involvement or cartilage collapse. For non-organ threatening disease treatment with methotrexate or mycophenolate is preferred. For organ or life threatening disease, treatment with cyclophosphamide or rituximab is indicated.
- V. Treatment of patients with AAV is comprised of two phases: induction and maintenance. Induction treatment typically lasts for three-to-six months with the goal of establishing remission. For some induction may extend for longer than 6 months, however this is not common. The optimal duration of maintenance is unknown. Therapy for induction and maintenance is chosen based on the severity of disease. The 2015 EULAR clinical guidelines recommend induction treatment based on severity of the disease: Induction/relapse
  - New onset organ-threatening or life threatening AAV combination of high-dose glucocorticoids and either cyclophosphamide OR rituximab (Grade of recommendation: A)
  - Non-organ threatening AAV combination of high-dose glucocorticoids and either methotrexate or mycophenolate mofetil (Grade of recommendation: B for methotrexate, C for mycophenolate mofetil)

<u>Maintenance:</u> Combination of low-dose glucocorticoids initially and either azathioprine, rituximab, methotrexate or mycophenolate mofetil for at least 24 months following sustained remission (Grade of recommendation: A)

VI. Avacopan (Tavneos) was studied in one 52-week, randomized, double-blind, double-dummy, Phase 3 clinical trial in 331 patients with newly diagnosed or relapsed GPA or MPA, in whom treatment with cyclophosphamide or rituximab was indicated. Enrolled patients were 12 years of age or older, with median patient age of 61 years. Avacopan (Tavneos) was studied at an oral dose of 30 mg twice daily against oral prednisone taper over a 21-week period (6 0mg, 45 mg for patients <55 kg and 30 mg for patients <37 kg per day starting dose). All patients received cyclophosphamide followed by azathioprine (or mycophenolate mofetil) or rituximab. Patients were allowed to receive glucocorticoid rescue therapy and to continue glucocorticoids for non-vasculitis reasons. The primary efficacy outcomes were clinical remission at week 26 and sustained remission at week 52 and no receipt of glucocorticoids for 4 weeks before evaluation of efficacy endpoints.

Primary Endpoints	Avacopa n (n=166)	Predniso ne (n=164)	Difference (95% CI)	p-value
Remission at wk 26, no %	120 (72.3)	115 (70.1)	3.4 (-6.0-12.8)	Noninferiority: p<0.001 Superiority: p=0.24
Sustained remission at wk 52, no %	109 (65.7)	90 (54.9)	12.5 (2.6-22.3)	Noninferiority: p<0.001 Superiority: p=0.007

VII. Safety profile of avacopan (Tavneos) is still developing and is limited to a small population, 166 patients who received at least one dose of avacopan (Tavneos) and 134 who received it for more than six months. Overall a similar proportion of patients in both treatment arms experienced adverse events (AEs), including serious adverse events (SAEs) and AEs leading to discontinuation. SAEs occurred in 42.2% vs 45.1% of the avacopan (Tavneos) and prednisone arms, respectively. Common SAEs included ANCA-positive vasculitis, 7.2% vs 12.2%; pneumonia, 4.8% vs 3.7%; GPA, 3% vs 0.6%; acute kidney injury 1.2% vs 0.6%; and urinary tract infection

- 1.8% vs 1.2% in the avacopan (Tavneos) and prednisone arms, respectively. There were more patients in the avacopan (Tavneos) group than in the prednisone group that experienced SAEs of abnormality on liver-function testing, 5.4% vs 3.7%, respectively. More patients experienced AEs related to glucocorticoids in the prednisone group than in the avacopan (Tavneos) group, 80.5% vs 66.3%, respectively.
- VIII. The place in therapy for avacopan's (Tavneos) is evolving; however, it is currently limited by evidence gathered from one Phase 3 clinical trial with a small safety database. High dose glucocorticoids have a known safety profile and remain highly effective when used in combination with the standard of care (e.g., cyclophosphamide, rituximab) to induce remission. This coupled with absence of significant differences in the observed adverse events seen in patients treated with avacopan (Tavneos), makes high dose glucocorticoids an appropriate first-line treatment option. Though there were fewer steroid related adverse events noted in the avacopan (Tavneos) arm during the pivotal clinical trial, the majority of adverse events expected with a prednisone taper when starting with a high dose are predictable, manageable, and transient. At this time, insight to the safety profile and cost-effectiveness of glucocorticoids are favorable to avacopan (Tavneos).
- IX. Maintenance therapy is initiated after successful induction of remission. Avacopan (Tavneos) has not been studied in combination with rituximab as maintenance therapy. Further studies are needed to establish safety and efficacy of this combination therapy. At this time it is unknown whether efficacy may be additive if these therapies are used in combination, and safety of this combination is unknown.

#### **Investigational or Not Medically Necessary Uses**

- I. Avacopan (Tavneos) has not been FDA-approved, or sufficiently studied for safety and efficacy for the conditions or settings listed below:
  - A. MPA or GPA in patients less than 12 years of age
  - B. Eosinophilic granulomatosis with polyangiitis (Churg-Strauss)
  - C. Systemic lupus erythematosus
  - D. IgA vasculitis
  - E. Rheumatoid vasculitis

#### References

- 1. Jayne DRW, Merkel PA, Schall TJ, Bekker P; ADVOCATE Study Group. Avacopan for the Treatment of ANCA-Associated Vasculitis. N Engl J Med. 2021;384(7):599-609. doi:10.1056/NEJMoa2023386
- 2. Yates M, Watts RA, Bajema IM, et al. EULAR/ERA-EDTA recommendations for the management of ANCA-associated vasculitisAnnals of the Rheumatic Diseases 2016;75:1583-1594.
- 3. McGeoch L, Twilt M, Famorca L, et al. CanVasc Recommendations for the Management of Antineutrophil Cytoplasm Antibody-associated Vasculitides. J Rheumatol. 2016;43(1):97-120. doi:10.3899/jrheum.150376
- 4. U.S. Food and Drug Administration. Office of Immunology and Inflammation. (2021). FDA Briefing Document. Available at: https://www.fda.gov/media/148176/download.

Action and Summary of Changes	Date
Added criteria in the renewal section which ensures medication will not be used in combination with	
rituximab for maintenance and if used for induction treatment, medication will be used in combination	01/2022
with cyclophosphamide or rituximab and does not require attestation of achieved remission.	

Policy created 08/2021



# avapritinib (Ayvakit™) UMP POLICY



Policy Type: PA/SP Pharmacy Coverage Policy: UMP181

Split Fill Management\*

#### **Description**

Avapritinib (Ayvakit) is an orally administered tyrosine kinase inhibitor that acts on platelet-derived growth factor receptor alpha (PDGFRA) and v-kit Hardy Zukerman 4 feline sarcoma viral oncogene homolog (KIT) mutants.

### **Length of Authorization**

N/A

## **Quantity Limits**

<b>Product Name</b>	Indication	Dosage Form	Quantity Limit
	Unresectable or metastatic	300 mg tablets	
	Gastrointestinal Stromal Tumor with a PDGFRA exon 18 mutation	200 mg tablets	
	avapritinib  (Ayvakit)  Advanced Systemic Mastocytosis, including aggressive systemic mastocytosis, systemic mastocytosis with an associated hematological neoplasm and mast cell leukemia	100 mg tablets	30 tablets/30 days
(Ayvakit) including aggressive systemic mastocytosis, systemic mastocytosis with an associated hematological		50 mg tablets	30 tablets/30 days
		25 mg tablets	
	25 mg tablets	30 tablets/30 days	

#### **Initial Evaluation**

I. Avapritinib (Ayvakit) is considered <u>investigational</u> when used for all conditions, including <u>but not limited to</u> gastrointestinal stromal tumor (GIST), advanced systemic mastocytosis (AdvSM) [e.g., aggressive systemic mastocytosis (ASM), systemic mastocytosis with an associated hematological neoplasm (SM-AHN), mast cell leukemia (MCL)], and indolent systemic mastocytosis (ISM).

#### **Renewal Evaluation**

I. N/A



#### **Supporting Evidence**

- I. Avapritinib (Ayvakit) is FDA-approved for the treatment of adults with unresectable or metastatic GIST harboring a platelet-derived growth factor receptor alpha (PDGFRA) exon 18 mutation, including PDGFRA D842V mutations, adult patients with advanced systemic mastocytosis (AdvSM), including patients with aggressive systemic mastocytosis (ASM), systemic mastocytosis with an associated hematological neoplasm (SM-AHN), and mast cell leukemia (MCL), and adults with indolent systemic mastocytosis (ISM) whose symptoms are not adequately controlled by best supportive care (BSC).
- II. Avapritinib (Ayvakit) has not been evaluated in patients under the age of 18; therefore, its safety and efficacy in the pediatric population is unknown.
- III. Avapritinib (Ayvakit) has not been sufficiently evaluated for safety and/or efficacy in combination with any other oncolytic medication. Avapritinib (Ayvakit) has been studied when used in combination with BSC therapies (e.g., antihistamines, cromolyn, anti-IgE antibody, leukotriene receptor antagonists, corticosteroids, etc.) in patients with systemic mastocytosis.
- IV. Due to the complex nature of treating any of the diagnoses listed above, treatment with avapritinib (Ayvakit) should be prescribed by, or in consultation with, an oncologist. When being requested for systemic mastocytosis, treatment may be prescribed by, an oncologist, allergist, immunologist gastroenterologist, or dermatologist.

#### V. Gastrointestinal Stromal Tumors (GIST)

- a. The National Comprehensive Cancer Network (NCCN) and European Society for Medical Oncology guidelines state most PDGFRA mutations respond to imatinib (Gleevec), with the exception of PDGFRA D842V mutants, which do not respond to current TKI therapies [e.g. imatinib (Gleevec), sunitinib (Sutent), regorafenib (Stivarga)]. Avapritinib (Ayvakit) carries a category 2A recommendation as a preferred first line regimen for patients with unresectable, progressive, or metastatic GIST with a PDGFRA exon 18 mutations that are insensitive to imatinib (including PDGFRA D842V). Avapritinib (Ayvakit) is also listed under "useful in certain circumstances" as an additional treatment option after progression on approved therapies.
- b. GIST tumors have the following mutation prevalence: 75%-80% are KIT mutated, 5%-10% are PDGFRA mutated, and 10%-15% do not express KIT or PDGFRA. PDGFRA D842V mutants make up 60% of all PDGFRA mutations.
- c. In an international survey, imatinib (Gleevec) had a median progression free survival (PFS) of 2.8 months for patients with a D842V substitution and 28.5 months for patients with other PDGFRA mutations. In 46 months of follow-up, median overall survival was 14.7 months for patients with D842V substitutions and was not reached for patients with other PDGFRA mutations.
- d. Avapritinib (Ayvakit) was FDA-approved off interim analysis of one Phase 1, open-label, single-arm trial (NAVIGATOR) in 43 patients with unresectable or metastatic GIST that is PDGFRA positive. Patients included had previously tried and failed one or more previous TKIs. The primary efficacy outcome was overall response rate (ORR), and at interim analysis, it was 84% (95% CI 69, 93), and 89% (95% CI 75, 97) for the PDGFRA exon 18 group, and PDGFRA D842V group, respectively. Secondary outcomes included duration of response (DOR), and PFS, which were only reported for the PDGFRA D842V group.



DOR was 27.6 months (95% CI 14.3, 27.6), and median PFS was 29.5 months (95% CI not reported).

- At trial completion, the ORR in the *PDGFRA* D842V population (n = 56), 91% (51/56 patients). The DOR was 27.6 months (95% CI: 17.6 – not reached [NR]); the median PFS was 34.0 months (95% CI: 22.9 – NR); median OS was not reached.
- e. Single-arm, open-label clinical trials may provide indicators of primary efficacy. However, data from these trials are insufficient to determine causal relationship between drug use and patient outcomes and may not be clinically meaningful to make healthcare decisions. Additionally, the primary endpoint, ORR, despite being considered an optimal marker for a single-arm study design, is not a strong surrogate marker. Overall Response Rate (ORR) is not a direct measure of benefit and cannot be used as a comprehensive measure of drug activity.
- f. The quality of the current evidence for avapritinib (Ayvakit) is considered low. The primary outcome, ORR, has not yet been correlated to clinically meaningful outcomes such as overall survival or quality of life parameters in GIST. The PFS result has unknown value due to the small sample size as well as the single arm, open-label design, and the medications significant safety profile. There is a lack of evidence indicated that avapritinib (Ayvakit) would provide a net health benefit for members.
- g. Clinical trials initially started avapritinib (Ayvakit) at 400 mg daily but reduced the dose to 300 mg due to toxicity. Of the patients receiving 400 mg and 300 mg, 97% and 72% experienced AEs of grade ≥3 severity, respectively. There was no noted difference in efficacy between the 400 mg and 300 mg doses.
- h. Avapritinib (Ayvakit) showed a 49% dose reduction rate, a 57% dose interruption rate, and a 22% permanent discontinuation rate due to intolerable adverse events.
- i. Avapritinib (Ayvakit) has notable serious side effects for anemia (9%), abdominal pain (3%), pleural effusion (3%), sepsis (3%), gastrointestinal hemorrhage (2%), vomiting (2%), acute kidney injury (2%), pneumonia (1%), and tumor hemorrhage (1%). Almost all patients experienced one AE (99%), with the most common AEs (>20%) being: edema, nausea, fatigue, cognitive impairment, vomiting, decreased appetite, diarrhea, increased lacrimation, abdominal pain, constipation, rash, dizziness, and hair color changes. There are no specific contraindications to using avapritinib (Ayvakit); however, warnings and precautions include: intracranial hemorrhage, central nervous system effects (e.g., cognitive impairment, dizziness, sleep disorders), and embryo-fetal toxicity.
- j. The VOYAGER trial was a randomized, open-label, phase 3 clinical trial evaluating PFS, ORR, and OS of avapritinib (Ayvakit) against regorafenib (Stivarga) in patients with locally advanced unresectable or metastatic GIST. There was no significant difference in median PFS between avapritinib and regorafenib in patients with molecularly unselected, late-line GIST. In May 2020, the FDA issued a complete response letter stating that it will not approve a new drug application for avapritinib for use in the treatment of adult patients with unresectable or metastatic fourth-line GIST based on data from VOYAGER.
- VI. Advanced Systemic Mastocytosis (AdvSM)



- a. Systemic mastocytosis (SM) is a rare, clonal neoplastic proliferation of mast cells driven by the *KIT*D816V mutation, resulting in uncontrolled proliferation and activation of abnormal mast cells in various tissues, including skin, bone marrow, gastrointestinal tract, liver, spleen, and lymph nodes. Advanced systemic mastocytosis (AdvSM) accounts for approximately 5% of all SM cases and includes the following disease variants: aggressive systemic mastocytosis (ASM), systemic mastocytosis with an associated hematologic neoplasm (SM-AHN), and mast cell leukemia (MCL).
- b. According to NCCN guidelines for systemic mastocytosis, as of May 2022, treatment options for AdvSM include cytoreductive therapy, allogenic HCT, and enrollment in clinical trials. Cytoreductive therapies include avapritinib, midostaurin, cladribine, imatinib, and peginterferon alfa-2a ± prednisone. The guidelines note the following treatment considerations for AdvSM, all with category 2A recommendations:
  - 1. Preferred regimens: Avapritinib and midostaurin
  - 2. Other recommended regimens: Cladribine for patients that may require when rapid debulking of disease. Peginterferon alfa-2a, has a cytostatic mechanism of action and may be more suitable for patients with slowly progressive disease without the need for rapid cytoreduction
  - 3. Useful in certain circumstance: Imatinib is FDA-approved for adult patients with ASM without the KIT D816V mutation (including wild-type) or with unknown mutational status. Imatinib included as a treatment option for patients with ASM (for KIT D816V mutation negative or unknown, WDSM, or if eosinophilia is present with FIP1L1-PDGFRA fusion gene may also be considered as another treatment option for patients diagnosed with ASM or SM-ANH.
- c. Avapritinib (Ayvakit) was FDA-approved based on the data from one phase 1 (EXPLORER) and a prespecified interim analysis of the phase 2 (PATHFINDER) multicenter, single-arm, open-label clinical trials. Patients were considered evaluable if they had a confirmed diagnosis of AdvSM per World Health Organization (WHO) and met modified international working group-myeloproliferative neoplasms research and treatment-European competence network on mastocytosis (IWG-MRT-ECNM) criteria at baseline. There were 48 evaluable patients in the EXPLORER trial and 32 patients in the PATHFINDER trial at interim analysis. The primary efficacy endpoint in the PATHFINDER trial was overall response rate (ORR), which was 75%. A favorable ORR was observed in the EXPLORER trial, which was 75% (95% CI, 62 86). Additional efficacy outcome measures included duration of response (DOR) and time to response; the median DOR for all evaluable patients was 38.3 months (95% CI, 19, not estimable) and time to response was 2.1 months.
- d. A pooled efficacy and safety analysis from the EXPLORER and PATHFINDER trials compared avapritinib and best available therapy in patients with AdvSM who received ≥1 systemic therapy prior to avapritinib. The ORR in n=31 evaluable patients was 71% (95% CI: 52 − 86), including 19% with complete remission (CR)/CR with partial recovery of peripheral blood counts (CRh). Median OS was not reached (median follow-up 17.7 months). Median time to response was 2.3 months, median time to CR/CRh was 7.4

- months. The median duration of response (DOR) was not reached. Median OS was significantly improved in patients treated with avapritinib (49.0 months [95% CI, 46.9 months—not estimable] vs. 26.8 months [95% CI, 18.2—39.7 months]; adjusted HR, 0.48; 95% CI, 0.29—0.79; P = .004). Data further demonstrated that avapritinib treatment was associated with improved OS compared to midostaurin (HR, 0.59; 95% CI, 0.36—0.97; P < .001) and cladribine (HR, 0.32; 95% CI, 0.15—0.67; P = .003). OS was also improved in patients with SM-AHN treated with avapritinib compared to best available therapy. The efficacy of avapritinib in patients with AdvSM was established irrespective of prior therapies or S/A/R mutation status.
- e. Single-arm, open-label clinical trials may provide indicators of primary efficacy. However, data from these trials are insufficient to determine causal relationship between the drug use with patient outcomes and may not be clinically meaningful to make healthcare decisions. Additionally, the primary endpoint, ORR, despite being considered an optimal marker for a single-arm study design, is not a strong surrogate marker. Overall Response Rate (ORR) is not a direct measure of benefit and cannot be used as a comprehensive measure of drug activity.
- f. Based on information from the EXPLORER and PATHFINDER trials, the quality of evidence is considered low at this time given the single-arm, open-label trial design and use of surrogate marker as the primary efficacy outcome. At this time, there is no correlation between ORR and clinically meaningful outcomes of morbidity and mortality or quality of life parameters. Therefore, the true efficacy of the medication remains unknown. The medication also has a significant safety profile that is under postmarketing review by the FDA. There is a lack of evidence indicating that avapritinib (Ayvakit) would provide a net health benefit for members.
- g. Avapritinib (Ayvakit) is associated with notable serious side effects, including anemia (5%), subdural hematoma (4%), pleural effusion, ascites and pneumonia (3% each), acute kidney injury, gastrointestinal hemorrhage, intracranial hemorrhage, encephalopathy, gastric hemorrhage, large intestine perforation, pyrexia, and vomiting (2% each). Grade ≥3 cytopenias occurred in up to one-quarter of patients and facial/periorbital edema (any grade) in one-half (3 percent grade ≥3 facial/periorbital edema). No new safety signals were observed during the clinical trials for AdvSM.
- h. In patients with AdvSM, a platelet count must be performed prior to initiating therapy and every 2 weeks first the first 8 weeks of starting therapy. Thrombocytopenia is listed as a warning/precaution for therapy when used in patients with AdvSM. Avapritinib (Ayvakit) is not recommended for the treatment of patients with AdvSM with platelet counts of less than  $50 \times 10^9$ /L.
- i. The FDA has issued a post-marketing requirement to provide additional evaluation of the safety signals of intracranial hemorrhage and cognitive adverse reactions associated with avapritinib (Ayvakit), which can only be adequately assessed in clinical trials. This trial is anticipated to be submitted by 12/2021. The FDA has also issued a second postmarketing requirement to submit the completed phase 2 PATHFINDER trial data, which is anticipated to be completed 1/2026.
- VII. Non-advanced, indolent systemic mastocytosis (ISM)



- a. Indolent systemic mastocytosis (ISM) is defined as a rare, usually benign, chronic, form of systemic mastocytosis characterized by an abnormal accumulation of neoplastic mast cells mainly in the bone marrow, but also in other organs or tissues such as the skin. ISM accounts for more than 70% of all SM cases in published literature. One of the key diagnostic determinants that differentiates ISM from other SM subtypes includes absence of C-findings (are indicative of organ damage produced by mast cell infiltration via biopdy), no evidence of an associated hematologic neoplasm, low mast cell burden, and higher prevalence of skin lesions. Patients with ISM have a near-normal life expectancy, and ISM carries a low risk of progression with < 3% of patients progressing to a more severe form of systemic mastocytosis. The most common cause of death is disability or anaphylaxis.
- b. Avapritinib (Ayvakit) is the first FDA-approved therapy for ISM. Approval was based on data from the randomized, double-blind, placebo-controlled part of the PIONEER trial, 141 patients received avapritinib (Ayvakit) 25 mg once daily + best supportive care (BSC) and 71 patients received placebo + BSC. The study included adults with an indolent SM diagnosis confirmed by central pathology review, and moderate-to-severe symptom burden despite an optimized regimen of BSC, which may include antihistamines, cromolyn, anti-IgE antibody, leukotriene receptor antagonists, corticosteroids, etc. All patients were able to continue symptom-directed therapy throughout the trial and, following completion of the 24-week treatment period, had the option to receive avapritinib (Ayvakit) in an open-label extension study (HARBOR trial). The primary endpoint was the change in patient-reported disease symptoms as assessed by the ISM Symptom Assessment Form (ISM-SAF) total symptom score (TSS) Key secondary endpoints include mean change in individual symptom scores of ISM-SAF, change in most severe symptom score, QoL, and several biomarkers of mast cell burden. Avapritinib (Ayvakit) achieved a statistically significant improvement in TSS compared to placebo at 24 weeks (p=0.003) and demonstrated statistically significant differences all key secondary endpoints, observed with improvements in severe symptoms and across all symptoms measured by the ISM-SAF that deepened over time.
- c. The most common treatment-related AEs were headache (8 %), nausea (6%), peripheral edema (6%), periorbital edema (6%), and dizziness (3%). Across treatment arms, most adverse events were mild to moderate in severity, and treatment-related AEs leading to discontinuations were low for both arms (< 2% each). No new safety signals were observed during the clinical trials for ISM.
- d. Data from this trial are insufficient to determine causal relationship between the drug use with patient outcomes and may not be clinically meaningful to make healthcare decisions. It is unclear whether avapritinib (Ayvakit) provides a clinically meaningful improvement in a condition that is already indolent. Furthermore, the NCCN guideline acknowledges that the IWG-MRT-ECNM response criteria were developed mainly for use in clinical trials and may not be widely used in clinical practice. There is a lack of evidence indicating that avapritinib (Ayvakit) would provide a net health benefit for members with an already indolent form of SM.
- e. The NCCN guidelines recommend observation or treating mast cell activation symptoms with best supportive care in patients with symptomatic ISM. The guidelines do not have

any pharmacotherapies listed in their treatment algorithm for ISM nor have avapritinib (Ayvakit) noted as a potential therapy option for ISM. Furthermore, the NCCN guidelines encourages enrollment in well-designed clinical trials investigating novel therapeutic strategies regardless of SM type. As of May 2023, an expanded access program (EAP) (NCT04714086) for avapritinib for patients with ISM is available, which may provide access to therapy in lieu of clinical trial enrollment.

#### **Investigational or Not Medically Necessary Uses**

- I. Avapritinib (Ayvakit) has not been FDA-approved, OR sufficiently studied for safety and efficacy for any condition or setting to date, including those listed below:
  - A. Gastrointestinal Stromal Tumor (GIST)
  - B. Advanced systemic mastocytosis (AdvSM, ASM, SM-ANH, MCL)
  - C. Non-advanced, indolent systemic mastocytosis (ISM)
  - D. Non-advance, smoldering systemic mastocytosis (SMM)
  - E. Soft tissue sarcoma
  - F. Solid tumors with or without CKIT or PDGFRA mutations
  - G. Acute myeloid leukemia (AML) with or without CKIT or PDGFRA mutations

#### References

- 1. Ayvakit [Prescribing Information]. Blueprint Medicines: Cambridge, MA. March 2023.
- 2. Ayvakit [Manufacturer e-dossier]. Blueprint Medicines: Cambridge, MA. June 2021.
- 3. National Comprehensive Cancer Network. NCCN Guidelines: Gastrointestinal Stromal Tumors. Version 1.2023. Accessed April 28, 2023. Available at: <a href="https://www.nccn.org/professionals/physician\_gls/pdf/gist.pdf">https://www.nccn.org/professionals/physician\_gls/pdf/gist.pdf</a>.
- 4. Casali PG, Abecassis N, Aro HT, et al. Gastrointestinal stromal tumours: ESMO-EURACAN Clinical Practice Guidelines for diagnosis, treatment and follow-up. Ann Oncol. 2018;29(Suppl 4):iv68-iv78.
- Heinrich M, Jones RL, von Mehren M, et al. Clinical Response to Avapritinib by RECIST and Choi Criteria in ≥4th Line and PDGFRA Exon 18 Gastrointestinal Stromal Tumors (GIST). Presented at: Connective Tissue Oncology Society 2019 Annual Meeting. November 15, 2019; Tokyo, Japan.
- Jones RL, et al. Avapritinib in unresectable or metastatic PDGFRA D842V-mutant gastrointestinal stromal tumors: Long-term efficacy and safety data from the NAVIGATOR phase 1 trial. European Journal of Cancer. 145(2021); 132-142.
- Kang Y-K, George S, Jones RL, et al. Avapritinib versus regorafenib in locally advanced unresectable or metastatic GI stromal tumor: a randomized, open-label phase III study. J Clin Oncol. Published online August 3, 2021. doi:10.1200/JCO.21.00217
- 8. Blueprint Medicines receives complete response letter from FDA for avapritinib new drug application for the treatment of fourth-line gastrointestinal stromal tumor. News release. Blueprint Medicines. May 15, 2020. Accessed



<sup>\*</sup> The Moda Split Fill program is a physician-centric, patient engagement program intended to provide enhanced patient and physician support while accomplishing the goals of minimizing waste and avoiding incremental healthcare costs due to medication intolerance and unexpected change or termination of therapy regimen. Under the Split Fill program, the identified medications are programmed for fills of up to a 14 or 15-day supply for the duration of the first three months (86 or 90 days) of therapy. This program affords additional interactions with a specialty pharmacist, allowing more frequent assessments of side effects and barriers to adherence. Each fill is administered at half of the member cost-share, thereby reducing the economic burden if they must discontinue therapy mid-month.

- April 28, 2023. https://ir.blueprintmedicines.com/news-releases/news-release-details/blueprint-medicines-receives-complete-response-letter-fda
- 9. National Comprehensive Cancer Network. NCCN Guidelines: Systemic Mastocytosis. Version 2.2022. Accessed April 28, 2023. Available at: https://www.nccn.org/professionals/physician\_gls/pdf/mastocytosis.pdf.
- 10. Gotlib J. Advanced systemic mastocytosis: Management and prognosis. In: Post T, ed. UpToDate. UpToDate; 2022. Accessed April 24, 2023. www.uptodate.com
- 11. DeAngelo DJ, et al. PATHFINDER: Interim Analysis of Avapritinib in Patients with Advanced Systemic Mastocytosis (AdvSM). Presented at the American Association for Cancer Research Annual Meeting. May 2021.
- 12. Radia DH, et al. Avapritinib induces responses in patients with advanced systemic mastocytosis (AdvSM), regardless of prior midostaurin therapy. Poster Presentation at BSH 2021 Virtual ASM. April 2021.
- 13. Evans EK, Gardino AK, Kim JL, et al. A precision therapy against cancers driven by *KIT/PDGFRA* mutations. *Sci Transl Med*. 2017;9(414):eaao1690. doi:10.1126/scitranslmed.aao1690
- 14. Reiter A, Gotlib J, Álvarez-Twose I, et al. Efficacy of avapritinib versus best available therapy in the treatment of advanced systemic mastocytosis. *Leukemia*. 2022;36(8):2108-2120. doi:10.1038/s41375-022-01615-z
- 15. Reiter A, Gotlib J, Álvarez-Twose I, et al. P1014: OVERALL SURVIVAL IN PATIENTS WITH ADVANCED SYSTEMIC MASTOCYTOSIS RECEIVING AVAPRITINIB VERSUS MIDOSTAURIN OR CLADRIBINE. *Hemasphere*. 2022;6(Suppl ):904-905. Published 2022 Jun 23. doi:10.1097/01.HS9.0000846924.89785.04
- 16. Reiter A, Schwaab J, DeAngelo DJ, et al. Efficacy and safety of avapritinib in previously treated patients with advanced systemic mastocytosis. *Blood Adv.* 2022;6(21):5750-5762. doi:10.1182/bloodadvances.2022007539
- 17. DeAngelo DJ, Radia DH, George TI, et al. An updated analysis on safety and efficacy of avapritinib in patients with advanced systemic mastocytosis from the explorer clinical study: long-term efficacy and safety. *Blood*. 2022;140(Supplement 1):3932-3934.
- 18. Gotlib J, Schwaab J, Shomali W, et al. Proposed European Competence Network on Mastocytosis-American Initiative in Mast Cell Diseases (ECNM-AIM) Response Criteria in Advanced Systemic Mastocytosis. *J Allergy Clin Immunol Pract*. 2022;10(8):2025-2038.e1. doi:10.1016/j.jaip.2022.05.034
- 19. Hartmann K, Escribano L, Grattan C, et al. Cutaneous manifestations in patients with mastocytosis: consensus report of the european competence network on mastocytosis; the american academy of allergy, asthma & immunology; and the european academy of allergology and clinical immunology. Journal of Allergy and Clinical Immunology. 2016;137(1):35-45.
- 20. Weiler CR, Austen KF, Akin C, et al. Aaaai mast cell disorders committee work group report: mast cell activation syndrome (Mcas) diagnosis and management. Journal of Allergy and Clinical Immunology. 2019;144(4):883-896.
- 21. Pardanani A. Systemic mastocytosis in adults: 2021 Update on diagnosis, risk stratification and management. Am J Hematol. 2021;96(4):508-525. doi:10.1002/ajh.26118
- 22. Akin C. Indolent and smoldering systemic mastocytosis: Management and prognosis. In: Post T, ed. UpToDate. UpToDate; 2021. Accessed May 1, 2023. www.uptodate.com
- 23. Study to Evaluate Efficacy and Safety of Avapritinib (BLU-285), A Selective KIT Mutation-targeted Tyrosine Kinase Inhibitor, Versus Placebo in Patients With Indolent Systemic Mastocytosis (PIONEER).

  ClinicalTrials.gov identifier: NCT03731260. Updated September 20, 2022. Accessed May 1, 2023.
- 24. Study to Evaluate Efficacy and Safety of BLU-263 Versus Placebo in Patients With Indolent Systemic Mastocytosis (HARBOR). ClinicalTrials.gov identifier: NCT04910685. Updated April 6, 2023. Accessed May 1, 2023.
- 25. Akin C, Norregaard C, Roche M, Sullivan E, Siebenhaar F. Utility of a validated disease-specific measure to assess symptomology in patients with indolent systemic mastocytosis (ISM). Poster #220. Presented at the 2023 AAAAI Annual Meeting, February 24-27, 2023.
- Castells M, Gotlib J, Henneke OE, et al. Detailed data from registrational PIONEER study demonstrate broad impact of AYVAKIT in patients with ISM. Powerpoint Presentation. Presented at the 2023 AAAAI Annual Meeting, February 27, 2023. https://ir.blueprintmedicines.com/static-files/60f73c28-4394-48e5-952a-e75a8d558250
- 27. Expanded Access Program (EAP) for Avapritinib. ClinicalTrials.gov identifier: NCT04714086. Updated November 17, 2022. Accessed May 1, 2023.



#### **Related Policies**

Policies listed below may be related to the current policy. Related policies are identified based on similar indications, similar mechanisms of action, and/or if a drug in this policy is also referenced in the related policy.

Policy Name	Disease state	
regorafenib (Stivarga)	Gastrointestinal Stromal Tumors (GIST)	
dasatinib (Sprycel)	Gastrointestinal Stromal Tumors (GIST)	
ripretinib (Qinlock)	Gastrointestinal Stromal Tumors (GIST)	
sunitinib (Sutent)	Gastrointestinal stromal tumors (GIST)	
imatinih (Clasuss)	Gastrointestinal stromal tumors (GIST)	
imatinib (Gleevec)	Systemic mast cell disease (systemic mastocytosis)	
midostaurin (Rydapt)	Systemic mast cell disease (aggressive systemic mastocytosis, systemic mastocytosis with hematological neoplasm, mast cell leukemia)	
omalizumab (Xolair)	Systemic mastocytosis	

Action and Summary of Changes	Date
Added new indication of indolent systemic mastocytosis (ISM). Updated supporting evidence, E/I section,	05/2023
references for all indications. Added solid tumors and AML to E/I section. Added related policies section.	03/2023
Addition of new indication advanced systemic mastocytosis (AdvSM) and updated trial information for	10/2021
gastrointestinal stromal tumors (GIST)	
Policy created	05/2020



# axitinib (Inlyta®)



Policy Type: PA/SP Pharmacy Coverage Policy: UMP007

Split Fill Management\*

#### Description

Axitinib (Inlyta) is an orally administered tyrosine kinase inhibitor, including vascular endothelial growth factor receptors (VEGFR) that are responsible for tumor growth, angiogenesis, and disease progression.

### **Length of Authorization**

Initial: Three monthsRenewal: 12 months

#### **Quantity limits**

Product Name	Dosage Form	Indication	Quantity Limit
1 mg tablets	Advance renal cell carcinoma	240 tablets/30 days	
axitinib (Inlyta)	lyta) Advance renal cell carcinoma 5 mg tablets	120 tablets/30 days	

#### **Initial Evaluation**

- I. Axitinib (Inlyta) may be considered medically necessary when the following criteria below are met:
  - A. Axitinib (Inlyta) is prescribed by, or in consultation with, an oncologist or urologist; AND
  - B. A diagnosis of **Advanced Renal Cell Carcinoma (Relapsed or Stage IV)** when the following are met:
    - 1. Axitinib (Inlyta) will be used as monotherapy; AND
    - 2. Prior treatment with one of the following has been ineffective or not tolerated, unless ALL are contraindicated.
      - i. sunitinib (Sutent)
      - ii. temsirolimus (Torisel)
      - iii. bevacizumab (Avastin)
      - iv. pazopanib (Votrient)
      - v. sorafenib (Nexavar)
      - vi. everolimus (Afinitor); OR
    - 3. Axitinib (Inlyta) will be used in <u>combination</u> with pembrolizumab (Keytruda) as first-line therapy; **OR**
    - 4. Axitinib (Inlyta) will be used in <u>combination</u> with avelumab (Bavencio) as first-line therapy
- II. Axitinib (Inlyta) is considered <u>investigational</u> when used for all other conditions, including but <u>not limited to</u>:

A. Non-metastatic Stage I-III Renal Cell Carcinoma

#### **Renewal Evaluation**

- Tumor response is documented with stabilization of disease or decrease in size of tumor or tumor spread; AND
- II. The member has an absence of unacceptable toxicity from the medication

#### **Supporting Evidence**

- I. Axitinib (Inlyta) is indicated for advance renal cell carcinoma (RCC) after failure of one prior systemic therapy; or as first-line therapy when used in combination with pembrolizumab (Keytuda); or as first-line therapy when used in combination with avelumab (Bavencio).
- II. The FDA approval of axitinib (Inlyta) in the setting of advanced RCC after failure of one prior systemic therapy was based on the results of a phase 3 trial (AXIS). In the AXIS trial, the primary end point was progression free survival in the intention-to-treat population. The median PFS was 6·7 months with axitinib compared to 4·7 months with sorafenib (hazard ratio 0·665; 95% CI 0·544-0·812; one-sided p<0·0001).
  - Note: Sunitinib (Sutent) is considered the first systemic agent to use for adjuvant treatment for all stages of RCC after primary treatment (surgical).
- III. The FDA approval of pembrolizumab (Keytruda) in combination with axitinib (Inlyta) was based on the results of KEYNOTE-426, an open-label, phase 3 trial. In the KEYNOTE-426 trial, the primary end points were overall survival and progression-free survival in the intention-to-treat population. Statistical significance as achieved after a median follow-up of 12.8 months, the estimated percentage of untreated advanced RCC patients who were alive at 12 months was 89.9% in the pembrolizumab-axitinib group compared to 78.3% in the sunitinib group.
  - Note: Sunitinib (Sutent) is considered the first systemic agent to use for adjuvant treatment for all stages of RCC after primary treatment (surgical).
- IV. The FDA approval of avelumab (Bavencio) in combination with axitinib (Inlyta) was based on positive results from the Phase III JAVELIN Renal 101 study, involving previously untreated advanced RCC patients. In the JAVELIN Renal 101 study, the median progression-free survival was 13.8 months with avelumab plus axitinib, as compared with 7.2 months with sunitinib.
  - Note: Sunitinib (Sutent) is considered the first systemic agent to use for adjuvant treatment for all stages of RCC after primary treatment (surgical).

#### **Investigational or Not Medically Necessary Uses**

- I. Non-metastatic Stage I-III Renal Cell Carcinoma
  - A. Axitinib (Inlyta) has not been studied in non-metastatic, non-advanced (stage I-III) renal cell carcinoma.

<sup>\*</sup> The Moda Split Fill program is a physician-centric, patient engagement program intended to provide enhanced patient and physician support while accomplishing the goals of minimizing waste and avoiding incremental healthcare costs due to medication intolerance and unexpected change or termination of therapy regimen. Under the Split Fill program, the identified medications are programmed for fills of up to a 14 or 15-day supply for the duration of the first three months (86 or 90 days) of therapy. This program affords additional interactions with a specialty pharmacist, allowing more frequent assessments of side



effects and barriers to adherence. Each fill is administered at half of the member cost-share, thereby reducing the economic burden if they must discontinue therapy mid-month.

#### References

- 1. Inlyta [Prescribing Information]. New York, NY: Pfizer, Inc. August 2018.
- 2. Keytruda [Prescribing Information]. White House Station, NJ: MERCK & CO, Inc. April 2019.
- 3. Bavencio [Prescribing Information]. Rockland, MA: EMD Serono, Inc. May 2019.
- 4. Rini BI, Escudier B, Tomczak P, et al. Comparative effectiveness of axitinib versus sorafenib in advanced renal cell carcinoma (AXIS): a randomised phase 3 trial. Lancet. 2011 Dec 3;378(9807):1931-9. Doi: 10.1016/S0140-6736(11)61613-9.
- 5. Motzer R, Penkov K, Haanen J, et al. Avelumab plus Axitinib versus Sunitinib for Advanced Renal-Cell Carcinoma. N Engl J Med. 2019 Mar 380:1103-1115. Doi:10.1056/NEMJMoa1816047.
- 6. Rini B.I, Plimack E.R, Stus V., et al. Pembrolizumab plus Axitinib versus Sunitinib for Advanced Renal-Cell Carcinoma. N Engl J Med. 2019 Feb 380:1116-1127. Doi:10.1056/NEMJMoa1816714.

Action and Summary of Changes	Date
Transitioned criteria to policy. In this transition, the following updates were made: added new indication for advance renal cell carcinoma to use axitinib (Inlyta) in combination with pembrolizumab (Keytruda) or avelumab (Bavencion) as first-line therapy.	06/2019
	03/2016;
Previous Updates	04/2016;
	06/2019;
Policy Update	07/2012



# azacitidine (Onureg®)



Policy Type: PA/SP Pharmacy Coverage Policy: UMP2018

#### **Description**

Azacitidine (Onureg) is an orally administered hypomethylating agent (HMA).

#### **Length of Authorization**

Initial: Six monthsRenewal: 12 months

#### **Quantity Limits**

Product Name	Indication	Dosage Form	Quantity Limit
	Acute Myeloid Leukemia (AML),	200 mg tablet	
azacitidine (Onureg)	maintenance treatment after first complete remission	300 mg tablet	14 tablets/28 days

#### **Initial Evaluation**

- I. Azacitidine (Onureg) may be considered medically necessary when the following criteria are met:
  - A. Member is 18 years of age or older; AND
  - B. Medication is prescribed by, or in consultation with, an oncologist or hematologist; AND
  - C. Medication will be used as monotherapy; AND
  - D. A diagnosis of acute myeloid leukemia (AML) when the following are met:
    - 1. Provider attestation the member has intermediate or poor-risk disease; AND
    - 2. Member has achieved <u>first</u> complete remission (CR) after induction chemotherapy (e.g. cytarabine, idarubicin, daunorubicin, mitoxantrone); **AND**
    - 3. Member received at least one cycle of consolidation chemotherapy; **OR** 
      - i. Provider attests that the member is not able to receive any or all of the recommended consolidation therapy; **AND**
    - 4. Provider attests that the member is ineligible for allogenic hematopoietic stem cell transplant (HSCT); **AND**
  - E. Treatment with IV or subcutaneous (SC) azacitidine (Vidaza) <u>or</u> IV decitabine (Dacogen) has been ineffective, contraindicated, or not tolerated
- II. Azacitidine (Onureg) is considered <u>Not Medically Necessary</u> when used for:
  - A. Treatment of Myelodysplastic syndrome (MDS)
- III. Azacitidine (Onureg) is considered <u>investigational</u> when used for all other conditions, including but not limited to:
  - A. Acute myeloid leukemia- newly diagnosed (Induction chemotherapy)



- B. Acute myeloid leukemia maintenance following allogenic HSCT
- C. Acute myeloid leukemia relapsed after first remission
- D. In combination with other oncolytic agents

#### **Renewal Evaluation**

- I. Member has received a previous prior authorization approval for this agent through this health plan; **AND**
- II. Member is not continuing therapy based off being established on therapy through samples, manufacturer coupons, or otherwise. Initial policy criteria must be met for the member to qualify for renewal evaluation through this health plan; **AND**
- III. Disease response to treatment defined by stabilization or improvement of disease (e.g. maintenance of remission; lack of disease relapse or progression)

#### **Supporting Evidence**

- I. Azacitidine (Onureg) is an orally administered HMA FDA-approved for the treatment of AML in patients aged 18 years and older. It is indicated for patients who have achieved first CR after induction chemotherapy and/or consolidation therapy.
- II. Many treatment options exist for AML. Initial and further line therapies in this setting are contingent upon patient specific characteristics, disease-risk, and cytogenetic stratification. Given the complexities surrounding diagnosis and treatment choices, azacitidine (Onureg) must be prescribed by or in consultation with an oncologist or hematologist.
- III. Currently, AML treatment is stratified by patient age, cytogenetic and molecular risk status, actionable mutations, AML disease characteristics and classification, and the patient's ability to tolerate intensive therapy based on comorbidities and performance status. Patients with AML are encouraged to enroll in clinical trials during any phase of treatment. Initial induction therapy for AML usually involves use of antimetabolite (e.g. cytarabine) in combination with anthracycline analogs (e.g. daunorubicin), also known as 7+3 regimen. Although majority of patients achieve CR, or complete remission with incomplete blood count recovery (CRi), post induction therapy, consolidation chemotherapy is recommended in order to prolong remission.
- IV. Historically, induction therapy utilizing an intensive chemotherapy regimen (e.g., cytarabine and an anthracycline) has been the standard of care in AML patients with a good performance status who can tolerate aggressive initial treatment. Post-remission therapy, which includes consolidation, allogeneic HSCT, maintenance, and/or continued treatment, is tailored based on the patient's overall risk of AML relapse. Relapse rates for AML can be as high as 80% depending on patient age, cytogenetic and molecular abnormalities, and other factors. Intensive curative therapy (e.g., allogeneic HSCT) may not be a feasible option for many older patients due to comorbidities, poor performance status, and a high risk of transplant-related mortality. Additionally, some patients experience a deterioration in their condition between the start of induction and achievement of CR, others refuse HSCT, and disadvantaged populations with high levels of poverty and living in rural geographic counties have inferior access to HSCT, such that only a minority (8%) of treated patients with AML receive an allogeneic HSCT. In such cases, additional interventions to decrease the likelihood of relapse and improve survival are practical. Consolidation with successive cycles of AML-directed therapy may be recommended for patients

- with relatively low risk of AML relapse, while allogeneic HSCT may be offered to eligible patients with intermediate and high risk of relapse. Azacitidine (Onureg) is indicated for continued treatment for adult patients, who had CR or CRi post induction chemotherapy, with or without consolidation, and who are unable to complete intensive curative therapy. NCCN guidelines for AML has included azacitidine (Onureg) as a maintenance therapy agent. However, consolidation chemotherapy is still a preferred option for patients with favorable risk cytogenetics and those who do not have comorbidities precluding use of intensive consolidation chemotherapy.
- V. The use of azacitidine (Onureg) has not been studied in combination with other treatment regimens for AML, such as venetoclax (Venclexta) and midostaurin (Rydapt). Due to lack of safety and efficacy data with a combination regimen, these agents should not be used together. Additionally, there is no data to support efficacy of azacitidine (Onureg) in place of HSCT, which remains the curative therapeutic alternative for majority of patients.
- VI. The efficacy and safety of azacitidine (Onureg) was evaluated in a Phase 3, double-blind, randomized, placebo-controlled trial (N= 472). Patient were randomized to receive an oral 300 mg dose of treatment or matching placebo for 14 days. Overall survival (OS) was the primary endpoint and relapse-free survival (RFS) was a key secondary outcome. Median treatment duration was 12 cycles. Patients included had intermediate or poor cytogenetic risk AML, who were not candidates for HSCT and had CR or CRi post induction and/or consolidation therapy. Patients with prior history of HMA were excluded. Overall survival for azacitidine (Onureg) treatment arm was 24.7 months (95% CI; 18.7, 30.5) as compared to that of 14.8 months (95% CI; 11.7, 17.6) for placebo the arm [hazard ratio 0.69 (95% CI; 0.55, 0.86; p= 0.0009]. Additionally, median RFS was 10.2 months vs 4.8 months for treatment vs placebo [HR 0.65 (95% CI; 0.52, 0.81; p= 0.0001)].
- VII. During the clinical trial, dose escalation to a 21-day regimen of azacitidine (Onureg) was allowed for patients showing 5% to 15% bone marrow (BM) blasts during treatment phase. However, increased drug exposure did not lead to additional survival benefits. Currently, there is insufficient data to support a 21 day treatment cycle with azacitidine (Onureg).
- VIII. The most common adverse events (AE) reported for azacitidine (Onureg) during clinical trial were nausea, vomiting, and diarrhea. Additionally, grade 3 to 4 hematological AEs such as neutropenia, thrombocytopenia, and febrile neutropenia were reported. Azacitidine (Onureg) treatment led to 13% treatment discontinuation, 43% dose interruption due to AEs, and 16% dose reduction rates.
- IX. The NCCN guideline for the treatment of AML was updated in June 2022, which upgraded the recommendation to use oral azacitidine (Onureg) as a maintenance treatment for AML to a Category 1 recommendation. This recommendation is limited to patients, who are ≥ 55 years of age, have intermediate to poor cytogenetic risk, and have undergone a consolidation therapy, or are unable to receive any consolidation regimens. This criteria is consistent with the clinical trial design for azacitidine (Onureg) wherein majority of trial participants were ≥ 55 years of age. It is important to note that the efficacy and safety of azacitidine (Onureg) have not been compared with IV or subcutaneous azacitidine (Vidaza) via a head-to-head clinical trial and the current clinical data does not establish the superiority of oral azacitidine (Onureg) over IV or SC azacitidine (Vidaza). Additionally, IV and SC azacitidine formulations remain a guideline recommended alternative for patients ≥ 55 years (Category 2A recommendation). IV azacitidine is not contraindicated in patients ≥ 55 years, nor a dose adjustment is recommended based on age. Although not FDA approved, IV and SC formulations of azacitidine (Vidaza) have been

- utilized as maintenance therapy of AML and are expected to remain mainstay treatment alternatives. For members < 55 years of age, who are medically fit, and are not candidates for HSCT, surveillance may be considered over maintenance therapy. Although NCCN guideline recommend use of oral azacitidine (Onureg) as a maintenance treatment in this population, the NCCN panel notes that the data surrounding the efficacy of azacitidine (Onureg) in this setting is limited to the older population (≥ 55 years of age). Additionally, as of June 2022, use of decitabine (Dacogen) as a maintenance therapy, has been updated to a Category 2B recommendation.
- X. The majority of the safety and efficacy data for use of hypomethylating agents in the maintenance treatment of AML are rooted in the trials for the IV and SC therapies. Approval of azacitidine (Onureg) was based on the reported survival outcomes data of this oral formulation. However, there is no evidence to suggest superiority of oral azacitidine (Onureg) over IV/SC azacitidine (Vidaza) and/or IV decitabine (Dacogen). Weighing the safety, efficacy, cost, and clinical experience, IV/ SC therapies are considered standard and appropriate high-value treatment options in this space and are preferred over azacitidine (Onureg).

#### **Investigational or Not Medically Necessary Uses**

- I. Efficacy and safety of azacitidine (Onureg) for treatment of MDS was studied in a Phase 3 trial wherein 300 mg of azacitidine (Onureg) or a matching placebo were administered once daily for 21 days per 28-day cycle in patients with RBC transfusion-dependent anemia and thrombocytopenia due to IPSS lower-risk MDS (AZA-MDS-003). Although azacitidine (Onureg) treatment showed higher percentage of patients reporting RBC transfusion independence versus placebo, the study was halted due to safety concerns related to an excess of early mortality due to hematological toxicities in the treatment arm.
- II. Azacitidine (Onureg) is currently being studied in multiple clinical trials in the settings of MDS maintenance post HSCT, for maintenance therapy after HSCT in patients with AML, and for induction chemotherapy for newly diagnosed AML. However, there are no published results for these trials indicating efficacy and safety of azacitidine (Onureg) in these conditions.

#### References

- 1. Azacitidine (Onureg) prescribing information. Summit, NJ: Celgene Corporation; September 2020.
- 2. Estey, E H. Acute myeloid leukemia: 2019 update on risk-stratification and management. *Am J Hematol*. 2018;93(10):1267-1291.
- 3. Narayanan D, Weinberg OK. How I investigate acute myeloid leukemia. Int J Lab Hematol. 2020; 42:3-15.
- 4. Siegel RL, Miller KD, Jemal A. Cancer statistics, 2020. CA Cancer J Clin. 2020; 70:7-30.
- 5. Garcia-Manero G, Savona MR, Gore SD, et al. CC-486 (oral azacitidine) in patients with hematological malignancies who had received prior treatment with injectable hypomethylating agents (HMAs): Results from phase 1/2 CC-486 studies. *Blood* (ASH Annual Meeting Abstracts) 2016b;128: Abstract 905.

#### **Related Policies**

Currently there are no related policies.



Action and Summary of Changes	Date
NCCN updated recommendation (Category 1) reviewed; PA policy unchanged; updated formatting and supporting evidence	11/2022
Policy created	02/2021



# aztreonam (CAYSTON™) UMP POLICY



## Policy Type: PA/SP

# Pharmacy Coverage Policy: UMP008

#### **Description**

Aztreonam (Cayston) inhibits bacterial cell wall synthesis by binding to one or more penicillin-binding proteins (PBPs). Bacteria eventually lyse due to ongoing activity of cell wall autolytic enzymes while cell wall assembly is arrested.

#### **Length of Authorization**

Initial: Six months

• Renewal: Twelve months

#### **Quantity limits**

Product Name	Dosage Form	Indication	Quantity Limit
aztreonam (Cayston)	75 mg/vial inhalation powder	Cystic Fibrosis (CF)	6,300 mg (84 vials)/28 days*

<sup>\*</sup> total of 7 fills in one year

#### **Initial Evaluation**

- I. Aztreonam (Cayston) may be considered medically necessary when the following criteria are met:
  - A. Prescribed by, or in consultation with, a pulmonologist; AND
  - B. Member is 7 years of age or older; AND
  - C. A diagnosis of cystic fibrosis with Pseudomonas aeruginosa when the following are met:
    - 1. Member has FEV<sub>1</sub> of 25% to 75% predicted; AND
    - 2. Member is not colonized with Burkholderia cepacia

#### **Renewal Evaluation**

- I. Member has received a previous prior authorization approval for this agent through this health plan; **AND**
- II. Member is not continuing therapy based off being established on therapy through samples, manufacturer coupons, or otherwise. Initial policy criteria must be met for the member to qualify for renewal evaluation through this health plan; AND
- III. Member has exhibited improvement or stability of disease symptoms (e.g., reduction of cough/wheezing, reduction in sputum production, improvement in FEV<sub>1</sub>, decrease in pulmonary exacerbations)

#### **Supporting Evidence**

I. Aztreonam (Cayston) was studied in a randomized, double-blind, placebo-controlled, multicenter trial that enrolled 164 patients who were seven years of age or older with cystic fibrosis (CF) and pseudomonas aeruginosa (P. aeruginosa) colonization for a period of 28 days.



- The treatment difference at Day 28 between the patients in the aztreonam (Cayston) arm and placebo arm were 10% (95% CI: 6%, 14%), the  $FEV_1$  was statistically significant favoring the aztreonam (Cayston) arm.
- II. Safety and effectiveness have not been established in a clinical trial in patients with FEV1 less than 25% or greater than 75% predicted, or patients colonized with Burkholderia cepacian.

#### References

1. Cayston [Prescribing Information]. Foster City, CA: Gilead Sciences, Inc. September 2012.

Action and Summary of Changes	Date
Criteria added: Member is not colonized with Burkholderia cepacia	06/2020
Criteria update: The FEV <sub>1</sub> requirements were added to initial criteria as that was part of the inclusion criteria. Additionally, renewal criteria and supporting evidence sections were added.	10/2019
Criteria update: quantity limit has been updated to reflect the clinical use of Cayston.	2/2019
Created and effective	07/2011



# belimumab (Benlysta®)



## Policy Type: PA/SP

# Pharmacy Coverage Policy: UMP112

#### Description

Belimumab (Benlysta) is a subcutaneously administered human IgG1 lambda monoclonal antibody that inhibits the binding of soluble human B lymphocyte stimulator protein (BLyS) to its receptors on the B cells.

#### **Length of Authorization**

Initial: Six monthsRenewal: 12 months

#### **Quantity limits**

Product Name	Indication	Dosage Form	Quantity Limit
halimumah	Systemic Lupus	200 mg/mL syringe	*4 syringes/28 days
belimumab (Benlysta)	Erythematosus (SLE);	200 mg/mL autoinjector	*4 autoinjectors/28 days
	Lupus Nephritis (LN)	, <b>,</b>	, ,

<sup>\*</sup>Does not include loading dose required for LN

#### **Initial Evaluation**

- Belimumab (Benlysta) may be considered medically necessary when the following criteria below are met:
  - A. Member is five years of age or older; AND
  - B. Medication is prescribed by, or in consultation with, a rheumatologist or nephrologist; AND
  - C. <u>Not</u> used in combination with other biologic(s)[e.g., rituximab (Rituxan), abatacept (Orencia), voclosporin (Lupkynis)]; **AND**
  - D. A confirmed positive autoantibody test [antinuclear (ANA) and/or anti-double-stranded DNA (anti-ds-DNA)]; **AND**
  - E. A diagnosis of one of the following:
    - 1. Systemic Lupus Erythematosus (SLE); AND
      - i. A SLE Disease Activity Index (SELENA-SLEDAI) score of ≥ 8 supported by documentation in chart notes; AND
      - ii. Documentation of baseline Physician's Global Assessment (PGA) score; AND
      - iii. Treatment with <u>one</u> standard therapy agent from each category below, has been ineffective, contraindicated, or **ALL** are not tolerated:
        - a. Antimalarials (e.g., chloroquine, hydroxychloroquine)
        - b. NSAIDs (e.g., ibuprofen, naproxen)
        - **c.** Immunosuppressive (e.g., azathioprine, mycophenolate mofetil, methotrexate); **OR**
    - 2. Lupus Nephritis (LN); AND
      - i. Biopsy indicating class III (focal), IV (diffuse) or V (membranous) LN; AND
      - ii. Biopsy shows active lesions or active AND chronic lesions; AND



- iii. Provider attestation indicating medication will be given in combination with mycophenolate for induction and maintenance OR cyclophosphamide for induction followed by azathioprine for maintenance; **AND**
- F. Provider attestation indicating member will continue to receive standard therapy (e.g., antimalarials, NSAIDs, immunosuppressives, corticosteroids), unless all are contraindicated or not tolerated
- II. Belimumab (Benlysta) is considered <u>investigational</u> when used for all other conditions, including but not limited to:
  - A. Severe active central nervous system lupus

#### **Renewal Evaluation**

- I. Member has received a previous prior authorization approval for this agent through this health plan or has been established on therapy from a previous health plan; **AND**
- II. Member is not continuing therapy based off being established on therapy through samples, manufacturer coupons, or otherwise. If they have, initial policy criteria must be met for the member to qualify for renewal evaluation through this health plan; **AND**
- III. A diagnosis of Systemic Lupus Erythematosus (SLE); AND
  - A. Member has exhibited improvement or stability of disease symptoms (e.g., reduction in SELENA-SLEDAI score or PGA score); **OR**
- IV. A diagnosis of Lupus Nephritis (LN); AND
  - A. Member has exhibited improvement or stability of disease symptoms (e.g., reduction in proteinuria, improved/stable serum creatinine, reduction in urinary sediment); **AND**
- V. **Not** used in combination with other biologic(s); **AND**
- VI. Member will continue to receive standard therapy (e.g., antimalarials, NSAIDs, immunosuppressives, corticosteroids), unless all are contraindicated or not tolerated.

## **Supporting Evidence**

- I. The safety and efficacy of belimumab (Benlysta) in the pediatric SLE population was studied via the intravenous formulation in an international, randomized, double blind, placebo-controlled, 52-week, trial involving 93 pediatric patients as young as five years of age. The primary efficacy endpoint was the SLE Responder Index (SRI-4) at Week 52; of the 53 randomized participants to the belimumab (Benlysta) arm, the SRI-4 was 53% while the placebo arm was 44% with an odds ratio of 1.49 and 95% CI (0.64, 3.46).
- II. FDA approval of belimumab (Benlysta) in pediatric patients with lupus nephritis was based on the extrapolation of efficacy from the intravenous (IV) study in adults with active lupus nephritis, and supported by pharmacokinetic data from IV studies in adults with active lupus nephritis and from pediatric patients with SLE. The estimated Benlysta exposures for pediatric patients were comparable to adults with active lupus nephritis.
- III. Belimumab (Benlysta) was shown to be ineffective in seronegative patients, and is therefore only indicated in patients with active SLE who are autoantibody positive (seropositive). Clinical trials in the setting of LN also included patients who are autoantibody positive.



IV. Per label, the use of belimumab (Benlysta) in combination with other biologics has not been studied and is not recommended.

#### Systemic Lupus Erythematosus (SLE)

- V. The safety and efficacy of belimumab (Benlysta) administered subcutaneously were evaluated in a randomized, double-blind, placebo-controlled trial involving 836 patients with SLE. Patients with severe active lupus nephritis and severe active CNS lupus were excluded. The primary efficacy endpoint was the SRI-4 at Week 52; in the belimumab (Benlysta) arm SRI-4 was 61% compared to placebo 48% with an odds ratio of 1.7 and 95% CI (1.3, 2.3).
  - A. As reported in the trial baseline concomitant medications included corticosteroids (86%), antimalarials (69%), and immunosuppressives (46%, including azathioprine, methotrexate, and mycophenolate). Most patients (approximately 80%) were receiving 2 or more classes of SLE medications.

#### **Lupus Nephritis (LN)**

- VI. LN is a kidney disease that develops in about 40% of patients with SLE with approximately 10% of patients with LN developing end stage renal disease (ESRD). Kidney failure, dialysis, and kidney transplants are all common in this patient population. Patients with SLE with any sign of kidney involvement (glomerular hematuria and/or cellular casts, proteinuria >0.5 g/24 hours (or spot urine protein-to-creatine ratio (UPCR) >500 mg/g), unexplained decrease in glomerular filtration rate (GFR)) are candidates for kidney biopsy to confirm diagnosis/class of LN, which then guides treatment.
  - <u>Class I (minimal mesangial) and Class II (mesangial proliferative):</u> Usually does not need
    specific immunosuppressive therapy but may be prone to histological transformation to
    more aggressive disease on repeat biopsy.
  - <u>Class III (focal) and Class IV (diffuse):</u> active, chronic classifications at high risk of developing ESRD, thus are targeted populations for immunosuppressive therapies.
  - <u>Class V (membranous)</u>: presents similar to nephrotic syndrome with subendothelial deposits. Patients with Class III or IV disease may have these deposits and can be classified as Class III or IV in combination with Class V, can also present as pure Class V.
     Immunosuppressive therapy is indicated.
  - <u>Class VI (advanced sclerosing)</u>: patients with sclerosing lesions; generally do not respond to immunosuppressive therapy; treatment requires dialysis and/or kidney transplant.
- VII. European Renal Association—European Dialysis and Transplant Association (EULAR/ERA—EDTA) 2019 and 2012 American College of Rheumatology guidelines on LN recommend immunosuppressive therapy for LN starting with an induction phase to achieve a renal response, which is recommended for the first six months of treatment, followed by maintenance therapy. Initial (induction) treatment is recommended with mycophenolate mofetil (MMF) or low-dose intravenous cyclophosphamide, both combined with glucocorticoids (pulses of IV methylprednisolone, then oral prednisone). Subsequent long-term maintenance treatment with MMF or azathioprine should follow, with no, or low-dose (<7.5 mg/day) glucocorticoids. If a patient fails to respond to the first six months of induction therapy, guidelines suggest switching the immunosuppressive agent in combination with glucocorticoid pulse.
- VIII. The safety and efficacy of belimumab (Benlysta) in the setting of LN was evaluated in a randomized, double-blind, placebo-controlled trial involving 448 patients with Class III-V LN. Patients with severe active CNS lupus were excluded. The primary efficacy endpoint was renal



response (complete or no response) at week 104. Renal response was defined as urinary protein to creatinine ratio of <0.7, eGFR no worse than 20% below the pre-flare value or ≥60 ml per minute per 1.73 m2, and no rescue therapy. In the belimumab (Benlysta) arm renal response was 43% compared to placebo 32.3% with an odds ratio of 1.6 and 95% CI (1.0, 2.3), P= 0.0311.

All patients included in the trial were on background therapy with mycophenolate
mofetil or cyclophosphamide—azathioprine. Patients were 18 years of age and older
with antibody positive SLE, ratio of urinary protein to creatinine > 1 or more, biopsy
proven LN class III (focal lupus nephritis) or IV (diffuse lupus nephritis) with, or
without, coexisting class V (membranous lupus nephritis), or pure class V lupus
nephritis within last 6 months. All patients also had biopsy specimens showing
active lesions or active and chronic lesions.

### **Investigational or Not Medically Necessary Uses**

- I. Severe active central nervous system lupus
  - A. Per label, the use of belimumab (Benlysta) in the setting of severe active central nervous system lupus has not been evaluated, and efficacy has not been established; therefore, use is not recommended by the manufacturer in this setting.

#### References

- 1. Benlysta [Prescribing Information]. Philadelphia, PA: GlaxoSmithKline. July 2022.
- 2. Hahn BH, McMahon MA, Wilkinson A, et al. American College of Rheumatology guidelines for screening, treatment, and management of lupus nephritis. Arthritis Care Res (Hoboken). 2012;64(6):797-808.
- 3. Fanouriakis A, Kostopoulou M, Alunno A, et al. 2019 Update of the EULAR Recommendation for The Management of Systemic Lupus Erethmatosus. Annals of the Rheumatic Diseases 2019;78:736-745. Available at: https://ard.bmj.com/content/78/6/736
- Lam NC, Ghetu MV, and Bieniek M. Systemic Lupus Erythematosus: Primary Care Approach to Diagnosis and Management. Am Fam Physician. 2016 Aug 15;94(4):284-294. Available at: https://www.aafp.org/afp/2016/0815/p284.html
- 5. Furie R, Rovin BH, Houssiau F, et al. Two-year, randomized, controlled trial of belimumab in lupus nephritis. N Engl J Med. 2020;383(12):1117-1128.
- 6. Belimumab and Voclosporin for Lupus Nephritis: Effectiveness and Value. Draft Evidence Report. Institute for Clinical and Economic Review (ICER). January 2021. Available at: <a href="https://icer.org/wp-content/uploads/2020/11/ICER">https://icer.org/wp-content/uploads/2020/11/ICER</a> Lupus-Nephritis Draft-Evidence-Report 012221.pdf
- 7. Fanouriakis A, Kostopoulou M, Cheema K, et al. 2019 update of the joint european league against rheumatism and european renal association-european dialysis and transplant association (Eular/era-edta) recommendations for the management of lupus nephritis. Ann Rheum Dis. 2020;79(6):713-723.

Action and Summary of Changes	Date
Expanded age requirement to five years and older.	10/2022
Added voclosporin (Lupkynis) in examples of biologics that cannot be used in combination with Benlysta	08/2021
Addition of new indication of lupus nephritis and further specified specialist to include nephrologist.  Removal of criteria excluding concomitant use of cyclophosphamide	02/2021
Criteria transitioned into policy with the following updates made: addition of supporting evidence and investigational section, removal of active infection question, removal of vaccine question, updated renewal question relating to symptom improvement into one question, and removing specific symptom improvement parameters to be consistent with the market.	11/2019
Previous review	11/2017
Criteria created	09/2017



# belumosudil (Rezurock™)

## **COMMERCIAL POLICY**



Policy Type: PA/SP Pharmacy Coverage Policy: UMP239

#### **Description**

Belumosudil (Rezurock) is an orally administered Rho-associated kinase inhibitor.

#### **Length of Authorization**

Initial: Six monthsRenewal: 12 months

#### **Quantity Limits**

Product Name	Dosage Form	Indication	Quantity Limit
belumosudil (Rezurock)	200 mg tablets	Chronic graft-versus-host disease after failure of at least two prior lines of therapy	30 tablets/30 days*

<sup>\*</sup>Quantity exceptions are not allowed.

### **Initial Evaluation**

- I. Belumosudil (Rezurock) may be considered medically necessary when the following criteria are met:
  - A. Medication is prescribed by, or in consultation with, an oncologist, hematologist, dermatologist, or immunologist; **AND**
  - B. A diagnosis of chronic graft-versus-host disease (cGVHD) when the following are met:
    - Documentation of moderate-to-severe disease (e.g., Grade 2-4, or Grade B-D);
       AND
    - 2. Member is 12 years of age or older; AND
    - 3. The medication will not be used in combination with ibrutinib (Imbruvica) or ruxolitinib (Jakafi); **AND**
    - 4. Member has had in inadequate response to two prior lines of systemic therapy for the treatment of cGVHD (e.g., corticosteroids, calcineurin inhibitors [tacrolimus, cyclosporin], mycophenolate, mTOR inhibitors [sirolimus], ibrutininb [Imbruvica], ruxolitinib [Jakafi]); AND
    - 5. Proton pump inhibitor therapy (e.g., omeprazole, pantoprazole, lansoprazole, esomeprazole) will not be used in combination with belumosudil (Rezurock).
- II. Belumosudil (Rezurock) is considered <u>not medically necessary</u> when criteria above are not met and/or when used:
  - A. In combination with proton pump inhibitors
  - B. At doses greater that 200 mg daily



- III. Belumosudil (Rezurock) is considered <u>investigational</u> when used for all other conditions, including but not limited to:
  - A. Systemic sclerosis
  - B. Plaque psoriasis
  - C. Acute graft-versus-host disease
  - D. Graft-versus-host disease in combination with ibrutinib (Imbruvica) or ruxolitinib (Jakafi)

#### **Renewal Evaluation**

- I. Member has received a previous prior authorization approval for this agent through this health plan or has been established on therapy from a previous health plan; **AND**
- II. Member is not continuing therapy based off being established on therapy through samples, manufacturer coupons, or otherwise. If they have, initial policy criteria must be met for the member to qualify for renewal evaluation through this health plan; **AND**
- III. Provider attestation of positive treatment response (e.g., stability or reduction in symptoms associated with GVHD: gastrointestinal, ophthalmic, cutaneous, pulmonary); **AND**
- IV. Not used in combination with ibrutinib (Imbruvica) or ruxolitinib (Jakafi); AND
- V. Proton pump inhibitor therapy (e.g., omeprazole, pantoprazole, lansoprazole, esomeprazole) will not be used in combination with belumosudil (Rezurock).

#### **Supporting Evidence**

- I. Graft-versus-host disease is a complication of allogenic hematopoietic stem cell transplant. Treatment is dependent on severity and location of disease. The GVHD Grade depends on severity and location, and ranges from I-IV. Grade I is reflective of skin involvement, Grade IV is severe disease with severe skin involvement (e.g., blistering) and internal organ involvement, and Grade II-IV correlate with moderate-to-severe disease. The International Bone Marrow Transplant Registry Severity Index uses Grade A-D, which align with grading I-IV.
- II. For Grade I or A, or mild disease, topical therapy is indicated. For Grade II or B or greater, or moderate-to-severe disease, systemic therapy is warranted. Chronic GVHD (cGVHD) is characterized by that in which symptoms arise more than 100 days after transplant. Glucocorticoids are the mainstay therapy; however, for those with glucocorticoid resistant disease, participation in clinical trials is recommended, or use of tacrolimus, cyclosporine, extracorporeal photopheresis, mycophenolate, rituximab, etanercept (Enbrel), everolimus, sirolimus and others may be considered as second-line therapy. There is lack of consensus on standard second-line therapy given limited or lack of sufficient safety and efficacy data from clinical trials to support use; however, given the poor data available to support any therapy for the treatment of cGVHD, and the established safety profiles of other therapies in this space utilization of belumosudil (Rezurock) is limited to those that have tried and failed at least two other lines of systemic therapy. This follows the FDA-labeled diagnosis.
- III. Other therapies used for the treatment of cGVHD include ibrutinib (Imbruvica) and ruxolitinib (Jakafi) which are indicated in the second-line setting or beyond; however, are often used as later line therapy given safety concerns, cost, and recent approval for this condition. As of

- August 2021, guidelines did not specifically recommend any of these therapies over another in the second-line setting or beyond. Given lack of standard of care therapy, safety concerns with drug therapy, and specialized monitoring required for treatment, prescribing by, or in consultation with, a specialist is required.
- IV. Use of belumosudil (Rezurock) in combination with other specialty therapies such as ibrutinib (Imbruvica) or ruxolitinib (Jakafi) has not been evaluated for safety and efficacy. Given the safety risks of ibrutinib (Imbruvica) and ruxolitinib (Jakafi), the largely unknown safety profile of belumosudil (Rezurock), as well as lack of data that combination use would provide additional benefit, use of belumosudil (Rezurock) is not allowed at this time. In clinical trials, belumosudil (Rezurock) was evaluated in combination with corticosteroids and calcineurin inhibitors (e.g., tacrolimus); thus, if adjunctive therapy is warranted, these therapies are recommended in combination given availability of safety data with combination use.
- V. Belumosudil (Rezurock) was evaluated in two Phase 2 clinical trials, both uncontrolled and openlabel. Patients were ≥ 12 years of age, with persistent cGVHD, at least moderate disease, receiving corticosteroids (CS) or CS + calcineurin inhibitor (CI). Patients failed multiple lines of therapy; thus, a standardized control was not available. Primary outcome: objective response rate (ORR). Secondary outcomes: duration of response (DoR), proportion achieving a clinically significant improvement in Lee Symptom Score (LSS), proportion with a reduction in CS doses, mean change in CS dose, proportion of patients discontinuing CS, failure-free survival (FFS).
  - <u>Phase 2a</u>: 54 patients, three treatment arms of various doses, a median of four organs involved, and median of two prior lines of therapy (up to three).
  - <u>Phase 2b</u>: 132 patients, two treatment arms, a median of four organs involved, median of three prior lines of therapy (up to five). Notable past therapies: 34% had ibrutinib (Imbruvica) therapy, 29% had ruxolitinib (Jakafi).
- VI. The Phase 2b trial had two treatment arms: 200 mg once daily and 200 mg twice daily. Given similar safety and efficacy, the FDA evaluated data from the 200 mg once daily treatment arm to support approval; however, efficacy across treatment arms were similar. Additionally, the FDA utilized data out to cycle 7 (of 28-day cycles) as a reasonable timeframe to evaluate medication efficacy. The ORR was 75% in one trial and 50% in the other, and the median DoR was 1.9 months, 70% of patients experienced clinical improvement in LSS, the proportion of patients able to reduce the dose of CS was 65%, 20% of patients were able to discontinue CS, and FFS was 75% at six months and 56% at one year.
- VII. Use of belumosudil (Rezurock) has not been evaluated in patients less than 12 years of age, and safety implications associated with treatment are largely unknown; thus, use in patients under 12 years of age should be used with extreme caution. Additionally, should be considered only in those that have exhausted all other appropriate therapies for this age group and where benefits of therapy are largely expected to outweigh the risks.
- VIII. The NIH recommends ORR as the primary outcome in trials for GVHD: complete resolution of all disease manifestations or improvement in at least one organ site without other progression. The NIH has indicated a 30% ORR in the third-line setting is considered clinically meaningful, and recommends other patient centered outcomes be measured as well (e.g., QoL). These outcomes are expected to correlate with improvement in disease manifestations, reduction in mortality and patient perceived burden of disease.



- IX. Results from two trials exceed NIH recommended thresholds, in a population with limited or no further treatment options; thus, the quality of the data is considered moderate, despite the observational nature of the trials. Consistently high ORR, clinically meaningful improvements in QoL parameters, and reduction in corticosteroids across various populations gives confidence that belumosudil (Rezurock) provides clinical value.
- X. Common adverse events: fatigue (38%), diarrhea (33%), nausea (31%), cough (28%), URTI (27%), dyspnea (25%), headache (24%), peripheral edema (23%), vomiting (21%), muscle spasms (20%), LFT changes (24%), pneumonia (8%). There is a warning for embryo-fetal toxicity, and no contraindications to therapy. Determined to be unrelated to drug therapy, death occurred in 13 patients in both trials. Dose interruptions occurred in 11% of patients, and drug discontinuations in 18%. Cytopenias and serious infections are known risks of ibrutinib (Imbruvica) and ruxolitinib (Jakafi), leading to high rates of treatment discontinuation. Belumosudil (Rezurock) has not been associated with these safety concerns to date; however, given the observational nature of the data and small number of patients in the clinical trial, the true safety profile is unknown. Additionally, given lack of control, it is unknown what safety characteristics are due to drug or disease.
- XI. Belumosudil (Rezurock) has a significant drug-drug interaction with proton pump inhibitors (PPIs). Examples of these include omeprazole, pantoprazole, lansoprazole, esomeprazole. When used concurrently, the belumosudil (Rezurock) dose needs to be doubled, to 200 mg twice daily compared to the standard 200 mg once daily dosing. This results in double the cost of therapy (up to \$31,000) per 30-day supply. Additionally, puts members at risk of increased toxicity with therapy with belumosudil (Rezurock) therapy if PPI adherence is inconsistent or not achieved. Thus, the plan requires members be transitioned off of PPI therapy prior to initiating belumosudil (Rezurock). For members with severe symptoms of GERD or another condition requiring PPI therapy; members and providers may consider dietary and lifestyle modifications, or use of an H2 blocker (e.g., famotidine). Belumosudil (Rezurock) also has drug-drug interactions with strong CYP3A inducers (e.g., rifampicin, phenytoin, St. John's Wort). Quantity exceptions will not be allowed in the setting of drug-drug interactions where other management strategies may be employed (e.g., finishing courses of transient therapies, transitioning to other effective therapies). Additionally, belumosudil (Rezurock) was evaluated at doses greater than 200 mg daily in clinical trials; however, additional benefit/efficacy was not shown. Thus, quantity exceptions will not be allowed if the member is unable to achieve adequate efficacy at the 200 mg daily dose.

#### **Investigational or Not Medically Necessary Uses**

I. Belumosudil (Rezurock) used in combination with proton pump inhibitors is considered not medically necessary given that concomitant use doubles the cost of belumosudil (Rezurock) therapy. Given alternative management strategies for conditions warranting use of proton pump inhibitors, this drug-drug interaction should be mitigated in ways aside from doubling the dose of belumosudil (Rezurock). See supporting evidence for details. Additionally, clinical trials evaluated doses of belumosudil (Rezurock) therapy greater than 200 mg daily and there was lack of additional efficacy (with increased safety concerns). Thus, use of belumosudil (Rezurock) treatment at doses greater than 200 mg daily is not indicated.

- II. Belumosudil (Rezurock) has not been FDA-approved, or sufficiently studied for safety and efficacy for the conditions or settings listed below:
  - A. Systemic sclerosis
  - B. Plaque psoriasis
  - C. Acute graft-versus-host disease
  - D. Graft-versus-host disease in combination with ibrutinib (Imbruvica) or ruxolitinib (Jakafi)

#### References

- 1. Cutler CS, Lee SJ, Arai S, et al. Belumosudil for chronic graft-versus-host disease (CGVHD) after 2 or more prior lines of therapy: the rockstar study. Blood. Published online July 15, 2021:blood.2021012021.
- 2. Jagasia M, Lazaryan A, Bachier CR, et al. Rock2 inhibition with belumosudil (Kd025) for the treatment of chronic graft-versus-host disease. J Clin Oncol. 2021;39(17):1888-1898.
- 3. National Comprehensive Cancer Network. NCCN Guidelines: Hematopoietic Cell Transplantation. V3.2021. Available at: https://www.nccn.org/guidelines/guidelines-detail?category=3&id=1501. Accessed August 6, 2021.
- 4. Rezurock [Prescribing Information]. Kadmon Pharmaceuticals, LLC. Warrendale, PA. July 2021.
- 5. Jakafi [Prescribing Information]. Wilmington, DE; Incyte Corporation. May 2019.
- 6. Jagasia M., Perales M.A, Schroeder M.A., et al. Ruxolitinib for the treatment of steroid-refractory actue GVHD (Reach 1): a multicenter, open-label Phase 2 trial. *Blood*. 2020;135(20):1739-1749.
- 7. Imbruvica [Prescribing Information]. Horsham, PA; Janssen Biotech, Inc. April 2020.
- 8. Miklos D., Cutler C.S., Arora M., et al. Ibrutinib for chronic graft-versus-host disease after failure of prior therapy. *Blood*. 2017:30:2243-2250.

Action and Summary of Changes	Date
Policy created	11/2021



# belzutifan (Welireg™)



Policy Type: PA/SP Pharmacy Coverage Policy: UMP240

Split Fill Management\*

#### **Description**

Belzutifan (Welireg) is an orally administered selective inhibitor of hypoxia inducible factor- $2\alpha$  (HIF- $2\alpha$ ).

#### **Length of Authorization**

N/A

#### **Quantity Limits**

Product Name	Dosage Form	Indication	Quantity Limit
belzutifan (Welireg)	40 mg tablets	von Hippel-Lindau (VHL) disease associated renal cell carcinoma (RCC), central nervous system (CNS) hemangioblastoma, or pancreatic neuroendocrine tumors (pNET)	90 tablets/30 days

#### **Initial Evaluation**

Belzutifan (Welireg) is considered <u>investigational</u> when used for all conditions, including <u>but not limited</u> <u>to VHL-disease</u> associated renal cell carcinoma (RCC), central nervous system (CNS) hemangioblastoma, or pancreatic neuroendocrine tumors (pNET).

#### **Renewal Evaluation**

I. N/A

#### **Supporting Evidence**

- I. Belzutifan (Welireg) is the first systemic therapy FDA-approved for the treatment of adult patients with von Hippel-Lindau (VHL) disease associated renal cell carcinoma (RCC), central nervous system (CNS) hemangioblastoma, or pancreatic neuroendocrine tumors (pNET), not requiring immediate surgery. It is also the only orally administered drug indicated in this setting.
- II. Von Hippel-Lindau syndrome (VHL) is a hereditary condition associated with tumors arising in multiple organs. VHL-related tumors include hemangioblastomas, which are blood vessel tumors of the brain, spinal cord, and retina. Patients with VHL also have an increased risk of developing clear cell renal cell carcinoma (cc-RCC), pheochromocytoma, or pancreatic



- neuroendocrine tumor (pNET). Initial features of VHL include kidney cysts, pancreatic cysts, epididymal cystadenomas, broad ligament cystadenomas, and endolymphatic sac tumors (ELST), which are tumors of the inner ear that may cause hearing loss.
- III. Patients with VHL disease may present with cysts in any one or multiple organ systems. For example, it is possible for a patient to show radiographic presence of pNET or other neuroendocrine lesions without presence of kidney lesions. However, the prevalence data shows kidney lesions and cc-RCC as the most common progressive manifestation in VHL (up to 70% of cases). On the other hand, pNET, hemangioblastoma, pheochromocytoma may be prevalent between 5% and 30% of the VHL cases.
- IV. Additionally, VHL disease associated tumors are slow growing in nature. Depending on the tumor type, natural evolution and progression for VHL tumors may be between four years to 10 years after onset. Onset of symptoms is mostly observed in adulthood with median age of onset 24 to 44 years of age.
- V. VHL protein deactivation followed by HIF- $2\alpha$  buildup may be one of the key drivers to VHL-associated tumorigenesis. Unregulated levels of HIF- $2\alpha$  may stimulate several oncogenes associated with angiogenesis and tumor growth, leading to both benign and malignant tumors.
- VI. The only way to diagnose VHL is with genetic testing. Nearly all patients with VHL will be found to have a genetic mutation in their VHL gene once tested. There are no universal guidelines regarding who should be screened for VHL. However, VHL should be suspected when a person has a family history of VHL.
- VII. There are no FDA-approved systemic therapies for VHL associated tumors. Current standard of care (irrespective of tumor type at diagnosis) involves active surveillance, surgical resection when necessary (e.g., partial nephrectomy or ablation) and radiation (e.g., for spinal cord tumors). Active surveillance may involve radiographic imaging, biomarker screenings, and histological study. When tumors/cysts reach resectable mass (e.g., for RCC a 3 cm rule is followed), the patient may undergo resection. A patient may have to undergo multiple resections over lifetime. It is important to note that for initial manifestations, as well as lesions presenting later during life, surgical resection remains standard of care as long as the tumor/ lesions are determined to be benign.
- VIII. For patients who progress to advanced carcinomas with metastatic potential, guideline recommended systemic therapies (e.g., tyrosine kinase inhibitors (TKI), vascular endothelial growth factor (VEGF) inhibitors) may be warranted as indicated for the tumor type and location. The National Comprehensive Cancer Network (NCCN) treatment guideline for kidney cancer (RCC) has included belzutifan (Welireg) as a Category 2A recommendation for systemic therapy for confirmed hereditary RCC associated with VHL disease. There are no treatment guidelines specific to the pharmacological management of the VHL disease.
- IX. Clinical Trial Data:
  - Belzutifan (Welireg) received FDA-approval based on an ongoing Phase 2, openlabel, single-arm trial (Study004). Patients (N= 61) with VHL- associated cc-RCC (≥ 1 measurable localized tumor in the kidney and pancreas), received belzutifan (Welireg) 120 mg orally once a day for a median of 21.8 months. Primary efficacy outcome was Overall Response Rate (ORR) in RCC. Key secondary outcomes were ORR in non-RCC lesions, Progression-Free Survival (PFS), and Duration of Response (DoR). All participants were not candidates for immediate surgery and were naïve to chemotherapy. The study excluded patients with metastatic disease. Therapy with belzutifan (Welireg) for a median of 21.8 months showed 49.2% ORR (95% CI; 36.1, 62.3), all of which were partial responses (PR). DoR and PFS were not estimable

- currently. Additionally, patients with pancreatic lesions (n=61), pancreatic neuroendocrine tumors (pNET; n= 12), and CNS hemangioblastoma (n= 24) exhibited 77%, 83%, and 62% ORR, respectively.
- Belzutifan (Welireg) showed significant safety concerns with common adverse reactions (AE): anemia (90.2%), fatigue (65%), headache (41%), nausea (34%), and dyspnea (23%). Serious AE (grade 3, 14.8% patients) included anemia, fatigue, dyspnea and hypertension, pneumonitis, and elevation of liver enzymes. Although no contraindications are listed, the drug information includes warnings of serious anemia and hypoxia. Treatment during clinical trial led to 39% therapy interruptions, 13% dose reductions, 3.3% discontinuations, and one death. The real-world safety profile of belzutifan (Welireg) remains undetermined at this time.
- Additionally, a Phase 1, open-label, single arm clinical trial for belzutifan (Welireg) studied safety and efficacy of belzutifan (Welireg) in advanced cc-RCC. Enrolled patients in this trial had advanced cc-RCC with ECOG PS 1 through ≥ 3. All patients were treatment experienced (62% had ≥3 systemic therapies) with majority (91%) exposed to vascular endothelial growth factor (VEGF) inhibitors, along with mTOR inhibitors and checkpoint inhibitors. At median 27.7 months of follow-up, belzutifan (Welireg) treatment led to a 25% ORR (95%Cl; 15, 39) in the cc-RCC cohort.
- X. FDA-approval for belzutifan (Welireg) followed an accelerated approval pathway. Continued approval may be contingent upon verification of clinical benefits in confirmatory trials.
   Currently, clinical trials are underway for advanced cc-RCC as monotherapy as well as in combination with other oncolytic agents.
- XI. Therapies based on targeting molecular pathways in oncology have garnered interest in recent years and may be considered part of a paradigm shift in the pharmacological management of cancers. However, while initially effective, many targeted therapies have been associated with increased drug resistance after their initial use. Specifically, in the setting of VHL-associated tumors, this resistance may be associated with feedback activation of other downstream pathways such as vascular endothelial growth factor (VEGF), platelet derived growth factor receptor beta (PDGFR $\beta$ ), and hypoxia inducible factor-1 (HIF-1) mediated oncogenesis. Thus, selective inhibition of HIF-2 $\alpha$  (which is found mainly in renal cells) by belzutifan (Welireg) may not provide a clear path to complete suppression of VHL-associated tumors.
- XII. Proposed place in therapy for belzutifan (Welireg) is as an initial (first-line) agent for the treatment of VHL associated tumors in patients, who do not require immediate surgery; and it may be considered an option to prolong progression to malignancy and/or surgery. However, available clinical data do not support clinically meaningful outcomes in mortality, quality of life, and morbidity (e.g., measurable reduction in the need for surgery, and/ or progression to malignancy). At this time, the quality of the available evidence is considered low. Although an acceptable surrogate marker in oncology, ORR does not establish true causal relation between the intervention and effect. Given the slow natural progression of VHL disease, lack of comparator, and open-label trial design, medication efficacy and true clinical value of belzutifan (Welireg) remains uncertain.

#### **Investigational or Not Medically Necessary Uses**

*i.* Belzutifan (Welireg) has not been sufficiently studied for safety and efficacy for any condition to date.



\* The Moda Split Fill program is a physician-centric, patient engagement program intended to provide enhanced patient and physician support while accomplishing the goals of minimizing waste and avoiding incremental healthcare costs due to medication intolerance and unexpected change or termination of therapy regimen. Under the Split Fill program, the identified medications are programmed for fills of up to a 14 or 15-day supply for the duration of the first three months (86 or 90 days) of therapy. This program affords additional interactions with a specialty pharmacist, allowing more frequent assessments of side effects and barriers to adherence. Each fill is administered at half of the member cost-share, thereby reducing the economic burden if they must discontinue therapy mid-month.

#### References

- Belzutifan (Welireg) [Prescribing Information]. Merck Sharp & Dohme Corp., Whitehouse Station, NJ. August 2021.
- 2. Srinivasan R, Donskov F, Iliopoulos O, et al. Phase 2 Study of Belzutifan (MK-6482), an Oral Hypoxia inducible Factor 2α Inhibitor, for Von Hippel-Lindau Disease—associated Clear Cell Renal Cell Carcinoma. Abstract #4555. Presented at: American Society of Clinical Oncology (ASCO); June 4-8, 2021; Virtual Meeting.
- 3. Jonasch E, Donskov F, Iliopoulos O, et al. Phase 2 study of the oral HIF-2α inhibitor MK-6482 for Von Hippel-Lindau disease-associated renal cell carcinoma. Abstract #5003. Presented at: American Society of Clinical Oncology (ASCO); May 29-31, 2020; Virtual Meeting.
- 4. NCCN Clinical practice Guidelines in Oncology for kidney cancer; V2.2022; updated September 8th, 2021.

Action and Summary of Changes	Date
Policy created	11/2021



# bempedoic acid, bempedoic acid/ezetimibe (Nexletol™, Nexlizet™) UMP POLICY



Policy Type: PA

Pharmacy Coverage Policy: UMP182

#### **Description**

Bempedoic acid, bempedoic acid/ezetimibe (Nexletol, Nexlizet) is an orally administered adenosine triphosphate-citrate lyase inhibitor, and ezetimibe is an intestinal cholesterol absorption inhibitor.

#### **Length of Authorization**

Initial: 12 monthsRenewal: 12 months

#### **Quantity Limits**

Product Name	Indication	Dosage Form	Quantity Limit
bempedoic acid (Nexletol)	As an adjunct to diet and maximally tolerated statin therapy for the treatment of adults with heterozygous familial hypercholesterolemia or established atherosclerotic cardiovascular disease who require additional lowering of LDL-C	180 mg tablets	30 tablets/30 days
bempedoic acid/ezetimibe (Nexlizet)	myocardial infarction and coronary revascularization in adults who are unable to take recommended statin therapy (including those not taking a statin) with established ASCVD or high risk for a CVD event, but without established ASCVD	180 mg/10 mg tablets	30 tablets/30 days

#### **Initial Evaluation**

- I. **Bempedoic acid, bempedoic acid/ezetimibe (Nexletol, Nexlizet)** may be considered medically necessary when the following criteria below are met:
  - A. Member is 18 years of age or older; AND
  - B. Therapy is prescribed by, or in consultation with, a provider specializing in lipid management (e.g. cardiology, lipidology, endocrinology); **AND**
  - C. Therapy with a maximally tolerated statin for at least an 8-week duration has been ineffective; **AND**



- 1. The member continues to have an LDL-cholesterol level greater than, or equal to, 70 mg/dL while on maximally tolerated statin therapy; **AND**
- 2. The member will continue maximally tolerated statin therapy in combination with bempedoic acid, bempedoic acid/ezetimibe (Nexletol, Nexlizet); **OR** 
  - i. The member has a history of statin intolerance defined as <u>failure</u> of TWO statin medications due to at least ONE of the following:
    - a. CK exceeds 10 times the upper limit of normal
    - b. LFTs exceed 3 times the upper limit of normal
    - c. Severe rhabdomyolysis leading to hospitalization
    - d. Severe muscle weakness inhibiting activities of daily living, employment, or leading to temporary disability; **AND**
- The member will <u>not</u> use bempedoic acid, bempedoic acid/ezetimibe (Nexletol, Nexlizet) in combination with simvastatin (Zocor) >20 mg or pravastatin (Pravachol) >40 mg; AND
- D. Treatment with ezetimibe (Zetia) has been ineffective, contraindicated, or not tolerated; **AND**
- E. The member has a history of atherosclerotic cardiovascular disease (ASCVD); AND
  - 1. Documentation of clinical atherosclerotic disease via invasive or non-invasive testing (e.g., stress test, imaging); **OR**
  - 2. Diagnosis of atherosclerotic disease and primary prevention failure (e.g., member has had a stroke, myocardial infarction); **AND**
  - Treatment with a PCSK9 inhibitor (e.g. alirocumab [Praluent]), evolocumab [Repatha]) or icosapent ethyl (Vascepa) has been ineffective, contraindicated, or not tolerated: OR
- F. The member has a diagnosis of heterozygous familial hypercholesterolemia (HeFH); AND
  - 1. Diagnosis is confirmed by one of the following:
    - Genotyping or clinical criteria using either the Simon Broome diagnostic criteria (Definite diagnosis classification) or Dutch Lipid Network criteria (score of at least 8)
    - ii. Physical signs of familial hypercholesteremia (e.g., arcus cornealis, tendon xanthomas, xanthelasma)
    - iii. Clinical documentation or a DNA mutation analysis supporting the diagnosis of heterozygous familial hypercholesterolemia; **AND**
  - Treatment with a PCSK9 inhibitor (e.g. alirocumab [Praluent]), evolocumab [Repatha]) or icosapent ethyl (Vascepa) has been ineffective, contraindicated, or tolerated; OR
- G. The member has a diagnosis of high risk for a cardiovascular (CVD) event in the absence of established ASCVD; AND
  - 1. High risk for CVD event is defined as one of the following:
    - i. Comorbid diagnosis of Type 1 or Type 2 diabetes mellitus in females age ≥65 years and males age ≥60 years
    - ii. Reynolds Risk score >30% over 10 years
    - iii. SCORE Risk score >7.5% over 10 years
    - iv. ASCVD Risk score ≥20% over 10 years



- v. Coronary artery calcium score >400 Agatston units (current or historical)
- II. Bempedoic acid, bempedoic acid/ezetimibe (Nexletol, Nexlizet) are considered <u>investigational</u> when used for all other conditions, including but not limited to:
  - A. Primary prevention of ASCVD in patients who are not at high risk for CVD event
  - B. Homozygous familial hypercholesterolemia

#### **Renewal Evaluation**

- I. Member has received a previous prior authorization approval for this agent through this health plan; **AND**
- II. Member is not continuing therapy based off being established on therapy through samples, manufacturer coupons, or otherwise. Initial policy criteria must be met for the member to qualify for renewal evaluation through this health plan; AND
- III. Member has experienced a decrease from baseline LDL while on therapy or LDL remains stable since previous renewal

#### **Supporting Evidence**

- I. Bempedoic acid, bempedoic acid/ezetimibe (Nexletol, Nexlizet) was primarily studied in patients over the age of 18 with a history of ASCVD, HeFH, or those considered at high risk for CVD events. Bempedoic acid (Nexletol) was also studied in multiple trials in patients that were intolerant to two different statins.
- II. Bempedoic acid (Nexletol) has drug-drug interactions with doses of simvastatin >20 mg and pravastatin >40 mg due to the potential for increased risk of myopathy.
- III. Statins remain the primary recommended treatment option for both cholesterol reduction and cardiovascular protection according to national guidelines. However, these medications are frequently discontinued due to side effects of myalgia and/or musculoskeletal pain; the reported incidence is 5 to 20%, but incidence of true rhabdomyolysis is much smaller. The ACC Expert Consensus guidelines indicate that statin intolerance is generally defined as unacceptable muscle-related symptoms that resolve with discontinuation of therapy and recur with rechallenge on at least two (and preferably three) statins, preferably ones that are metabolized by different pathways and have different lipophilicity/hydrophilicity, and one of which is prescribed at the lowest approved dose. The majority of patients who experience statin-related muscle pain are able to tolerate statin rechallenge with an alternative statin or dose reduction with the same statin.

#### IV. Clinical ASCVD and HeFH

- Bempedoic acid (Nexletol) was studied in four randomized, double-blind, placebocontrolled Phase 3 trials, and bempedoic acid/ezetimibe (Nexlizet) was studied in one randomized, double-blind, four-arm, Phase 3 trial, in a total of 4,005 patients.
- The primary efficacy outcome was change in LDL from baseline to 12 weeks compared to placebo. Bempedoic acid (Nexletol) demonstrated reductions of 18.1% (95% CI -20%, -16.1%), -17.4% (95% CI -21%, -13.9%), -21.4% (95% CI -25.1%, -17.7%), -28.5% (95% CI -34.4%, -22.5%), for the Wisdom, Harmony, Serenity, and Tranquility trials respectively.



- Bempedoic acid/ezetimibe (Nexlizet) demonstrated a reduction in LDL of -38% (95% CI -46.5%, -29.6%) compared to placebo.
- Diagnosis of HeFH can be done using genetic testing or evaluation of clinical signs and symptoms. The presence of tendon xanthoma is a genetically modulated clinical syndrome of familial hypercholesterolemia. In addition, DNA testing can be used to diagnose familial hypercholesterolemia functional mutations. In clinical trials, enrolled patients with heterozygous familial hypercholesterolemia were diagnosed either by genotyping or clinical criteria ("definite FH" using either the Simon Broome or Dutch Lipid Network). These clinical criteria can be found in the appendix.
- Using DNA testing, patients with familial hypercholesterolemia (FH) have been identified as generally having a functional mutation of one of three genes: LDLR, PCSK9, or APOB gene. Mutations in these three genes can be detected in about 80 percent of patients with definite FH clinical syndrome.
- Clinical ASCVD is commonly diagnosed based on previous major adverse
  cardiovascular event (e.g., MI, stroke, stent placement, etc.). However, insight from
  cardiology specialists indicate that diagnosis of clinical ASCVD in the absence of a
  cardiovascular event can be achieved by angiography, ischemia on stress test, or
  stenosis of 50% or more using other imaging techniques. While evidence of
  coronary calcification on CTA (calcium score >1) is indicative of high-risk of
  developing ASCVD, this number should be integrated into the member's clinical
  profile to determine individual patient risk and treatment, but should not
  necessarily be used alone for the purposes of clinical diagnosis.

#### V. MACE Risk Reduction in patients at high risk for CVD Event

- The safety and efficacy of bempedoic acid (Nexletol) was studied in a Phase 3, randomized, double-blind, placebo-controlled trial in a total of 13,970 adult patients aged 18 to 85 years old who were considered statin intolerant. Enrolled patients had to meet criteria for increased cardiovascular risk, defined as a previous cardiovascular event (secondary prevention) or having clinical features that placed them at high risk for a cardiovascular (CVD) event (primary prevention). Primary prevention patients were required to have one of the following: diabetes mellitus (Type 1 or Type 2) in females age ≥65 years or males age ≥60 years, Reynolds risk score >30% or a SCORE risk score >7.5% over 10 years, or a coronary calcium score >400 Agatston units at any time in the past. At baseline, approximately 70% of the study population were classified as secondary prevention, while 30% were classified as primary prevention.
- The primary endpoint was time-to-first event for a four-component composite of major adverse cardiovascular events (MACE), defined as death from cardiovascular (CV) causes, nonfatal myocardial infarction (MI), nonfatal stroke, or coronary revascularization. Key secondary endpoints were assessed in a hierarchical analysis and included a three-component composite of death from cardiovascular causes, nonfatal stroke, or nonfatal MI, fatal or nonfatal MI, coronary revascularization, fatal or nonfatal stroke, death from CV causes, and death from any cause. The primary and first three key secondary endpoints (three-composite MACE, fatal or nonfatal MI, coronary revascularization) were met and considered statistically

- significant in favor of bempedoic acid (Nexletol). The results for the other key secondary end points (fatal or nonfatal stroke, death from cardiovascular causes, and death from any cause) did not differ significantly between the bempedoic acid group and the placebo group after a median of 40.6 months of follow-up.
- Although it was not reported as a formal endpoint, reduction in LDL-C from baseline was also measured and reported during the clinical trial period. The mean baseline LDL-C was 139mg/dL in both the bempedoic acid and placebo groups. After 6 months of treatment with bempedoic acid, the mean LDL-C was 107 mg/dL, as compared with 136 mg/dL with placebo, for a difference of 29.2 mg/dL; the observed difference in the percent reductions was 21.1 percentage points (95% confidence interval [CI], 20.3 to 21.9) in favor of bempedoic acid. According to trial investigators, the time-averaged reduction in LDL cholesterol level of 22.0 mg per deciliter over the duration of the trial would be expected to lead to the approximate relative reduction in the risk of cardiovascular events that was observed.
- While the Reynolds Risk score and SCORE risk score were the primary cardiovascular risk assessment tools utilized in the clinical trial, they have limited utility in clinical practice in the United States. The ASCVD risk calculator is the most highly utilized cardiovascular risk assessment tool used by health care practitioners in the United States; the ACC defines high risk as a score of ≥20% over a 10-year period.
- VI. AHA/ACC, ESC/EAS, AACE, and NLA guidelines have not been updated to include bempedoic acid, bempedoic acid/ezetimibe (Nexletol, Nexlizet) in the treatment of dyslipidemia. Guidelines currently recommend the use of statins, ezetimibe (Zetia), evolocumab (Repatha), alirocumab (Praluent), and icosapent ethyl (Vascepa) due to their evidence for reducing cardiovascular events.
- VII. According to the 2022 ACC Expert Consensus guidance on the non-statin therapies in the management of ASCVD risk, bempedoic acid can be considered as a treatment option for patients who are unable to take statins due to side effects and do not have clinical ASCVD. Guidelines note that after intolerance to at least two (preferably three) statins, adult patients without clinical ASCVD, either with diabetes or without diabetes with additional CVD risk factors, may consider first-line therapy with ezetimibe (Zetia), second-line therapy with bile acid sequestrants (BAS) [e.g., cholestyramine, colestipol, etc.], and third-line therapy with bempedoic acid (Nexletol). While bile acid sequestrants are recommended by the guidelines, these agents have numerous drug-drug interactions, which severely limits their utilization in clinical practice. In patients with clinical ASCVD who are statin intolerant, guidelines recommend the use of either ezetimibe (Zetia) or PCSK9-inhibitors as first-line therapy, depending on the patient's clinical scenario, and bempedoic acid and inclisiran as second-line treatment options.
- VIII. Ezetimibe (Zetia) is a common, widely utilized add-on therapy to statin therapy and has well-known safety and efficacy. Ezetimibe (Zetia) also has data on cardiovascular outcomes and has evidence for benefit in patients being treated for dyslipidemia.

#### **Investigational or Not Medically Necessary Uses**

- I. Primary prevention of ASCVD in patients who are not at high risk for CVD event
  - A. There is currently no safety or efficacy data to support the use of bempedoic acid in reducing/preventing ASCVD in patients who are not at high risk for CVD event.
- II. Homozygous familial hypercholesterolemia
  - A. There is currently no safety or efficacy data to support the use of bempedoic acid in patients with homozygous familial hypercholesterolemia.

#### **Appendix**

I. Heterozygous familial hypercholesterolemia: Diagnosis criteria tables

Simon Broome Familial Hypercholesterolemia Register diagnostic criteria for familial hypercholesterolemia			
Criteria	Description		
A	Total cholesterol concentration above 7.5 mmol/liter (290 mg/dL) in adults or a total cholesterol concentration above 6.7 mmol/liter (259 mg/dL) in children aged less than 16 years, or		
A	Low density lipoprotein cholesterol concentration above 4.9 mmol/liter (189 mg/dL) in adults or above 4.0 mmol/liter (155 mg/dL) in children		
В	Tendinous xanthomata in the patient or a first-degree relative		
С	DNA-based evidence of mutation in the LDLR, PCSK9, or APOB gene		
D	Family history of myocardial infarction before age 50 years in a second-degree relative or before age 60 years in a first-degree relative		
E	Family history of myocardial infarction before age 50 years in a second-degree relative or before age 60 years in a first-degree relative		
A "definite" FH diagnosis requires either criteria a and b, or criterion c.			
A "probable" FH diagnosis requires either criteria a and d, or criteria a and e.			

Dutch Lipid Clinic Network diagnostic criteria for familial hypercholesterolemia		
Criteria	Points	
Family history		
• First-degree relative with known premature (men: <55 years; women:	1	
<60 years) coronary or vascular disease, or		
First-degree relative with known LDL-C above the 95th percentile		
First-degree relative with tendinous xanthomata and/or arcus	2	
cornealis, or		
Children <18 years of age with LDL-C above the 95th percentile		
Clinical History		
• Patient with premature (men: <55 years; women: <60 years) coronary	2	
artery disease		
Patient with premature (men: <55 years; women: <60 years) cerebral	1	
or peripheral vascular disease		

Physical examination	
Tendinous xanthomata	6
Arcus cornealis before age 45 years	4
LDL-C levels	
• LDL-C ≥8.5 mmol/L (325 mg/dL)	8
• LDL-C 6.5-8.4 mmol/L (251-325 mg/dL)	5
• LDL-C 5.0-6.4 mmol/L (191-250 mg/dL)	3
• LDL-C 4.0-4.9 mmol/L (155-190 mg/dL)	1
DNA analysis	
• Functional mutation in the LDLR, apoB, or PCSK9 gene	8
Choose only one score per group, the highest applicable diagnosis	
(diagnosis is based on the total number of points obtained)	
<ul> <li>A "definite" FH diagnosis requires &gt;8 points</li> </ul>	
A "probable" FH diagnosis requires 6-8 points	

### References

- 1. Nexletol [Prescribing Information]. Esperion Therapeutics: Ann Arbor, MI. March 2024.
- 2. Nexletol/Nexlizet [E-Dossier]. Esperion Therapeutics: Ann Arbor, MI. May 2019.

A "possible" FH diagnosis requires 3-5 points

- 3. Goldberg AC, Leiter LA, Stroes ESG, et al. Effect of Bempedoic Acid vs Placebo Added to Maximally Tolerated Statins on Low-Density Lipoprotein Cholesterol in Patients at High Risk for Cardiovascular Disease: The CLEAR Wisdom Randomized Clinical Trial. JAMA. 2019;322(18):1780-1788.
- 4. Ray KK, Bays HE, Catapano AL, et al. Safety and Efficacy of Bempedoic Acid to Reduce LDL Cholesterol. N Engl J Med. 2019;380(11):1022-1032.
- 5. Ballantyne CM, Banach M, Mancini GBJ, et al. Efficacy and safety of bempedoic acid added to ezetimibe in statin-intolerant patients with hypercholesterolemia: A randomized, placebo-controlled study. Atherosclerosis. 2018;277:195-203.
- 6. Laufs U, Banach M, Mancini GBJ, et al. Efficacy and Safety of Bempedoic Acid in Patients With Hypercholesterolemia and Statin Intolerance. J Am Heart Assoc. 2019;8(7):e011662.
- 7. Ballantyne CM, Laufs U, Ray KK, et al. Bempedoic acid plus ezetimibe fixed-dose combination in patients with hypercholesterolemia and high CVD risk treated with maximally tolerated statin therapy. Eur J Prev Cardiol. 2019;:2047487319864671.
- 8. Nissen SE, Lincoff AM, Brennan D, et al. Bempedoic Acid and Cardiovascular Outcomes in Statin-Intolerant Patients. N Engl J Med. 2023;388(15):1353-1364. doi:10.1056/NEJMoa2215024
- 9. Lloyd-Jones DM, Morris PB, et al. 2022 ACC Expert Consensus Decision Pathway on the Role of Nonstatin Therapies of LDL-Cholesterol Lowering in the Management of Atherosclerotic Cardiovascular Disease Risk. J Am Coll Cardiol. 2022;80:1266-1418.

#### **Related Policies**

Policies listed below may be related to the current policy. Related policies are identified based on similar indications, similar mechanisms of action, and/or if a drug in this policy is also referenced in the related policy.

Policy Name	Disease state
	Heterozygous familial hypercholesterolemia (HeFH)
Proprotein Convertase	Homozygous familial hypercholesterolemia (HoFH)
Subtilisin/Kexin Type 9 (PCSK9) Inhibitors	Established atherosclerotic cardiovascular disease (ASCVD)
Illibitors	Non-familial hypercholesterolemia



Action and Summary of Changes		
Added new indication criteria for high risk for a cardiovascular (CVD) event in the absence of established		
ASCVD; Updated supporting evidence. Updated initial authorization duration from 6 months to 12 months.		
Updated supporting evidence		
Policy created	05/2020	



## benralizumab (Fasenra)



Policy Type: PA/SP

### Pharmacy Coverage Policy: UMP174

#### **Description**

Benralizumab (Fasenra) is a subcutaneously administered monoclonal antibody (IgG1 Kappa) that antagonizes interleukin-5 (IL-5).

#### **Length of Authorization**

Initial: Six monthsRenewal: 12 months

#### **Quantity limits**

Product Name	Indication	Dosage Form	Quantity Limit
benralizumab (Fasenra)	Asthma (severe)	30 mg/mL autoinjector	Loading: 1 autoinjector/28 days for 3 doses  Maintenance: 1 autoinjector/56 days
	Eosinophilic granulomatosis with polyangiitis (EGPA)		1 autoinjector/28 days

#### **Initial Evaluation**

- I. **Benralizumab (Fasenra)** may be considered medically necessary when the following criteria below are met:
  - A. Medication is prescribed by, or in consultation with, a dermatologist or a physician specializing in allergy, pulmonology, immunology, rheumatology, or ENT (ear, nose, throat);

    AND
  - B. Must <u>not</u> be used in combination with another monoclonal antibody (e.g., dupilumab, mepolizumab, omalizumab, reslizumab, etc.); **AND**
  - C. A diagnosis of one of the following:
    - 1. Asthma (severe); AND
      - i. Member is six years of age or older; AND
      - ii. Member has **SEVERE** asthma as defined by <u>one</u> of the following:
        - a. Symptoms throughout the day
        - b. Nighttime awakenings, often 7x/week
        - c. SABA (e.g., albuterol, levalbuterol) use for symptom control occurs several times per day
        - d. Extremely limited normal activities
        - e. Lung function (percent predicted FEV1) < 60%
        - f. Exacerbations requiring oral systemic corticosteroids are generally more frequent and intense relative to moderate asthma; **AND**



- iii. Member must have asthma with an eosinophilic phenotype defined as blood eosinophils ≥300 cells/μL within previous 12 months OR ≥150 cells/μL within 6 weeks of dosing; **AND**
- iv. Member must have two or more exacerbations in the previous year requiring daily oral corticosteroids for at least 3 days (in addition to the regular maintenance therapy defined below); **AND**
- v. Member is currently being treated with:
  - a. A medium- to high-dose, or maximally tolerated inhaled corticosteroid (ICS) [e.g., budesonide, fluticasone, mometasone];
     AND
    - One additional asthma controller medication (e.g., long-acting beta-2 agonist [LABA] {e.g., Striverdi}, long-acting muscarinic antagonist [LAMA] {e.g., Spiriva Respimat}, leukotriene receptor antagonist [e.g., Singular], or theophylline); OR
  - b. A maximally tolerated ICS/LABA combination product (e.g., Advair, Airduo, Breo, Dulera, Symbicort); **AND**
- vi. Background controller medications (e.g., Advair, Airduo, Breo, Dulera, Symbicort) will be continued with the use of benralizumab (Fasenra), unless contraindicated; **AND**
- vii. Treatment with mepolizumab (Nucala) has been ineffective, contraindicated, or not tolerated; **OR**

#### 2. Eosinophilic Ganulomatosis with Polyangiitis (EGPA); AND

- i. Member is 18 years of age or older; AND
- ii. Member has a confirmed diagnosis of EGPA (aka Churg-Strauss Syndrome) as defined by <u>ALL</u> of the following:
  - a. History or presence of asthma; AND
  - Blood eosinophil level 10% or an absolute eosinophil count >1000 cells/mm³; AND
  - c. TWO or more of the following:
    - i. Histopathologic evidence of eosinophilic vasculitis, perivascular eosinophilic infiltration or eosinophil rich granulomatous inflammation
    - ii. Neuropathy
    - iii. Pulmonary infiltrates
    - iv. Sinonasal abnormalities
    - v. Cardiomyopathy
    - vi. Glomerulonephritis
    - vii. Alveolar hemorrhage
    - viii. Palpable purpura
    - ix. Antineutrophil Cytoplasmic Antibody (ANCA) positivity;AND
- iii. History of ONE of the following:
  - a. At least one confirmed EGPA relapse within the past two years
  - b. Failure to attain remission following induction treatment with a standard regimen (e.g., high-dose glucocorticoids with or without



- immunosuppressive agents [e.g., methotrexate, mycophenolate mofetil, etc.])
- c. Recurrence of EGPA symptoms while tapering oral corticosteroid; **AND**
- iv. Member has been on stable doses of concomitant oral corticosteroid therapy for at least 4 weeks (i.e., prednisone or prednisolone at a dose of at least 7.5 mg/day); AND
- v. Physician has assessed baseline disease severity utilizing an objective measure/tool (e.g., Birmingham Vasculitis Activity Score [BVAS], history of asthma symptoms and/or exacerbations duration of remission or rate of relapses, etc.); AND
- vi. Treatment with mepolizumab (Nucala) has been ineffective, contraindicated, or not tolerated
- II. Benralizumab (Fasenra) is considered <u>investigational</u> when used for all other conditions, including but not limited to:
  - A. Non-severe, non-eosinophilic phenotype asthma
  - B. Atopic dermatitis
  - C. Eosinophilic gastritis
  - D. Exercise-induced asthma
  - E. Chronic obstructive pulmonary disease (COPD)
  - F. Hypereosinophilic syndrome

#### **Renewal Evaluation**

- I. Member has received a previous prior authorization approval for this agent through this health plan or has been established on therapy from a previous health plan; **AND**
- II. Member is not continuing therapy based off being established on therapy through samples, manufacturer coupons, or otherwise. If they have, initial policy criteria must be met for the member to qualify for renewal evaluation through this health plan; **AND**
- III. Must <u>not</u> be used in combination with another monoclonal antibody (e.g., dupilumab, mepolizumab, omalizumab, reslizumab, etc.); **AND**
- IV. A diagnosis of one of the following:
  - Asthma (severe); AND
    - Member has exhibited improvement or stability of disease symptoms (e.g., reduced asthma exacerbations, FEV1, reduced systemic corticosteroid requirements, reduced hospitalizations); AND
    - ii. Background controller medications (e.g., Advair, Airduo, Breo, Dulera, Symbicort) will be continued with the use of benralizumab (Fasenra), unless contraindicated; **OR**
  - Eosinophilic Granulomatosis with Polyangiitis (EGPA); AND
    - i. Member has exhibited improvement or stability of disease symptoms as evidenced in one or more of the following:
      - Member is in remission [defined as a Birmingham Vasculitis Activity Score (BVAS) score=0 and a prednisone/prednisolone daily dose of ≤ 7.5 mg]
      - 2. Decrease in maintenance dose of systemic corticosteroids



- 3. Improvement in BVAS score compared to baseline
- 4. Improvement in asthma symptoms or asthma exacerbations
- 5. Improvement in duration of remission or decrease in the rate of relapses.

#### **Supporting Evidence**

- I. Benralizumab (Fasenra Pen) is indicated as an add-on maintenance treatment for patients six years and older with a diagnosis of severe eosinophilic asthma (SEA) and for patients 18 years and older with a diagnosis of eosinophilic granulomatosis with polyangiitis (EGPA).
- II. Benralizumab (Fasenra Pen) for self-administration via an autoinjector was established based off two phase III and one phase I trial that was conducted with the primary objective of usability and pharmacokinetic (PK) exposure. These trials demonstrated that the safety and tolerability of benralizumab (Fasenra Pen) was consistent with the established profile of the medication.
- III. There is a lack of evidence supporting treatment with dual use of biologic therapies and a potential for increased risk of side effects.

#### IV. Asthma (severe)

- The provider administered benralizumab (Fasenra), was FDA approved in the setting of severe eosinophilic asthma and was evaluated in one 52-week dose ranging exacerbation trial, three confirmatory randomized, double-blind trials, one 12-week lung function trial, and one 48-week pharmacokinetic and pharmacodynamic trial.
  - i. The 52- week dose ranging exacerbation trial was a phase 2 randomized, double-blind, placebo-controlled trial. Benralizumab (Fasenra) was administered every 4 weeks for 3 doses followed by every 8 weeks thereafter. In the benralizumab (Fasenra) treatment arm, there was a decrease in annual exacerbation rate with 2, 20, and 100 mg (-12% [80% CI: -51, 18), -34% [80% CI: 6, 54], and -29% [80% CI: 10, 44], respectively).
  - ii. The two confirmatory trials were 48 and 52 weeks in duration. The primary outcome was rate of asthma exacerbations in patients with baseline eosinophil counts of ≥300 cells/μL taking both high-dose ICS and LABA. Rates of exacerbation per year in the benralizumab (Fasenra) arm of both trials was 0.74 and 0.73 compared to 1.52 and 1.01 with placebo (Rate Ratio [95% CI: 0.37, 0.64], [95% CI: 0.54, 0.95], respectively).
  - iii. The third confirmatory trial was 28 weeks in duration and evaluated the effects of benralizumab (Fasenra) on reducing the use of maintenance oral corticosteroids (OCS). The primary endpoint was percent reduction from baseline of OCS use during weeks 24 to 28. The median percent reduction from baseline in the benralizumab (Fasenra) arm was 75% compared to 25% in placebo (95% CI: 60, 88).
  - iv. The 12-week lung function trial measured lung function by the change from baseline  $FEV_1$  at week 12. The benralizumab (Fasenra) arm showed an increase of 0.057 liters compared to -0.016 liters in placebo (p=0.040)
  - v. The 48-week, open-label, pharmacokinetic and pharmacodynamic trial (TATE) was conducted in 28 patients ages six to eleven (mean age 9 years; 6-8 years, n=11; 9-11 years n=17; 32% female, White 29%, Asian 32%, Black or African American 29%) with severe asthma, and with an eosinophilic phenotype. PK, PD, and safety profile of benralizumab 10/30 mg in children with severe eosinophilic asthma are consistent with previous reports in adults and adolescents. Both dose/weight groups achieved



- near-complete depletion of eosinophils and no new safety signals were identified. The trial was not powered to assess efficacy outcomes.
- B. Since severe asthma is associated with difficulty managing symptoms, therapy should be prescribed and managed by a pulmonologist or other specialist with expertise in asthma/lung function.
- C. The Global Initiative for Asthma (GINA) 2024 update recommends the addition of respiratory biologics, with respect to their allergic biomarkers, after inadequate asthma control despite good adherence and inhaler technique on maximized Step 4 (medium/high dose maintenance ICS-LABA) or Step 5 (add-on LAMA ± high dose maintenance ICS-formoterol) therapy. Other controller options for Step 4 include high dose ICS-LABA, add-on tiotropium, or add-on LTRA. Other controller options for Step 5 include add-on anti-IL5/5R, anti-IgE, anti-IL4Rα, anti-TSLP, azithromycin, or add-on low dose OCS, though guidelines do note to consider side effects.
- D. While benralizumab (Fasenra) is approved for use in patients six years of age and older, the self-administered formulation is only approved for use in patients ≥35kg. For those weighing <35kg benralizumab (Fasenra) should be administered by a healthcare provider.

#### V. Eosinophilic Granulomatosis with Polyangiitis (EGPA)

- A. Eosinophilic Granulomatosis with Polyangiitis is a rare disease that does not have well defined diagnostic criteria. Expert consensus suggests that diagnosis should consist of objective evidence of vasculitis coupled with clinical considerations; this generally consists of confirming presence of asthma, blood eosinophilia, and other manifestations, such as chronic rhinosinusitis with nasal polyps, lung infiltrates/obstructive airway disease, glomerulonephritis, cardiomyopathy, neuropathy, gastroenteritis, and purpura. Given the complexities of diagnosing this rare disease, evaluation should involve a specialist.
- B. The FDA approval of benralizumab (Fasenra) for the treatment of EGPA was based on a randomized, double-blind, active-controlled, noninferiority, Phase 3 clinical trial (MANDARA) evaluating the safety and efficacy of benralizumab (Fasenra) against mepolizumab (Nucala). Patients enrolled in the trial were age 18 years and older with a diagnosis of EGPA confirmed by the presence of asthma, blood eosinophilia, and at least two other characteristics of EGPA. Patients also were required to have a history of relapsed and/or refractory disease, defined as at least one confirmed EGPA relapse in the previous two years, while receiving oral prednisolone (or equivalent) of ≥7.5 mg/day, failure to attain remission within 6 months prior to baseline visit following induction with treatment with a standard regimen administered for at least 3 months, or recurrent of symptoms of EGPA while tapering oral glucocorticoids within 6 months prior to baseline.
- C. The primary endpoint was the proportion of patients achieving remission (defined as a BVAS of 0 or an oral glucocorticoid dose of ≤4mg/day) at weeks 36 and 48. The adjusted percentage of patients with remission at weeks 36 and 48 was 59% in the benralizumab (Fasenra) group and 56% in the mepolizumab (Nucala) group (difference, 3 percentage points; 95% confidence interval [CI], −13 to 18; P = 0.73 for superiority). These results demonstrate noninferiority, but not superiority, of benralizumab (Fasenra) to mepolizumab (Nucala), since the lower bound of 95% confidence interval exceeded the predetermined noninferiority threshold of −25 percentage points and the P value for superiority was greater than 0.05.

- D. According to the American College of Rheumatology (ACR)/Vasculitis Foundation (VF) treatment guidelines, treatment approach should be stratified based on severity. For patients with severe (organ-threatening) manifestations, cyclophosphamide and high-dose corticosteroids should be used for remission induction in new-onset or relapsing disease. Methotrexate, azathioprine, mepolizumab, or rituximab should be used for maintenance of remission in relapsing disease. For patients with non-severe manifestations, glucocorticoids in combination with immunosuppressant agents (e.g., methotrexate, azathioprine, mycophenolate mofetil), mepolizumab (Nucala), or high-dose glucocorticoids only (for select patients) can be considered for remission induction in new-onset or relapsing disease, while mepolizumab (Nucala) monotherapy is recommended for maintenance of remission in relapsing disease. Systemic corticosteroids may be used in conjunction with other medications in the maintenance setting, although the goal is to taper off steroids completely.
- E. The Birmingham Vasculitis Activity Score (BVAS) is a validated, objective tool for assessment of disease activity in patients with many forms of vasculitis, consisting of a list of items from nine organ systems that reflect the typical features of active systemic vasculitis. It provides valid and reliable definitions for remission and response to therapy, as well as flare, and has been widely used in clinical trials, including the MANDARA trial. Baseline BVAS score should be documented prior to initiation of benralizumab (Fasenra) to accurately measure response to therapy upon follow-up.
- F. The results of the MANDARA trial demonstrated non-inferiority of benralizumab (Fasenra) compared to mepolizumab (Nucala) for achievement of remission and similar rates of adverse events between the medications during the trial period. Therefore, it is reasonable to conclude that these agents provide a comparable level of safety and efficacy. Thus, pending no contraindication to therapy, preferred formulary therapies should be utilized based on cost-effectiveness.

#### **Investigational or Not Medically Necessary Uses**

- I. Benralizumab (Fasenra) has not been adequately studied for the following conditions and does not have established safety and efficacy in these populations:
  - A. Non-severe, non-eosinophilic phenotype asthma
  - B. Atopic dermatitis
  - C. Eosinophilic gastritis
  - D. Exercise-induced asthma
  - E. Hypereosinophilic syndrome
  - F. Chronic obstructive pulmonary disease (COPD)
    - i. A single phase IIa study compared benralizumab to placebo in patients with COPD and showed there was no difference in rates of exacerbations; therefore, there is insufficient evidence in the safety and efficacy of benralizumab (Fasenra) for use in patients with COPD.

#### References

1. Fasenra [Prescribing Information]. Wilmington, DE: AstraZeneca LP. Updated September 2024. Accessed October 2024.



- 2. National Asthma Education and Prevention Program (NAEPP). Guidelines for the diagnosis and management of asthma. Expert Panel Report 3. Bethesda, MD: National Institutes of Health (NIH), National Heart, Lung, and Blood Institute (NHLBI); August 2007.
- 3. Global Initiative for Asthma (GINA). Global Strategy for Asthma Management and Prevention. 2024Update. Available from: http://www.ginasthma.org. Accessed June 2024.
- 4. Walford HH, Doherty TA. Diagnosis and management of eosinophilic asthma: a US perspective. J Asthma Allergy. 2014; 7: 53–65.
- 5. Goldman M, Hirsch I, Zangrilli JG, et al. The association between blood eosinophil count and benralizumab efficacy for patients with severe, uncontrolled asthma: subanalyses of the Phase III SIROCCO and CALIMA studies. Curr Med Res Opin. 2017 Sep;33(9):1605-1613. doi: 10.1080/03007995.2017.1347091. Epub 2017 Jul 19.
- 6. Wedner HJ, Fujisawa T, Guilbert TW, et al. Benralizumab in children with severe eosinophilic asthma: Pharmacokinetics and long-term safety (TATE study). *Pediatr Allergy Immunol*. 2024;35(3):e14092.
- 7. Wechsler ME, Nair P, Terrier B, et al. Benralizumab versus Mepolizumab for Eosinophilic Granulomatosis with Polyangiitis. *N Engl J Med*. 2024;390(10):911-921.
- 8. Chung SA, Langford CA, Maz M, et al. 2021 American College of Rheumatology/Vasculitis Foundation Guideline for the Management of Antineutrophil Cytoplasmic Antibody-Associated Vasculitis. *Arthritis Rheumatol*. 2021;73(8):1366-1383. doi:10.1002/art.41773.
- Emmi G, Bettiol A, Gelain E, et al. Evidence-Based Guideline for the diagnosis and management of eosinophilic granulomatosis with polyangiitis. Nat Rev Rheumatol. 2023;19(6):378-393. doi:10.1038/s41584-023-00958-w.
- 10. Hellmich B, Sanchez-Alamo B, Schirmer JH, et al. EULAR recommendations for the management of ANCA-associated vasculitis: 2022 update. *Ann Rheum Dis*. 2024;83(1):30-47. Published 2024 Jan 2. doi:10.1136/ard-2022-223764.

#### **Related Policies**

Policy Name	Disease state
	Asthma (moderate to severe)
	Atopic dermatitis
dunilumah (Duniyant)	Chronic Rhinosinusitis with Nasal Polyps (CRSwNP)
dupilumab (Dupixent)	Prurigo Nodularis
	Eosinophilic Esophagitis
	Chronic Obstructive Pulmonary Disease (COPD)
	Asthma (severe)
manalizumah (Nusala)	Eosinophilic Granulomatosis with Polyangiitis (EGPA)
mepolizumab (Nucala)	Hypereosinophilic Syndrome
	Chronic Rhinosinusitis with Nasal Polyps (CRSwNP)
	Chronic Idiopathic Urticaria (CIU)
	Allergic Asthma
omalizumab (Xolair)	Chronic Rhinosinusitis with Nasal Polyps (CRSwNP)
	IgE-Mediated Food Allergy
	Systemic Mastocytosis
reslizumab (Cinqair)	Asthma (severe)
tepezelumab (Tezspire)	Severe Asthma

Action and Summary of Changes	Date	
Updated policy to include newly approved eosinophilic granulomatosis with polyangiitis (EGPA) indication		
Updated policy name to "benralizumab (Fasenra®) as label does not use Fasenra Pen™ to identify the product. Updated QL table to updated standard format. Updated provider administered agents table to include new 10mg/0.5mL dosage form for pediatric patients under 35kg. Updated age criteria and supporting evidence to include the TATE trial for use in pediatric patients six and older. Updated supporting evidence to include GINA 2024 recommendations for the treatment of severe asthma.		
Updated renewal length of authorization from six months to 12 months. Revised "severe eosinophilic asthma" verbiage "asthma (severe)" in attempts to align with other respiratory biologics policies. For initial	03/2021	

criteria: added dupilumab as an example for another monoclonal antibody that must not be used in combination; added prescribed by or in consultation with a specialist requirement; added member must have asthma with an eosinophilic phenotype defined as blood eosinophils ≥300 cells/µL within previous 12 months as an "OR" option to existing required ≥150 cells/µL within 6 weeks of dosing; revised verbiage for add-on maintenance treatment requirements to medium- to high-dose, or maximally tolerated ICS and one additional asthma controller medication OR maximally tolerated ICS/LABA combination, added requirement of continued use with background controller medications. For renewal criteria: added "must not be used in combination with another monoclonal antibody"; consolidated list of clinical improvement examples; added continued background controller medications. For supporting evidence: added GINA 2020 guideline recommendations. For investigational or not medically necessary uses: updated verbiage to current policy format.

Policy created



### berdazimer (Zelsuvmi™)



**UMP POLICY** 

Policy Type: PA/SP Pharmacy Coverage Policy: UMP305

#### Description

Berdazimer (Zelsuvmi) is a nitric oxide (NO) releasing agent.

#### **Length of Authorization**

Initial: Three months

Renewal: Not eligible/cannot be renewed

#### **Quantity Limits**

Product Name	Indication	Dosage Form	Quantity Limit
berdazimer (Zelsuvmi)	Molluscum contagiosum (MC) infection	10.3% Gel	31 g/30 days

#### **Initial Evaluation**

- Berdazimer (Zelsuvmi) may be considered medically necessary when the following criteria are met:
  - A. Member is one year of age or older; AND
  - B. Not used in combination with other interventions used to treat Molluscum contagiosum (MC); AND
  - C. A diagnosis of **Molluscum contagiosum** when the following are met:
    - Provider attestation that the member meets one of the following:
      - i. Extremely bothersome itching or pain
      - ii. Concomitant secondary infection or atopic dermatitis
      - iii. Affected areas pose a high risk for disease spread and are not coverable with clothing or bandages; AND
    - Treatment with at least two of the following conventional therapies have been ineffective or not tolerated, or all are contraindicated:
      - i. podofilox 0.5% solution
      - ii. tretinoin 0.05% cream
      - iii. Over-the-counter (OTC) therapies (potassium hydroxide solution, salicylic acid, povidone-iodine)
- II. Berdazimer (Zelsuvmi) is considered investigational when used for all other conditions, including but not limited to:
  - A. Dermatitis not associated with Molluscum contagiosum
  - B. Genital warts
  - C. Tinea pedis



#### **Supporting Evidence**

- I. Molluscum contagiosum (MC) is a highly contagious, predominantly pediatric, skin infection caused by the molluscipoxvirus. It is common, affecting approximately six million people annually in the U.S. and is spread via skin to skin or contact with contaminated items. Molluscum contagiosum (MC) manifests as small, raised lesions that are usually skin colored with an umbilication. Lesions may become itchy, sore, red, or swollen. Atopic dermatitis is a common comorbidity which may be exacerbated, sometimes leading to bacterial skin infections. The infection is usually self-limited but may persist for months to years, impacting quality of life and may be associated with discomfort, psychosocial stigma, and scarring.
- II. Berdazimer (Zelsuvmi) is FDA approved for use in ages one year and older for the treatment of Molluscum contagiosum. It is administered topically as a thin layer once daily for up to 12 weeks and intended to be used as monotherapy. Berdazimer (Zelsuvmi) has not been adequately studied in infants younger than one year of age or in combination with other therapies for the treatment of MC, therefore, there's insufficient safety and efficacy data to support such use at this time.
- III. Berdazimer (Zelsuvmi) was studied in three Phase 3, multicenter, randomized, double-blind, vehicle-controlled trials in patients with MC. The primary efficacy outcome was the percentage of patients who achieved complete clearance of all treatable MC lesions at week 12. In the B-SIMPLE4 trial, 32.4% of patients in the berdazimer (Zelsuvmi) group achieved complete clearance at week 12 as compared to 19.7% in the vehicle group, representing a treatment difference of 12.7%. The B-SIMPLE1 and B-SIMPLE2 trials also showed a positive treatment effect, favoring berdazimer (Zelsuvmi) but treatment differences against the vehicle gel were not statistically significant. The most common adverse effects reported were mild to moderate application site reactions and include pain (18.7%), erythema (11.7%), pruritus (5.7%), exfoliation (5%), and dermatitis (4.9%). The overall confidence that the product provides a meaningful benefit relative to comparable treatment options is low due to lack of statistically significant findings in two out of the three clinical trials and modest efficacy seen in one trial (B-SIMPLE4) with statistically significant results.
- IV. There are currently no clinical practice guidelines for the management of MC. The American Academy of Dermatology Association (AAD) suggests treatment should be initiated when the patient is immunocompromised, has genital area involvement, has a comorbidity of atopic dermatitis, or has extremely bothersome symptoms. The goals of therapy are to alleviate discomfort such as itching, limit transmission to close contacts, and prevent secondary infections.
- V. The Centers for Disease Control and Prevention (CDC) notes several topical treatment options including podophyllotoxin, potassium hydroxide, tretinoin, salicylic acid, and iodine, which are self-administered. Podophyllotoxin is associated with clearance rates of up 92% but its efficacy in children less than 10 years old is not established. Potassium hydroxide 10% is associated with clearance rates ranging from 55% to 86% but may be associated with stinging, burning, and pigmentation. When compared to potassium hydroxide, tretinoin also has efficacy in reducing the number of MC lesions with less side effects but with a slower response. Salicylic acid and iodine also show some efficacy with minor side effects. The evidence for other therapies including imiquimod and cimetidine is inconclusive. Treatment with berdazimer (Zelsuvmi) may be medically necessary when standard therapies have been ineffective, not tolerated, or all contraindicated. Engagement with at least two of the following therapies is required: podofilox, tretinoin, or OTC ailments (e.g., potassium hydroxide), as these agents represent highly effective



- and safe lower cost alternatives supported by years of clinical practice experience as well as recommendations by the CDC and the AAD.
- VI. Berdazimer (Zelsuvmi) is not eligible for renewal because use of berdazimer (Zelsuvmi) beyond 12 weeks of treatment has not been adequately studied, therefore, efficacy and safety beyond 12 weeks is not established. An authorization for a distinct engagement with therapy, such as for a new infection, may be allowed if initial criteria is met.

#### **Investigational or Not Medically Necessary Uses**

- I. Berdazimer (Zelsuvmi) has not been FDA-approved, or sufficiently studied for safety and efficacy for the conditions or settings listed below:
  - A. Dermatitis not associated with Molluscum contagiosum
  - B. Genital warts
  - C. Tinea pedis

#### References

- 1. Zelsuvmi. Package Insert. EPIH SPV, LLC. January 2024.
- 2. Berdazimer (Zelsuvmi) Product Dossier. Novan. February 2024.
- Browning JC, Enloe C, Cartwright M, et al. Efficacy and Safety of Topical Nitric Oxide-Releasing Berdazimer Gel in Patients With Molluscum Contagiosum: A Phase 3 Randomized Clinical Trial. *JAMA Dermatol*. 2022;158(8):871-878. doi:10.1001/jamadermatol.2022.2721
- 4. American Academy of Dermatology Association. Molluscum Contagiosum: Diagnosis and Treatment. November 2023. Accessed on May 20, 2024. Molluscum contagiosum: Diagnosis and treatment (aad.org)
- Centers for Disease Control. Clinical Overview of Molluscum Contagiosum. Cdc.gov. Updated on May 13, 2024.
   Accessed on May 20, 2024. https://www.cdc.gov/molluscum-contagiosum/hcp/clinical-overview/index.html
- 6. Chao YC, Ko MJ, Tsai WC, Hsu LY, Wu HY. Comparative efficacy of treatments for molluscum contagiosum: A systematic review and network meta-analysis. *J Dtsch Dermatol Ges*. 2023;21(6):587-597. doi:10.1111/ddg.15063
- Syed TA, Lundin S, Ahmad M. Topical 0.3% and 0.5% podophyllotoxin cream for self-treatment of molluscum contagiosum in males. A placebo-controlled, double-blind study. *Dermatology*. 1994;189(1):65-68. doi:10.1159/000246787
- 8. Rajouria EA, Amatya A, Karn D. Comparative study of 5 % potassium hydroxide solution versus 0.05% tretinoin cream for Molluscum Contagiosum in children. *Kathmandu Univ Med J (KUMJ)*. 2011;9(36):291-294. doi:10.3126/kumj.v9i4.6347
- Giner-Soriano M, Teixidó C, Marsal JR, et al. Randomized placebo-controlled clinical trial on efficacy and safety of topical 10% Potassium hydroxide for molluscum contagiosum treatment in children. J Dermatolog Treat. 2019;30(8):750-756. doi:10.1080/09546634.2019.1573305
- 10. Teixidó C, Díez O, Marsal JR, et al. Efficacy and safety of topical application of 15% and 10% potassium hydroxide for the treatment of Molluscum contagiosum. *Pediatr Dermatol.* 2018;35(3):336-342. doi:10.1111/pde.13438
- 11. Qureshi A, Zeb M, Jalal-Ud-Din M, Sheikh ZI, Alam MA, Anwar SA. Comparison Of Efficacy Of 10% Potassium Hydroxide Solution Versus Cryotherapy In Treatment Of Molluscum Contagiosum. *J Ayub Med Coll Abbottabad*. 2016;28(2):382-385.
- 12. Short KA, Fuller LC, Higgins EM. Double-blind, randomized, placebo-controlled trial of the use of topical 10% potassium hydroxide solution in the treatment of molluscum contagiosum. *Pediatr Dermatol.* 2006;23(3):279-281. doi:10.1111/j.1525-1470.2006.00235.x
- 13. Handjani F, Behazin E, Sadati MS. Comparison of 10% potassium hydroxide solution versus cryotherapy in the treatment of molluscum contagiosum: an open randomized clinical trial. *J Dermatolog Treat*. 2014;25(3):249-250. doi:10.3109/09546634.2013.832135
- 14. Hanna D, Hatami A, Powell J, et al. A prospective randomized trial comparing the efficacy and adverse effects of four recognized treatments of molluscum contagiosum in children. *Pediatr Dermatol.* 2006;23(6):574-579. doi:10.1111/j.1525-1470.2006.00313.x

- 15. Leslie KS, Dootson G, Sterling JC. Topical salicylic acid gel as a treatment for molluscum contagiosum in children. *J Dermatolog Treat*. 2005;16(5-6):336-340. doi:10.1080/09546630500430521
- 16. Capriotti K, Stewart K, Pelletier J, Capriotti J. Molluscum Contagiosum Treated with Dilute Povidone-Iodine: A Series of Cases. J Clin Aesthet Dermatol. 2017;10(3):41-45.

#### **Related Policies**

Currently there are no related policies.

Action and Summary of Changes	
Policy created	08/2024



# betaine anhydrous (Cystadane®) UMP POLICY



Policy Type: PA/SP Pharmacy Coverage Policy: UMP113

#### **Description**

Betaine anhydrous (Cystadane) is an orally administered endogenous metabolite of choline.

#### **Length of Authorization**

Initial: Six monthsRenewal: 12 months

#### **Quantity limits**

Product Name	Indication	Dosage Form	Quantity Limit
betaine anhydrous (generic Cystadane)	Homocystinuria	1 g/1.7 mL powder	540 grams/30 days
betaine anhydrous (Cystadane)		1 g/1.7 mL powder	540 grams/30 days

#### **Initial Evaluation**

- I. Betaine anhydrous (Cystadane) may be considered medically necessary when the following criteria below are met:
  - A. Medication is prescribed by, or in consultation with, a metabolic or genetic disease specialist; **AND**
  - B. A diagnosis of **homocystinuria** when the following are met:
    - 1. Diagnosis associated with one of the following (i, ii, or iii):
      - Cystathionine beta-synthase (CBS) deficiency; AND
        - a. Treatment with <u>ALL</u> of the following has been ineffective, contraindicated, or not tolerated:
          - i. Vitamin B6 (pyridoxine)
          - ii. Vitamin B12 (cyanocobalamin)
          - iii. Folic Acid
          - iv. Diet restrictions; OR
      - ii. Homocystinuria associated 5,10-methylenetetrahydrofolate reductase (MTHFR) deficiency; **OR**
      - Cobalamin cofactor metabolism (cbl) defect; AND
    - 2. Treatment with generic betaine anhydrous (generic Cystadane) has been ineffective, contraindicated, or not tolerated
- II. Betaine anhydrous (Cystadane) is considered <u>investigational</u> when used for all other conditions, including but <u>not limited to</u>:
  - A. Non-alcoholic fatty liver



#### **Renewal Evaluation**

- Member has received a previous prior authorization approval for this agent through this health plan; AND
- II. Member is not continuing therapy based off being established on therapy through samples, manufacturer coupons, or otherwise. Initial policy criteria must be met for the member to qualify for renewal evaluation through this health plan; AND
- III. Member has exhibited improvement or stability of disease symptoms

#### **Supporting Evidence**

- Betaine anhydrous (Cystadane) is indicated in pediatric and adult patients for the treatment of homocystinuria, and is used to decrease elevated homocysteine blood concentrations.
   Homocystinuria results from deficiencies or defects in cystathionine beta-synthase (CBS), 5,10methylenetetrahydrofolate reductase (MTHFR), and/or cobalamin cofactor metabolism (CBL).
- II. Homocystinuria is a rare autosomal recessive disorder characterized by severe elevations in plasma and urine homocysteine concentrations. It may result from a deficiency of several enzymes involved in the conversion of methionine to cysteine or, less commonly, it is due to impaired conversion of the compound homocysteine to methionine. There are multiple forms of homocystinuria, which are distinguished by their signs, symptoms, and genetic cause. Clinical manifestations of homocystinuria includes developmental delay, Marfanoid appearance, osteoporosis, ocular abnormalities, thromboembolic disease, and severe premature atherosclerosis. The signs and symptoms of homocystinuria usually develop within the first year of life; although, the mildly-affected may not develop features until later in childhood or adulthood.
- III. Guidelines for CBS deficiency state:
  - Betaine should be considered as adjunct treatment in patients who cannot achieve
    target levels of homocysteine by other means. Betaine treatment alone seldom
    achieves target homocysteine levels in those with a pyridoxine-unresponsive CBS
    deficiency. It is best used as adjunct treatment in patients who are partially
    responsive to pyridoxine, or, who are on dietary treatment but cannot achieve
    adequate control.
  - Patient response to betaine can vary, and, optimal doses require individualization.
     Standard initial dosing for children is 50 mg/kg twice daily; meanwhile, adults start at three grams two times a day. The dose and frequency are adjusted to the response of treatment with an added note that exceeding a dose of 150-200 mg/kg/day is unlikely to result in any additional benefit.
- IV. Guidelines for MTHFR deficiency state:
  - Early identification and treatment with betaine for MTHFR deficiency is strongly recommended. Pre-symptomatic betaine treatment prevents severe neurological impairment with a high quality of evidence.



#### **Investigational or Not Medically Necessary Uses**

- I. With limited evidence available, betaine anhydrous (Cystadane) has not been sufficiently evaluated for safety and efficacy in the following settings:
  - A. Non-alcoholic fatty liver (NAFLD)
    - i. Treatment betaine anhydrous (Cystadane) is not listed within the American Association for the Study of Liver Diseases (AASLD) NAFLD guidelines.

#### References

- 1. Cystadane [Prescribing Information]. Lebanon, NJ: Recordati Rare Diseases Inc. October 2018.
- 2. Kang SS. Treatment of hyperhomocyst(e)inemia: physiological basis. J Nutr. 1996;126(4 Suppl):1273S-5S.
- Homocystinuria. Genetics Home Reference website. Available at: <a href="https://ghr.nlm.nih.gov/condition/homocystinuria">https://ghr.nlm.nih.gov/condition/homocystinuria</a>.
   Updated November 12, 2019.
- 4. National Organization for Rare Disorders. Homocystinuria due to Cystathionine Beta-Synthase Deficiency. Available at: https://rarediseases.org/rare-diseases/homocystinuria-due-to-cystathionine-beta-synthase-deficiency/.
- 5. UpToDate, Inc. Overview of homocysteine. UpToDate [database online]. Waltham, MA. Last updated November 13, 2019 Available at: http://www.uptodate.com/home/index.html.
- 6. Morris AAM, Kozich V, Santra S, et al. Guidelines for the diagnosis and management of cystathionine beta-synthase deficiency. J Inherit Metab Dis 2017;40:49-74.
- 7. Huemer M, Diodato D, Schwahn B, et al. Guidelines for diagnosis and management of the cobalamin-related remethylation disorders cblC, cblD, cblE, cblF, cblG, and MTHFR deficiency. J Inherit Metab Dis 2017; 40:21-48.
- 8. Miglio F, Rovati LC, Santoro A, et al: Efficacy and safety of oral betaine glucuronate in non-alcoholic steatohepatitis. Arzneimmittelforschung Drug Res 2000; 50(8):722-727.
- 9. Chalasani N, Younossi Z, Lavine JE, et al. The diagnosis and management of nonalcoholic fatty liver disease: Practice guidance from the American Association for the Study of Liver Diseases. Hepatology. 2018;67(1):328-357.

#### **Related Policies**

Currently there are no related policies.

Action and Summary of Changes	Date
Added requirement to have tried and failed generic betaine anhydrous prior to use of branded Cystadane	04/2022
Policy created	11/2019



# bexarotene (Targretin®) UMP POLICY



Policy Type: PA/SP Pharmacy Coverage Policy: UMP115

Split Fill Management (Only Applies to bexarotene (Targretin) capsule)\*

#### Description

Bexarotene (Targretin) is an orally and topically administered retinoid that binds to and activates retinoid X receptor subtypes to inhibit growth and induce the regression of tumor cells.

#### **Length of Authorization**

Initial: Three monthsRenewal: 12 months

#### **Quantity limits**

Product Name	Indication	Dosage Form	Quantity Limit
bexarotene (generic Targretin)	Primary cutaneous T-cell lymphoma, refractory to	75 mg capsule	Based on body surface area calculation, dose
bexarotene (Targretin)	one prior systemic therapy	75 mg capsule	to be rounded to the nearest 75 mg
bexarotene gel (generic Targretin)	Primary cutaneous T-cell lymphoma, refractory to	1% topical gel/jelly	60 grams/30 days
bexarotene gel (Targretin)	one prior therapy	1% topical gel/jelly	60 grams/30 days

#### **Initial Evaluation**

- I. Bexarotene (Targretin) may be considered medically necessary when the following criteria below are met:
  - A. Member is 18 years of age or older; AND
  - B. Medication is prescribed by, or in consultation with, an oncologist; AND
  - Bexarotene (Targretin) will <u>not</u> be used in combination with mechlorethamine (Valchlor);;
     AND
  - D. If the member is a woman of child-bearing potential, the prescriber attests the member has had a negative pregnancy test prior to starting therapy; **AND**
  - E. A diagnosis of **primary cutaneous T-cell lymphoma** (e.g., mycosis fungosides, Sezary Syndrome) when the following are met:
    - 1. For the request of bexarotene capsules or liquid capsules;
      - The member is relapsed and/or refractory to one prior systemic therapy (e.g., oral retinoids, interferon, methotrexate, cyclophosphamide, chemotherapy); AND



- ii. The request is for <u>generic</u> bexarotene capsules or liquid capsules, unless generic bexarotene has been ineffective or contraindicated; **AND**
- iii. A body surface area that has been documented utilizing weight recorded in the past three months; **AND**
- iv. The dose prescribed does not exceed 300 mg/m2/day for at least eight weeks before dose escalation to a maximum of 400 mg/m2/day; **OR**
- 2. For the request of bexarotene (Targretin) topical gel/jelly;
  - i. The member has stage IA or IB disease (i.e., limited/localized skin involvement); **AND**
  - ii. The member has had a relapse, refractory of, or intolerance to at least two other skin-directed therapies (e.g., mechlorethamine, corticosteroids, phototherapy, imiquimod, topical retinoids); **AND**
  - iii. The request is for generic bexarotene gel, unless generic bexarotene gel has been ineffective or contraindicated
- II. Bexarotene (Targretin) is considered <u>investigational</u> when used for all other conditions, including but not limited to:
  - A. Breast cancer
  - B. Lung cancer
  - C. Gastroesophageal cancers
  - D. Acute myeloid leukemia
  - E. Non-Hodgkin Lymphoma
  - F. Thyroid cancer
  - G. Aids-related Kaposi's sarcoma
  - H. Alzheimer's disease
  - I. Schizophrenia

#### **Renewal Evaluation**

- I. Member has received a previous prior authorization approval for this agent through this health plan; **AND**
- II. Member is not continuing therapy based off being established on therapy through samples, manufacturer coupons, or otherwise. Initial policy criteria must be met for the member to qualify for renewal evaluation through this health plan; **AND**
- III. Member has exhibited response to therapy as evidenced by an improvement in CAILS score <u>or</u> a decrease in affected surface area, plaque/scale elevation, or severity; **AND**
- IV. For bexarotene capsules or liquid capsules:
  - A. A body surface area that has been documented utilizing weight recorded in the past three months; **AND**
  - B. The dose will not exceed 400 mg/m2/day; AND
  - C. The request is for generic bexarotene capsules or liquid capsules, unless generic bexarotene has been ineffective or contraindicated; **OR**
- V. For bexarotene (Targretin) gel/jelly:



A. The request is for generic bexarotene gel, unless generic bexarotene gel has been ineffective or contraindicated

#### **Supporting Evidence**

- I. Bexarotene (Targretin) gel was evaluated in an open-label, Phase I-II trial for the treatment of early stage (IA-IIA) cutaneous T-cell lymphoma in those that were refractory, intolerant to, or reached plateaued response to two prior therapies. Tumor response was assessed via the Composite Assessment of Index Lesion Disease Severity, and was based on a summation of the grades for index lesions, erythema, scaling, plaque elevation, hypo or hyperpigmentation, and area of involvement. Partial response was defined as improvement of at least 50% of the index lesions and did not require confirmation by biopsy. The primary outcome was overall response rate, which occurred in 26% (CI 15%, 40%) of subjects. There was no response seen in those that had stage II disease; thus, the FDA-approval was granted to stage IA/IB only. Additionally, due to the single-arm, open-label trial design, results should be interpreted with caution.
- Bexarotene (Targretin) capsules were evaluated as systemic therapy in 152 subjects, with II. advanced and early stage cutaneous T-cell lymphoma in two, open-label trials. Those with advanced disease had been treated with at least one prior systemic therapy, but with a median of two, and up to six therapies. Early disease subjects were intolerant to, were refractory to, or reached plateaued response to two prior therapies. Therapy was initiated at a starting dose of 650 mg/m2/day, with a dose reduction to 500 mg/m2/day; however, neither was tolerated in the study population. The dose was further reduced to 300 mg/m2/day with a dose increase to 400 mg/m2/day if no response was see after eight weeks of therapy. Tumor response was assessed by observation using Composite Assessment of Index Lesion Disease Severity. The endpoint was based on a summation of the grades, erythema, scaling, plaque elevation, hypo or hyperpigmentation and area of involvement. Presence or absence of cutaneous tumors and extra cutaneous manifestations was considered in the response assessment. Tumor responses required confirmation over at least two assessments separated by at least four weeks and partial response was defined as improvement of at least 50% in the index lesions without worsening or development of new cutaneous tumors or non-cutaneous manifestations. At the initial dose of 300 mg/m2/day, one subject had complete clinical tumor response, and 30% (19/62) had partial response. Median duration of tumor response had not been reached by the end of the study. Reponses may be seen as early as four weeks. Due to the single-arm, openlabel trial design, results should be interpreted with caution.
- III. Commonly utilized skin-directed therapies for cutaneous T-cell lymphoma (e.g., mycosis fungosides, Sezary Syndrome) include the following: topical corticosteroids, topical mechlorethamine (nitrogen mustard), local radiation, topical retinoids (tazarotene, bexarotene), phototherapy, imiquimod, and topical carmustine.
- IV. Commonly utilized systemic therapies for cutaneous T-cell lymphoma include the following: brentuximab vedotin, bexarotene, interferons, methotrexate, mogamulizumab, romidepsin, vorinostat, gemcitabine, doxorubicin, and pralatrexate.
- V. The cost of one 60-gram tube of topical bexarotene (Targretin) is approximately \$30,500; therefore, a quantity limit of one tube per 30-day supply is in place to ensure appropriate use without waste. Should a quantity exception be requested, clinical consideration will be taken to

the amount of body surface area the medication is being applied, rate of application, and amount utilized with administration.

#### **Investigational or Not Medically Necessary Uses**

- I. Bexarotene (Targretin) has not been sufficiently evaluated and/or is currently in clinical trials for the following indications:
  - A. Breast cancer
  - B. Lung cancer
  - C. Gastroesophageal cancer
  - D. Acute myeloid leukemia
  - E. Non-Hodgkin Lymphoma
  - F. Thyroid cancer
  - G. Aids-related Kaposi's sarcoma
  - H. Alzheimer's disease
  - I. Schizophrenia

#### References

- 1. Brenaman D., Duvic M., Kuzel T., et al. Phase 1 and 2 trial of bexarotene gel for skin directed treatment of patients with cutaneous T cell lymphoma. Arch Dermatol 2002; 138:325-332.
- 2. Heald P., Mehlmauer M., Martin AG., et al. Topical bexarotene therapy for patients with refractory or persistent early stage cutaneous T cell lymphoma: results of the phase III clinical trial. J Am Acad Dermatol 2003; 49:801-815.
- 3. Duvic M., Martin AG., Kim Y., et al, Phase 2 and 3 clinical trial of oral bexarotene (Targretin capsules) for the treatment of refractory or persistent early-stage cutaneous T-cell lymphoma. Arch Dermatol. 2001; 137:581-593.

Action and Summary of Changes	Date	
Updated to include generic bexarotene gel (generic Targretin); added trial and failure of generic		
bexarotene gel (generic Targretin) prior to use of the branded product		
Prior authorization criteria transitioned to policy format, age edit added, updated specialist prescriber		
requirement to new format, removal of liver function test monitoring requirements. Addition of topical	11/2019	
bexarotene (Targretin) to the policy. Initial approval criteria increased from six to 12 months.		
	08/2008;	
	10/2008;	
Previous Reviews	07/2012;	
Previous Reviews	09/2012;	
	12/2012;	
	11/2019	

<sup>\*</sup> The Moda Split Fill program is a physician-centric, patient engagement program intended to provide enhanced patient and physician support while accomplishing the goals of minimizing waste and avoiding incremental healthcare costs due to medication intolerance and unexpected change or termination of therapy regimen. Under the Split Fill program, the identified medications are programmed for fills of up to a 14 or 15-day supply for the duration of the first three months (86 or 90 days) of therapy. This program affords additional interactions with a specialty pharmacist, allowing more frequent assessments of side effects and barriers to adherence. Each fill is administered at half of the member cost-share, thereby reducing the economic burden if they must discontinue therapy mid-month.



# birch triterpenes (Filsuvez®) UMP POLICY



Policy Type: PA/SP Pharmacy Coverage Policy: UMP300

#### **Description**

Birch triterpenes (Filsuvez) is a topical gel made from an extract of birch tree bark.

#### **Length of Authorization**

Initial: Three monthsRenewal: 12 months

#### **Quantity Limits**

Product Name	Indication	Dosage Form	Quantity Limit
birch triterpenes (Filsuvez)	Epidermolysis bullosa (EB)	10% (w/w) gel	702 grams/30 days

#### **Initial Evaluation**

- I. Birch triterpenes (Filsuvez) may be considered medically necessary when the following criteria are met:
  - A. Member is six months of age or older; AND
  - B. Medication is prescribed by, or in consultation with, a geneticist or dermatologist that specializes in epidermolysis bullosa (EB) management; **AND**
  - C. Medication will not be used in combination with beremagene geperpavec (Vyjuvek); AND
  - D. A diagnosis of **epidermolysis bullosa (EB)** when the following are met:
    - 1. Provider attestation of genetic mutation for junctional epidermolysis bullosa (JEB) or dystrophic epidermolysis bullosa (DEB), (e.g., *COL17A1*, *LAMB*); **AND**
    - 2. Provider attestation that documentation of size, length, depth of target wound has been recorded at baseline; **AND**
    - 3. Provider attestation to all of the following:
      - i. Target wounds are free from infection; AND
      - Member is receiving standard of care preventative or treatment therapies for wound care (e.g., polymeric membrane, superabsorbent dressings, softsilicone foam)
- II. Birch triterpenes (Filsuvez) is considered <u>investigational</u> when used for all other conditions, including but <u>not limited to</u>:
  - A. Treatment of epidermolysis bullosa simplex (EBS) wounds
  - B. Treatment of Kindler syndrome wounds (KEB)

#### **Renewal Evaluation**

I. Member has received a previous prior authorization approval for this agent through this health plan or has been established on therapy from a previous health plan; **AND** 



- II. Member is not continuing therapy based off being established on therapy through samples, manufacturer coupons, or otherwise. If they have, initial policy criteria must be met for the member to qualify for renewal evaluation through this health plan; **AND**
- III. Medication is not used in combination with beremagene geperpavec (Vyjuvek); AND
- IV. Member has exhibited improvement or stability of disease symptoms [e.g., closure of wounds, decrease in size of wounds, decrease in pain or itch]

#### **Supporting Evidence**

- I. Birch triterpenes (Filsuvez) is FDA-approved in those six months of age and older for the treatment of junctional epidermolysis bullosa (JEB) and dystrophic epidermolysis bullosa (DEB).
- II. As epidermolysis bullosa (EB) is a complex skin disease, it is recommended that patients receive care from a geneticist or dermatologist who specializes in EB, or at least in consultation with one. There are about 35 centers that specialize in EB over the nation; therefore, all patients should be seen in person at least yearly at one of these centers and can continue follow up visits at localized primary care providers or specialists.
- III. Epidermolysis bullosa is a rare, inherited connective tissue disorder that causes abnormalities in the structures that hold the skin together, resulting in blisters, non-healing ulceration, scars, and eventually fibrosis of the skin in response to friction or trauma. In severe forms of the disease, even the friction from clothes rubbing against the skin can trigger these reactions. Epidermolysis bullosa also has manifestations beyond the skin, such as blistering, ulcerations, and scarring in the lining of the gastrointestinal and respiratory tracks. Fusion of fingers and toes can occur with loss of limb function and the risk of squamous cell skin carcinoma is quite high.
- IV. Depending on the type of EB a patient has, symptoms and life expectancy can vary greatly. Epidermolysis bullosa should be considered in any neonate who presents with blisters and/or erosions in the absence of another plausible etiology (e.g., infection). Blistering or skin fragility may develop later in infancy or childhood, particularly related to diaper changing or crawling, and even in adulthood in milder EB subtypes. Clinical overlap of symptoms can make it difficult to distinguish between subtypes of EB, so genetic testing is important to confirm a diagnosis. A skin biopsy is usually the first step for newly suspected EB, followed by genetic testing to confirm the exact EB subtype diagnosis which is crucial for managing long term outcomes with EB. Currently, Dystrophic EB Research Association (DEBRA) (the internal EB center with a US chapter) offers free genetic testing for any suspected patients.
- V. Treatment of EB is largely supportive and includes wound care, control of infection, nutritional support, and prevention and treatment of complications. Care plans for patients with EB should be individualized according to age, severity, symptoms, complications, and patient priorities. The 2017 International Consensus from DEBRA (Dystrophic EB Research Association) gives detailed recommendations for all aspects of EB care and helpful advice for caregivers. Recommendations for skin and wound care include bathing in saline water and using appropriate bandage or dressing types such as silicone and foam dressings. In May 2023, a gene therapy called beremagene geperpavec (Vyjuvek) was approved for use in patients with DEB only to promote wound healing by expressing collagen. In December 2023, birch triterpenes (Filsuvez) received approval in DEB and JEB patients to assist with wound closure in these patients.

VI. The safety and efficacy of birch triterpenes (Filsuvez) was studied in a Phase 3, randomized, double-blind, placebo-controlled trial (EASE). During the 90-day trial, patients of at least 21 days of age (n=223) with DEB, JEB, or Kindler EB (KEB) were randomized 1:1 to receive birch triterpenes (n=109) or the control gel (n=114). No patients with KEB were enrolled. Patients were not allowed to receive systemic antibiotics or have chronic wounds (wounds present over three weeks) older than nine months of age or that were infected. All wounds were treated at least every four days with application to the wound or the dressing at each change with one target wound was designated as being measured for the primary endpoint. This wound was defined as an EB partial-thickness wound, involving both the epidermis and the dermis layers of the skin, of 10 cm² to 50 cm² in size; if multiple wounds met this description, the wound of the largest size, maximum depth, and oldest was chosen. The primary endpoint was the number of patients with first complete closure of the EB target wound, within 45 (± seven days) of treatment.

Primary Outcome	Birch Triterpenes (n=109)	Control Gel (n=114)
Proportion of patients (%) with first complete	41.3	28.9
closure of EB target wound within day 45	Risk Ratio: 1.44 (95% CI: 1.01, 2.05, p=0.013)	

- VII. While the primary endpoint was statistically significant, the subgroup analysis was only significant in those with recessive DEB as this was the largest group reflected in the study patient population. Secondary endpoints were time to first complete closure of the EB target wound and proportion of patients with first target wound closure in 90 days (± seven days), incidence and severity of wound infections, procedural pain scores, and patient quality of life measurements. While all of these trended to favor birch triterpenes (Filsuvez), none reached a statistically significant difference. A post-hoc analysis did show statistical significance in the weekly frequency of dressing changes for birch triterpenes (Filsuvez) with there being three fewer changes every two weeks versus placebo.
- VIII. Overall, the quality of evidence is moderate. Complete wound closure represents a clinically meaningful outcome and substantially more patients treated with birch triterpenes (Filsuvez) were able to achieve this endpoint vs control gel. Secondary endpoints also favored birch triterpenes (Filsuvez) and while not statistically significant, all showed positive trends in treating those with EB.
- IX. Birch triterpenes (Filsuvez) is available as a 23.4-gram sterile tube, each tube to be used as single use for one wound dressing change applied as one millimeter per wound. Multiple wounds can be treated with each tube. Quantity limit of one tube per day is set based on the average amount used in the clinical trial as well as practical knowledge about the frequency of wound dressing changes by caregivers, which can occur daily. The monthly quantity required will depend on the on the surface area being treated and is expected to vary from patient to patient. Quantity exceptions may be allowed if the medical necessity for higher quantity is supported by documentation from the treating physician.

#### **Investigational or Not Medically Necessary Uses**

- I. Birch triterpenes (Filsuvez) has not been FDA-approved, or sufficiently studied for safety and efficacy for the conditions or settings listed below:
  - A. Treatment of epidermolysis bullosa simplex (EBS) wounds
  - B. Treatment of Kindler syndrome wounds (KEB)



#### References

- 1. Filsuvez. Package Insert. Lichtenheldt GmbH; December 2023.
- 2. Kern JS, Sprecher E, Fernandez MF, et al. Efficacy and safety of Oleogel-S10 (birch triterpenes) for epidermolysis bullosa: results from the phase III randomized double-blind phase of the EASE study. Br J Dermatol. 2023;188(1):12-21.
- 3. Denyer J, Pillay E, Clapham J. Best practice guidelines for skin and wound care in epidermolysis bullosa. An International Consensus. Wounds International, 2017.
- 4. Birch triterpenes preapproval product dossier. Chiesi Pharmaceuticals. December 2023.
- 5. Chiesi USA. Clinical outreach. February 29, 2024.

#### **Related Policies**

Currently there are no related policies.

Action and Summary of Changes	Date
Policy created	05/2024



# bosutinib (Bosulif®) UMP POLICY



Policy Type: PA/SP Pharmacy Coverage Policy: UMP116

Split Fill Management\*

#### **Description**

Bosutinib (Bosulif) is a tyrosine kinase inhibitor that inhibits the Bcr-Abl kinase which promotes chronic myelogenous leukemia (CML). It is also known to inhibit Src-family kinases including Src, Lyn, and Hck.

#### **Length of Authorization**

Initial: Three monthsRenewal: 12 months

#### **Quantity Limits**

Product Name	Dosage Form	Indication	Quantity Limit
bosutinib (Bosulif)	100 mg tablets	CML, newly diagnosed chronic phase; CML, resistant or intolerant to prior therapy	90 tablets/30 days
	400 mg tablets		30 tablets/30 days
	500 mg tablets		30 tablets/30 days
	50 mg capsules		90 tablets/30 days
	100 mg capsules		30 tablets/30 days

#### **Initial Evaluation**

- I. Bosutinib (Bosulif) may be considered medically necessary when the following criteria below are met:
  - A. Medication is prescribed by, or in consultation with, an oncologist or hematologist; AND
  - B. Medication will <u>not</u> be used in combination with other oncologic medications (i.e., will be used as monotherapy); **AND**
  - C. A diagnosis of chronic myelogenous leukemia (CML) when the following are met:
    - 1. Newly diagnosed chronic phase Philadelphia chromosome-positive (Ph+) CML; OR
    - 2. Chronic, accelerated, or blast phase Ph+ CML; AND
      - i. Resistant or intolerant to prior treatment with a tyrosine kinase inhibitor [e.g. imatinib (Gleevec), dasatinib (Sprycel), nilotinib (Tasigna)]
- II. Bosutinib (Bosulif) is considered <u>investigational</u> when used for all other conditions, including but not limited to:
  - A. Glioblastoma
  - B. Dementia
  - C. Non-small cell lung cancer
  - D. Mesothelioma
  - E. Bladder cancer
  - F. Ovarian, peritoneal, uterine cervical cancer



- G. Thymoma
- H. Thymus cancer

#### **Renewal Evaluation**

- I. Member has received a previous prior authorization approval for this agent through this health plan; **AND**
- II. Member is not continuing therapy based off being established on therapy through samples, manufacturer coupons, or otherwise. Initial policy criteria must be met for the member to qualify for renewal evaluation through this health plan; AND
- III. The medication is prescribed by, or in consultation with, an oncologist; AND
- IV. Medication will <u>not</u> be used in combination with other oncologic medications (i.e., will be used as monotherapy); **AND**
- V. Documentation of response to treatment, defined by the stabilization of disease or a decrease in tumor size or tumor spread.

#### **Supporting Evidence**

- Bosutinib (Bosulif) is indicated for the treatment of adult patients with chronic, accelerated, or blast phase Ph+ CML with resistance or intolerance to prior therapy OR newly diagnosed chronic phase Ph+ CML.
- II. Prior therapy may include, but is not limited to, one of the following: imatinib (Gleevec), dasatinib (Sprycel), and/or nilotinib (Tasigna).
- III. All TKIs are all highly effective with no differences in overall survival between imatinib and the second generation TKI therapies bosutinib, dasatinib, or imatinib.
- IV. Members with primary treatment resistance to imatinib can be treated with any second generation TKI therapy (bosutinib, dasatinib, or nilotinib), while giving consideration to BCR-ABL1 mutation status. The second-generation TKI therapies are active against many mutations resistant to imatinib.
- V. Members with primary treatment resistance to bosutinib, dasatinib, or nilotinib may be treated with any alternate TKI <u>other than</u> imatinib and giving consideration for BCR-ABL Mutation status.
- VI. Treatment recommendations from NCCN Guidelines Version 02.2020 CML

THERAPY	CONTRAINDICATED MUTATIONS	
Bosutinib	T315I, V299L, G250E, or F317L	
Dasatinib	T315I/A, F317L/V/I/C or V299L	
Nilotinib	T315I, Y253H, E255K/V, or F359V/C/I or	
	G250E	

- VII. Intolerance is defined as progression while taking a TKI, and/or the inability to tolerate the current minimum recommended dose, or inability to dose-increase due to toxicity. Resistance and intolerance to both dasatinib (Sprycel) and nilotinib (Tasigna) are manifested similarly to that of imatinib (Gleevec).
- VIII. Disease progression is defined as transformation to accelerated or blast phase, or loss of previously attained response. Treatment was continued until disease progression (transformation to accelerated or blast phase, or loss of previously attained response),



unacceptable toxicity, or withdrawal of consent. Patients were removed from the study if they were unable to tolerate a bosutinib (Bosulif) dose of  $\geq$  300 mg/d.

#### **Investigational or Not Medically Necessary Uses**

- I. There is limited to no evidence to support the use of bosutinib (Bosulif) in any other condition.
- II. Glioblastoma
  - A. Bosutinib (Bosulif) was evaluated in small phase 2 study in adults with recurrent glioblastoma, however the study met pre-specified criteria for early closure due to progression. Bosutinib (Bosulif) monotherapy does not appear to be effective in recurrent glioblastoma.

#### References

- 1. Bosulif [Prescribing Information]. New York, NY. Pfizer labs: October 2019.
- 2. Facts & Comparisons [Internet database]. Wolters Kluwer Health, Inc. [Cited 2012 September 27]. Available with subscription at: http://online.factsandcomparisons.com
- 3. Cortes JE, Kantarjian HM, Brümmendorf TH, et al. Safety and efficacy of bosutinib (SKI-606) in chronic phase Philadelphia chromosome-positive chronic myeloid leukemia patients with resistance or intolerance to imatinib. Blood. 2011;118(17):4567-76.
- 4. Taylor JW, Dietrich J, Gerstner ER, et al. Phase 2 study of bosutinib, a Src inhibitor, in adults with recurrent glioblastoma. J Neurooncol. 2015;121(3):557-63.
- 5. National Comprehensive Cancer Network (NCCN); Clinical Practice Guidelines in Oncology: Chronic Myelogenous Leukemia v.2.2020. Available at: https://www.nccn.org/professionals/physician\_gls/pdf/cml.pdf.

Action and Summary of Changes	Date
Added 50mg and 100mg capsules to QL	
Prior authorization criteria transitioned to policy format. Updated requirement of prior therapy to state prior tyrosine kinase inhibitor rather than stating imatinib. Extended renewal duration from four months to 12 months. Required agent be used as monotherapy and not in combination with other oncologic medications.	12/2019
Previous Reviews	02/2013; 01/2018;
	12/2018;

<sup>\*</sup> The Moda Split Fill program is a physician-centric, patient engagement program intended to provide enhanced patient and physician support while accomplishing the goals of minimizing waste and avoiding incremental healthcare costs due to medication intolerance and unexpected change or termination of therapy regimen. Under the Split Fill program, the identified medications are programmed for fills of up to a 14 or 15-day supply for the duration of the first three months (86 or 90 days) of therapy. This program affords additional interactions with a specialty pharmacist, allowing more frequent assessments of side effects and barriers to adherence. Each fill is administered at half of the member cost-share, thereby reducing the economic burden if they must discontinue therapy mid-month.



# Brand and High-Cost Generic Testosterone Products UMP POLICY



### Policy Type: PA

### Pharmacy Coverage Policy: UMP067

#### **Description**

Testosterone is the primary endogenous androgen responsible for promoting growth and development of male sex organs and the maintenance of secondary sex characteristics.

#### **Length of Authorization**

- Initial:
  - i. For delayed puberty in males (e.g. constitutional growth delay): six months
  - ii. All other indications: 12 months
- Renewal:
  - i. For delayed puberty in males (e.g. constitutional growth delay): six months; NOT to exceed 18 months of treatment
  - ii. All other indications: 12 months

#### **Quantity limits**

Product Name	Indication	Dosage Form	Quantity Limit
testosterone		2 mg/24 hour patch	60 patches/30 days
(Androderm)		4 mg/24 hour patch	30 patches/30 days
testosterone (Axiron)		30 mg actuation roll-on	110 ml/30 days
testosterone (Axiron)		solution	
testosterone (Natesto)		5.5 mg/actuation nasal	22 g/30 days
testosterone (Natesto)		gel	
testosterone (Striant)		30 mg buccal system	60 buccal systems/ 30
testosterone (striant)			days
testosterone 1%		25 mg/2.5gm gel	300 g/30 days
(AndroGel, Testim,	Primary hypogonadism;	50 mg/5gm gel	300 g/30 days
Vogelxo)	hypogonadotropic hypogonadism; metastatic	12.5 mg/actuation gel	300 g/30 days
Vogenoj		pump	
	breast cancer; delayed	20.25 mg/ 1.25 gm gel	150 g/30 days
testosterone 1.62%	puberty (males) (e.g.	packet	130 g/30 days
(AndroGel, Vogelxo)	constitutional growth delay)	40.5 mg/2.5gm gel	150 g/30 days
(Androdel, Vogelko)		packet	130 g/ 30 days
		20.25 mg/actuation gel	150 g/30 days
		pump	130 g/ 30 days
testosterone 2%		10mg/ actuation gel	120 g /30 days
(Fortesta)			120 8 7 50 00 75
testosterone cypionate		100mg/ mL	8 mL/28 days
(Depo-testosterone)		intramuscular injection	
, , , , , , , , , , , , , , , , , , , ,		200mg/ mL	4 mL/28 days
		intramuscular injection	



Testosterone enanthate	Primary hypogonadism; hypogonadotropic hypogonadism; metastatic breast cancer; delayed puberty (males) (e.g. constitutional growth delay)	200 mg/mL intramuscular injection	4 mL/28 days
		50 mg/ 0.5 mL subcutaneous solution autoinjector	5 mL/28 days
testosterone enanthate (Xyosted)	Primary hypogonadism; hypogonadotropic hypogonadism	75 mg/0.5 mL subcutaneous solution autoinjector	5 mL/28 days
		100 mg/ 0.5 mL subcutaneous solution autoinjector	4 mL/28 days
		100 mg capsule	60 capsules/30 days
tootootououo		150 mg capsule	120 capsules/30 days
testosterone undecanoate (Jatenzo,	Primary hypogonadism;	158 mg capsule	120 capsules/30 days
Tlando, Kyzatrex)	hypogonadotropic	198 mg capsule	120 capsules/30 days
Tiando, Ryzatiek)	hypogonadism	200 mg capsule	120 capsules/30 days
		237 mg capsules	60 capsules/30 days
		112.5mg capsules	120 capsules/30 days
methyltestosterone (Methitest)	Primary hypogonadism; hypogonadotropic hypogonadism; metastatic breast cancer; delayed puberty (males) (e.g., constitutional growth delay)	10 mg tablets or capsules	Men: 150 tablets /30 days Women: 600 tablets/30 days

#### **Initial Evaluation**

Generic testosterone cypionate injection, generic testosterone enanthate injection, and generic topical testosterone 1% (generic Androgel 1%), and generic topical testosterone 1.62% pump (generic androgel 1.62% pump) are preferred agents.

- There is no prior authorization required on these preferred generic agents, unless
- Methyltestosterone (Methitest), testosterone (Androderm, Axiron, Natesto, Striant), testosterone 1% (AndroGel, Testim, Vogelxo), testosterone 1.62% (AndroGel, Vogelxo), testosterone 2% (Fortesta), testosterone cypionate (Depo-testosterone), testosterone enanthate (Xyosted), testosterone undecanoate (Jatenzo, Tlando, Kyzatrex) may be considered medically necessary when the following criteria are met:
  - A. A diagnosis of one of the following:
    - 1. Gender dysphoria; OR
    - 2. Delayed puberty in males (e.g. constitutional growth delay); AND
      - i. Age is 14 years or older; **AND**
      - ii. Prescribed by, or in consultation with, an endocrinologist; AND

moda

- iii. Treatment with one of the following has been ineffective, contraindicated, or not tolerated:
  - a. generic testosterone enanthate; OR
  - b. generic testosterone cypionate; **OR**

#### 3. Metastatic breast cancer; AND

- i. Age is 18 years or older; AND
- ii. Prescribed by, or in consultation with, an oncologist; AND
- iii. Treatment with one of the following has been ineffective, contraindicated, or not tolerated:
  - a. Generic injectable testosterone cypionate; OR
  - b. Generic injectable testosterone enanthate; OR

#### 4. Primary or Secondary Hypogonadism; AND

- i. Diagnosis further defined as one of the following:
  - a. <u>Primary hypogonadism</u> (testicular failure) due to: Klinefelter syndrome (KS), cryptorchidism, orchiectomy, vanishing testes syndrome, chemotherapy affecting or radiation to the testes, testicular trauma, torsion, infectious orchitis, HIV infection, anorchia syndrome, or myotonic dystrophy; **OR**
  - b. <u>Secondary hypogonadism</u> (pituitary-hypothalamic hypogonadism) due to hypothalamic or pituitary tumor, iron overload syndromes, idiopathic hypogonadotropic hypogonadism, hyperprolactinemia, head trauma, pituitary surgery, or radiation; **AND**
- ii. (For adults only) <u>Two</u> sub-normal testosterone concentration levels taken on <u>two</u> separate mornings while fasting; **AND**
- iii. Treatment with all of the following has been ineffective, contraindicated, or not tolerated:
  - a. Generic injectable testosterone; AND
  - b. Generic topical testosterone (generic AndroGel)
- II. Testosterone is considered <u>not medically necessary</u> when used for all other conditions, including
  - A. Men with low testosterone concentration and <u>without</u> clinical symptoms and signs consistent with testosterone deficiency. The routine assessment of testosterone level in the absence of hypogonadal symptoms is not advised.
  - B. Men with a single, sub-normal testosterone concentration that is not repeatable per the U.S. Endocrine Society.
  - C. Men with symptoms of hypogonadism, however, present with testosterone level within normal range upon initial presentation.
- III. Testosterone is considered <u>investigational</u> when used for all other conditions, including but <u>not</u> limited to:
  - A. Age-related hypogonadism in adults
  - B. Men with type 2 diabetes mellitus with low testosterone for the purpose of improving glycemic control
  - C. For the healing of fracture



- D. Functional uterine bleed
- E. Treatment of weight loss unrelated to HIV-wasting

#### **Renewal Evaluation**

- Member has received a previous prior authorization approval for a brand testosterone or high-cost generic agent through this health plan or has been established on therapy from a previous health plan; AND
- II. Member has exhibited improvement or stability of disease symptoms from baseline (e.g., improved mood, decreased fatigue, no or diminished signs of gynecomastia, endogenous testosterone levels increasing after stopping therapy, testes enlargement); AND
- III. (For Adults Only) One testosterone level within mid-normal range taken within the last 12 months that indicates improvement from baseline levels (pre-treatment); **AND**
- IV. If diagnosis of **Delayed puberty (e.g. constitutional growth delay):** 
  - a. Has <u>NOT</u> had more than 18 months of treatment.

#### **Supporting Evidence**

- I. Per the 2018 AUA guidelines, diagnosis of hypogonadism should be confirmed prior to initiating testosterone replacement therapy. Testosterone levels should be drawn ideally between 8 and 10 AM while fasting due to the diurnal fluctuation of testosterone and its sensitivity to glucose ingestion. A separate, confirmatory measurement is recommended. Thirty percent of men with an initial testosterone concentration in the hypogonadal range can have a measurement within the normal range on repeat measurement.
- II. The Endocrine Society strongly advises against "trial periods" of testosterone in men with a single sub-normal testosterone concentration and vague symptoms of deficiency.
- III. The benefit of increasing testosterone concentration has only been shown in patients with organic hypogonadism due to disorders of the hypothalamus, pituitary or testes.
- IV. In patients within normal range, or have low testosterone concentration due to age, obesity, or otherwise, the benefit of increased testosterone has not been shown. Rather, in this patient population with low testosterone and an intact gonadal system, increasing testosterone is associated with an increase of certain health risks, including cardiovascular disease. Due to this, the FDA has required manufacturers to label testosterone products warning of the increased risk for heart attack and stroke.
- V. Lower limit of the normal total testosterone (TT) to the CDC standard in healthy, non-obese young men is 264 ng/dL (9.2 nmol/L). The lower limit of normal range is considered to be <150 ng/dL, with a noted normal range of 200 to 400 ng/dL. For adult patients, it is recommended to confirm low T concentrations as 30% of men will present with a normal T concentration value when measured again.
- VI. Testosterone replacement therapy is subject to abuse at doses higher than recommended for approved indications and in combination with other anabolic androgenic steroids. Abuse-related adverse events include cardiac arrest, myocardial infarction, hypertrophic cardiomyopathy, congestive heart failure, hepatotoxicity, and serious psychiatric complaints.

- VII. Guidelines advise to monitor testosterone levels 3-6 months after initiation of therapy and then annually. Serum testosterone concentrations should be brought into the mid-normal range.

  Testosterone levels may vary depending on dosage form.
- VIII. Boys undergo puberty development around the age of 14. Bone age is delayed by 2 years or more in bone maturation in patients with delayed puberty, though not a diagnostic approach but characteristic of disease. Delayed puberty can be treated with short term hormonal therapy by administering testosterone enanthate or cypionate (50 mg IM once monthly) for six months and then reassess endogenous gonadal function and size six months later. Pubertal development was indicated by testicular enlargement and increasing testosterone concentrations after the cessation of therapy. It is unusual for a boy with delayed puberty to require more than two three- to six-month courses of testosterone therapy before spontaneous puberty occurs.
- IX. Pediatric testosterone levels are to be very low or not present as boys may not have functioning testes or without testes. Guidelines recommend testing for other blood tests including LH, FSH, TSH. It is not reasonable nor recommended to require pediatric patients to check multiple blood tests.
- X. Generic injectable testosterone is primarily used in delayed puberty due to amount of reliable data available; other formulations or salts have not been studied in patients under the age of 18 and are otherwise not readily recommended.
- XI. Use of bone age is indicated as characteristic of delayed puberty, but not an absolute indication. The potential adverse effect on bone maturation should be discussed with the patient and parents prior to androgen administration. X-ray of the hand and wrist to determine bone age should be obtained every six months to assess the effect of treatment on the epiphyseal centers.
- XII. Androgens in metastatic breast cancer (women that are 1-5 years postmenopausal advanced inoperable metastatic breast cancer or in premenopausal women who have benefited from oophorectomy with hormone response tumors) is rare, including testosterone use. Androgens were found inferior to high-dose estrogens, even though response rates are high. Additionally, if androgen therapy is required, the preferred formulation is fluoxymesterone.

#### **Investigational or Not Medically Necessary Uses**

- I. Testosterone products are considered not medically necessary when used for conditions or settings listed below:
  - A. Men with low testosterone concentration and without clinical symptoms and signs consistent with testosterone deficiency. The routine assessment of testosterone level in the absence of hypogonadal symptoms is not advised.
  - B. Men with a single, sub-normal testosterone concentration that is not repeatable per the U.S. Endocrine Society.
  - C. Men with symptoms of hypogonadism, however, present with testosterone level within normal range upon initial presentation.
- II. Testosterone products have not been FDA-approved, or sufficiently studied for safety and efficacy for the conditions or settings listed below:
  - A. Age-related hypogonadism



- The role of testosterone replacement to treat the natural decline in serum testosterone common in men over the age of 60, without identified pituitary or hypothalamic disease, is uncertain.
- B. Men with type 2 diabetes mellitus with low testosterone for the purpose of improving glycemic control
- C. For the healing of fracture
- D. Functional uterine bleed
- E. Treatment of weight loss unrelated to HIV-wasting

#### References

- 1. Bhasin S, Brito JP, Cunningham GR, et al. Testosterone Therapy in Men with Hypogonadism: An Endocrine Society Clinical Practice Guideline. J Clin Endocrinol Metab 2018; 103:1715.
- 2. Yeap B, Wu F. Clinical practice update on testosterone therapy for male hypogonadism: Contrasting perspectives to optimize care. Clinical Endocrinology 2019; 56:65. Available at: DOI: 10.1111/cen.13888
- 3. Jatenzo [Prescribing Information]. Clarus Therapeutics, Inc.: Northbrook, IL. March 2019. Available at: https://www.accessdata.fda.gov/drugsatfda\_docs/label/2019/206089s000lbl.pdf
- 4. Crowley, W. F. (2018, July 23). Approach to patient with delayed puberty. Retrieved from UpToDate.
- 5. Snyder, P. J. (2018, April 21). Clinical features and diagnosis of male hypogonadism. Retrieved from UpToDate.
- 6. Tangpricha, V. (2018, August 22). Transgender men: Evaluation and management. Retrieved from UpToDate.
- Swerdloff, R. A Phase 3, Randomized, Active-controlled, Open-label Study of the Safety and Efficacy of Oral Testosterone Undecanoate (TU) in Hypogonadal Men. Retrieved from: https://clinicaltrials.gov/ct2/show/study/NCT02722278
- 8. Gould DC, Petty R, Jacobs HS. The male menopause: does it exist? BMJ 2000;320:858-861.
- National Institute on Aging. Scientific task force to examine usefulness of testosterone replacement therapy in older men. NIH News Release. November 6, 2002. Available at: http://www.nia.nih.gov/NewsAndEvents/PressReleases/PR20021106ScientificTask.htm (access date April 4, 2007).
- 10. Miller KK. Special Articles: Hormones and Reproductive Health. J Clin Endocrinol Metab 2001;86(6):2395-2401.
- 11. Conway AJ, Handelsman DJ, Lording DW, Stuckey B, Zajac JD. Use, misuse and abuse of androgens. MJA 2000; 172:220-224.
- 12. The Formulary Monograph Service, Facts and Comparisons, St Louis, Missouri, 2003.
- 13. Francis S. Greenspan and David G. Gardner eds. Lange Basic and Clinical Endocrinology. 7th ed. McGraw-Hill Companies, Inc.; 2004
- 14. Lui PY, Swerdloff RS, Wang C. Relative testosterone deficiency in older men: Clinical definition and presentation. Endocrinol Metab Clin N Am. 2005;34:957-72.
- 15. Adkins D. Child With Suspected Delayed Puberty. Pediatric Endocrine Society. Available at: <a href="https://pedsendo.org/wp-content/uploads/2020/09/Child-with-suspected-delayed-puberty-final.pdf">https://pedsendo.org/wp-content/uploads/2020/09/Child-with-suspected-delayed-puberty-final.pdf</a>
- 16. Methitest [package insert]. Global Pharmaceuticals. June 2014.
- 17. Android [package insert]. Valeant Pharmaceuticals North America LLC. July 2014.
- 18. Testred [package insert]. Valeant Pharmaceuticals North America LLC. June2014.
- 19. Tlando [package insert]. Antares Pharma, Inc. March 2022.
- 20. Kyzatrex [package insert]. Marius Pharmaceuticals. July 2022.
- 21. Ma, C. X. (2022, April 28). *Treatment approach to metastatic hormone receptor-positive, HER2-negative breast cancer: Endocrine therapy and targeted agents.* Retrieved from UpToDate.

#### Appendix:

I. Testosterone lab monitoring assessment based on dosage form

Dosage Form	Recommendation
Injectable enanthate/cypionate	Adjust dose or frequency if >600 or <350 ng/dL
Transdermal gels	Assess 2-8 hours following application
Transdermal patches	Assess 3-12 hours after application
Buccal bioadhesive tablet	Assess immediately before or after fresh application
Oral undecanoate	Assess 3-5 hours after ingestion with fat-containing meal
Injectable undecanoate	Assess at end of the dosing interval prior to next injection

#### Policy Implementation/Update:

Action and Summary of Changes	Date
Updated Androgel 1% formulation in QL table to read 12.5 mg/actuation	07/2024
Added new medication Tlando capsules. Added methyltestosterone (Methitest) and accompanying indications. Removed Aveed® as it is HCP administered medication. Updated initial criteria to remove including removal of age requirement and pertinent negative cancer assessments in hypogonadism use. Added renewal criteria. Added criteria for delayed puberty in males and metastatic breast cancer. Updated policy name.	09/2022
Change to policy format; added supplementary evidence section; updated references	07/2018
Add methyltestosterone to policy, remove DDID column from QL section	12/2019
Policy created	06/2019



# budesonide (Tarpeyo™)



Policy Type: PA/SP Pharmacy Coverage Policy: UMP258

#### Description

Budesonide (Tarpeyo) is an orally administered corticosteroid indicated to reduce the loss of kidney function in adults with primary immunoglobulin A nephropathy (IgAN) at risk of rapid disease progression.

#### **Length of Authorization**

Initial: Ten monthsRenewal: No renewal

#### **Quantity Limits**

Product Name	Indication	Dosage Form	Quantity Limit
budesonide (Tarpeyo)	Primary Immunoglobulin A Nephropathy (IgAN)	4 mg capsules	120 capsules/30 days

#### **Initial Evaluation**

- Budesonide (Tarpeyo) may be considered medically necessary when the following criteria are met:
  - A. Member is 18 years of age or older; AND
  - B. Medication is prescribed by, or in consultation with, a nephrologist; AND
  - C. A diagnosis of primary immunoglobulin A nephropathy (IgAN) when the following are met:
    - 1. Diagnosis of Primary immunoglobulin A nephropathy (IgAN) has been confirmed by a kidney biopsy; **AND**
    - 2. Member has an eGFR ≥ 35mL/min/1.73 m<sup>2</sup>; AND
    - 3. Documentation of elevated protein levels in urine as indicated by proteinuria  $\geq 1$  g/day or urine protein to creatinine ratio (UPCR) of  $\geq 1.5$  g/g; **AND**
    - 4. Member has been optimized on an ACE inhibitor (e.g., lisinopril, benazepril, etc.) or an ARB (e.g., losartan, olmesartan, valsartan, etc.) at a maximum tolerated dose for at least three months; **AND**
    - 5. Treatment will be used in combination with an ACE inhibitor or ARB; OR
      - Treatment with an ACE inhibitor or ARB has been contraindicated or not tolerated; AND
    - 6. Member has documentation of intolerance or contraindication to generic systemic corticosteroid therapy (e.g., prednisone, prednisolone, methylprednisolone).
- II. Budesonide (Tarpeyo) is considered <u>investigational</u> when used for all other conditions, including but not limited to:
  - A. IgAN in members less than 18 years of age



- B. Secondary IgA Nephropathy
- C. Budesonide (Tarpeyo) used in combination with sparsentan (Filspari)
- D. Focal segmental glomerulosclerosis (FSGS)
- E. Chronic kidney disease (CKD) other than primary IgAN

#### **Renewal Evaluation**

I. N/A – Product not eligible for renewal

#### **Supporting Evidence**

- I. Budesonide (Tarpeyo) is the first therapy FDA approved for the treatment of patients with primary immunoglobulin A (IgA) nephropathy. IgA nephropathy, also known as Berger's disease, is a rare kidney disease that occurs when IgA antibody deposits build up in the kidneys, causing inflammation that damages kidney tissues. The deposits can cause the kidneys to leak blood and protein into the urine. IgA nephropathy complications can include high blood pressure and chronic kidney disease, which can sometimes progress to kidney failure. As such, patients should be managed in consultation with a nephrologist.
- II. Clinical studies NEFIGAN and NeflgArd were conducted in adult patient populations (18 years of age and older). The efficacy and safety of budesonide (Tarpeyo) in pediatric populations is unknown at this time. Additionally, guidelines indicate there is insufficient data currently available to recommend that pediatric IgAN populations be managed as adults.
- III. Budesonide (Tarpeyo) was studied in a phase 3, multicenter, randomized, double-blind, placebo controlled trial (NeflgArd). The trial consisted of two parts. Part A which included a screening period, 9-month treatment period, with a 3-month follow-up (including a 2-week taper) and part B which consisted of a 15-month observational follow-up period where no treatment was given. The primary endpoint of part A was the ratio of urinary protein-creatinine ratio (UPCR) at 9 months following the first dose of study drug compared to baseline. In part B, the primary endpoint assessed the time-weighted average of change in eGFR from baseline.
  - The trial met the prespecified part A primary endpoint based on an interim analysis of 199 randomized patients who had completed the Month 9 visit. The interim analysis showed a 31% reduction in UPCR in patients treated with budesonide (Tarpeyo) 16 mg once daily compared to placebo (95% CI: 16% to 42% reduction; p=0.0001). In the final analysis of 364 patients, the percentage change in UPCR observed at 9 months was consistent with the results in the subset of 199 patients included in the interim analysis.
  - In the final analysis of 364 patients, the trial met the prespecified part B primary endpoint (p<0.0001). The favorable effect of budesonide (Tarpeyo) on eGFR was seen by Month 3 (the earliest assessment) and did not appear to increase in magnitude over two years. At Year 2, there was a 5.9 mL/min/1.73 m2 difference in the mean change from baseline in eGFR between budesonide (Tarpeyo) and placebo (95% CI: 3.3 to 8.5 mL/min/1.73 m2; p<0.0001).
  - The most commonly reported treatment-emergent adverse events during treatment with budesonide (Tarpeyo) were peripheral edema (31 [17%] of 182 patients vs placebo, 7 [4%] of 182 patients), hypertension (22 [12%] vs six [3%]), muscle spasms

(22 [12%] vs 7 [4%] patients), acne (20 [11%] vs 2 [1%]), and headache (19 [10%] vs 14 [8%]).

- IV. In clinical studies participants underwent treatment for budesonide (Tarpeyo) for nine months followed by a two-week dose taper. Given treatment is a course of high dose steroid, dose tapering is recommended to avoid steroid withdrawal syndrome.
- V. KDIGO guidelines indicate IgAN can only be diagnosed with a kidney biopsy. While there are several prognostic scoring tools that have been developed to assist in predicting kidney outcomes of IgAN patients (i.e., MEST-C, International IgAN Prediction Tool, etc.) there are currently are no validated diagnostic serum or urine biomarkers.
- VI. Reduced glomerular filtration rates can be a marker of kidney disease; specifically, those under 35mL/min/1.73 m<sup>2</sup> which can indicate moderate-to-severe kidney disease (stage 3b). Guidelines recommend supportive care for these patients with moderate-to-severe kidney disease as opposed to therapy with corticosteroids.
- VII. The primary focus of IgAN management is optimized supportive care (i.e., blood pressure management, maximally tolerated ACEi/ARBs, lifestyle modification, and reduction of cardiovascular risks). Proteinuria and eGFR are the only validated prognostic serum or urine biomarkers in IgAN. In all types of proteinuric glomerular diseases, including IgAN, higher levels of proteinuria are associated with worse kidney outcomes (acute kidney injury, chronic kidney disease, end stage renal disease, etc.). Reduction in proteinuria, independent of blood pressure control, is associated with improved kidney outcomes. KDIGO guidelines recommend that all patients with proteinuria >0.5 g/d, irrespective of whether they have hypertension, be treated with either an ACEi or ARB to further protect renal function.
- VIII. Patients with IgAN who are at high risk of progressive chronic kidney disease (CKD) despite maximal supportive care are defined as those with proteinuria greater than 0.75 to 1 g/day despite treatment with a maximally tolerated or allowed daily dose of RAS blockade (ACEi/ARB) for ≥ 3 months. Guideline recommendations indicate proteinuria reduction to under 1 g/day as a surrogate marker of improved kidney outcomes in IgAN. Furthermore, a reduction to under 1 g/day is a reasonable treatment target.
- IX. Incremental levels of sustained proteinuria above 1 g/d are associated with marked changes in the risk of loss of kidney function. Reduction of proteinuria, ideally to under 1 g/d, is associated with favorable outcomes. The urinary protein-creatinine ratio (UPCR) has relatively poor correlation with 24-hour urine protein excretion, particularly when proteinuria is over 1 g/d. This makes distinguishing smaller changes in proteinuria (e.g., 1.5 vs 2 g/d) challenging. UPCR cannot be directly compared with a 24-h proteinuria level; however, UPCR gives the ability to overcome possible collection errors and deviations from normal creatinine excretion (e.g., physically active and muscular men). Due to this reason both can be used to assess proteinuria.
- X. Budesonide (Tarpeyo) has not been included in KDIGO guidelines. Currently guidelines recommend enrollment into clinical trials prior to use of corticosteroids or other immunosuppressants. If the benefit outweighs the risk, treatment with prednisone or methylprednisolone is recommended based on limited clinical trial experience. Budesonide (Tarpeyo) was able to show sustained benefit UPCR reduction eGFR maintenance at two years. Other glucocorticoid therapies (prednisone, methylprednisolone, and IV methylprednisolone) have demonstrated similar reductions in proteinuria and have comparable safety profiles to budesonide (Tarpeyo). It is unknown if budesonide (Tarpeyo) is superior to other glucocorticoid



- therapies that could be utilized. Additionally, budesonide (Tarpeyo) is significantly more costly than other glucocorticoid therapies. Of the other alternative agents, mycophenolate Mofetil (MMF) is the preferred option. There is limited clinical data to support the use of other immunosuppressive agents.
- XI. Endpoints from other corticosteroid studies followed patients for up to 10 years. Safety and efficacy of treatment with subsequent courses of budesonide (Tarpeyo) have not been established at this time. Data to support possible retreatment with budesonide (Tarpeyo) is under evaluation in the NefigArd-OLE trial program. Similarly designed trials with long-term safety data have limited total glucocorticoid exposure to six months due to increased risks of treatment-related adverse events (infection risk, impaired glucose tolerance, weight gain, etc.).

#### **Investigational or Not Medically Necessary Uses**

- I. Budesonide (Tarpeyo) has not been FDA-approved, or sufficiently studied for safety and efficacy for the conditions or settings listed below:
  - A. IgAN in members less than 18 years of age
    - i. The use of budesonide (Tarpeyo) has not been evaluated in children. Additionally, while guidelines acknowledge use of immunosuppressants, specifically corticosteroids, are more widespread in children there is a lack of randomized controlled trials and consensus-driven indications for use in pediatric populations. As in adults, children with rapidly progressive IgAN have a poor outcome, and despite limited evidence, this subgroup should be offered treatment with glucocorticoids (usually as methylprednisolone pulses) and cyclophosphamide.
  - B. Secondary IgA Nephropathy
    - i. Secondary IgAN can be attributed to a variety of other disorders including but not limited to cirrhosis and other severe forms of liver disease, celiac disease, HIV infection, monoclonal gammopathy of renal significance (MGRS), seronegative arthritis, etc. While there is no standard of care treatment for IgAN in these patients, therapy should be directed at the underlying primary disease.
  - C. Budesonide (Tarpeyo) used in combination with Sparsentan (Filspari)
  - D. Focal segmental glomerulosclerosis (FSGS)
  - E. Chronic kidney disease (CKD) other than primary IgAN

#### References

- 1. Tarpeyo [Prescribing Information]. Stockholm, Sweden: Calliditas Therapeutics AB. December 2023.
- Lafayette R, Kristensen J, Stone A, et al. Efficacy and safety of a targeted-release formulation of budesonide in patients with primary IgA nephropathy (NeflgArd): 2-year results from a randomised phase 3 trial [published correction appears in *Lancet*. 2023 Sep 9;402(10405):850]. Lancet. 2023;402(10405):859-870.
- 3. Fellström BC, Barratt J, Cook H, et al. Targeted-release budesonide versus placebo in patients with IgA nephropathy (NEFIGAN): a double-blind, randomised, placebo-controlled phase 2b trial. *Lancet*. 2017;389(10084):2117-2127. doi:10.1016/S0140-6736(17)30550-0
- Kidney Disease: Improving Global Outcomes (KDIGO) Glomerular Diseases Work Group. KDIGO 2021 Clinical Practice Guideline for the Management of Glomerular Diseases. Kidney Int. 2021;100(4S):S1-S276. doi:10.1016/j.kint.2021.05.021



- 5. UpToDate, Inc. IgA nephropathy: Clinical features and diagnosis. UpToDate [database online]. Waltham, MA. Last updated February 9, 2022. Available at: http://www.uptodate.com/home/index.html.
- 6. UpToDate, Inc. IgA nephropathy: Treatment and prognosis. UpToDate [database online]. Waltham, MA. Last updated January 3, 2022. Available at: http://www.uptodate.com/home/index.html.
- 7. Pattrapornpisut, P., Avila-Casado, C., & Pattrapornpisut, P., Avila-Casado, P., Avila-Casado, P., Avila-Casado, C., & Pattrapornpisut, P., Avila-Casado, P., Avila-Casado

#### **Related Policies**

Policies listed below may be related to the current policy. Related policies are identified based on similar indications, similar mechanisms of action, and/or if a drug in this policy is also referenced in the related policy.

Policy Name	Disease State
sparsentan (Filspari)	Primary IgA nephropathy; at high risk of progression

#### **Policy Implementation/Update:**

Action and Summary of Changes	Date
Added related policies table. Updated to allow a pathway to coverage through standard criteria.	01/2023
Policy created.	04/2022



### cabozantinib (Cabometyx®, Cometriq®) UMP POLICY



Policy Type: PA/SP Pharmacy Coverage Policy: UMP010

### Split Fill Management\* [Applies to Cabometyx ONLY]

#### **Description**

Cabozantinib (Cabometyx, Cometriq) is an orally administered tyrosine kinase inhibitor of RET, MET, VEGFR1/2/3, KIT, TRKB, FLT3, and TIE2.

#### **Length of Authorization**

Initial: Three monthsRenewal: 12 months

#### **Quantity limits**

Product Name	Dosage Form	Indication	Quantity Limit*
	20 mg tablet	Advanced and metastatic renal cell carcinoma (aRCC)	30 tablets/30 days
cabozantinib (Cabometyx®)	40 mg tablet	Progressive or metastatic Hepatocellular (Liver) carcinoma (HCC), in patients previously treated with sorafenib  Advanced or metastatic	30 tablets/30 days
	60 mg tablet	differentiated thyroid carcinoma (DTC) in patients previously treated with vascular endothelial growth factor (VEGF) targeted therapy	30 tablets/30 days
	60 mg per day blister cards	Progressive or metastatic	84 capsules/28 days
cabozantinib (Cometriq®)	100 mg per day blister cards	medullary thyroid carcinoma	56 capsules/28 days
*O atti linita a harda	140 mg per day blister cards		112 capsules/28 days

<sup>\*</sup>Quantity limits are based on recommended daily dose of cabozantinib for each indication; QL exceptions allowed only for dose reductions



#### **Initial Criteria**

- I. **Cabozantinib (Cabometyx)** may be considered medically necessary when the following criteria below are met:
  - A. Treatment is prescribed by, or in consultation with, an oncologist; AND
  - B. The member has a diagnosis of one of the following:
    - 1. Differentiated Thyroid carcinoma (DTC); AND
      - i. Member is 12 years of age or older; AND
      - ii. Disease is locally advanced or metastatic (stage III or IV); AND
      - iii. Member has one of the following subtypes of DTC:
        - a. Papillary thyroid carcinoma; OR
        - b. Follicular thyroid carcinoma; OR
        - c. Hürthle cell thyroid carcinoma; AND
      - iv. The disease is refractory to radioactive iodine (RAI) treatment, or the member is not eligible for radioactive iodine treatment; **AND**
      - v. Member has been previously treated with at least <u>one</u> vascular endothelial growth factor (VEGF) targeted therapy (e.g., Lenvatinib [Lenvima], sorafenib [Nexavar], etc.); **AND**
      - vi. Cabozantinib (Cabometyx) is prescribed as monotherapy; OR
    - 2. Renal cell carcinoma (RCC); AND
      - i. Member is 18 years of age or older; AND
      - ii. Disease is advanced or metastatic (stage III or IV); AND
      - iii. Cabozantinib (Cabometyx) is prescribed as monotherapy; OR
        - a. Prescribed in combination with nivolumab (Opdivo); OR
    - 3. Hepatocellular (Liver) carcinoma (HCC); AND
      - i. Member is 18 years of age or older; AND
      - ii. Disease is progressive or advanced stage or greater (stage III or IV); AND
      - iii. Member has been previously treated with a guideline-recommended firstline systemic therapy (e.g., atezolizumab with bevacizumab, tremelimumab-acti with durvalumab, sorafenib, Lenvatinib, durvalumab alone, pembrolizumab); **AND**
      - iv. Provider attests the member has Child-Pugh class A liver function; AND
      - v. Cabozantinib (Cabometyx) is prescribed as monotherapy
- II. **Cabozantinib (Cometriq)** may be considered medically necessary when the following criteria below are met:
  - A. Member is 18 years of age or older; AND
  - B. Treatment is prescribed by, or in consultation with, an oncologist; AND
  - C. Member has a diagnosis of medullary thyroid carcinoma (MTC); AND
    - 1. Disease is locally recurrent progressive or metastatic (stage III or IV); AND
    - 2. Cabozantinib (Cometriq) is prescribed as monotherapy; [cabozantinib (Cabometyx) should not be used for medullary thyroid carcinoma (MTC)].
- III. Cabozantinib (Cabometyx or Cometriq) is considered <u>investigational</u> when used for all other conditions, including but <u>not limited to</u>:



- A. Adrenocortical carcinoma
- B. Anaplastic Thyroid Cancer
- C. Breast cancer
- D. Cervical Cancer
- E. Cholangiocarcinoma
- F. Colorectal cancer
- G. Head and neck cancer
- H. Merkel cell carcinoma and skin cancer
- I. Multiple myeloma, acute myeloid leukemia
- J. Neuroendocrine Tumors
- K. Neurofibromas
- L. Non-small cell lung cancer
- M. Pheochromocytomas and paraganglioma
- N. Prostate cancer
- O. Salivary gland cancer

#### **Renewal Evaluation**

- I. Member has received a previous prior authorization approval for this agent through this Health Plan or has been established on therapy from a previous Health Plan; **AND**
- II. Member is not continuing therapy based off being established on therapy through samples, manufacturer coupons, or otherwise. If they have, initial policy criteria must be met for the member to qualify for renewal evaluation through this Health Plan; **AND**
- III. Provider attests to or provides clinical documentation of response to treatment, such as stabilization of disease or decrease in tumor size or tumor spread; **AND**
- IV. A diagnosis of one the following:
  - A. Differentiated Thyroid Carcinoma (DTC); AND
    - 1. Cabozantinib (Cabometyx) is prescribed as monotherapy; **OR**
  - B. Renal Cell Carcinoma (RCC); AND
    - 1. Cabozantinib (Cabometyx) is prescribed as monotherapy; OR
      - ii. Cabozantinib (Cabometyx) is prescribed in combination with nivolumab (Opdivo); OR
  - C. Hepatocellular Carcinoma (HCC); AND
    - 1. Cabozantinib (Cabometyx) is prescribed as monotherapy; OR
  - D. Medullary Thyroid Carcinoma (MTC); AND
    - i. Cabozantinib (Cometriq) is prescribed as monotherapy

#### **Supporting Evidence**

- I. Given the complexities surrounding diagnosis and treatment choices, targeted drug therapies such as multi-kinase inhibitors must be prescribed by, or in consultation with, an oncologist.
- II. Cabozantinib (Cabometyx) carries three FDA approved indications and is used in the treatment of advanced renal cell carcinoma (RCC) with, or without, nivolumab (Opdivo), hepatocellular carcinoma (HCC) in patients previously treated with sorafenib, and advanced or metastatic differentiated thyroid carcinoma (DTC) patients previously treated with a vascular endothelial growth factor receptor (VEGFR) targeted therapy. Cabozantinib (Cabometyx) should only be



- used for these indications due to its specific formulation, dosing, and packaging differences compared to Cabozantinib (Cometriq).
- III. Efficacy and safety of cabozantinib (Cometriq) and cabozantinib (Cabometyx) has not been established in patients less than 18 years of age diagnosed with medullary thyroid carcinoma (MTC), RCC, and HCC. Only cabozantinib (Cabometyx) has been approved for ages 12 years and older in DTC.
- IV. Multi-kinase inhibitors are considered medically necessary when used as monotherapy. Efficacy and safety have not been studied in combination with other oncology agents with the exception of cabozantinib (Cabometyx) in combination with nivolumab (Opdivo) in the advanced RCC.

#### V. Differentiated thyroid carcinoma (DTC)

- a. DTC is categorized into papillary, follicular, or Hürthle cell cancer subtypes and is unrelated to MTC due to differing pathophysiology, evaluation, and treatment strategies than MTC. Additionally, cabozantinib (Cabometyx) has not been studied for the treatment of MTC.
- b. Cabozantinib (Cabometyx) is FDA approved in patients twelve years of age or older with locally advanced or metastatic DTC that are RAI-refractory or ineligible and have progressed on a prior VEGFR-targeted therapy (lenvatinib and/or sorafenib). Cabozantinib (Cabometyx) was evaluated for efficacy and safety in the treatment of DTC via a double-blind, placebo-controlled trial (COSMIC-311). Although the COSMIC-311 trial did not meet one of its co-primary endpoints of statistically significant objective response rate in the first 100 randomized patients versus placebo, the other co-primary endpoint, progression-free survival (PFS) in all patients, was met. Cabozantinib (Cabometyx) significantly reduced the risk of disease progression or death in the primary PFS analysis compared to placebo (median 11 months vs. 1.9 months [HR 0.22; 95% CI 0.15-0.31; p<0.0001]).</p>
- c. NCCN v3.2021 guidelines for thyroid carcinoma recommend lenvatinib as the first line preferred regimen in advanced or metastatic DTC. Cabozantinib (Cabometyx) received a Category 1 recommendation for patients that had progression on lenvatinib and/or sorafenib for advanced or metastatic DTC.
- d. The recommended dose for cabozantinib (Cabometyx) is 60mg once daily for adults with BSA greater than, or equal to, 1.2 m<sup>2</sup> and 40 mg once daily in pediatric patients 12 years of age and older, with BSA less than 1.2m<sup>2</sup>.

#### VI. Renal Cell Carcinoma (RCC)

- a. The NCCN guidelines have been updated to favor the use of multi-TKI in combination with immune checkpoint inhibitors. Cabozantinib (Cabometyx) in combination with nivolumab (Opdivo) joins lenvatinib in combination with pembrolizumab (Keytruda) as a first-line (category 1) treatment for clear-cell advanced RCC.
  - i. Cabozantinib (Cabometyx) in combination with nivolumab (Opdivo) was studied against sunitinib in a phase 3, randomized, open-label trial (CheckMate-9ER, N=651). PFS was doubled with cabozantinib (Cabometyx) plus nivolumab than with sunitinib (median, 16.6 months vs. 8.3 months; HR 0.51; 95% CI, 0.41 to 064; P<0.0001). Additionally, overall survival (OS) was longer with cabozantinib (Cabometyx) in combination with nivolumab than with sunitinib (HR 0.60; 99% CI, 0.40 to 0.89; P = 0.001).</p>



- b. The NCCN guidelines recommend cabozantinib (Cabometyx) monotherapy as secondline (category 1) treatment in clear-cell advanced RCC and in first-line (category 2A) intermediate or poor-risk clear-cell advanced RCC.
  - i. Cabozantinib (Cabometyx) was evaluated for the treatment of advanced RCC against everolimus in a phase 3 RCT (METEOR study). The open-label trial enrolled 658 patients with clear-cell advanced RCC that have trialed at least one prior anti-angiogenic therapy. Cabozantinib monotherapy showed a statistically significant improvement in progression-free survival, overall survival, and objective response rate compared to everolimus.
  - ii. Additionally, cabozantinib (Cabometyx) monotherapy was evaluated for first line treatment for patients with intermediate or poor risk clear-cell advanced RCC against sunitinib in a phase 2, randomized, open-label trial (CABOSUN, N=157). Cabozantinib significantly prolonged PFS compared to sunitinib (median, 8.6 months vs. 5.3 months; HR 0.48; 95% CI, 0.31 to 074; P=0.0008).

#### VII. Hepatocellular Carcinoma (HCC)

- a. Cabozantinib (Cabometyx) was evaluated in Child-Pugh class A patients with advanced and progressing hepatocellular carcinoma against a placebo. All patients had been previously treated with sorafenib in this phase III trial and had received a maximum of two previous systemic therapies for advanced hepatocellular carcinoma. Overall survival was statistically significantly longer with cabozantinib compared to placebo. (10.2 months vs. 8 months [HR 0.76; CI 0.63-0.92; p=0.005]).
- b. NCCN guideline for HCC was recently updated to include atezolizumab (Tecentriq) and bevacizumab (Avastin) as the preferred first-line therapy (category 1 recommendation). Sorafenib (Nexavar) and lenvatinib (Lenvima) are other recommended monotherapy options for first-line therapy (category 1) in patients with a Child-Pugh Class A score [or class A/B7 for sorafenib], and those who are treatment naïve in the first-line setting. Incidence of hematological, respiratory, and hepatic adverse reactions is significant with atezolizumab and bevacizumab regimen and in many situations, patients discontinue the regimen due to adverse reactions and transition to multi-TKI agents without having progressed on the first-line therapy. Cabozantinib monotherapy received a NCCN Category 1 recommendation along with regorafenib as subsequent-line therapy for patients with Child-Pugh A liver function following disease progression on or after sorafenib. Additionally, lenvatinib and sorafenib are also recommended as subsequentline agents with category 2A NCCN recommendations should there be progression on first-line therapy with atezolizumab and bevacizumab. Other than sorafenib or nivolumab, there is no data to define optimal treatment for those who progress after first-line systemic therapy; therefore, treatment with cabozantinib (Cabometyx) for progressive HCC is recommended based on the clinical benefit limited to patients who progressed on sorafenib.

#### VIII. Medullary thyroid carcinoma (MTC)

a. MTC accounts for 1-2% of thyroid cancers in the United States and is characterized as sporadic or hereditary as part of the multiple endocrine neoplasia type 2 (MEN2) syndrome with elevated calcitonin as a hallmark feature. MTC is not a type of DTC and cabozantinib (Cometriq) shall be used for MTC due to its specific formulary, dosing, and



- packaging differences compared to cabozantinib (Cabometyx). Systemic treatment may be warranted in advanced and metastatic MTC for high volume, symptomatic, or progressive disease.
- b. Cabozantinib (Cometrig) is FDA-approved for the treatment of medullary thyroid carcinoma in adult patients with progressive, metastatic disease in the phase III EXAM trial against a placebo. Patients in the trial had either hereditary, sporadic, or metastatic disease. Fifty nine percent of patients had a RET positive mutation while 40% had unknown RET mutation. Cabozantinib (Cometriq) demonstrated statistically significant median PFS compared to placebo (11.2 months vs. 4 months [ HR: 0.28; 95% CI 0.19-0.40; p<0.001]). The follow up analysis, published in 2017, indicated that cabozantinib did not show a statistically significant difference in overall survival compared to placebo for the overall group of 330 patients; however, in an exploratory assessment of overall survival, cabozantinib showed a statistically significant difference in overall survival for the RET M918T mutation population (44.3 months vs 18.9 months [HR 0.60; CI 0.38-.094; p=0.03]). Cabozantinib and vandetanib received a category 1 preferred recommendation for advanced and metastatic medullary thyroid carcinoma in the NCCN v3.2021 guidelines, regardless of RET-mutation status. Additionally, cabozantinib (Cometriq) remains a preferred (category 1) systemic therapy for recurrent, persistentlocoregional or asymptomatic MTC, wherein genomic testing is not a recommended common practice. Selpercatinib and pralsetinib are FDA-approved in RET-mutated MTC and carry a category 2A recommendation for treatment.

#### **Investigational or Not Medically Necessary Uses**

- I. Cabozantinib (Cabometyx or Cometriq) has not been FDA-approved, or sufficiently studied for safety and efficacy for the conditions or settings listed below:
  - A. Adrenocortical carcinoma
  - B. Anaplastic Thyroid Cancer
  - C. Breast cancer
  - D. Cervical Cancer
  - E. Cholangiocarcinoma
  - F. Colorectal cancer
  - G. Head and neck cancer
  - H. Merkel cell carcinoma and skin cancer
  - I. Multiple myeloma, acute myeloid leukemia
  - J. Neuroendocrine Tumors
  - K. Neurofibromas
  - L. Non-small cell lung cancer
  - M. Pheochromocytomas and paraganglioma
  - N. Prostate cancer
  - O. Salivary gland cancer

<sup>\*</sup> The Moda Split Fill program is a physician-centric, patient engagement program intended to provide enhanced patient and physician support while accomplishing the goals of minimizing waste and avoiding incremental healthcare costs due to medication intolerance and unexpected change or termination of therapy regimen. Under the Split Fill program, the identified

medications are programmed for fills of up to a 14 or 15-day supply for the duration of the first three months (86 or 90 days) of therapy. This program affords additional interactions with a specialty pharmacist, allowing more frequent assessments of side effects and barriers to adherence. Each fill is administered at half of the member cost-share, thereby reducing the economic burden if they must discontinue therapy mid-month.

#### References

- 1. Cometriq [Package Insert]. South San Francisco, CA. Exelixis, Inc. January 2020.
- 2. Cabometyx [Package Insert]. Alameda, CA. Exelixis, Inc. September 2021.
- 3. Brose MS, Robinson B, Sherman SI, et al. Cabozantinib for radioiodine-refractory differentiated thyroid cancer (COSMIC-311): a randomised, double-blind, placebo-controlled, phase 3 trial. Lancet Oncol. 2021;22(8):1126-1138.
- 4. Tuttle, MR. Differentiated thyroid cancer: Overview of management. Updated July 15, 2021. UpToDate, Post TW (Ed), *UpToDate*, Waltham, MA. Accessed March 6, 2022.
- 5. Choueiri TK, Powles T, Burotto M, et al. Nivolumab plus cabozantinib versus sunitinib for advanced renal-cell carcinoma. *N Engl J Med*. 2021;384(9):829-841.
- 6. Choueiri TK, Powles T, Burotto M, et al; CheckMate 9ER Investigators. Nivolumab plus cabozantinib versus sunitinib for advanced renal-cell carcinoma [protocol]. *N Engl J Med*. 2021;384(9):829-841
- 7. Choueiri TK, Hessel C, Halabi S, et al. Cabozantinib versus sunitinib as initial therapy for metastatic renal cell carcinoma of intermediate or poor risk (Alliance A031203 CABOSUN randomised trial): Progression-free survival by independent review and overall survival update. *European Journal of Cancer*. 2018;94:115-125.
- 8. Choueiri TK, Escudier B, Powles T, et al. Cabozantinib versus everolimus in advanced renal cell carcinoma (METEOR): final results from a randomised, open-label, phase 3 trial. *Lancet Oncol.* 2016;17(7):917-927.
- 9. Abou-alfa GK, Meyer T, Cheng AL, et al. Cabozantinib in Patients with Advanced and Progressing Hepatocellular Carcinoma. *N Engl J Med.* 2018;379(1):54-63.
- 10. Schoffski P., Elisei R., Muller S., et al. An international, double-blind, randomized, placebo-controlled phase III trial (EXAM) of cabozantinib in medullary thyroid carcinoma patients with document RECIST progression at baseline. *Journal of Clinical Oncology.* 30.(15). May 2012.
- 11. Elisei R, Schlumberger MJ, Müller SP, et al. Cabozantinib in progressive medullary thyroid cancer [published correction appears in J Clin Oncol. 2014 Jun 10;32(17):1864]. *J Clin Oncol*. 2013;31(29):3639-3646. doi:10.1200/JCO.2012.48.4659
- 12. Tuttle, MR. Medullary thyroid cancer: clinical manifestations, diagnosis, and staging. Updated July 13, 2020. *UpToDate*, Post TW (Ed), UpToDate, Waltham, MA. Accessed March 6, 2022.
- 13. Haugen BR, Alexander EK, Bible KC, et al. 2015 American Thyroid Association Management Guidelines for Adult Patients with Thyroid Nodules and Differentiated Thyroid Cancer: The American Thyroid Association Guidelines Task Force on Thyroid Nodules and Differentiated Thyroid Cancer. *Thyroid*. 2016;26(1):1-133.
- 14. National Comprehensive Cancer Network. Thyroid Carcinoma Version 3.2021. Available at https://www.nccn.org/professionals/physician\_gls/pdf/thyroid.pdf. [Accessed February 22,2022].
- 15. National Comprehensive Cancer Network. Kidney Cancer Version 4.2022. Available at https://www.nccn.org/professionals/physician\_gls/pdf/kidney.pdf. [Accessed February 22, 2022].
- 16. National Comprehensive Cancer Network. Hepatobiliary Cancer Version 5.2021. Available at https://www.nccn.org/professionals/physician\_gls/pdf/hepatobiliary.pdf. [Accessed February 28, 2022].

#### **Related Policies**

Policies listed below may be related to the current policy. Related policies are identified based on similar indications, similar mechanisms of action, and/or if a drug in this policy is also referenced in the related policy.

Policy	Disease State
	Thyroid Carcinoma
Multi-Targeted Tyrosine Kinase Inhibitors	Hepatocellular Carcinoma (HCC)
(Multi-TKI)	Renal Cell Carcinoma (RCC)
	Soft Tissue Sarcoma (STS)
	Endometrial Carcinoma (EC)
selpercatinib (Retevmo™), pralsetinib	RET Fusion-Positive Non-Small Cell Lung Cancer
(Gavreto™)	RET-Mutant Medullary Thyroid Cancer

	RET Fusion-Positive Thyroid Cancer, in those that are radioactive iodine refractory
vandetanib (Caprelsa®)	Locally advanced or metastatic medullary thyroid cancer
	Advanced Renal cell Carcinoma
	Angiomyolipoma of the kidney, tuberous sclerosis syndrome
	Breast cancer, advanced, HR+, HER2 -, in combination with exemestane after failure with letrozole or anastrozole
everolimus (Afinitor®, Afinitor Disperz®)	Neuroendocrine tumor, gastrointestinal, lung or pancreatic, unresectable locally advanced or metastatic
	Subependymal giant cell astrocytom
	Partial seizure, adjunct, tuberous sclerosis syndrome
	Subependymal giant cell astrocytoma
axitinib (Inlyta®)	Advance renal cell carcinoma
	Advance renal cell carcinoma
	Gastrointestinal stromal tumor
sunitinib (Sutent®)	Renal cell carcinoma, adjuvant following nephrectomy
	Neuroendocrine pancreatic tumor

#### Policy Implementation/Update

Action and Summary of Changes	Date
Updated hepatocellular carcinoma criteria to align with recent NCCN guidelines; Cabometyx may be used after any approved first line treatment.	05/2024
Updated policy to separate criteria for Cabometyx and Cometriq. Added criteria for Cabometyx in members 13 years of age and older in DTC. Added criteria for use of Cabometyx in combination with nivolumab in advanced RCC. Added Child-Pugh A liver function status requirement for Cabometyx in HCC given guidelines recommendations. Removed criteria requiring RET-mutation status for MTC. Removal of oncologist requirements upon renewal. Updated supporting evidence and references accordingly. Added anaplastic thyroid cancer, NETS, cervical cancer, NSCLC to E/I. Added Related Policies section.	03/2022
Transitioned criteria to policy format, added hepatocellular carcinoma indication, added age criteria and monotherapy criteria to all indications.	02/2019
Removed step therapy in RCC; Updated renewal language to assess response to therapy	01/2018
Previous Reviews	12/2012



# calcifediol (Rayaldee®)



Policy Type: PA

Pharmacy Coverage Policy: UMP088

#### **Description**

Calcifediol (Rayaldee) is an orally administered prohormone of vitamin D3, calcitriol (1,25-dihydroxyvitamin D3).

#### **Length of Authorization**

Initial: 12 monthsRenewal: 12 months

#### **Quantity limits**

<b>Product Name</b>	Dosage Form	Indication	Quantity Limit	DDID
calcifediol (Rayaldee)	30 mcg ER Capsule	Secondary hyperparathyroidism in Stage 3 or 4 CKD	60 capsules/30 days	195578

#### **Initial Evaluation**

- I. Calcifediol (Rayaldee) may be considered medically necessary when the following criteria below are met:
  - A. Member has a diagnosis of stage 3 (GFR 30-59 mL/min) or stage 4 (GFR 15-29 mL/min) chronic kidney disease (CKD); **AND**
  - B. Member has a diagnosis of secondary hyperparathyroidism (enlarged parathyroid glands due to excessive secretion of parathyroid hormone); **AND**
  - C. Member is not on dialysis; AND
  - D. Member has a 25-hydroxyvitamin D serum level of < 30 ng/mL; AND
  - E. Medication is prescribed by, or in consultation with a nephrologist or endocrinologist; AND
  - F. Treatment with ALL the following has been ineffective, contraindicated, or not tolerated:
    - i. calcitriol (Rocaltrol)
    - ii. paricalcitol (Zemplar)
- II. Calcifediol (Rayaldee) is considered <u>investigational</u> when used for all other conditions, including but not limited to:
  - A. Chronic Kidney Disease (CKD) stages 1, 2 and 5 with hyperparathyroidism
  - B. End Stage Renal Disease (ESRD) on dialysis with hyperparathyroidism
  - C. Secondary hyperparathyroidism without CKD stage 3 or 4 diagnosis



#### **Renewal Evaluation**

- I. Member has <u>not</u> been established on therapy by the use of free samples, manufacturer coupons, or otherwise; **AND**
- II. Member has received a previous prior authorization approval for this agent; AND
- III. Medication is prescribed by, or in consultation with a nephrologist or endocrinologist; AND
- IV. Member has a diagnosis of stage 3 (GFR 30-59 mL/min) or stage 4 (GFR 15-29 mL/min) chronic kidney disease (CKD); **AND**
- V. Member has a diagnosis of secondary hyperparathyroidism (enlarged parathyroid glands due to excessive secretion of parathyroid hormone); **AND**
- VI. Member is **not** on dialysis; **AND**
- VII. Member has exhibited improvement or stability of disease symptoms defined by the following:
  - A. Intact parathyroid hormone (PTH) remains above the treatment goal; AND
  - B. Total 25-hydroxyvitamin D serum level is between < 100 ng/mL; AND
  - C. Serum calcium < 9.8 mg/dL; **AND**
  - D. Serum phosphorous < 5.5 mg/dL

#### **Supporting Evidence**

- I. Calcifediol (Rayaldee) was studied in two identical multicenter, randomized, placebo-controlled, double-blind trials in 429 patients with secondary hyperparathyroidism with stage 3 or 4 CKD and serum concentration of 25-hydroxyvitamin D levels between 10 and 30 ng/mL.
- II. The primary efficacy outcome was the reduction in plasma PTH from baseline when comparing calcifediol (Rayaldee) to placebo which were 33% versus 8% in trial one and 34% versus 7% in trial two by 26 weeks.
- III. There is currently insufficient evidence to suggest that there is a difference between calcifediol ER (Rayaldee) from other vitamin D analogs.
- IV. The treatment goal for intact PTH is patient dependent, and will be defined by the provider. In clinical trials the patient's Rayaldee dose was increased to 60 mcg per day when the intact PTH level was greater than 70 pg/mL, the serum 25-hydroxyvitamin D level was less than 65 ng/mL, and the serum calcium level was less than 9.8 mg/dL.
- V. Stages of CKD

Stage	GFR (mL/min/1.73 m <sup>2</sup>	
1	≥ 90	Normal kidney or high
2	60-89	Mildly reduced kidney function
3 A	45-59	Mild to moderately reduced kidney function
3 B	30-44	Moderate to severely reduced kidney
		function
4	15-29	Severely reduced kidney function
5	<15 or on dialysis	End stage kidney failure (sometimes called
		established renal failure)
Stage 1 or Stage 2 are not considered CKD in the absence of kidney damage		

#### **Investigational or Not Medically Necessary Uses**

I. There is currently limited evidence to suggest safety and/or efficacy with calcifediol (Rayaldee), when used for the treatment of CKD stage 1, 2, and 5, ESRD on dialysis, and secondary hyperarathyoroidism without CKD stage 3 or 4.

#### References

1. Rayaldee [Prescribing Information]. OPKO Pharmaceuticals, LLC. Miami, FL. March 2016.

#### **Policy Implementation/Update:**

Date Created	January 2017
Date Effective	February 2017
Last Updated	October 2019
Last Reviewed	01/2017, 02/2017, 10/2019

Action and Summary of Changes	Date
Criteria was transitioned into policy format with the addition of renewal criteria, investigational section, and supporting evidence.	10/2019



### Calcitonin Gene-Related Peptide (CGRP) Agents UMP POLICY



### Policy Type: PA/SP Pharmacy Coverage Policy: UMP025

#### **Description**

Erenumab (Aimovig), galcanezumab (Emgality), and fremanezumab (Ajovy) are subcutaneous injections of monoclonal antibodies that bind to the calcitonin gene-related peptide (CGRP) receptor or ligand. Rimegepant (Nurtec ODT) and atogepant (Qulipta) are orally administered CGRP receptor antagonists.

#### **Length of Authorization**

- Initial:
  - rimegepant (Nurtec ODT)
    - at a quantity less than, or equal to, 8 tablets per 30 days (categorized as treatment of acute migraine): 12 months
    - at a quantity of 9-16 tablets per 30 days (categorized as migraine preventive treatment, or preventive treatment should be considered prior to use of this quantity): <u>Six months</u>
  - All other agents
    - Six months
- Renewal: 12 months

#### **Quantity limits**

<b>Product Name</b>	Indication	Dosage Form	Quantity Limit	
erenumab	Migraine prophylaxis	70 mg/1 mL autoinjector	1 mL/30 days	
(Aimovig)	iviigi airie propriyiaxis	140 mg/1 mL autoinjector	1 IIIL/ 30 days	
	Migraina prophylovis	120 mg/1 mL autoinjector	Initial: 2 mL (240 mg)/30 days for one fill	
galcanezumab (Emgality)	Migraine prophylaxis	120 mg/1 mL prefilled syringe	<b>Maintenance:</b> 1 mL (120mg)/30 days	
	Episodic cluster	100 mg/1 mL prefilled	3 mL/30 days	
	headache	syringe	3 IIIL/ 30 days	
fremanezumab	Migraine prophylaxis	225 mg/1.5 mL prefilled syringe	1.5 mL/30 days <b>OR</b>	
(Ajovy)		225 mg/1.5 mL autoinjector	4.5 mL per 90-day supply	
rimegepant	Acute migraine treatment	75 mg orally disintegrating	8 tablets/30 days	
(Nurtec ODT)	Migraine prophylaxis	tablet	16 tablets/30 days	
-4		10 mg tablet		
atogepant (Qulipta)	I Migraine prophylaxis	30 mg tablet	30 tablets/30 days	
		60 mg tablet		



#### **Initial Evaluation**

#### **Migraine**

- I. Erenumab (Aimovig), galcanezumab (Emgality), fremanezumab (Ajovy), and atogepant (Qulipta) may be considered medically necessary when the following criteria are met:
  - A. A diagnosis of migraine; AND
  - B. The member is 18 years of age or older; AND
  - C. Medications in this policy will <u>not</u> be used in combination with each other (exception: rimegepant (Nurtec ODT) at a dose of less than or equal to 8 tablets per 30 days); **AND**
  - D. Medication overuse headache has been ruled out as the cause of, or as an aggravating contributor to, the member's migraines or cluster headaches; **AND**
  - E. The member has a history of four or more monthly migraine days; AND
  - F. The member has experienced migraine for one year or longer; AND
  - G. The member has tried and failed, or is intolerant to, prophylactic therapy with at least one agent from two distinct groups listed below: (Note, if a class of agents is contraindicated, a trial and failure of at least two agents from the remaining groups is required.):
    - 1. Group 1: propranolol, metoprolol, atenolol, timolol, nadolol
    - 2. Group 2: amitriptyline, venlafaxine
    - 3. Group 3: topiramate, sodium valproate, divalproex sodium;
    - 4. Group 4: candesartan; AND
  - H. The patient has tried each of the prophylactic therapies at therapeutic doses for at least three months **OR** the member is intolerant of the therapies; **AND**
  - Fremanezumab (Ajovy), erenumab (Aimovig), or galcanezumab (Emgality) is being requested; OR
    - 1. Treatment with fremanezumab (Ajovy), erenumab (Aimovig), **and** galcanezumab (Emgality) has been ineffective, contraindicated, or not tolerated
- II. **Rimegepant (Nurtec ODT)** may be considered medically necessary when the following criteria below are met:
  - A. The request is for less than, or equal to, 8 tablets per 30 days (categorized as treatment of acute migraine); **AND** 
    - 1. Member is 18 years of age or older; AND
    - Two oral, followed by one nasal\*, and one injectable\* serotonin 5-HT1 receptor agonists (i.e., sumatriptan, naratriptan, rizatriptan) have been ineffective, contraindicated, or not tolerated. (<u>Please note</u>: medications notated with an asterisk may require step therapy or non-formulary requirements prior to approval); AND
    - 3. Treatment with ubrogepant (Ubrelvy)\* has been ineffective, contraindicated, or not tolerated; **OR**
  - B. The request is for 9-16 tablets per 30 days (categorized as migraine preventive treatment, or preventive treatment should be considered prior to use of this quantity); **AND** 
    - 1. Criteria I(A)-I(I) above are met



#### **Cluster Headache Prophylaxis**

- III. Galcanezumab (Emgality) may be considered medically necessary when the following criteria are met:
  - A. Diagnosis of cluster headache; AND
  - B. The provider attests the diagnosis is confirmed using the International Classification of Headache Disorders (ICHD) criteria for cluster headache; **AND**
  - C. The member has had an adequate prophylactic therapy trial and failure (considered to be one month or longer), contraindication, or intolerance to verapamil <u>and</u> lithium concurrently or consecutively. (Note, if one is contraindicated, a trial of the other is required.)
- IV. Erenumab (Aimovig), galcanezumab (Emgality), fremanezumab (Ajovy), rimegepant (Nurtec ODT), and atogepant (Qulipta) are considered <u>investigational</u> when used for all other conditions, including but <u>not limited to</u>:
  - A. Chronic cluster headache
  - B. Episodic cluster headache, with the exception of galcanezumab (Emgality)
  - C. Post-traumatic headache
  - D. Pediatric headache or migraine
  - E. Vasomotor symptoms or hot flashes
  - F. Fibromyalgia

#### **Renewal Evaluation**

- I. Member has received a previous prior authorization approval for this agent through this health plan; **AND**
- II. Member is not continuing therapy based off being established on therapy through samples, manufacturer coupons, or otherwise. If they have, initial policy criteria must be met for the member to qualify for renewal evaluation through this health plan; **AND** 
  - A. Diagnosis of migraine; AND
    - 1. Request is for erenumab (Aimovig), galcanezumab (Emgality), fremanezumab (Ajovy), atogepant (Qulipta), or for 9-16 tablets per 30 days of rimegepant (Nurtec ODT); **AND** 
      - The medications in this policy will not be used in combination with each other; AND
      - ii. The member has experienced a response to therapy, defined by a reduction of at least two migraine days per month compared to baseline upon first renewal; **OR** 
        - a. Upon subsequent renewals the member has maintained the initial response or gained further response to therapy; **OR**
    - Request is for less than, or equal to, 8 tablets per 30 days of rimegepant (Nurtec ODT); AND
      - i. The member has experienced a response to therapy (e.g., reduction in symptoms, severity, or duration of migraine)
  - B. Diagnosis of episodic cluster headache; AND
    - 1. The request is for galcanezumab (Emgality) only; AND



- 2. The member has experienced a response to therapy, defined by one of the following:
  - i. A reduction in four weekly cluster headache attacks compared to baseline;
     OR
  - ii. A complete reduction resolution of attacks (e.g., the member has a baseline of 3-4 attacks per week); **AND**
- 3. Provider attests the member continues to need therapy for cluster headache (i.e., the cluster period has not passed, or a trial of therapy taper has been attempted and was unsuccessful).

#### **Supporting Evidence**

- I. There is a lack of safety and efficacy data in pediatrics; however, as of July 2019, clinical trials were underway for injectable CGRP agents in pediatrics.
- II. There is lack of safety and efficacy data when CGRP agents are used concurrently. At acute dosing regimens, use of CGRP oral agents in combination with injectables for prophylaxis can be allowed given contraindications and tolerability challenges with triptans. Higher or frequent oral acute doses in combination with injectable CGRPs is not allowed. Combination use shall NOT be granted, nor should quantity exceptions. Historical studies of agents effecting CGRP have failed in clinical trials due to significant hepatotoxic safety concerns. The safety profile of increased CGRP inhibition is unknown with considerable safety risks at this time.

#### **Acute Migraine Treatment:**

III. After lifestyle modifications, non-pharmacologic therapies, and avoidance of triggers have been employed, pharmacologic therapy may be necessary. To which, triptans have an established safety and efficacy profile for the abortive treatment of migraine. Triptans are the mainstay of therapy and are recommended as first-line treatment by governing bodies and treatment guidelines such as American Academy of Neurology, American Family Physician, and American Headache Society. Triptans are not indicated for the continual prophylactic treatment of migraine.

#### Migraine Prophylaxis:

- IV. In the pivotal trials for the agents listed in this policy, members had a history of four or more monthly migraine days for at least one year. Migraines may have numerous causes and triggers and may be transient in nature; thus, a strong history of migraine is warranted prior to consideration of coverage for CGRP agents.
- V. Medication overuse headache (MOH) is a chronic daily headache or migraine secondary to acute medication in headache prone patients. In general, MOH presents in patients that use analgesics more than two to three days per week. Often, MOHs are refractory to both pharmacologic and non-pharmacologic therapies. The most effective way to treat MOH is to discontinue the overused medications, allow headaches to come back to baseline in number and severity, and then begin treatment with prophylactic therapy. Some of the agents in this policy have been shown to have efficacy in MOH, and others are under evaluation in clinical trials; however, the same considerations in III apply the prescribing cascade should not continue with CGRP agents without first attempting to withdraw as many aggravating or unnecessary therapies if possible.
- VI. Guidelines recommend select beta blockers, antidepressants, anticonvulsants, candesartan, and onabotulinum toxin A as efficacious or probably efficacious (Level A and B, respectively) for the prophylactic treatment of migraine in adults. If onabotulinum toxin A has been listed as a therapy that has been tried and failed this may be used as a qualifier of the two required agents

to meet coverage consideration. Agents not listed specifically above in the policy have lower level, conflicting, or negative evidence. This includes, but is not limited to SSRIs, duloxetine, nortriptyline, cyproheptadine, clonidine, guanfacine, nebivolol, pindolol, carbamazepine, Lisinopril, calcium channel blockers, gabapentin, pregabalin, lamotrigine, oxcarbazepine, clomipramine, telmisartan, and benzodiazepines. Specifically, nortriptyline does not have the same level of efficacy supporting use for migraine prophylaxis as amitriptyline and should not be considered for adequate trials of prophylactic therapy.

- VII. A class review for migraine prophylactic therapies was completed in 2018, with conclusions that are consistent with guideline recommendations. The specific agents listed above, are shown to have the highest level of evidence for safety and efficacy.
- VIII. Guidelines label a "treatment success" as a 50% reduction in migraine after three months of prophylactic therapy utilization. Additionally, some agents take one-to-three months to begin working. If the prophylactic therapies have not been trialed for three months, this does not constitute an adequate trial of that agent. Of note, adverse effects and contraindications may limit ability to utilize an agent, or class of agents, for three months and this should be taken into consideration when determining if criteria coverage has been met.
- IX. In the absence of established differences in efficacy and/or safety amongst CGRP products, fremanezumab (Ajovy), erenumab (Aimovig), and galcanezumab (Emgality) have been chosen as the preferred products in this class. Treatment with, or contraindication to, these products is required prior to approval of others in the setting of chronic migraine.

#### **Cluster Headache:**

- X. Cluster headaches are defined as severe, strictly unilateral pain, orbital, supraorbital, temporal or any combination of these, lasting 15-180 minutes and occurring from once every other day to eight times per day. The pain is associated with ipsilateral conjunctival injection, lacrimation, nasal congestion, rhinorrhea, forehead and facial sweating, miosis, ptosis and/or eyelid edema, and/or with restlessness, or agitation. Cluster periods range from two weeks and three months
- XI. Diagnostic criteria per ICHD3 include at least five attacks fulfilling the criteria in IX, either or both of the following: a sense of restlessness or agitation AND one of the following: conjunctival injections and/or lacrimation, nasal congestion and/or rhinorrhea, eyelid edema, forehead and facial sweating, miosis, and/or ptosis. Additionally, the diagnosis is not better accounted for by another IDHD3 diagnosis.
  - Episodic is defined by the above occurring in periods lasting from seven days to one year, separated by pain free periods of at least three months.
  - Chronic is defined as occurring for one year or longer without remission or with remission periods lasting less than three months
- XII. Like migraine therapy, treatment for cluster headaches include acute/rescue therapy and prophylactic therapy; however, contrary to migraine, prophylactic therapy should be initiated without delay once a cluster headache bout begins.
  - Acute therapies: Level A evidence includes: Supplemental oxygen, subcutaneous sumatriptan, and nasal zolmitriptan. Level B evidence includes: nasal sumatriptan, oral zolmitriptan, and sphenopalatine ganglion stimulation (not yet available in the U.S. outside of clinical trials). Therapies with convincing evidence for efficacy: octreotide, dihydroergotamine nasal spray, somatostatin, and corticosteroids.
  - Prophylactic therapies: Level A evidence: suboccipital steroid injection as a transitional but not long term therapy. Several other therapies have been evaluated; however, available evidence coupled with expert opinion recommendations state verapamil and lithium should be first-line therapy; however, due to the 1-2 week



onset of efficacy, transitional therapy is recommended with oral or subcutaneous steroids.

- XIII. Galcanezumab (Emgality) was evaluated for safety and efficacy in episodic cluster headache. One Phase 3, RCT of 106 adult patients was conducted over eight weeks. This included those with episoidic cluster headache in patients not on other therapies for headache prophylaxis. Patients were allowed to use acute/abortive headache treatment regimens (triptans, oxygen, APAP, NSAIDS). Patients with MOH were excluded. Outcomes included mean change from baseline in weekly cluster headache attach frequency from weeks one to three. Secondary endpoints included percentage of patients who achieved a response (50% or greater reduction from baseline in weekly cluster headache attack frequency) at week three, percentage of participants reporting a score of 1 or 2 on the PGI-I scale, and percentage of participants with suicidal behaviors assessed by C-SSRS.
- XIV. Galcanezumab (Emgality) is indicated for the treatment of episodic cluster headache; however, a requirement of prophylactic therapy is required as prophylactic therapy should be administered without delay in all qualifying patients. Due to lack of long term safety and efficacy data, conventional therapy shall be tried prior to coverage consideration for galcanezumab (Emgality). Although the medication is not FDA approved for chronic cluster headache, there are very limited treatment options in this space beyond the conventional agents listed above. Additionally, there is an increased risk in suicidality in this population. If the medication is providing benefit to the member, as outlined in the criteria, and the clinical paradigm shifts from episodic to chronic cluster benefits and risks of discontinuation or disapproved payment of the medication should be weighed.

#### **Investigational or Not Medically Necessary Uses**

- I. The agents listed in this policy are being investigated for safety and efficacy in some the following indications. Safety and efficacy have not yet been established in all of the following:
  - A. Chronic cluster headache
  - B. Episodic cluster headache, with the exception of galcanezumab (Emgality)
  - C. Post-traumatic headache
  - D. Pediatric headache or migraine
  - E. Vasomotor symptoms or hot flashes
  - F. Fibromyalgia

#### References

- 1. Emgality [Prescribing Information]. Eli Lilly and Company: Indianapolis, IN. June 2018.
- 2. Robbins MS, Starling AJ, Pringsheim TM, Becker WJ, Schwedt TJ. Treatment of Cluster Headache: The American Headache Society Evidence-Based Guidelines. Headache. 2016;56(7):1093-106.
- International Headache Society. Third edition of the International Classification of Headache Disorder (ICHD-3). Available at: <a href="https://ichd-3.org/">https://ichd-3.org/</a>. Published 2018. Accessed on July 3, 2019.
- 4. Skljarevski V, Matharu M, Millen BA, Ossipov MH, Kim BK, Yang JY. Efficacy and safety of galcanezumab for the prevention of episodic migraine: Results of the EVOLVE-2 Phase 3 randomized controlled clinical trial. Cephalalgia. 2018;38(8):1442-1454.
- 5. Stauffer VL, Dodick DW, Zhang Q, Carter JN, Ailani J, Conley RR. Evaluation of Galcanezumab for the Prevention of Episodic Migraine: The EVOLVE-1 Randomized Clinical Trial. JAMA Neurol. 2018;75(9):1080-1088.
- Novartis. A study evaluating the effectiveness of AMG 334 injection in preventing migraine in adults having failed other therapies (LIBERTY). Available from: https://clinicaltrials.gov/ct2/show/NCT03096834. NLM identifier: NCT03096834. Accessed June 26, 2018.
- 7. Dodick DW, Ashina M, Brandes JL, et al. ARISE: A Phase 3 randomized trial of erenumab for episodic migraine. Cephalalgia. 2018;38(6):1026-1037.



- 8. Goadsby PJ, Reuter U, Hallström Y, et al. A Controlled Trial of Erenumab for Episodic Migraine. N Engl J Med. 2017;377(22):2123-2132.
- 9. Tepper S, Ashina M, Reuter U, et al. Safety and efficacy of erenumab for preventive treatment of chronic migraine: a randomized, double-blind, placebo-controlled phase 2 trial. Lancet Neurol. 2017;16(6):425-434.
- 10. Ajovy [Prescribing Information]. Teva Pharmaceuticals: North Wales, PA. February 2020.
- 11. S ilberstein SD, Dodick DW, Bigal ME, et al. Fremanezumab for the Preventive Treatment of Chronic Migraine. N Engl J Med. 2017;377(22):2113-2122.
- 12. Dodick DW, Silberstein SD, Bigal ME, et al. Effect of Fremanezumab Compared With Placebo for Prevention of Episodic Migraine: A Randomized Clinical Trial. JAMA. 2018;319(19):1999-2008.
- 13. Botox [Prescribing Information]. Allergan Inc. Irvine, CA. May, 2018.
- 14. Aimovig [Prescribing Information]. Amgen Inc. and Novartis Pharmaceuticals Corporation: Thousand Oaks, CA and East Hanover, NJ. May, 2018.
- 15. Durham PL. Calcitonin gene-related peptide (CGRP) and migraine. Headache. 2006;46 Suppl 1:S3-8.
- 16. Gilmore B, Michael M. Treatment of acute migraine headache. Am Fam Physician. 2011;83(3):271-80.
- 17. Weatherall MW. The diagnosis and treatment of chronic migraine. Ther Adv Chronic Dis. 2015;6(3):115-23.
- 18. Nurtec ODT [Prescribing Information]. Biohaven Pharmaceuticals. New Haven, CT. March 2020.
- 19. Croop R, Lipton RB, Kudrow D, et al. Oral rimegepant for preventive treatment of migraine: a phase 2/3, randomised, double-blind, placebo-controlled trial. Lancet. 2021;397(10268):51-60.
- 20. Marmura MJ, Silberstein SD, Schwedt TJ. The acute treatment of migraine in adults: the American Headache Society evidence assessment of migraine pharmacotherapies. Headache. 2015;55(1):3-20.
- 21. Gilmore G., Geffen D., Michael M., et al. Treatment of acute migraine headaches. Am Fam Physician. 2011;83(3):271-280.
- 22. American Headache Society. The American Headache Society position statement on integrating new migraine treatments into clinical practice. *Headache: The Journal of Head and Face Pain*. Published online December 10, 2018:head.13456.
- 23. Goadsby PJ, Dodick DW, Ailani J, et al. Safety, tolerability, and efficacy of orally administered atogepant for the prevention of episodic migraine in adults: a double-blind, randomised phase 2b/3 trial. Lancet Neurol. 2020;19(9):727-737.
- 24. Ailani J, Lipton RB, Goadsby J, et al. Atogepant significantly reduces mean monthly migraine days in the phase 3 trial (ADVANCE) for the prevention of migraine. Migraine Trust Virtual Symposium; October 3-9, 2020. (additionally; data on file from Allergan/Abbvie).
- 25. Qulipta [Prescribing Information]. Allergan Pharmaceuticals International Limited, an AbbVie company: Dublin, Ireland. September 2021.

#### **Policy Implementation/Update:**

Action and Summary of Changes	Date
Added Aimovig and Emgality to preferred status and updated to trial of two generic preventive therapies.  Added candesartan to generic preventive options per guideline update. Added trial of Ubrelvy to Nurtec criteria.	07/2024
Removed restriction of combination use with onabotulinum toxin (Botox) based on real world evidence suggesting additive benefit for chronic migraines with no significant safety signals identified.	10/2023
Updated initial approval duration to 6 months for all products and to one year for acute treatment setting.	04/2022
Removed trial of triptan agents upon renewal of Nurtec. Restructured Nurtec requirements to improve clarity.	02/2022
Added migraine requirement in Nurtec; Restructured Nurtec requirements breaking down based on treatment setting (acute tx vs phx) in both initial and renewal; Removed age requirement upon renewal.	10/2021
Addition of new product atogepant (Qulipta) into policy, aligning non-preferred CGRP agents	09/2021
Addition of Nurtec ODT into policy (initial and renewal): reviewing coverage/setting of Nurtec via quantity requested; in migraine prophylaxis section aligned Nurtec ODT with non-preferred CGRP agents. Addition of standard language to renewal criteria addressing use of samples. Updates to supporting evidence.	04/2021
Update to require treatment of Ajovy prior to Aimovig or Emgality in the setting of migraines; effective 02/01/2021	01/2021
Added Ajovy autoinjector to policy	04/2020
Removed PFS and 2-pack of Aimovig from policy as it is no longer available one the market	02/2020
Criteria update: update to reflect preferred galcanezumab (Emgality)	11/2019

Criteria update: Transition from criteria to policy and compilation of all injectable CGRP therapies into one policy. Updated Aimovig quantity limit to 30 days vs 28 to align with other agents. Added comment that these therapies will not be used in combination with one another, clarified prophylactic requirement for migraine indication, reworded renewal criteria. Added Emgality new indication of cluster headache.	07/2019
No changes made	01/2019
Criteria update: Changed onabotulinum toxin requirement to three months versus previous four months of washout. Updated renewal questions to specify a reduction in monthly migraine days by two.	10/2018
Criteria created	10/2018



## cannabidiol (Epidiolex®)



Policy Type: PA

Pharmacy Coverage Policy: UMP011

#### **Description**

Cannabidiol (Epidiolex) is an orally administered cannabinoid.

#### **Length of Authorization**

Initial: Twelve monthsRenewal: Twelve months

#### **Quantity limits**

Product Name	Dosage Form	Indication	Quantity Limit
		Lennox-Gastaut Syndrome Dravet Syndrome	20 mg/kg/day (round up to nearest pack size)
cannabidiol		Tuberous Sclerosis Complex	25 mg/kg/day (round up to nearest pack size)
(Epidiolex)		Lennox-Gastaut Syndrome Dravet Syndrome	20 mg/kg/day (round up to nearest pack size)
		Tuberous Sclerosis Complex	25 mg/kg/day
			(round up to nearest pack size)

#### **Initial Evaluation**

- I. Cannabidiol (Epidiolex) may be considered medically necessary when the following criteria below are met:
  - A. Member is one year of age or older; AND
  - B. Medication is prescribed by, or in consultation with, a neurologist; AND
  - C. Documentation of the member's weight that has been measured in the past three months; **AND**
  - D. Cannabidiol (Epidiolex) <u>will</u> be used in combination with <u>one or more</u> anticonvulsant medications; **AND**
  - E. A diagnosis of one of the following:
    - 1. Lennox-Gastaut Syndrome; OR
    - 2. Tuberous Sclerosis Complex; OR
    - 3. Dravet Syndrome; AND
      - i. Cannabidiol (Epidiolex) will <u>not</u> be used in combination with fenfluramine (Fintepla); **AND**
  - F. Member's seizures are refractory to <u>two</u> or more anticonvulsant medications (e.g., clobazam [Onfi], valproate [Depakote], lamotrigine [Lamictal], levetiracetam [Keppra], rufinamide [Banzel], topiramate [Topamax], felbamate [Felbatol], stiripentol [Diacomit], zonisamide [Zonergan], vigabatrin [Sabril])



- II. Cannabidiol (Epidiolex) is considered <u>investigational</u> when used for all other conditions, including but <u>not limited to</u> the diagnosis of:
  - A. Infantile Spasms
  - B. Other non-FDA approve seizure disorder
  - C. Substance use disorder
  - D. Prader-Willi Syndrome
  - E. Gastrointestinal disorders
  - F. Parkinson's Disease/Essential tremors

#### **Renewal Evaluation**

- I. Member has received a previous prior authorization approval for this agent through this health plan; **AND**
- II. Member is not continuing therapy based off being established on therapy through samples, manufacturer coupons, or otherwise; **AND**
- III. A diagnosis of one of the following:
  - A. Lennox-Gastaut Syndrome; OR
  - B. Tuberous Sclerosis Complex; OR
  - C. Dravet Syndrome; AND
    - 1. Cannabidiol (Epidiolex) will <u>not</u> be used in combination with fenfluramine (Fintepla);
- IV. Documentation of the member's weight that has been measured in the past three months; AND
- V. Cannabidiol (Epidiolex) will continue to be used in combination with at least <u>one</u> other antiepileptic medication (i.e. used as adjunct therapy) such as clobazam, valproate, levetiracetam, rufinamide, topiramate, felbamate, stiripentol, zonisamide, vigabatrin or lamotrigine; **AND**
- VI. Documentation that the member has exhibited improvement or stability of disease symptoms [e.g., reduction in seizure frequency].

#### **Supporting Evidence**

- I. Cannabidiol (Epidiolex) (CBD) is indicated for the treatment of seizures associated with Lennox-Gastaut Syndrome (LGS), Dravet syndrome (DS), or Tuberous Sclerosis Complex (TSC) in patients one year of age and older. It received initial approval for treatment of seizures associated with LGS and DS for patients two years of age and older. This approval was expanded in 2020 to include new indication of seizures associated with TSC in patients one year and older. Additionally, CBD also received approval for expanded age range (one year and older) for patients with LGS and DS.
- II. Differential diagnosis of LGS, DS, or TSC require detailed clinical examination in combination with advanced testing such as MRI, EEG, and genetic screening (SCN1A mutation for DS). Given the complexities of diagnosing and treating these conditions, supervision of treatment by a neurologist is required.



- III. CBD was studied in four Phase 3, double blind, randomized placebo-controlled clinical trials in patients with baseline characteristics of history of use of two or more antiepileptic drugs (AED). Efficacy of CBD for LGS was studied in two randomized, double-blind, placebo-controlled trials in patients aged 2 to 55 years old. Study 1 (N=171) compared a dose of Epidiolex 20 mg/kg/day with placebo, while Study 2 (N=225) used 10 mg/kg/day and 20 mg/kg/day doses with a match with placebo. In both studies, patients had a diagnosis of LGS and were inadequately controlled on at least one AED, with or without vagal nerve stimulation and/or ketogenic diet. The primary efficacy measure in both studies was the percent change from baseline in the frequency (per 28 days) of drop seizures (atonic, tonic, or tonic-clonic seizures) over the 14-week treatment period. At 14 weeks, the median percent change from baseline (reduction) in the frequency of drop seizures was significantly greater for both dosage groups of CBD versus placebo with an observed reduction in drop seizures frequency within 4 weeks of initiating treatment.
- IV. Study 3 (N= 120) assessed efficacy and safety of CBD for the treatment of convulsive seizures (tonic, clonic, atonic, and tonic-clonic) associated with DS in patients refractory to at least 2 AEDs. The median percent change from baseline (reduction) in the frequency of convulsive seizures was significantly greater for CBD 20 mg/kg/day treatment arm as compared to placebo (-39% versus -13%; p= 0.01).
- V. Participants in study 4 (N=224) were aged 1 to 65 years. Cannabidiol (Epidiolex) was evaluated at 25 mg/kg/day (CBD25) and 50 mg/kg/day (CBD50) doses with a matching placebo, for efficacy in treatment of seizures (focal, tonic, clonic, atonic or tonic-clonic) associated with TSC. At 16 weeks cut-off, Percent reduction (per 28 days) in TSC-associated seizure frequency was significantly higher for CBD25 cohort (48.6%) and CBD50 cohort (47.5%) vs placebo (27%; p=0.0009 and p=0.0018, respectively). Ninety-nine percent (N=199) of the patients from the initial 16-week controlled trial elected to continue into a 48-week open-label extension phase, wherein safety of CBD was assessed. Although most common adverse reactions (diarrhea, anorexia and somnolence) were mild to moderate the CBD50 cohort reported higher incidence of AE including liver function impairment (ALT and/or AST elevation).
- VI. CBD can cause dose-related elevations of liver transaminases (ALT and/or AST). In controlled studies for LGS and DS (10 and 20 mg/kg/day dosages) and TSC (25 mg/kg/day), the incidence of ALT elevations above 3 times the upper limit of normal (ULN) was 13% (10 and 20 mg/kg/day dosages) and 12% (25 mg/kg/day dosage) in CBD-treated patients compared with 1% in patients on placebo. Assessment of liver function (ALT, AST, total bilirubin) is recommended prior to initiating treatment with CBD, with dose changes, or with the addition of, or changes in, hepatotoxic medications.
- VII. During clinical trials for all FDA-approved indications, participants received CBD as an adjunct therapy. Majority of participants in these trials were receiving a median of 2 concomitant antiepileptic drugs (AED). Inclusion in clinical trial also required documentation of seizures above the minimum threshold (≥ 8 drop seizures per 28 days for LGS, ≥ 4 convulsive seizures per 28 days for DS, and ≥ 8 seizures per 28 days for TSC). Efficacy and safety of CBD as monotherapy has not been studied and remains unknown.

#### **Investigational or Not Medically Necessary Uses**

I. There are ongoing trials for infantile spasms, substance use disorder, Prader-Willi Syndrome, gastrointestinal disorders, Parkinson's disease/essential tremors, and other seizure disorders, therefore these indications are considered investigational at this time.



#### References

- 1. Epidiolex [Prescribing Information]. Greenwich Biosciences: Carlsbad, CA; July 2020.
- 2. Arzimanoglou A, French J, Blume WT et al. Lennox-Gastaut syndrome: a consensus approach on diagnosis, assessment, management, and trial methodology. *Lancet Neurol*. 2009 Jan;8(1):82-93. PMID: 19081517.
- 3. Gaston TE, Friedman D. Pharmacology of cannabinoids in the treatment of epilepsy. *Epilepsy Behav*. 2017 May;70(Pt B):313-318. E-published ahead of print 2017 Jan 10. PMID: 28087250.
- 4. Kanner AM, Ashman E, Gloss D et al. Practice guideline update summary: Efficacy and tolerability of the new antiepileptic drugs II: Treatment-resistant epilepsy. *Neurology*. 2018; 0: 1-9. E-published ahead of print 2018 Jun 13. PMID: 29898974.
- 5. UpToDate, Inc. Dravet syndrome: Management and prognosis. *UpToDate* [database online]. Last updated September 2017.
- 6. UpToDate, Inc. Epilepsy syndromes in children. UpToDate [database online]. Last updated July 2018.
- 7. Wirrell EC, Laux L, Donner E et al. Optimizing the Diagnosis and Management of Dravet Syndrome: Recommendations from a North American Consensus Panel. *Ped Neurol*. 2017 Mar; 68:18-34. e3. E published ahead of print 2017 Feb 4. PMID: 28284397.
- 8. Sahebkar F, Thiele E, Bebin EM, Bhathal H et al.; Cannabidiol (CBD) treatment in patients with seizures associated with tuberous sclerosis complex (TSC): a randomized, double-blind, placebo-controlled phase 3 trial (GWPCARE6), 2020, Developmental Medicine and Child Neurology; 62,13; conference abstract.

#### Policy Implementation/Update:

Action and Summary of Changes	Date
Added in Epidiolex 60mg/mL product	10/2020
Updated policy to include new indication for cannabidiol (Epidiolex) for treatment of seizures associated with Tuberous Sclerosis Complex (TSC); updated policy format for consistency of requirements for coverage for each approved indication; added weight-based dosing and quantity limit; renewal criteria and supporting evidence section were updated	10/2020
Policy created	01/2019



# capivasertib (Truqap™)



Policy Type: PA/SP Pharmacy Coverage Policy: UMP301

Split Fill Management\*

#### Description

Capivasertib (Truqap) is an orally administered kinase inhibitor selective for all three isoforms of AKT (AKT1, AKT2, AKT3).

#### **Length of Authorization**

Initial: Six monthsRenewal: 12 months

#### **Quantity Limits**

<b>Product Name</b>	Indication	Dosage Form	Quantity Limit
(Trugan)	Dreast series UED2 resetive UD	160 mg tablets	
	positive, PIK3CA/AKT1/PTEN- mutated, advanced, or metastatic	200 mg tablets	64 tablets/28 days
		160mg Therapy Pack	
		200mg Therapy Pack	

#### **Initial Evaluation**

- I. **Capivasertib (Truqap)** may be considered medically necessary when the following criteria are met:
  - A. Member is 18 years of age or older; AND
  - B. Medication is prescribed by, or in consultation with, an oncologist; AND
  - C. Medication will be used in combination with fulvestrant (Faslodex); AND
  - D. Medication will not be used in combination with any other oncology therapy except for fulvestrant (Faslodex); **AND**
  - E. A diagnosis of advanced or metastatic breast cancer when the following are met:
    - 1. The breast cancer is HR-positive, and HER2-negative; AND
    - 2. Documentation of at least one phosphatidylinositol 3-kinase (*PIK3CA*), serine/threonine protein kinase (*AKT1*), or phosphatase and tensin homolog (*PTEN*)-mutation; **AND** 
      - The member has had disease progression on at least one prior endocrine therapy for advanced or metastatic breast cancer (e.g., letrozole, anastrozole, exemestane, tamoxifen), unless not tolerated or contraindicated: AND
      - ii. The member has had disease progression on, or after, treatment with a CDK4/6 inhibitor (e.g., palbociclib [Ibrance], abemaciclib [Verzenio], ribociclib [Kisqali], etc.), unless not tolerated or contraindicated; OR



- 3. The member has had disease recurrence on or within 12 months of completing endocrine-based (neo)adjuvant therapy (e.g., tamoxifen, anastrozole, exemestane, letrozole), unless not tolerated or contraindicated
- II. Capivasertib (Truqap) is considered <u>not medically necessary</u> when criteria above are not met and/or when used for:
  - A. Second line treatment and beyond in non-altered *PIK3CA/AKT/PTEN*, HR+, HER2-, advanced or metastatic breast cancer
- III. Capivasertib (Truqap) is considered <u>investigational</u> when used for all other conditions, including but not limited to:
  - A. Capivasertib (Truqap) used in combination with oncology therapy other than fulvestrant (Faslodex)
  - B. Capivasertib (Trugap) used to treat cancers other than breast cancer
  - C. Triple negative breast cancer

#### **Renewal Evaluation**

- I. Member has received a previous prior authorization approval for this agent through this health plan or has been established on therapy from a previous health plan; **AND**
- II. Member is not continuing therapy based off being established on therapy through samples, manufacturer coupons, or otherwise. If they have, initial policy criteria must be met for the member to qualify for renewal evaluation through this health plan; **AND**
- III. Disease response to treatment defined by stabilization of disease or decrease in tumor size or tumor spread

#### **Supporting Evidence**

- I. Capivasertib (Truqap) is indicated in combination with fulvestrant for the treatment of adult patients with hormone-positive (HR+), human epidermal growth factor receptor 2 negative (HER2-), locally advanced, or metastatic breast cancer with one or more *PIK3CA/AKT1/PTEN*-alterations following progression on at least one endocrine-based regimen in the metastatic setting or recurrence on or within 12 months of completing adjuvant therapy.
- II. Capivasertib (Truqap) is not FDA approved and has not been studied in patients under 18 years of age. Safety and efficacy in the pediatric/adolescent population remains undetermined.
- III. Given the complexities involved with the diagnosis, treatment approaches, and management of therapy for the indicated population, treatment with capivasertib (Truqap) should be initiated by or in consultation with an oncologist.
- IV. Capivasertib (Truqap) is not FDA approved and has not been well studied in combination with oncolytic therapies other than fulvestrant at this time. Safety and efficacy of monotherapy with capivasertib (Truqap) or in combination with regimens other than fulvestrant remains undetermined.
- V. Capivasertib (Truqap) was studied in combination with fulvestrant in Phase 2 (FAKTION) and Phase 3 (CAPItello-291) 1:1 randomized, double-blind, placebo-controlled trials in 848 patients with advanced or metastatic HR+, HER2- breast cancer. The Phase 3 trial included about 70% of patients refractory to CDK 4/6 inhibitors while the Phase 2 trial included patients refractory to

aromatase inhibitors only. Trial participants were mostly postmenopausal females aged 60 years old with a median of one previous line of therapy for advanced disease. Around 40-45% of patients in both trials had PIK3CA/AKT/PTEN pathway alterations. The primary efficacy outcomes were progression-free survival (PFS) and secondary outcomes included overall survival (OS) and health-related quality of life (HRQoL). In the Phase 3 trial, the primary endpoint, PFS, was statistically significant in favor of capivasertib (Truqap) at 7.3 months vs 3.1 months and OS was not yet reached in the PIK3CA/AKT/PTEN altered population only. In the Phase 2 trial, PFS was 12.8 months vs 4.6 months and median OS was 38.9 months vs 20.0 months in favor of capivasertib (Truqap) in the PIK3CA/AKT/PTEN altered population. HRQoL did not improve or deteriorate significantly in the capivasertib (Truqap) arm, except for worsening diarrhea. The overall confidence in that the therapy brings significant value is low at this time due to unknown impact on overall survival, lack of HRQoL benefit, lack of long-term safety data, and significant safety concerns associated with PI3K inhibitors.

- VI. Documentation of one of the following mutations/alterations is required when considering an appropriate patient candidate for treatment with capivasertib (Truqap): *PIK3CA*, *AKT*, *or PTEN*. The Phase 3 CAPItello-291 clinical trial demonstrated that capivasertib (Truqap) is active in patients with the aforementioned mutations only. A subgroup analysis of the non-altered cohort did not demonstrate statistically significant differences against placebo.
- VII. The CAPItello-291 Phase 3 clinical trial established the place in therapy and population likely to benefit from treatment with capivasertib (Truqap). As such, the place in therapy is as second-line treatment in the recurrent unresectable (advanced) or metastatic breast cancer setting. Treatment with National Comprehensive Cancer Network (NCCN) breast cancer guideline first-line recommended therapies is required prior to capivasertib (Truqap) which includes CKD 4/6 inhibitors in combination with aromatase inhibitors (AI) or fulvestrant. Those with disease recurrence on or within 12 months of completing endocrine-based adjuvant therapy (e.g., tamoxifen, anastrozole, exemestane, letrozole) are also considered appropriate candidates for therapy as this aligns with the inclusion criteria of the CAPItello-291 clinical trial.

#### **Investigational or Not Medically Necessary Uses**

- I. Capivasertib (Truqap) has not been FDA-approved, or sufficiently studied for safety and efficacy for the conditions or settings listed below:
  - A. Second line treatment and beyond in non-altered *PIK3CA/AKT/PTEN*, HR+, HER2-, advanced or metastatic breast cancer
    - i. CAPItello-291 Phase 3 clinical trial established that treatment with capivasertib (Truqap) in patients without the PIK3CA, AKT, or PTEN mutation did not achieve statistically significant difference in PFS against placebo. Due to lack of efficacy, use of capivasertib (Truqap) is considered not medically necessary in this population.
  - B. Capivasertib (Truqap) used in combination with oncology therapy other than fulvestrant (Faslodex)
    - i. Capivasertib (Truqap) is being studied in a Phase 3 trial (NCT04862663; CAPItello-292) in combination with a CDK4/6 inhibitor and fulvestrant in the first line setting for advanced/metastatic breast cancer. Study completion is estimated in 2029. Requests in the first line setting or in combination with a CDK4/6 inhibitor are considered experimental and investigational at this time.
  - C. Capivasertib (Truqap) used to treat cancers other than breast cancer.



 Capivasertib (Truqap) is being studied in a Phase 3 trial (NCT05348577; CAPItello 280) in combination with docetaxel in metastatic castration resistant prostate cancer. Study completion is estimated in 2026. Requests for this indication are considered experimental and investigational at this time.

#### D. Triple negative breast cancer

i. Capivasertib (Truqap) is being studied in a Phase 3 trial (NCT03997123; CAPItello-290) in combination with paclitaxel as first-line treatment for patients with locally advanced or metastatic triple negative breast cancer. The study is estimated to be completed by 03/2024 with data read out in 2024-2025. Requests for this indication are considered experimental and investigational at this time.

#### References

- 1. Trugap. Package Insert. AstraZeneca Pharmaceuticals LP; November 2023.
- National Comprehensive Cancer Network. Breast Cancer. NCCN. January 25, 2024. Accessed March 8, 2024. https://www.nccn.org/professionals/physician\_gls/pdf/breast.pdf
- Turner NC, Oliveira M, Howell SJ, et al. Capivasertib in Hormone Receptor-Positive Advanced Breast Cancer. N Engl J Med. 2023;388(22):2058-2070. doi:10.1056/NEJMoa2214131
- 4. Howell SJ, Casbard A, Carucci M, et al. Fulvestrant plus capivasertib versus placebo after relapse or progression on an aromatase inhibitor in metastatic, oestrogen receptor-positive, HER2-negative breast cancer (FAKTION): overall survival, updated progression-free survival, and expanded biomarker analysis from a randomised, phase 2 trial. Lancet Oncol. 2022;23(7):851-864. doi:10.1016/S1470-2045(22)00284-4
- 5. Jones RH, Casbard A, Carucci M, et al. Fulvestrant plus capivasertib versus placebo after relapse or progression on an aromatase inhibitor in metastatic, oestrogen receptor-positive breast cancer (FAKTION): a multicentre, randomised, controlled, phase 2 trial. Lancet Oncol. 2020;21(3):345-357. doi:10.1016/S1470-2045(19)30817-4

#### **Related Policies**

Policies listed below may be related to the current policy. Related policies are identified based on similar indications, similar mechanisms of action, and/or if a drug in this policy is also referenced in the related policy.

Policy Name	Disease state
alpelisib (Piqray, Vijoice)	Breast cancer, HR+, HER2-, PIK3CA+, advanced or metastatic
Cyclin-Dependent Kinase (CDK) 4/6 Inhibitors	Breast cancer, HER2-, HR+, advanced or metastatic
elacestrant (Orserdu)	Breast cancer, HR+, HER2-, ESR-1+, advanced or metastatic

#### Policy Implementation/Update:

Action and Summary of Changes	Date
Policy created	05/2024

<sup>\*</sup> The Moda Split Fill program is a physician-centric, patient engagement program intended to provide enhanced patient and physician support while accomplishing the goals of minimizing waste and avoiding incremental healthcare costs due to medication intolerance and unexpected change or termination of therapy regimen. Under the Split Fill program, the identified medications are programmed for fills of up to a 14 or 15-day supply for the duration of the first three months (86 or 90 days) of therapy. This program affords additional interactions with a specialty pharmacist, allowing more frequent assessments of side effects and barriers to adherence. Each fill is administered at half of the member cost-share, thereby reducing the economic burden if they must discontinue therapy mid-month.



### caplacizumab-yhdp (Cablivi®) #ArrayRx **UMP POLICY**



Policy Type: PA/SP Pharmacy Coverage Policy: UMP012

#### Description

Caplacizumab-yhdp (Cablivi) is a von Willebrand factor (vWF) - directed antibody fragment (called a Nanobody) that inhibits the interaction between vWF and platelets, thereby reducing both vWFmediated platelet adhesion and platelet consumption.

#### **Length of Authorization**

 Initial: 30 days Renewal: 28 days

#### **Quantity limits**

Dosage Form	Indication	Quantity Limit	DDID
Initial Request			
11mg vial	аТТР	30 vials/30 days	205773
Renewal Request			
11mg vial	аТТР	28 vials/28 days	205773

#### **Initial Evaluation**

- Caplacizumab-yhdp (Cablivi) may be considered medically necessary when the following criteria below are met:
  - A. Member is an adult age 18 and over; AND
  - B. Prescribed in consultation with a hematologist; AND
  - C. First administration will be done as an inpatient intravenous bolus infusion under the supervision of a healthcare professional; AND
  - D. Caplacizumab (Cablivi) will be continued for 30 days beyond the last plasma exchange; AND
  - E. A diagnosis of acquired thrombotic thrombocytopenic purpura (aTTP) when the following are met:
    - 1. Member has thrombocytopenia and microscopic evidence of red blood cell fragmentation (e.g. schistocytes); AND
    - 2. Taken in a regimen that includes both plasma exchange and an immunosuppressant (i.e. Rituximab, glucocorticoids); AND
    - 3. One of the following:
      - A suppressed or deficient level of ADAMTS13\*
      - ii. A PLASMIC score to indicate an intermediate to high risk of ADAMTS13 deficiency, defined as a level less than or equal to 10% (5 to 7 points).
      - iii. Presentation of severe features, including, but not limited to the following:
        - a. Neurologic findings such as seizures, focal weakness, aphasia, dysarthria, confusion, coma
        - b. Symptoms suggesting encephalopathy



- c. High serum troponin levels
- II. Caplacizumab (Cablivi) is considered <u>not medically necessary</u> when criteria above are not met and/or when used for:
  - A. Adjunct to treatments of thrombocytopenia other than plasma exchange and immunosuppressant.
- III. Caplacizumab (Cablivi) is considered <u>investigational</u> when used for all other conditions, including but not limited to:
  - A. Idiopathic thrombocytopenia
  - B. Hereditary thrombotic thrombocytopenic purpura (TTP)
  - C. Drug-induced thrombotic microangiopathy
  - D. Hemolytic uremic syndrome
  - E. Complement-mediated TMA
  - F. Diarrheal hemolytic uremic syndrome
  - G. Thrombocytopenia in pregnancy

#### **Renewal Evaluation**

- I. Member has received caplacizumab (Cablivi) in combination with plasma exchange and immunosuppressive therapy for 30 days beyond the last plasma exchange; **AND**
- II. Member has documented signs of persistent underlying disease with documentation of suppressed ADAMTS13 activity level; **AND**
- III. Treatment will be extended one-time for a maximum of 28 days following the initially approved treatment course; **AND**
- IV. Patient has not experienced more than 2 recurrences\* while on caplacizumab (Cablivi).

#### **Supporting Evidence**

- I. Caplacizumab (Cablivi) was studied and approved for the treatment of aTTP combination with plasma exchange and immunosuppressant in adult subjects age 18 years and older, under the supervision of a medical specialist.
- II. Initial administration is performed as an inpatient, by intravenous bolus infusion, followed by subcutaneous injection. There is the potential for outpatient self-administration of subcutaneous injection, especially following the discontinuation of plasma exchange.
- III. Diseases of thrombotic microangiopathy have varied etiologies and rule-out of differential diagnoses is important to determine effective and safe therapy. In practice, most hospitals do not have access to on-site testing for ADAMTS13 level. Results are typically delayed by use of off-site laboratories for confirmation as standard therapy is initiated.
  - An ADAMTS13 level is of less than ten percent would indicate a severe case;
  - Laboratory outcome may be pending at time of initial authorization request;
  - Laboratory outcome of ADAMTS13 is required upon renewal request.



- IV. The PLASMIC scoring system is a validated diagnostic tool used to discriminate between the likelihood of ADAMSTS13 deficiency and other potential causes of microangiopathic hemolysis.
  - Scoring
    - i. Low risk category
      - 1. Score of 0-4
      - 2. Indicates a risk of severe ADAMTS13 deficiency (levels less than or equal to 10%) in 4.3%.
    - ii. Intermediate risk category
      - 1. Score of 5-6
      - 2. Indicates a 56.8% likelihood of severe ADAMTS13 deficiency involvement.
    - iii. High risk category
      - 1. Score of 7
      - 2. Indicates a 96.2% likelihood of severe ADAMTS13 deficiency
  - Pre-existing liver or renal disease can falsely lower PLASMIC score.
- V. Standard therapy of plasma exchange is initiated as soon as possible to mitigate the progressive course of neurologic deterioration, cardiac ischemia, irreversible renal failure and death.
- VI. Treatment of initial acute episode with caplacizumab (Cablivi) is continued for at least 30 days following the last plasma exchange.
- VII. \*Terminology used in the setting of aTTP include the following:
  - Response: normalization or stabilization of platelet count with plasma exchange.
  - Remission: maintenance of normal platelet count for 30 days after stopping plasma exchange.
  - Relapse: recurrence of TTP following remission.
  - Exacerbation: recurrent thrombocytopenia within 30 days of stopping plasma exchange
- VIII. The extension of treatment in the event of relapse may be considered when member experiences one of the following:
  - A return of the clinical signs and symptoms of aTTP;
  - Deficient ADAMTS13 level.

#### **Investigational or Not Medically Necessary Uses**

- I. Include but are not limited to: Idiopathic thrombocytopenia, hereditary thrombotic thrombocytopenic purpura (TTP), drug-induced thrombotic microangiopathy, hemolytic uremic syndrome, complement-mediated TMA, thrombocytopenia in pregnancy
  - A. Diseases of thrombotic microangiopathy have varied etiologies and effective therapies.
  - B. Acquired thrombolic thrombocytopenia purpura is due to severely deficient levels of protease ADAMTS13, which manages thrombotic microangiopathy by limiting uncleaved vWF. Uncleaved vWF cause platelet consumption and thrombic microangiopathy by adhesion to platelets.
  - C. Caplacizumab (Cablivi) prevents adhesion between vWF and platelets.

#### References

1. Cablivi [prescribing information]. Cambridge, MA: Genzyme Corporation; February 2019.



- 2. FDA approves first therapy for the treatment of adult patients with a rare blood clotting disorder. https://www.fda.gov/NewsEvents/Newsroom/PressAnnouncements/ucm630851.htm
- 3. UpToDate, Inc. Acquired TTP: Clinical manifestations and diagnosis. UpToDate [Online Database]. Waltham, MA. Last updated April 23, 2018. Available from: http://uptodate.com/home/index.html. Accessed February 12, 2019.
- 4. UpToDate, Inc. Acquired TTP: Initial treatment. UpToDate [Online Database]. Waltham, MA. Last updated February 7, 2019. Available from: http://uptodate.com/home/index.html. Accessed February 12, 2019.
- 5. Scully M, Cataland SR, Peyvandi F, et al. Caplacizumab treatment for acquired thrombotic thrombocytopenic purpura. NEJM; Jan 2019; 380(4): 335-46.
- 6. Duggan, S. Caplacizumab: First global approval. Drugs; Oct 2018; 78:1639-1642.
- 7. George, JN. Thrombotic thrombocytopenic purpura. NEJM; 2006; 354:1927-35.
- 8. Sadler, JE. Pathophysiology of thrombotic thrombocytopenic purpura. Blood; Sept 2017; 130(10): 1181-88..
- 9. Bendapudi PK, et al. Derivation and external validation of the PLASMIC score for rapid assessment of adults with thrombotic microangiopathies: a cohort study. Lancet Hematology 2017;4:e157-64
- 10. Williams LA, Marques MB, Pathology Consultation of the Diagnosis of Thrombotic Microangiopathies (TMAs), Am J Clin Pathol February 2016;145:158-165 DOI: 10.1093/AJCP/AQV086

Date Created	March 2019
Date Effective	May 2019
Last Updated	
Last Reviewed	

Action and Summary of Changes	Date



# capmatinib (Tabrecta™)



Policy Type: PA/SP Pharmacy Coverage Policy: UMP189

Split Fill Management\*

#### Description

Capmatinib (Tabrecta) is an orally administered tyrosine kinase inhibitor (TKI) that targets mesenchymal-epithelial transition (MET) receptor.

# **Length of Authorization**

N/A

#### **Quantity Limits**

Product Name	Product Name Indication		Quantity Limit
	Metastatic Non-Small Cell Lung Cancer with a	200 mg tablets	142 to bloto /20 dovo
capmatinib (Tabrecta)	mutation that leads to MET exon 14 skipping	150 mg tablets	112 tablets/28 days

#### **Initial Evaluation**

I. Capmatinib (Tabrecta) is considered <u>investigational</u> when used for all conditions, including but not limited to Non-Small Cell Lung Cancer.

# **Renewal Evaluation**

I. N/A

### **Supporting Evidence**

- I. Capmatinib (Tabrecta) is the first therapy FDA-approved for NSCLC with a mutation that leads to MET 14 exon 14 skipping. Other therapies that may be used in this setting include tepotinib (Tepmetko), crizotinib (Xalkori®), platinum-based doublet chemotherapy with or without bevacizumab, and/or immunotherapy (e.g., nivolumab, pembrolizumab); however, available data is limited and response in this population is generally poor.
- II. Capmatinib (Tabrecta) is FDA-approved in the metastatic setting. It was evaluated in GEOMETRY mono-1, an open-label, Phase 2, multi-cohort, single-arm trial. Patients with METex14 skipping mutation or MET-amplified disease across various treatment settings (e.g., treatment naïve vs pretreated) were included. Initial FDA-approval under accelerated pathway, was based on those with METex14 skipping mutation only, Cohorts 4 and 5b. Cohort 4 patients were previously treated with one or two lines of therapy and Cohort 5b included treatment-naïve patients.



- Patients had MET-dysregulated advanced NSCLC, with absence of EGFR or ALK mutations. Full FDA approval was granted based on additional data from Cohorts 6 and 7. Cohort 6 patients were previously treated, with majority receiving one prior line of therapy and Cohort 7 patients were treatment naïve. Cohorts 6 and 7 included patients with METex14 skipping mutation.
- III. Primary efficacy outcomes were Overall Response Rate (ORR) and Duration of Response (DoR). Secondary outcomes were Progression-free Survival (PFS) and Overall Survival (OS); however, quality of the evidence is considered low given the lack of comparator and open-label trial design, as well as lack of clinically meaningful outcomes in morbidity, mortality, and quality of life. Capmatinib (Tabrecta) was FDA-approved under the accelerated approval pathway based on ORR and DoR. Conversion to regular FDA approval was based on additional ORR and DoR data for 63 patients as well as an additional 22 months of follow up. Despite receiving regular FDA approval, the medication efficacy continues to remain uncertain. There a several trials underway for NSCLC and other cancer types.
- IV. The safety of capmatinib (Tabrecta) is based on patients from all cohorts (n=334). There were 37% of patients that were exposed to therapy for at least six months and 22% were exposed for at least one year. The most common adverse events include peripheral edema, nausea, fatigue, vomiting, dyspnea, and anorexia.
- V. Serious adverse events occurred in 53% of patients and included dyspnea, pneumonia, pleural effusion, physical health deterioration, and peripheral edema. These events occurred in at least 2% of patients, and there was one case of fatal pneumonitis. There are no contraindications. Capmatinib (Tabrecta) showed a 54% dose interruption rate, a 23% dose reduction rate, and a 16% permanent discontinuation rate due to adverse events.
- VI. As of January 2023, The National Comprehensive Cancer Network (NCCN) treatment guideline for NSCLC with a mutation that leads to MET exon 14 skipping give capmatinib (Tabrecta) a Category 2A, preferred recommendation. Tepotinib (Tepmetko) is also a preferred, Category 2A recommended treatment option. Crizotinib (Xalkori) has a Category 2A recommendation, useful in certain circumstances. These circumstances are not defined in the guideline.
- VII. Insight from oncology specialists indicate that the diagnosis of stage IV metastatic disease can include intra-pulmonary (disease contained within the lungs) and extra-pulmonary (disease spread to organs outside the lungs) metastases. Intra-pulmonary metastases are typically staged as M1a and described as one of the following situations: separate nodule in the other lung, pleural or pericardial nodules, or malignant pleural or pericardial effusions. The treatment approach for those with intra-pulmonary metastases should be individualized and include surgery and, when surgery is not feasible, standard systemic therapy.

# **Investigational or Not Medically Necessary Uses**

I. Capmatinib (Tabrecta) has not been sufficiently studied for safety and efficacy for any condition to date.

<sup>\*</sup> The Moda Split Fill program is a physician-centric, patient engagement program intended to provide enhanced patient and physician support while accomplishing the goals of minimizing waste and avoiding incremental healthcare costs due to medication intolerance and unexpected change or termination of therapy regimen. Under the Split Fill program, the identified medications are programmed for fills of up to a 14 or 15-day supply for the duration of the first three months (86 or 90 days) of therapy. This program affords additional interactions with a specialty pharmacist, allowing more frequent assessments of side



effects and barriers to adherence. Each fill is administered at half of the member cost-share, thereby reducing the economic burden if they must discontinue therapy mid-month.

#### References

- 1. Tabrecta [Prescribing Information]. Novartis Pharmaceuticals Corporation. East Hanover, NJ. August 2022.
- 2. Awad MM. Impaired c-Met receptor degradation mediated by MET exon 14 mutations in non-small-cell lung cancer. J Clin Oncol. 2016;34(8):879-881.
- 3. Kong-Beltran M, Seshagiri S, Zha J, et al. Somatic mutations lead to an oncogenic deletion of MET in lung cancer. Cancer Res. 2006;66(1):283-289.
- 4. National comprehensive Cancer Network. NCCN Guidelines: Non-small Cell Lung Cancer V1.2023. Available at: <a href="http://www.nccn.org/professionals/physician\_gls/pdf/nscl.pdf">http://www.nccn.org/professionals/physician\_gls/pdf/nscl.pdf</a>. Updated December 22, 2022.
- 5. Sabari JK, Montecalvo J, Chen R, et al. PD-L1 expression and response to immunotherapy in patients with MET exon 14-altered non-small cell lung cancers (NSCLC). Oral presentation presented at: American Society of Clinical Oncology (ASCO) Annual Meeting. June 2-6, 2017; Chicago, IL.
- 6. Drilon A, Clark J, Weiss J, et al. Updated antitumor activity of crizotinib in patients with MET exon 14-altered advanced non-small cell lung cancer. Abstract presented at: IASLC 19th World Conference on Lung Cancer. September 23-26, 2018.
- 7. Novartis. AMCP Formulary Dossier Version 4.1, Tabrecta (capmatinib). May 2020.
- 8. Novartis. Capmatinib (Tabrecta) METex14 Metastatic NSCLC Overview. January 2023.

#### **Related Policies**

Policies listed below may be related to the current policy. Related policies are identified based on similar indications, similar mechanisms of action, and/or if a drug in this policy is also referenced in the related policy.

Policy Name	Disease state
tepotinib (Tepmetko)	Metastatic Non-Small Cell Lung Cancer with a mutation that leads to
tepotinib (repinetko)	MET exon 14 skipping

Action and Summary of Changes	Date
Added supporting evidence for regular FDA approval of capmatinib (Tabrecta) for the treatment of adults with metastatic NSCLC with METex14 skipping mutation, updated references, added related policies section.	02/2023
Added supporting evidence around stage IV metastatic disease and metastases.	10/2021
Policy created	08/2020



# carglumic acid (Carbaglu®)



Policy Type: PA/SP Pharmacy Coverage Policy: UMP211

# **Description**

Carglumic acid (Carbaglu) is an orally administered carbamoyl phosphate synthetase 1 (CPS 1) activator.

#### **Length of Authorization**

- Initial:
  - i. Acute hyperammonemia due to NAGS deficiency: 12 months
  - ii. Chronic hyperammonemia due to NAGS deficiency: 12 months
  - iii. Acute hyperammonemia due PA or MMA: 7 days
- Renewal:
  - i. Acute hyperammonemia due to NAGS deficiency: No renewal
  - ii. Chronic hyperammonemia due to NAGS deficiency: 12 months
  - iii. Acute hyperammonemia due to PA or MMA: No renewal

#### **Quantity Limits**

Product Name	Indication	Dosage Form	Quantity Limit
	Adjunctive therapy for acute hyperammonemia due to NAGS deficiency		250 mg/kg/day
carglumic acid (generic Carbaglu)	Maintenance therapy for chronic hyperammonemia due to NAGS deficiency	200 mg tablet	100 mg/kg/day
	Adjunctive therapy for acute hyperammonemia due to PA or MMA		≤15 kg: 150 mg/kg/day >15 kg: 3.3 g/m²/day
	Adjunctive therapy for acute hyperammonemia due to NAGS deficiency		250 mg/kg/day
carglumic acid (Carbaglu)	Maintenance therapy for chronic hyperammonemia due to NAGS deficiency	200 mg tablet	100 mg/kg/day
	Adjunctive therapy for acute hyperammonemia due to PA or MMA		≤15 kg: 150 mg/kg/day >15 kg: 3.3 g/m²/day

#### **Initial Evaluation**

- I. **Carglumic acid (Carbaglu)** may be considered medically necessary when the following criteria are met:
  - A. Medication is prescribed by, or in consultation with, a metabolic disease specialist; AND



- B. Documentation of member's weight within the past three months; AND
- C. Documentation of baseline ammonia level indicating member has hyperammonemia (ammonia level is above the upper limit of normal based on member's age); **AND**
- D. Treatment with generic carglumic acid (generic for Carbaglu) has been ineffective, contraindicated, or not tolerated; **AND**
- E. A diagnosis of one of the following:
  - 1. Hepatic enzyme N-acetylglutamate synthase (NAGS) deficiency; AND
    - Diagnosis is confirmed by mutation of the NAGS gene via molecular genetic testing; AND
    - ii. The request is for acute treatment of hyperammonemia; OR
    - iii. The request is for chronic treatment of hyperammonemia; **OR**
  - 2. Propionic acidemia (PA) or methylmalonic acidemia (MMA); AND
    - i. The request is for acute management of hyperammonemia; AND
    - ii. Diagnosis is confirmed by enzymatic, biochemical, or genetic testing; AND
    - iii. Documentation of member's height or body surface area (BSA) within the past three months if member's weight is above 15 kg
- II. Carglumic acid (Carbaglu) is considered <u>investigational</u> when used for all other conditions, including but not limited to:
  - A. Chronic treatment (use beyond 7 days) of hyperammonemia due to MMA/PA
  - B. Carbamoyl-Phosphate Synthase I Deficiency
  - C. Ornithine Carbamoyltransferase Deficiency
  - D. Other Urea Cycle disorders

#### **Renewal Evaluation**

- I. Member has received a previous prior authorization approval for this agent through this health plan or has been established on therapy from a previous health plan; **AND**
- II. Member is not continuing therapy based off being established on therapy through samples, manufacturer coupons, or otherwise. If they have, initial policy criteria must be met for the member to qualify for renewal evaluation through this health plan; **AND**
- III. The request is for chronic hyperammonemia due to NAGS deficiency; AND
- IV. Documentation of member's weight within the past three months; AND
- V. Member has exhibited a reduction from baseline in plasma ammonia levels; OR
  - A. Member has maintained a plasma ammonia level within normal range for member's age; **AND**
- V. Treatment with generic carglumic acid (generic for Carbaglu) has been ineffective, contraindicated, or not tolerated.

#### **Supporting Evidence**

I. NAGS deficiency is a rare autosomal recessive genetic disorder caused by mutations of the NAGS gene leading to complete or partial deficiency in the enzyme N-acetylglutamate synthetase

Washington State Rx Services is administered by

- (NAGS). The hepatic enzyme NAGS is necessary to break down nitrogen in the body. NAGS deficiency leads to accumulation of nitrogen in the form of ammonia in the blood (hyperammonemia). In most cases, onset of symptoms occurs at, or shortly following, birth (neonatal period); however, some individuals with NAGS deficiency may not exhibit symptoms until later during infancy, childhood, or even adulthood due to a partial deficiency of the NAGS enzyme. Symptoms of NAGS deficiency may include failure to thrive, poor growth, avoidance of protein from the diet, ataxia, lethargy, vomiting, and/or hypotonia. Severe manifestations include hyperammonemic coma and life-threatening complications.
- II. Because NAGS deficiency is classified as an orphan disease and shares many symptoms with five other rare urea cycle disorders that result in hyperammonemia, diagnosis should be confirmed by genetic testing to verify the mutation in the *NAGS* gene. Furthermore, disease management should be by, or in consultation with, a physician who specializes in metabolic disorders.
- III. Blood ammonia levels should be drawn to ensure the patient has hyperammonemia. Normal blood ammonia levels based on age are outline in the table below:

Age	Normal blood ammonia ranges
0 to 10 days (enzymatic)	170 - 341 mcg/dL
Infants and toddlers [10 days to 2 years] (enzymatic)	68 - 136 mcg/dL
Children [2 years and older]	19 - 60 mcg/dL
Adults	10 - 80 mcg/dL

- IV. According to the FDA label, initial dosing for pediatric and adults with acute hyperammonemia is 100mg/kg/day to 250mg/kg/day. Maintenance for chronic hyperammonemia for pediatrics and adults is 10mg/kg/day to 100mg/kg/day. Dosage should be titrated and/or adjusted to target normal plasma ammonia level for age (referenced above).
- ٧. The safety and efficacy of carglumic acid (Carbaglu) in the treatment of hyperammonemia due to NAGS deficiency was evaluated in a retrospective review of 23 NAGS deficiencient patients (including newborns, pediatrics, and adults) over a median period of 7.9 years (range 0.6 to 20.8 years). Due to the retrospective, unblinded, and uncontrolled nature of this review, formal statistical analyses of the data was not conducted; however, short term efficacy was evaluated using mean and median change in plasma ammonia levels from baseline to days one to three, while persistence of efficacy was evaluated using long-term mean and median change in plasma ammonia level. Thirteen out of 23 patients who received carglumic acid (Carbaglu), had documented ammonia levels prior to treatment initiation and after long-term treatment. All 13 patients had abnormally elevated ammonia levels at baseline with an overall mean baseline plasma ammonia level of 271 micromol/L. For acute treatment, normal ammonia levels were attained on day three of treatment. Long-term efficacy was measured using the last reported plasma ammonia level for each patient (median length of treatment was six years; range one to 16 years). The mean and median ammonia levels were 23 micromol/L and 24 micromol/L, respectively, after a mean treatment duration of eight years.
- VI. For the treatment of acute hyperammonemia due to NAGS deficiency the length of authorization is limited to 12 months. In clinical studies, doses from acute to maintenance treatment of hyperammonemia due to NAGS deficiency were reduced over time. Dose reduction to achieve a maintenance dose was undertaken within days of initiation and took anywhere from one day to 15 days for a dose reduction to be performed in majority of patents (16 of 22 patients). In five patients, it took anywhere from one month to 10 months for the dose

- reduction process. Thus, it is expected that 12 months initial authorization would be sufficient to allow for titration from acute to maintence dosing and renewal would not be necessary.
- VII. Methylmalonic and propionic acidemia (MMA/PA) are autosomal recessive genetic disorders characterized by accumulation of propionic acid and/or methylmalonic acid due to deficiency of methylmalonyl-CoA mutase (MUT) or propionyl-CoA carboxylase (PCC). Patients may present in the first days to weeks of life with acute deterioration of their general clinical condition, metabolic acidosis and hyperammonemia, progressing to coma and death, if untreated. Lateonset cases of MMA and PA may present at any age with a more heterogeneous clinical symptoms. Prognosis is strongly influenced by the duration of coma and peak blood ammonia concentrations and immediate treatment in consultation with a metabolic disease specialist is required. For the treatment of acute hyperammonemia due to MMA or PA, carglumic acid (Carbaglu) is expected to be administered in an inpatient setting due to the severity of presenting symptoms, need for immediate treatment and frequent monitoring.
- VIII. Length of authorization is limited to seven days of treatment which is consistent with how the drug was studied in clinical trials. Acute treatment with carglumic acid (Carbaglu) should be continued until ammonia level is less than 50 micromol/L or for a maximum duration of seven days to attain a normal blood ammonia, whichever is shorter. Efficacy and safety of treating a hyperammonemic episode beyond seven days has not been established. Patients requiring retreatment with Carglumic acid (Carbaglu) for a second hyperammonemic episode and beyond must meet initial criteria.
- IX. Determination of organic acids in urine and the acylcarnitine profile in blood are the most commonly used investigations to detect MMA and PA. Enzymatic studies and/or molecular genetic analyses should be performed to confirm diagnosis. This is ideally performed in specialized laboratories.
- Χ. Carglumic acid (Carbaglu) was studied in one randomized, double-blind, placebo-controlled, multicenter clinical trial to determine efficacy and safety in patients with hyperammonemia due to PA and MMA. Patients were randomized 1:1 to receive carglumic acid (Carbaglu) or placebo for 7 days or until hospital discharge, which ever occurred earlier. A total of 24 patients were evaluated (PA=15, MMA=9) with median age of 8 years (range 4 days to 29 years), and all receiving standard of care, including combination of protein restriction, intravenous glucose, insulin, and/or L-carnitine. Carglumic acid (Carbaglu) was dosed at 150mg/kg/day for patients ≤15 kg or 3.3g/m²/day for patients >15 kg administered by NG tube, G-tube, or oral syringe. Efficacy was determined based on 90 hyperammonemic episodes (42 treated with carglumic acid (Carbaglu) and 48 with placebo). Eligible hyperammonemic episodes were defined as admission to the hospital with a plasma ammonia level ≥70 µmol/L. The primary endpoint was the time from the first dose of drug to the earlier of plasma ammonia level ≤50 µmol/L (normal range) or hospital discharge. The median time to reach the primary endpoint was 1.5 days in the carglumic acid (Carbaglu) arm compared to 2 days in the placebo arm (0.5 day; 95% CI: -1.2,0.1). Throughout the first three days of treatment, a higher proportion of carglumic acid (Carbaglu) treated episodes reached the primary endpoint compared to placebo-treated episodes. At least one adverse reaction was reported during the course of hyperammonemic episodes in 42.2% of hyperammonemic episodes. The most common adverse reactions (≥5%) during hyperammonemic episodes were neutropenia, anemia, vomiting, electrolyte imbalance,

decreased appetite, hypoglycemia, lethargy/stupor, encephalopathy, and pancreatitis/increased lipase.

#### **Investigational or Not Medically Necessary Uses**

- I. Carglumic acid (Carbaglu) has not been FDA-approved, or sufficiently studied for safety and efficacy for the conditions or settings listed below:
  - A. Chronic treatment (use beyond 7 days) of hyperammonemia due to MMA/PA
    - i. Carglumic acid (Carbaglu) is not FDA approved or supported by current clinical guidelines for long-term management of PA or MMA. One low evidence grade, randomized, parallel-group, open-label clinical trial studied carglumic acid (Carbaglu) for long-term treatment of PA and MMA against standard of care. Long term effectiveness was evaluated as a reduction in the number of ER admissions due to hyperammonemia. There was a 51% reduction (p=0.0095) in the number of ER admissions during the two-year observation period. No serious safety concerns reported. Additional randomized clinical trials with clinically meaningful outcomes are required to confirm signals of efficacy.
  - B. Carbamoyl-Phosphate Synthase I Deficiency
  - C. Ornithine Carbamoyltransferase Deficiency
  - D. Other Urea Cycle disorders

#### References

- 1. Carglumic acid (Carbaglu) [Prescribing Information]. Lebanon, NJ: Recordati Rare Diseases Inc. August 2021.
- 2. Center for Drug Evaluation and Research. Application Number: 22-562. Summary Review. 30 July 2009. Available at: https://www.accessdata.fda.gov/drugsatfda\_docs/nda/2010/022562s000sumr.pdf
- 3. Haberle et al. Suggested guidance for the diagnosis and management of urea cycle disorders. *Orphanet Journal of Rare Diseases*. 2012, 7:32.
- 4. National Organization for Rare Disorders (NORD). N-Acetylgluatmate Synthetase Deficiency. Rare Disease Database. Accessed 2 December 2020. Available at: <a href="https://rarediseases.org/rare-diseases/n-acetylglutamate-synthetase-deficiency/">https://rarediseases.org/rare-diseases/n-acetylglutamate-synthetase-deficiency/</a>
- 5. Ammonia. URMC Health Encyclopedia. Accessed 2 December 2020. Available at: <a href="https://www.urmc.rochester.edu/encyclopedia/content.aspx?ContentTypeID=167&ContentID=ammonia">https://www.urmc.rochester.edu/encyclopedia/content.aspx?ContentTypeID=167&ContentID=ammonia</a>
- Baumgartner MR, Hörster F, Dionisi-Vici C, et al. Proposed guidelines for the diagnosis and management of methylmalonic and propionic acidemia. Orphanet J Rare Dis. 2014;9:130. Published 2014 Sep 2. doi:10.1186/s13023-014-0130-8
- 7. Alfadhel M, Nashabat M, Saleh M, et al. Long-term effectiveness of carglumic acid in patients with propionic acidemia (PA) and methylmalonic acidemia (MMA): a randomized clinical trial. Orphanet J Rare Dis. 2021;16(1):422. Published 2021 Oct 11. doi:10.1186/s13023-021-02032-8

Action and Summary of Changes	Date
Added new indication of acute treatment of hyperammonemia due to PA or MMA to initial criteria;	
changed initial authorization for acute hyperammonemia due to NAGS deficiency from 3 to 12 months;	05/2022
changed renewal authorization for acute hyperammonemia due to NAGS deficiency from 12 months to no	05/2022
renewal; updated supporting evidence section and experimental and not medically necessary sections.	

Added criteria of a trial and failure of generic Carbaglu prior to using branded product	12/2021
Transitioned criteria to policy format; Added requirement for weight documentation and supporting evidence section.	12/2020
Criteria created	12/2015



# cenegermin-bkbi (Oxervate®)



# Policy Type: PA

# Pharmacy Coverage Policy: UMP013

#### Description

Cenegermin-bkbj (Oxervate) is a recombinant human eye growth factor ophthalmic solution indicated for the treatment of neurotrophic keratitis.

# **Length of Authorization**

Initial: Eight weeks

• Renewal: Cannot Be Renewed

#### **Quantity limits**

Product Name	Indication	Dosage Form	Quantity Limit*
cenegermin-bkbj	Neurotrophic	0.002% (20 mcg/mL) vial	56mL per 56 days, per eye
(Oxervate)	keratitis	0.002/6 (20 IIICg/IIIL) Viai	Joint per 30 days, per eye

<sup>\*</sup>Quantity limit of 56 mL per 56 days (28 mL/28 days) is sufficient to treat one eye. If both eyes are affected/require treatment, allowance of 112 mL per 56 days (56 mL/28 days) can occur. Treatment is once per lifetime.

#### **Initial Evaluation**

- I. Cenegermin-bkbj (Oxervate) may be considered medically necessary when the following criteria are met:
  - A. Prescribed by, or in consultation with, an ophthalmologist; AND
  - B. A diagnosis of Neurotropic Keratitis; AND
  - C. Antibiotic drops in combination with preservative-free artificial tears has been ineffective, contraindicated, or not tolerated; **AND**
  - D. Member has <u>Stage 2</u> (persistent epithelial defect) or <u>Stage 3</u> (corneal ulceration, corneal perforation, or corneal stromal melting) disease; **AND** 
    - 1. For <u>Stage 2</u> disease: Therapeutic contact lens (scleral lens) have been ineffective, contraindicated, or are not tolerated; **AND**
  - E. Member has NOT received prior therapy with cenegermin-bkbj (Oxervate) in the requested eye in their lifetime.
- II. Cenegermin-bkbj (Oxervate) is considered <u>investigational</u> when used for all other conditions, including but not limited to:
  - A. Treatment duration longer than 8 weeks

#### **Renewal Evaluation**

I. Product not eligible for renewal



#### **Supporting Evidence**

- I. Neurotrophic keratitis (NK) is a rare, degenerative disease of the cornea caused by damage to the trigeminal nerve, which results in reduction/loss of corneal sensitivity, epithelium breakdown, decreased corneal healing, ulceration, melting, and perforation. NK severity is divided into three stages.
  - Stage 1: characterized by epithelial irregularity most commonly in the form of punctate keratopathy without epithelial defect.
  - Stage 2: defined by recurrent or persistent epithelial defects (PED) usually oval in shape and its margins are characteristically smooth and rolled due to impaired epithelial healing. Descemet's membrane folds and stromal edema may be observed.
  - Stage 3: characterized by stromal involvement that appears as a stromal corneal ulcer and stromal edema and infiltrates; this may result in perforation and/or corneal thinning due to stromal melting.
- II. The goal of therapy is to prevent progression of corneal damage and promote healing of the corneal epithelium. Treatment of NK is based on disease severity; however, use of preservative-free artificial tears may help improve the corneal surface at all stages of disease severity. Topical antibiotic eye drops are recommended in eyes with NK at stages 2 and 3 to prevent infection. Nonpharmacological treatments for NK include therapeutic corneal or scleral contact lenses in the event of PED to promote corneal epithelial healing. Surgical treatments are reserved for refractory cases.
- III. Cenegermin-bkbj (Oxervate) was studied in two 8-week, phase II multi-center, randomized, double blind, placebo controlled clinical trials (Study NGF0212 (REPARO) and Study NGF0214) in adult patients with Stage 2 or Stage 3 NK who were refractory to 1 or more conventional nonsurgical treatments. In NGF0212 72% of patients treated with cenegermin-bkbj (Oxervate) achieved complete corneal healing at week 8, as well as 65.2% of patients in Study NGF0214. In patients who were healed after 8 weeks of treatment, recurrences occurred in approximately 20% of patients in Study NGF0212 and 14% of patients in Study NGF0214. Retreatment following recurrence was not assessed in either study.
- IV. Efficacy of cenegermin-bkbj (Oxervate) beyond a single 8-week course of treatment or repeat treatment has not been evaluated.
- V. Cenegermin-bkbj (Oxervate) is packaged in a box of #7 x 1 mL vials and is dosed to a maximum of 1 vial (1 mL) per day for 8 weeks (56 days) per treated eye. If both eyes are being treated, the patient will require two vials (2 mL) each day.

#### **Investigational or Not Medically Necessary Uses**

- I. Neurotrophic Keratitis
  - A. Treatment beyond the initial 8 week duration is considered experimental and investigational due to lack of studies to demonstrate efficacy beyond a single eight week course of treatment.



#### References

- 1. Oxervate [Prescribing Information]. Boston, MA: Dompé US, Inc. October 2019.
- 2. Bonini S, Lambiase A, Rama P, et al. Phase II randomized, double-masked, vehicle-controlled trial of recombinant human nerve growth factor for neutrophic keratitis. *Opthalmology*. 2018;125(9):1332-1343.
- 3. Shaheen B, Bakir M, Jain S. Corneal nerves in health and disease. Surv Opthalmol. 2014;59(3):263-285.
- 4. Mantelli F, Nardella C, Tiberi E, et al. Congenital corneal anesthesia and neurotrophic keratitis: diagnosis and management. *Biomed Res Int.* 2015;2015:805876. Epub Sept. 16, 2015.
- 5. Semeraro F, Forbice E, Romano V, et al. Neurotrophic keratitis. Opthalmologica. 2014;231(4):191-197.
- 6. Sacchetti M, Lambiase A. Diagnosis and management of neurotrophic keratitis. Clin Opthalmol. 2014;8:571-579.
- 7. An Evidence based Approach to the Diagnosis and Treatment of Neurotrophic Keratopathy. CME monograph. Johns Hopkins School of Medicine. March 2020. Available at: <a href="https://hopkinscme.cloud-cme.com/assets/hopkinscme/Presentations/28879/28879.pdf">https://hopkinscme.cloud-cme.com/assets/hopkinscme/Presentations/28879/28879.pdf</a>

Action and Summary of Changes	Date
Clarified renewal language to confirm that this medication cannot be renewed	01/2024
Clarification of QL differences when treating one versus both eyes.	11/2022
Removal of requirement "lack of active ocular infection (bacterial, viral, fungal, or protozoal) and lack of current severe blepharitis and/or severe meibomian gland disease". Removal of "documentation of cause not due to infective or autoimmune keratitis". Removal of required history of use of a topical collagenase inhibitor as this is specific to the management of stromal melting. Broke down requirement of therapeutic contact lens to be specific to Stage 2 NK. Additional requirement assuring member has not received treatment with Oxervate in their lifetime.  Updates to supporting evidence.	04/2021
Policy created	01/2019



# chenodiol (Chenodal®)



Policy Type: PA/SP Pharmacy Coverage Policy: UMP200

#### **Description**

Chenodiol (Chenodal®) suppresses hepatics synthesis of cholesterol and cholic acid, which leads to biliary cholesterol desaturation and gradual dissolution.

## **Length of Authorization**

- Initial: Six months
- Renewal: up to 24 months (Maximum of <u>24</u> fills total)
  - Renewals are approved at six-month intervals

#### **Quantity Limits**

Product Name	Dosage Form	Indication	Quantity Limit
chenodiol (Chenodal)	250mg tablet	radiolucent gallstones	16 mg/kg/day

#### **Initial Evaluation**

- I. Chenodiol (Chenodal) may be considered medically necessary when the following criteria are met:
  - A. Member is 18 years of age or older; AND
  - B. Medication is prescribed by, or in consultation with, a gastroenterologist; AND
  - C. Treatment with ursodiol (for at least six months) has been ineffective, contraindicated, or not tolerated; **AND**
  - D. Member will <u>not</u> have received treatment with chenodiol (Chenodal) for more than <u>two</u> years during their lifetime; **AND**
  - E. Medication will **NOT** be used for prophylaxis; **AND**
  - F. A diagnosis of **radiolucent gallstones** when the following are met:
    - 1. Provider attests that member's symptoms effect quality of life (e.g. biliary colic, pain); **AND**
    - 2. Provider attests that the member is not a candidate for surgery (e.g. laparoscopic cholecystectomy).
- II. Chenodiol (Chenodal) is considered <u>investigational</u> when used for all other conditions, including but not limited to:
  - A. Cerebrotendinous xanthomatosis (CTX)



#### **Renewal Evaluation**

- I. Member has received a previous prior authorization approval for this agent through this health plan; **AND**
- II. Member is not continuing therapy based off being established on therapy through samples, manufacturer coupons, or otherwise. Initial policy criteria must be met for the member to qualify for renewal evaluation through this health plan; AND
- III. Member has not received treatment with chenodiol (Chenodal) for more than a total of **two** years (i.e., the maximum treatment duration is two years during a lifetime); **AND**
- IV. Member has exhibited improvement or stability of disease symptoms [e.g., member doesn't exhibit biliary colic, has a loss of discomfort and pain].

# **Supporting Evidence**

- I. The safety and efficacy of chenodiol (Chenodal) was studied in a double blind, placebo controlled National Cooperative Gallstone Study (NCGS) involving 916 adult patients with radiolucent gallstones who were randomly assigned to the three treatment groups (placebo and chenodiol dosages of 375 mg and 750 mg) and followed for 24 months.
  - The placebo and chenodiol 375mg and 750mg per day treatment groups were associated with a 0.8%, 5.2%, and 13.5% complete stone dissolution, respectively. Chenodiol treatment (750 mg/day) compared to placebo was associated with a significant reduction in both biliary pain and the cholecystectomy rates in the group with floatable stones (27% versus 47% and 1.5% versus 19%, respectively). For patients with small (less than 15 mm in diameter) radiolucent stones, the observed rate of complete dissolution was approximately 20% on 750 mg/day.
- II. The recommended dose range for chenodiol (Chenodal) is 13 to 16 mg/kg/day in two divided doses, or seven tablets a day. A maximum tolerated dose has not been well established.
- III. The use of chenodiol (Chenodal) in pediatric patients has not been established in randomized controlled trials. There is no safety and efficacy data to support the use.
- IV. In the absence of direct comparative trials there is no evidence to conclude that one product is safer or more effective than another. Ursodiol has been the standard of care in this space.
- V. There is a lack of strong scientific evidence from randomized controlled trials supporting safety and efficacy of chenodiol (Chenodal) beyond two years in a lifetime. Chenodiol should be discontinued if there is no response by 18 months.
- VI. Chenodiol (Chenodal) is indicated for patients with radiolucent stones in well-opacifying gallbladders in whom selective surgery would be undertaken except for the presence of increased surgical risk due to systemic disease or age. Surgery (laparoscopic cholecystectomy) is the standard of care for gallstones and offers immediate and permanent stone removal.
- VII. Per the American Association of Family Physician (AAFP) guidelines, no medical therapy aside from pain control is recommended for asymptomatic pigmented or calcified gallstones.
- VIII. When a symptomatic patient is not a candidate for surgery, extracorporeal shock wave lithotripsy is a noninvasive therapeutic alternative, per the AAFP guidelines. Recent studies demonstrated efficacy of extracorporeal shock wave lithotripsy for large common bile duct (CBD) stones followed by ERCP, with results comparable to those of surgery with regard to pain



- relief and duct clearance. Complete clearance of the CBD was achieved in 84.4% of and partial clearance in 12.3% of 283 patients.
- IX. At therapeutic doses, chenodiol suppresses hepatic synthesis of both cholesterol and cholic acid and contributes to biliary cholesterol desaturation and gradual dissolution of radiolucent cholesterol gallstones. Chenodiol has no effect on radiopaque (calcified) gallstones or on radiolucent bile pigment stones.
- X. Ultrasound remains the first line and best imaging modality to diagnose gallstones. A systematic review estimated that the sensitivity was 84% and specificity was 99% better than other modalities. If an ultrasound study is not equivocal for ruling out acute cholecystitis, then a nuclear medicine cholescintigraphy scan, also known as a HIDA scan, can be performed.

#### **Investigational or Not Medically Necessary Uses**

- I. Chenodiol (Chenodal) has not been FDA-approved, or sufficiently studied for safety and efficacy for the conditions or settings listed below:
  - A. Cerebrotendinous xanthomatosis (CTX)
    - i. Two-cohort studies, one for adult patients with a double-blind placebo withdrawal (with CDCA rescue) crossover in patients 16 years of age or older and second will dose titrate pediatric patients (one month of age to less than 16 years of age) into a stable, open-label treatment. The study is still recruiting as of November 2020 and there is a lack of safety and efficacy data to support the use.

#### References

- 1. Chenodal [Prescribing Information]. Retrophin, Inc. San Diego, CA. June 2015.
- 2. S M Grundy, et al. The effects of chenodiol on biliary lipids and their association with gallstone dissolution in the National Cooperative Gallstone Study (NCGS). J Clin Invest. 1984 Apr;73(4):1156-66. doi: 10.1172/JCI111301.
- 3. Jasmin Tanaja, et al. Cholelithiasis. StatPearls Publishing; 2020
- 4. Diehl AK, Sugarek NJ, Todd KH. Clinical evaluation for gallstone disease: usefulness of symptoms and signs in diagnosis. *Am J Med*. 1990;89(1):29-33. doi:10.1016/0002-9343(90)90094-t
- 5. Sherly Abraham, MD, et al. Surgical and Nonsurgical Management of Gallstones. Am Fam Physician. 2014 May 15;89(10):795-802.
- 6. Tandan M, Reddy DN. Extracorporeal shock wave lithotripsy for pancreatic and large common bile duct stones. *World J Gastroenterol*. 2011;17(39):4365–437
- 7. Retrophin, Inc. Study to Evaluate Patients With Cerebrotendinous Xanthomatosis. ClinicalTrials.gov Identifier: NCT04270682

Action and Summary of Changes	Date
Criteria updated to policy format. Removal of assessments on pregnancy or liver disease history. Addition	
of the following: limited treatment with chenodiol (Chenodal) for more than two years during member	11/2020
lifetime; required confirmation that medication will NOT be used for prophylaxis; provider attestation that	11/2020
member's symptoms effect quality of life	
Criteria created	02/2014





# cholic acid (Cholbam®)



Policy Type: PA/SP Pharmacy Coverage Policy: UMP089

# **Description**

Cholic acid (Cholbam) is an orally administered bile acid to help maintain bile acid homeostasis.

#### **Length of Authorization**

Initial: three monthsRenewal: 12 months

# **Quantity limits**

Product Name	Dosage Form	Indication	Quantity Limit	DDID
cholic acid	50 mg capsules	Single Enzyme Defects (SEDs)	240 capsules/30 days	187995
(Cholbam)	250 mg capsules	Peroxisomal disorders	240 capsules/30 days	187996

#### **Initial Evaluation**

- I. Cholic acid (Cholbam) may be considered medically necessary when the following criteria below are met:
  - A. Medication is prescribed by, or in consultation with, a hepatologist or gastroenerologist; **AND**
  - B. Member has <u>ALL</u> the following baseline lab values completed before initiation of therapy and continued monitoring when clinically appropriate:
    - 1. Aspartate aminotransferase test (AST)
    - 2. Alanine transaminase (ALT)
    - 3. Gamma-glutamyl transferase (GGT)
    - 4. Alkaline phosphate
    - 5. Bilirubin
    - 6. International normalized ratio (INR); AND
  - C. A diagnosis of one of the following:
    - 1. Single Enzyme Defects (SEDs); AND
      - i. Member has ONE of the following SEDs:
        - a. 3-beta-hydroxy-delta-5-C27-steroid oxidoreductase (3β-HSD) deficiency
        - b. Delta4-3 oxosteroid 5-beta-reductase, also known as aldoketoreductase (AKR1D1) deficiency
        - c. Cerebrotendinous xanthomatosis (CTX)
        - d. Alpha-methylacyl-CoA racemase (AMACR) deficiency



- e. Sterol 27-hydroxylase (CYP27A1) deficiency
- f. Smith-Lemli-Opitz; AND
- The request is for bile acid synthesis disorder due to one of the SEDs diagnosis above; OR

## 2. Peroxisomal Disorders (PD); AND

- i. Member has ONE of the following peroxisomal disorders:
  - a. Neonatal Adrenoleukodystropyhy
  - b. Generalized Peroxisomal Disorder
  - c. Refsum Disease
  - d. Zellweger Syndrome
  - e. Peroxisomal Disorder, Type Unknown; AND
- ii. Member exhibits manifestation of liver disease, steatorrhea or complications from decreased fat soluble vitamin absorption; AND
- Member will be using cholic acid (Cholbam) as adjunctive treatment iii.
- II. Cholic acid (Cholbam) is considered investigational when used for all other conditions, including but not limited to:
  - A. Extrahepatic manifestation of bile acid synthesis disorders due to SEDs or PDs
  - B. Familial hypertriglyceridemia without the diagnosis of SEDs or PDs

#### **Renewal Evaluation**

- I. Member has received a previous prior authorization approval for this agent; AND
- II. Member has exhibited improvement or stability of disease symptoms.

### **Supporting Evidence**

- For the indication of single enzyme defects (SEDs), cholic acid (Cholbam) was studied in two clinical trials. Trial 1 was a non-randomized, open-label, single-arm trial in 50 patients over an 18 year period; trial 2 was an extension trial with 33 patients enrolled. Response to cholic acid (Cholbam) treatment was assessed with the following end points: ALT or AST values reduced to less than 50 U/L or baseline levels reduced by 80%, total bilirubin values reduced to less than or equal to 1 mg/dL, no evidence of cholestasis on liver biopsy, body weight increased by 10% or stable at greater than the 50th percentile, and survival for greater than 3 years on treatment or alive at the end of Trial 2. Regarding the 44 patients that were able to be measured at the end of the study, 28 patients (64%) were responders. Attrition information was limited.
- For the indication of preoxisomal disorders (PDs) cholic acid (Cholbam) was studied in two II. clinical trials. Trial 1 was an open-label, single-arm trial in 29 patients followed over an 18 year period; while trial 2 was an extension trial with 12 patients enrolled. Response to cholic acid (Cholbam) treatment was assessed with the following end points: ALT or AST values reduced to less than 50 U/L or baseline levels reduced by 80%, total bilirubin values reduced to less than or equal to 1 mg/dL, no evidence of cholestasis on liver biopsy, body weight increased by 10% or

- stable at greater than the 50th percentile, and survival for greater than 3 years on treatment or alive at the end of Trial 2. Of the 24 patients that were able to be measured at the end of the study, 11 patients (46%) were responders. Attrition information was limited.
- III. Initial approval duration of three months allows for appropriate follow up with the prescriber per FDA label for cholic acid (Cholbam). It is then recommended to monitor AST, ALT, GGT, alkaline phosphatase, bilirubin and INR every month for the first 3 months, every 3 months for the next 9 months, every 6 months for the next three years, and annually for the remainder of the treatment.

#### **Investigational or Not Medically Necessary Uses**

- I. Extrahepatic manifestation of bile acid synthesis disorders due to SEDs or PDs
  - A. Cholic acid (Cholbam) has not been evaluated for safety and efficacy in the setting of extrahepatic manifestations.
- II. Familial hypertriglyceridemia without the diagnosis of SEDs or PDs
  - A. Although cholic acid (Cholbam) has an approved dosing regimen for concomitant familial hypertriglyceridemia, the safety and efficacy for patients diagnosed with familial hypertriglyceridemia without SEDs or PDs hasnot yet been evaluated.

### **References**

1. Cholbam [Prescribing Information]. San Diego, CA: Manchester Pharmaceuticals, Inc. January 2016.

Date Created	April 2015
Date Effective	April 2015
Last Updated	
Last Reviewed	10/2019

Action and Summary of Changes	Date
Criteria was transitioned into policy. In this transition process, the following updates were made: addition of quantity limit, initial approval duration was changed from one year to three months following label recommendation for appropriate monitoring, renewal criteria and duration was added, supporting evidence was added, and investigational indications were added.	10/2019



# Chronic Inflammatory Disease UMP POLICY



# Policy Type: PA/SP Pharmacy Coverage Policy: UMP014

# **Description**

The following biologics and biologic response modifiers are utilized in multiple chronic inflammatory disease states. Most of these agents target cytokines or other inflammatory mediators that are elevated in patients with such disease states. The purpose of this policy is to ensure the appropriate use of these agents.

## **Length of Authorization**

Initial: Six monthsRenewal: 12 months

**Medications Included in this Policy** 

Indication	Medications
Ankylosing Spondylitis	<ul> <li>adalimumab (Humira®)</li> <li>bimekizumab (Bimzelx®)</li> <li>certolizumab (Cimzia®)</li> <li>etanercept (Enbrel®)</li> <li>golimumab (Simponi®/Simponi Aria®)</li> <li>ixekizumab (Taltz®)</li> <li>secukinumab (Cosentyx®)</li> </ul>
	Preferred biosimilars:  • adalimumab-adaz (Adalimumab-ADAZ)  • adalimumab-bwwd (Hadlima™)
	Non-preferred biosimilars:  adalimumab-aacf (Idacio®)  adalimumab-aaty (Yuflyma®)  adalimumab-adaz (Hyrimoz®)  adalimumab-adbm (Cyltezo®)  adalimumab-afzb (Abrilada™)  adalimumab-aqvh (Yusimry™)  adalimumab-atto (Amjevita™)  adalimumab-fkjp (Hulio™)  adalimumab-fkjp (Adalimumab-FKJP)  adalimumab-ryvk (Simlandi)
Adolescent Plaque Psoriasis	ixekizumab (Taltz®)
Behcet Syndrome – ulcer of the mouth Crohn's Disease	<ul> <li>apremilast (Otezla®)</li> <li>adalimumab (Humira®)</li> <li>certolizumab (Cimzia®)</li> <li>guselkumab (Tremfya®)</li> </ul>
	<ul><li>risankizumab (Skyrizi®)</li></ul>

	ustekinumab (Stelara®)
	vedolizumab SC (Entyvio®)
	mirikizumab (Omvoh®)
	infliximab-dyyb (Zymfentra®)
	ustekinumab-auub (Wezlana)
	ustekinumab-stba (Steqeyma)
	ustekinumab-kfce (Yesintek)
	ustekinumab-ttwe (Pyzchiva)
	Preferred biosimilars:
	adalimumab-adaz (Adalimumab-ADAZ)
	<ul> <li>adalimumab-bwwd (Hadlima™)</li> </ul>
	Non-preferred biosimilars:
	adalimumab-aacf (Idacio®)
	adalimumab-aaty (Yuflyma®)
	adalimumab-adaz (Hyrimoz®)
	adalimumab-adbm (Cyltezo®)
	adalimumab-afzb (Abrilada™)
	adalimumab-aqvh (Yusimry™)
	adalimumab-atto (Amjevita™)
	adalimumab-fkjp (Hulio™)
	adalimumab-fkjp (Adalimumab-FKJP)
	adalimumab-ryvk (Simlandi)
Cryopyrin-Associated Periodic Syndromes	anakinra (Kineret®)
(CAPS) (including Chronic Infantile	,
Neurological, Cutaneous and Articular	
Syndrome (CINCA) or Neonatal-Onset	
Multisystem Inflammatory Disease	
(NOMID))	
Cryopyrin-Associated Periodic Syndromes	rilonacept (Arcalyst®)
(CAPS) (including Familial Cold	
Autoinflammatory Syndrome (FCAS) and	
Muckle-Wells Syndrome (MWS))	
Enthesitis-Related Arthritis	secukinumab (Cosentyx®)
<u>Familial Mediterranean Fever</u> (off-label)	anakinra (Kineret®)
Giant Cell Arteritis	tocilizumab (Actemra®)
	tocilizumab-aazg (Tyenne®)
<u>Hidradenitis Suppurativa</u>	adalimumab (Humira®)
	bimekizumab (Bimzelx®)
	secukinumab (Cosentyx®)
	Buffered Histories
	Preferred biosimilars:
	adalimumab-adaz (Adalimumab-ADAZ)      adalimumab-adaz (Adalimumab-ADAZ)
	adalimumab-bwwd (Hadlima™)

	T 4 111 4 11
	Non-preferred biosimilars:
	adalimumab-aacf (Idacio®)
	adalimumab-aaty (Yuflyma®)
	adalimumab-adaz (Hyrimoz®)
	adalimumab-adbm (Cyltezo®)
	adalimumab-afzb (Abrilada™)
	adalimumab-aqvh (Yusimry™)
	adalimumab-atto (Amjevita™)
	<ul> <li>adalimumab-fkjp (Hulio™)</li> </ul>
	adalimumab-fkjp (Adalimumab-FKJP)
	adalimumab-ryvk (Simlandi)
Hyperimmunoglobulin D Syndrome/	anakinra (Kineret®)
Mevalonate Kinase Deficiency (HIDS/MKD)	
(off-label)	
Non-radiographic Axial Spondyloarthritis	bimekizumab (Bimzelx®)
	certolizumab (Cimzia®)
	ixekizumab (Taltz®)
	secukinumab (Cosentyx®)
Polyarticular Juvenile Idiopathic Arthritis	abatacept (Orencia®)
	adalimumab (Humira®)
	certolizumab (Cimzia®)
	etanercept (Enbrel®)
	sarilumab (Kevzara®)
	tocilizumab (Actemra®)
	tocilizumab-aazg (Tyenne®)
	Preferred biosimilars:
	adalimumab-adaz (Adalimumab-ADAZ)
	<ul> <li>adalimumab-bwwd (Hadlima™)</li> </ul>
	, , ,
	Non-preferred biosimilars:
	adalimumab-aacf (Idacio®)
	adalimumab-aaty (Yuflyma®)
	adalimumab-adaz (Hyrimoz®)
	adalimumab-adbm (Cyltezo®)
	adalimumab-afzb (Abrilada™)
	adalimumab-aqvh (Yusimry™)
	adalimumab-atto (Amjevita™)
	adalimumab-fkjp (Hulio™)
	adalimumab-fkjp (Adalimumab-FKJP)
	adalimumab-ryvk (Simlandi)
Psoriatic Arthritis	abatacept (Orencia®)
	adalimumab (Humira®)
	apremilast (Otezla®)
	bimekizumab (Bimzelx®)
	certolizumab (Cimzia®)
	I serve (emilies )

	т
	etanercept (Enbrel®)
	golimumab (Simponi®/Simponi Aria®)
	guselkumab (Tremfya®)
	ixekizumab (Taltz®)
	risankizumab (Skyrizi®)
	secukinumab (Cosentyx®)
	ustekinumab (Stelara®)
	ustekinumab-auub (Wezlana)
	ustekinumab-stba (Steqeyma)
	ustekinumab-kfce (Yesintek)
	ustekinumab-ttwe (Pyzchiva)
	Preferred biosimilars:
	adalimumab-adaz (Adalimumab-ADAZ)
	<ul> <li>adalimumab-bwwd (Hadlima™)</li> </ul>
	Non-preferred biosimilars:
	adalimumab-aacf (Idacio®)
	adalimumab-aaty (Yuflyma®)
	adalimumab-adaz (Hyrimoz®)
	adalimumab-adbm (Cyltezo®)
	<ul> <li>adalimumab-afzb (Abrilada™)</li> </ul>
	<ul> <li>adalimumab-aqvh (Yusimry™)</li> </ul>
	<ul> <li>adalimumab-atto (Amjevita™)</li> </ul>
	<ul> <li>adalimumab-fkjp (Hulio™)</li> </ul>
	adalimumab-fkjp (Adalimumab-FKJP)
	adalimumab-ryvk (Simlandi)
Pediatric Crohn's Disease	adalimumab (Humira®)
	Preferred biosimilars:
	adalimumab-adaz (Adalimumab-ADAZ)
	<ul> <li>adalimumab-bwwd (Hadlima™)</li> </ul>
	Non-preferred biosimilars:
	adalimumab-aacf (Idacio®)
	adalimumab-aaty (Yuflyma®)
	adalimumab-adaz (Hyrimoz®)
	adalimumab-adbm (Cyltezo®)
	adalimumab-afzb (Abrilada™)
	adalimumab-aqvh (Yusimry™)
	adalimumab-atto (Amjevita™)
	adalimumab-fkjp (Hulio™)
	adalimumab-fkjp (Adalimumab-FKJP)
	adalimumab-ryvk (Simlandi)
Pediatric Ulcerative Colitis	adalimumab (Humira®)

	Preferred biosimilars:
	adalimumab-adaz (Adalimumab-ADAZ)
	<ul> <li>adalimumab-adaz (Adalimumab-ADAZ)</li> <li>adalimumab-bwwd (Hadlima™)</li> </ul>
	adaiiiidiidb-bwwd (Hadiiiia )
	Non-preferred biosimilars:
	adalimumab-aacf (Idacio®)
	adalimumab-aaty (Yuflyma®)
	adalimumab-adaz (Hyrimoz®)
	adalimumab-adbm (Cyltezo®)
	adalimumab-afzb (Abrilada™)
	adalimumab-aqvh (Yusimry™)
	adalimumab-atto (Amjevita™)
	adalimumab-fkjp (Hulio™)
	adalimumab-fkjp (Adalimumab-FKJP)
	adalimumab-ryvk (Simlandi)
Pediatric Plaque Psoriasis	apremilast (Otezla®)
- Caracite Flaque Footiusis	ustekinumab (Stelara®)  ustekinumab (Stelara®)
	ustekinumab-auub (Wezlana)  ustekinumab-auub (Wezlana)
	<ul> <li>ustekinumab-stba (Stegeyma)</li> </ul>
	<ul> <li>ustekinumab-kfce (Yesintek)</li> </ul>
	<ul> <li>ustekinumab-ttwe (Pyzchiva)</li> </ul>
Pediatric Psoriatic Arthritis	ustekinumab (Stelara®)
Tediatrie i soriatie Artificis	ustekinumab-auub (Wezlana)  ustekinumab-auub (Wezlana)
	ustekinumab-addb (Weziana)     ustekinumab-stba (Stegeyma)
	<ul> <li>ustekinumab-kfce (Yesintek)</li> </ul>
	<ul> <li>ustekinumab-ttwe (Pyzchiva)</li> </ul>
Plaque Psoriasis	adalimumab (Humira®)
<u>114446 1 30114313</u>	apremilast (Otezla®)
	brodalumab (Siliq®)
	bimekizumab (Bimzelx®)
	certolizumab (Cimzia®)
	etanercept (Enbrel®)
	• guselkumab (Tremfya®)
	• ixekizumab (Taltz®)
	<ul> <li>risankizumab (Skyrizi®)</li> </ul>
	secukinumab (Cosentyx®)
	ustekinumab (Stelara®)
	ustekinumab-auub (Wezlana)
	, ,
	<ul><li>ustekinumab-stba (Steqeyma)</li><li>ustekinumab-kfce (Yesintek)</li></ul>
	ustekinumab-kice (Yesintek)     ustekinumab-ttwe (Pyzchiva)
	usterillulliab-time (ryzcillva)
	Preferred biosimilars:
	adalimumab-adaz (Adalimumab-ADAZ)
	adalimumab-bwwd (Hadlima™)

	Non-preferred biosimilars:
	adalimumab-aacf (Idacio®)
	adalimumab-aaty (Yuflyma®)
	adalimumab-adaz (Hyrimoz®)
	adalimumab-adbm (Cyltezo®)
	<ul> <li>adalimumab-afzb (Abrilada™)</li> </ul>
	<ul> <li>adalimumab-aqvh (Yusimry™)</li> </ul>
	<ul> <li>adalimumab-atto (Amjevita™)</li> </ul>
	<ul> <li>adalimumab-fkjp (Hulio™)</li> </ul>
	<ul> <li>adalimumab-fkjp (Adalimumab-FKJP)</li> </ul>
	adalimumab-ryvk (Simlandi)
Polymyalgia Rheumatica	sarilumab (Kevzara®)
Rheumatoid Arthritis	abatacept (Orencia®)
	adalimumab (Humira®)
	anakinra (Kineret®)
	certolizumab (Cimzia®)
	• etanercept (Enbrel®)
	• golimumab (Simponi®/Simponi Aria®)
	sarilumab (Kevzara®)
	tocilizumab (Actemra®)
	tocilizumab-aazg (Tyenne®)
	Preferred biosimilars:
	adalimumab-adaz (Adalimumab-ADAZ)
	<ul> <li>adalimumab-bwwd (Hadlima™)</li> </ul>
	Non-preferred biosimilars:
	adalimumab-aacf (Idacio®)
	adalimumab-aaty (Yuflyma®)
	adalimumab-adaz (Hyrimoz®)
	adalimumab-adbm (Cyltezo®)
	<ul> <li>adalimumab-afzb (Abrilada™)</li> </ul>
	<ul> <li>adalimumab-aqvh (Yusimry™)</li> </ul>
	adalimumab-atto (Amjevita™)
	adalimumab-fkjp (Hulio™)
	adalimumab-fkjp (Adalimumab-FKJP)
	adalimumab-ryvk (Simlandi)
Recurrent Pericarditis	rilonacept (Arcalyst®)
Systemic Juvenile Idiopathic Arthritis	anakinra (Kineret®) (Off Label)
	tocilizumab (Actemra®)
	tocilizumab-aazg (Tyenne®)
Systemic Sclerosis-Associated Interstitial	tocilizumab (Actemra®)
Lung Disease	tocilizumab-aazg (Tyenne®)
Tumor Necrosis Factor Receptor-	anakinra (Kineret®)
Associated Periodic Syndrome (TRAPS)	
(off-label)	
10 10001	1

[	
<u>Ulcerative Colitis</u>	adalimumab (Humira®)
	golimumab (Simponi®/Simponi Aria®)
	guselkumab (Tremfya®)
	risankizumab (Skyrizi®)
	ustekinumab (Stelara®)
	ozanimod (Zeposia®)
	<ul> <li>vedolizumab SC (Entyvio®)</li> </ul>
	mirikizumab (Omvoh®)
	<ul> <li>etrasimod (Velsipity™)</li> </ul>
	<ul> <li>infliximab-dyyb (Zymfentra®)</li> </ul>
	<ul> <li>ustekinumab-auub (Wezlana)</li> </ul>
	<ul> <li>ustekinumab-stba (Steqeyma)</li> </ul>
	<ul> <li>ustekinumab-kfce (Yesintek)</li> </ul>
	ustekinumab-ttwe (Pyzchiva)
	Preferred biosimilars:
	adalimumab-adaz (Adalimumab-ADAZ)
	<ul> <li>adalimumab-bwwd (Hadlima™)</li> </ul>
	Non-preferred biosimilars:
	adalimumab-aacf (Idacio®)
	adalimumab-aaty (Yuflyma®)
	adalimumab-adaz (Hyrimoz®)
	<ul> <li>adalimumab-adbm (Cyltezo®)</li> </ul>
	<ul> <li>adalimumab-afzb (Abrilada™)</li> </ul>
	adalimumab-aqvh (Yusimry™)
	<ul> <li>adalimumab-atto (Amjevita™)</li> </ul>
	<ul> <li>adalimumab-fkjp (Hulio™)</li> </ul>
	adalimumab-fkjp (Adalimumab-FKJP)
	adalimumab-ryvk (Simlandi)
<u>Uveitis/Panuveitis</u>	adalimumab (Humira®)
	Preferred biosimilars:
	adalimumab-adaz (Adalimumab-ADAZ)
	adalimumab-bwwd (Hadlima™)
	Non-preferred biosimilars:
	adalimumab-aacf (Idacio®)
	adalimumab-aaty (Yuflyma®)
	adalimumab-adaz (Hyrimoz®)
	adalimumab-adbm (Cyltezo®)
	adalimumab-afzb (Abrilada™)
	adalimumab-aqvh (Yusimry™)
	adalimumab-atto (Amjevita™)
	adalimumab-fkjp (Hulio™)
	adalimumab-fkjp (Adalimumab-FKJP)
	adalimumab-ryvk (Simlandi)

# Applicable to All Disease States and Treatment Options Listed Below

- I. Contraindication to one preferred treatment option listed in the policies below does not exempt the requirement to try another required agent prior to biologic approval. For instance, in the rheumatoid arthritis policy to follow, a contraindication to methotrexate but not to other available treatment options (sulfasalazine, hydroxychloroquine, leflunomide, etc.) would not satisfy criteria I(C)(1). In other words, a member would still need to try at least one of these other agents as clinically appropriate.
- II. Approved treatments are not to be used in combination with other biologics or other non-biologic specialty medications used to treat autoimmune conditions. Use of TNF-alpha blockers such as adalimumab in combination with other biologics, such as anakinra or abatacept, has demonstrated and increases risk of serious infection with insufficient evidence for added benefit. Per product labeling, use of concomitant biologics is not recommended as there is insufficient data to support this. Similarly, non-biologic small molecules such as tofacitinib and baricitinib have not been studied sufficiently with other biologic disease-modifying antirheumatic drugs (DMARDs) to safely recommend their use as dual therapy. Likewise, sufficient data is not currently available to support the safety and efficacy of apremilast use in combination with other agents listed in these criteria.

### **Rheumatoid Arthritis**

- I. Adalimumab-bwwd (Hadlima), adalimumab-adaz (Adalimumab-ADAZ), tocilizumab-aazg (Tyenne), or etanercept (Enbrel) may be considered medically necessary when the following criteria below are met:
  - A. Member is being managed by, or in consultation with, a rheumatologist; AND
  - B. A diagnosis of **rheumatoid arthritis** when the following are met:
    - Treatment with an oral, non-biologic, non-specialty disease-modifying antirheumatic drug (DMARD) has been ineffective or not tolerated, or all are contraindicated (e.g., guidelines direct to methotrexate, sulfasalazine, hydroxychloroquine, or leflunomide. Other examples include azathioprine and cyclosporine.).
- II. **Certolizumab (Cimzia)** may be considered medically necessary when the following criteria are met:
  - A. Criteria I(A)-I(B) above are met; AND
  - B. Treatment with <u>two</u> of the following has been ineffective, or not tolerated, or <u>all</u> are contraindicated: adalimumab [e.g., adalimumab-bwwd (Hadlima), adalimumab-adaz (Adalimumab-ADAZ)], tocilizumab-aazg (Tyenne), etanercept (Enbrel), upadacitinib (Rinvoq), or tofacitinib (Xeljanz/Xeljanz XR).
- III. Abatacept (Orencia), anakinra (Kineret), golimumab (Simponi), sarilumab (Kevzara), or nonpreferred adalimumab biosimilars may be considered medically necessary when the following criteria below are met:
  - A. Criteria I(A)-I(B) above are met; **AND**
  - B. Treatment with adalimumab [e.g., adalimumab-bwwd (Hadlima), adalimumab-adaz (Adalimumab-ADAZ)], etanercept (Enbrel), tocilizumab-aazg (Tyenne), certolizumab (Cimzia), upadacitinib (Rinvoq), and tofacitinib (Xeljanz/Xeljanz XR) have been ineffective, contraindicated, or not tolerated; **AND**



- 1. If the request is for non-preferred adalimumab biosimilars, at least two preferred adalimumab biosimilars [adalimumab-bwwd (Hadlima) and adalimumab-adaz (Adalimumab-ADAZ)] have been ineffective, contraindicated, or not tolerated
- IV. **Brand Humira or Brand Actemra** may be considered medically necessary when the following criteria below are met:
  - A. Criteria I(A)-I(B) above are met; AND
  - B. In the absence of a drug shortage, coverage of the brand drug is to be considered medically necessary when the prescriber is requesting the brand drug due to a documented adverse reaction to a biosimilar product; **AND**
  - C. If the provider has not reported this reaction to MedWatch, please acknowledge the Health Plan or Specialty Pharmacy may report the reaction to MedWatch and may need to contact the provider for more information regarding reaction details for adequate reporting; **AND** 
    - The member experienced a documented severe intolerance to an adequate trial of the biosimilar which caused patient unable to perform activities of daily living OR documentation of disease progression indicative of ineffectiveness; AND
      - i. If the request is for brand Humira:
        - a. At least two biosimilars have been tried [e.g., adalimumab-bwwd (Hadlima) and adalimumab-adaz (Adalimumab-ADAZ)]; **OR**
      - ii. If the request is for brand Actemra:
        - a. tocilizumab-aazg (Tyenne) has been tried; OR
    - The member started therapy with the reference drug and has chart note
      documentation of an allergic reaction to the biosimilar [i.e. skin rashes
      (particularly hives), itching, respiratory complications and angioedema] that
      required medical intervention to prevent impairment or damage (as confirmed by
      a health plan pharmacist); OR
    - 3. The member started therapy with the reference drug and has chart note documentation of a serious adverse reaction to a biosimilar that caused one or more of the following (as confirmed by a health plan pharmacist), indicating that the reaction:
      - i. Was life-threatening; **OR**
      - ii. Required hospitalization; OR
      - iii. Required intervention to prevent impairment or damage; AND
  - D. Documentation of treatment with all of the following have been ineffective, contraindicated, or not tolerated: adalimumab [e.g., adalimumab-bwwd (Hadlima) and adalimumab-adaz (Adalimumab-ADAZ)], etanercept (Enbrel), certolizumab (Cimzia), tocilizumab-aazg (Tyenne), upadacitinib (Rinvoq), and tofacitinib (Xeljanz/Xeljanz XR)

#### **Renewal Evaluation**

- I. Member has received a previous prior authorization approval for this agent through this health plan or has been established on therapy from a previous health plan; **AND**
- II. Member is not continuing therapy based off being established on therapy through samples, manufacturer coupons, or otherwise. If they have, initial policy criteria must be met for the member to qualify for renewal evaluation through this health plan; **AND**
- III. Member has exhibited improvement or stability of disease symptoms; AND



- IV. The medication prescribed will not be used in combination with other biologics or other non-biologic specialty medication used to treat rheumatoid arthritis or another auto-immune condition (e.g., Otezla, Xeljanz, Olumiant, etc.); **AND** 
  - A. If the request is for **Brand Humira or Brand Actemra**: In the absence of a drug shortage, coverage of the brand drug is to be considered medically necessary when the prescriber is requesting the brand drug due to a documented adverse reaction to the biosimilar; **AND**
  - B. If the provider has not reported this reaction to MedWatch, please acknowledge the Health Plan or Specialty Pharmacy may report the reaction to MedWatch and may need to contact the provider for more information regarding reaction details for adequate reporting; **AND** 
    - The member experienced a documented severe intolerance to an adequate trial of the biosimilar which caused patient unable to perform activities of daily living OR documentation of disease progression indicative of ineffectiveness; AND
      - i. The request is for Brand Humira; AND
        - a. At least two biosimilars have been tried [e.g., adalimumab-bwwd (Hadlima) and adalimumab-adaz (Adalimumab-ADAZ)]; **OR**
      - ii. The request is for Brand Actemra; AND
        - a. tocilizumab-aazg (Tyenne) has been tried; OR
    - 2. The member started therapy with the reference drug and has chart note documentation of an allergic reaction to the biosimilar [i.e. skin rashes (particularly hives), itching, respiratory complications and angioedema] that required medical intervention to prevent impairment or damage (as confirmed by a health plan pharmacist); **OR**
    - 3. The member started therapy with the reference drug and has chart note documentation of a serious adverse reaction to a biosimilar that caused one or more of the following (as confirmed by a health plan pharmacist), indicating that the reaction:
      - i. Was life-threatening; **OR**
      - ii. Required hospitalization; OR
      - iii. Required intervention to prevent impairment or damage

#### **Supporting Evidence**

- I. Biosimilars are FDA-approved biological products highly similar to reference biologics. These products are valuable therapies in the pharmaceutical landscape, offering cost-effective options while maintaining comparable safety and efficacy profiles. One key aspect of their value lies in promoting competition, which can lead to reduced healthcare costs. Additionally, biosimilars play a crucial role in expanding patient access to essential biologic therapies. The FDA has established rigorous regulatory frameworks for biosimilars, ensuring that they undergo comprehensive testing to demonstrate similarity to the reference biologic. This robust regulatory oversight contributes to building confidence among healthcare professionals and patients, reinforcing the evidence supporting biosimilars are as safe and effective as the reference biologic. As a result, biosimilars offer a compelling value proposition by fostering competition, reducing healthcare expenditures, and broadening access to critical biologic treatments. As of 2023 there were 40 FDA-approved biosimilars in the U.S. The Crohn's and Colitis Foundation, American College of Rheumatology and the American Society of Clinical Oncology support biosimilar integration in clinical practice.
- II. The agents listed above are approved for adult patients with rheumatoid arthritis (RA) based on safety and efficacy data from randomized-controlled trials.



- III. The 2021 American College of Rheumatology (ACR) guidelines for rheumatoid arthritis address the use of conventional synthetic disease-modifying antirheumatic drugs (csDMARDs), targetedsynthetic DMARDS (tsDMARDs) such as JAK inhibitors, and biologic DMARDS (bDMARDs) as TNF inhibitors and non-TNF inhibitors. A majority of recommendations are based on low or very low certainty of evidence.
  - The 2021 ACR guidelines strongly recommend the use of csDMARD monotherapy (methotrexate preferred) in patients who are DMARD-naïve with moderate-to-severe RA. Recommended csDMARDs include methotrexate, sulfasalazine, hydroxychloroquine, and leflunomide. Despite moderate evidence in the SELECT-EARLY study noting higher efficacy of upadacitinib over methotrexate in DMARD-naïve patients with moderate-to-severe RA, there is limited long-term safety data to strongly recommend the use of tsDMARDs (e.g., JAK inhibitors) as first line therapy. Therefore, methotrexate monotherapy remains the preferred first-line therapy over tsDMARDs in DMARD-naïve patients based on established safety and efficacy. Additionally, JAK inhibitors are not FDA approved for use in csDMARD-naïve patients.
  - For patients who are DMARD-naïve with low disease activity, initial trial of hydroxychloroquine over other csDMARDs, and sulfasalazine over methotrexate is conditionally recommended.
  - For DMARD-naive patients with moderate-to-severe disease activity, methotrexate
    monotherapy is conditionally recommended over methotrexate in combination with
    a TNF inhibitor due to low-certainty evidence with combination use. The
    recommendation is conditional because patients with poor prognostic factors may
    benefit from a faster onset of action and greater change of improvement with dual
    therapy.
  - In DMARD-naive patients with moderate-to-severe disease activity, methotrexate
    monotherapy is strongly recommended over the addition of a non-TNF inhibitor or
    tsDMARD based additional risks of adding a biologic or tsDMARD and low-quality
    data evaluating superiority over methotrexate monotherapy.
  - For patients with moderate-to-severe disease activity despite adequate trial of csDMARD monotherapy, a treat-to-target approach is strongly recommended and the addition of a bDMARD or tsDMARD is conditionally recommended as combination therapy may provide a more rapid treatment response. The recommendation was based on very low certainty of evidence.
  - The guidelines conditionally recommend switching to a bDMARD or tsDMARD of a different class over switching to a bDMARD or tsDMARD belonging to the same class for patients taking a bDMARD or tsDMARD who are not at target, however the recommendation is based on very low-quality evidence supporting greater improvement in disease activity among patients switching therapy classes. There are no current recommendations for using a bDMARD over a tsDMARD, however patients and providers should engage in a shared decision-making approach based on the available safety data of JAK inhibitors.
  - The 2021 ACR guidelines have additional recommendations for patient specific populations, including patients with co-morbid heart failure, lymphoproliferative disorder, Hepatitis B infection, nonalcoholic fatty liver disease (NAFLD), persistent hypogammaglobulinemia without infection, and populations with history of serious infection(s).



- IV. The 2019 European League Against Rheumatism (EULAR) guidelines follow similar recommendations to the 2021 ACR guidelines, and state that patients who have failed one bDMARD or tsDMARD may switch to an agent from the same class. Studies have demonstrated that primary TNF non-responders have responded to other agents of the same mechanism of action.
- V. Biologic products are large, complex molecules that are made from living sources, such as bacteria, yeast, and animal cells. Because these products come from living organisms, biologics inherently contain slight variations from batch to batch. Although there is variability within the product, whether a reference drug or biosimilar, this is not anticipated to produce a difference in product effectiveness overall based on the high testing standards set by the FDA.
- VI. Biosimilars are biologic medications that are highly similar to and have no clinically meaningful differences from an existing FDA-approved biologic, known as a reference drug. Biosimilars are made of the same type of living sources, are administered in the same way and have the same strength, dosage, potential treatment benefits, and potential side effects as the reference drug. Due to the complex nature and living nature of biologic products, biosimilars cannot be copied exactly from the reference drug and may contain a mix of many slight variations of a protein. However, this variability is not anticipated to result in a difference in effectiveness or disease control in patients that are switching from the reference drug to the biosimilar based on a rigorous evaluation that biosimilar products go through to ensure their safety, effectiveness and quality.
- VII. Data from four robust meta-analyses evaluating the impact of switching from a reference drug to a biosimilar, between biosimilars, or from a biosimilar to reference drug demonstrated that there is no significant difference in clinical, safety, or immunogenicity responses between those that switch products and those that are maintained on the reference drug or single biosimilar product. One analysis that evaluated the effect of successive switches of biosimilar products (the second switch occurring 24 months after switch to first biosimilar) did not increase the risk of immunogenicity compared to previous studies that evaluated the use of one biosimilar. Another analysis that focused heavily on safety outcomes found that the unadjusted overall risk (OR) for the switching group compared to non-switching group for all three safety events of death, serious adverse event (SAE), and discontinuation was 1.003, 1.102, and 0.974, respectively; p-value >0.05 was reported for each safety outcome, indicating no significant difference between groups. Although another analysis concluded that switching from a reference drug to biosimilar for non-medical reasons (i.e., insurance formulary status change) was associated with a high prevalence rate of biosimilar discontinuation due to treatment failure or adverse events (AEs), this rate was comparable to yearly discontinue rates of the original TNF-inhibitor. These results confirm that switching from a reference drug to a biosimilar product pose no additional risks for safety, efficacy, or immunogenicity for patients, and it is not expected that such a change puts the patient at undue risk for inadequate disease management.

#### **References:**

- 1. Fraenkel L, Bathon JM, England BR, et al. 2021 American college of rheumatology guideline for the treatment of rheumatoid arthritis. *Arthritis Care Res.* 2021;73(7):924-939.
- 2. Alten R, Mischkewitz M. 2021 ACR guideline reflects changes in RA treatment. *Nat Rev Rheumatol.* 2021;17(9):513-514. doi:10.1038/s41584-021-00667-2



- 3. Van Vollenhoven, R. et al. Efficacy and safety of upadacitinib monotherapy in methotrexate-naive patients with moderately-to-severely active rheumatoid arthritis (SELECT-EARLY): a multicenter, multi-country, randomized, double-blind, active-comparator-controlled trial. *Arthritis Rheumatol.* 72, 1607–1620 (2020)
- 4. UpToDate, Inc. General principles and overview of management of rheumatoid arthritis in adults . UpToDate [database online]. Waltham, MA. Last updated October 18, 2021. Available at: http://www.uptodate.com/home/index.html.
- 5. Smolen JS, Landewé RBM, Bijlsma JWJ, et al. EULAR recommendations for the management of rheumatoid arthritis with synthetic and biological disease-modifying antirheumatic drugs: 2019 update. *Ann Rheum Dis.* 2020;**79:**685-699.
- 6. Herndon TM, Ausin C, Brahme NN, et al. Safety outcomes when switching between biosimilars and reference biologics: A systematic review and meta-analysis. PLOS ONE. 2023; 18 (10): 1-15.
- 7. Liu Y, Skup M, Yang M, et al. Discontinuatino and switchback after non-medical switching from originator Tumor Necrosis Factor Alpha (TNF) Inhibitors to Biosimiars: A meta-analysis of real-world studies from 2012 to 2018. Adv Ther. 2022; 39: 3711 3734.
- 8. Lauret A, Molto A, Abitbol V, et al. Effects of successive switches to different biosimilars infliximab on immunogenicity in chronic inflammatory diseases in daily clinical practice. Seminars in Arthritis and Rheumatism. 2020; 50: 1449-1456.
- Ascef BO, Almeida MO, Medeiros-Riberio AC, et al. Impact of switching between reference biologics and biosimilars of tumor necrosis factor inhibitors for rheumatoid arthritis: a systematic review and network meta-analysis. Scientific Reports. 2023; 13: 13699.

# Polyarticular Juvenile Idiopathic Arthritis (PJIA)

#### **Initial Evaluation**

- I. Adalimumab-bwwd (Hadlima), adalimumab-adaz (Adalimumab-ADAZ), tocilizumab-aazg (Tyenne), or etanercept (Enbrel) may be considered medically necessary when the following criteria below are met:
  - A. Member is being managed by, or in consultation with, a rheumatologist; AND
  - B. A diagnosis of **Polyarticular Juvenile Idiopathic Arthritis (PJIA)** when the following is met:
    - Treatment with at least one oral, non-biologic, non-specialty disease-modifying antirheumatic drug (DMARD) has been ineffective, contraindicated, or not tolerated. Guidelines direct to use of methotrexate, sulfasalazine, hydroxychloroquine, or leflunomide. Other examples include azathioprine and cyclosporine.
- II. **Certolizumab (Cimzia)** may be considered medically necessary when the following criteria below are met:
  - A. Criteria I(A)-I(B) above are met; AND
  - B. Treatment with <u>two</u> of the following has been ineffective or not tolerated, or <u>all</u> are contraindicated: adalimumab [e.g., adalimumab-bwwd (Hadlima), adalimumab-adaz (Adalimumab-ADAZ)], etanercept (Enbrel), tocilizumab-aazg (Tyenne), tofacitinib (Xeljanz), or upadacitinib (Rinvoq).
- III. **Abatacept (Orencia), sarilumab (Kevzara), or non-preferred adalimumab biosimilars** may be considered medically necessary when the following criteria below are met:
  - A. Criteria I(A)-I(B) above are met; AND
  - B. Request is for abatacept (Orencia) or non-preferred adalimumab biosimilars; OR
    - 1. Request is for sarilumab (Kevzara); AND
    - 2. Member weighs 63 kilograms or more; AND
  - C. Treatment with adalimumab [e.g., adalimumab-bwwd (Hadlima), adalimumab-adaz (Adalimumab-ADAZ)], etanercept (Enbrel), tocilizumab-aazg (Tyenne), certolizumab



(Cimzia), upadacitinib (Rinvoq), and tofacitinib (Xeljanz) have been ineffective, contraindicated, or not tolerated; **AND** 

- If the request is for non-preferred adalimumab biosimilars, at least two preferred adalimumab biosimilars [adalimumab-bwwd (Hadlima) and adalimumab-adaz (Adalimumab-ADAZ)] have been ineffective, contraindicated, or not tolerated
- IV. **Brand Humira or Brand Actemra** may be considered medically necessary when the following criteria below are met:
  - A. Criteria I(A)-I(B) above are met; **AND**
  - B. In the absence of a drug shortage, coverage of the brand drug is to be considered medically necessary when the prescriber is requesting the brand drug due to a documented adverse reaction to a biosimilar product; **AND**
  - C. If the provider has not reported this reaction to MedWatch, please acknowledge the Health Plan or Specialty Pharmacy may report the reaction to MedWatch and may need to contact the provider for more information regarding reaction details for adequate reporting; **AND** 
    - The member experienced a documented intolerance to the biosimilar which caused patient unable to perform activities of daily living OR documentation of disease progression indicative of ineffectiveness; AND
      - i. The request is for Brand Humira; AND
        - a. At least two biosimilars have been tried [e.g., adalimumab-bwwd (Hadlima) and adalimumab-adaz (Adalimumab-ADAZ)]; **OR**
      - ii. The request is for Brand Actemra; AND
        - a. tocilizumab-aazg (Tyenne) has been tried; OR
    - The member started therapy with the reference drug and has chart note
      documentation of an allergic reaction to the biosimilar [i.e. skin rashes
      (particularly hives), itching, respiratory complications and angioedema] that
      required medical intervention to prevent impairment or damage (as confirmed by
      a health plan pharmacist); OR
    - 3. The member started therapy with the reference drug and has chart note documentation of a serious adverse reaction to a biosimilar that caused one or more of the following (as confirmed by a health plan pharmacist), indicating that the reaction:
      - i. Was life-threatening; **OR**
      - ii. Required hospitalization; OR
      - iii. Required intervention to prevent impairment or damage; AND
  - D. Documentation of treatment with all of the following have been ineffective, contraindicated, or not tolerated: adalimumab [e.g., adalimumab-bwwd (Hadlima) and adalimumab-adaz (Adalimumab-ADAZ)], etanercept (Enbrel), tocilizumab-aazg (Tyenne), certolizumab (Cimzia), upadacitinib (Rinvoq), and tofacitinib (Xeljanz)

#### **Renewal Evaluation**

- I. Member has received a previous prior authorization approval for this agent through this health plan or has been established on therapy from a previous health plan; **AND**
- II. Member is not continuing therapy based off being established on therapy through samples, manufacturer coupons, or otherwise. If they have, initial policy criteria must be met for the member to qualify for renewal evaluation through this health plan; **AND**
- III. Member has exhibited improvement or stability of disease symptoms; AND



- IV. Agent prescribed will not be used in combination with other biologics or other non-biologic specialty medication used to treat polyarticular juvenile idiopathic arthritis or another autoimmune condition (e.g., Humira, Xeljanz, Infliximab, etc.); **AND** 
  - A. If the request is for **Brand Humira**: In the absence of a drug shortage, coverage of the multi-source brand drug is to be considered medically necessary when the prescriber is requesting the multi-source brand drug due to a documented adverse reaction to the biosimilar; **AND**
  - B. If the provider has not reported this reaction to MedWatch, please acknowledge the Health Plan or Specialty Pharmacy may report the reaction to MedWatch and may need to contact the provider for more information regarding reaction details for adequate reporting; AND
    - The member experienced a documented severe intolerance to an adequate trial of the biosimilar which caused patient unable to perform activities of daily living OR documentation of disease progression indicative of ineffectiveness; AND
      - . The request is for Brand Humira; AND
        - a. At least two biosimilars have been tried [e.g., adalimumab-bwwd (Hadlima) and adalimumab-adaz (Adalimumab-ADAZ)]; **OR**
      - ii. The request is for Brand Actemra; AND
        - a. tocilizumab-aazg (Tyenne) has been tried; OR
    - The member started therapy with the reference drug and has chart note documentation of an allergic reaction to the biosimilar [i.e. skin rashes (particularly hives), itching, respiratory complications and angioedema] that required medical intervention to prevent impairment or damage (as confirmed by a health plan pharmacist); OR
    - 3. The member started therapy with the reference drug and has chart note documentation of a serious adverse reaction to a biosimilar that caused one or more of the following (as confirmed by a health plan pharmacist), indicating that the reaction:
      - i. Was life-threatening; OR
      - ii. Required hospitalization; **OR**
      - iii. Required intervention to prevent impairment or damage

#### **Supporting Evidence**

I. Biosimilars are FDA-approved biological products highly similar to reference biologics. These products are valuable therapies in the pharmaceutical landscape, offering cost-effective options while maintaining comparable safety and efficacy profiles. One key aspect of their value lies in promoting competition, which can lead to reduced healthcare costs. Additionally, biosimilars play a crucial role in expanding patient access to essential biologic therapies. The FDA has established rigorous regulatory frameworks for biosimilars, ensuring that they undergo comprehensive testing to demonstrate similarity to the reference biologic. This robust regulatory oversight contributes to building confidence among healthcare professionals and patients, reinforcing the evidence supporting biosimilars are as safe and effective as the reference biologic. As a result, biosimilars offer a compelling value proposition by fostering competition, reducing healthcare expenditures, and broadening access to critical biologic treatments. As of 2023 there were 40 FDA-approved biosimilars in the U.S. The Crohn's and Colitis Foundation, American College of Rheumatology and the American Society of Clinical Oncology support biosimilar integration in clinical practice.



- II. Juvenile idiopathic arthritis (JIA) is a grouping of inflammatory disorders that affect children. Polyarticular juvenile idiopathic arthritis (PJIA) is a subset of JIA, which is defined by the presence arthritis in five or more joints during the first six months of illness. Other subsets of JIA include ERA, oligoarthritis (less than five joints affected), systemic juvenile idiopathic arthritis (SJIA; fever, rash, hepatic/splenic/lymphatic involvement) and psoriatic arthritis (psoriasis and dactylitis). While these are distinct disease states, their pathogenesis and presentation are similar so there is significant overlap in effective treatments.
- III. Adalimumab (Humira), etanercept (Enbrel), abatacept (Orencia) and tocilizumab (Actemra) are approved for pediatric patients greater than two years of age with PJIA based on safety and efficacy data from randomized-controlled trials.
- IV. The 2019 ACR JIA guidelines for non-systemic polyarthritis (PJIA) strongly recommend initial therapy with a DMARD for all patients with JIA and active polyarthritis; methotrexate has the strongest evidence, but sulfasalazine and leflunomide can also be used. Adjunctive therapy with NSAIDs and oral or intra-articular glucocorticoids is common. Regardless of disease activity, initial therapy with a DMARD is recommended over a biologic, though there may be certain situations where a biologic as initial therapy is preferred (i.e., high risk joints such as cervical spine, wrist, or hip involved). ACR notes that while initial treatment with biologics was studied in the TREAT-JIA and ACUTE-JIA studies, results were not deemed conclusive enough to make recommendations for biologics as initial therapy at this time. For patients with continued moderate to high disease activity, the guidelines recommend adding a TNF inhibitor, abatacept, or tocilizumab as second-line. The ACR guidelines make a conditional recommendation for switching to non-TNF inhibitor biologics (tocilizumab and abatacept) in patients receiving a TNF inhibitor with continued moderate or high disease activity. It is noted that a second TNF inhibitor may be appropriate for patients who had a good initial response to the first TNF inhibitor but had secondary failure due to suspected drug antibodies developing, and that this conditional recommendation stems from data in adult rheumatoid arthritis patients. Juvenile psoriatic arthritis follows the same treatment paradigm.
- V. A phase 3 double-blind, randomized, placebo-controlled withdrawal study (PROPEL) evaluated the efficacy and safety of tofacitinib (Xeljanz) in patients aged 2-17 years old with active PJIA and who had inadequate response to at least one DMARD or biologic DMARD. The primary endpoint evaluated the occurrence of disease flare at week 44 and was found to be statistically significantly lower in tofacitinib (Xeljanz) group vs the placebo group (29.2 % vs 59.2%, p-value=0.0031). The secondary endpoint found improvements from baseline in questionnaires JIA ACR 30/50/70 and Childhood Health Assessment Questionnaire Disability Index (CHAQ-DI) in tofacitinib vs placebo. Some limitations to the study include potential bias in the open label arm of the study, and the study is unpublished with limited information such as the population of patients currently on DMARD or oral glucocorticoid.
- VI. Sarilumab (Kevzara) is approved for active PJIA in pediatric patients who weigh 63 kg or greater. Use of sarilumab (Kevzara) in this patient population is supported by evidence from adequate and well-controlled studies of sarilumab (Kevzara) in adults with RA, pharmacokinetic data from adult patients with RA, and a pharmacokinetic, pharmacodynamic, dose-finding, and safety study in pediatric patients with PJIA 2 years of age and older. Sarilumab (Kevzara) is not approved in pediatric patients weighing less than 63 kg because of the lack of an appropriate dosage form nor is the safety and efficacy established in those under 2 years of age.
- VII. In September 2024, certolizumab (Cimzia) was approved in PJIA for patients aged two and older. This approval was based on the efficacy of adult patients in RA combined with pharmacokinetic studies in pediatrics. Additionally, an open-label study (PASCAL) was assessed in 193 patients aged two to 17 after failure of biologic/non-biologic dmard. Efficacy was assessed as secondary

- endpoints at week 24, PASCAL was primarily a PK/safety study; the results were consistent with adult RA study patients. Certolizumab (Cimzia) is given as weight-based dosing for this indication.
- VIII. Biologic products are large, complex molecules that are made from living sources, such as bacteria, yeast, and animal cells. Because these products come from living organisms, biologics inherently contain slight variations from batch to batch. Although there is variability within the product, whether a reference drug or biosimilar, this is not anticipated to produce a difference in product effectiveness overall based on the high testing standards set by the FDA.
- IX. Biosimilars are biologic medications that are highly similar to and have no clinically meaningful differences from an existing FDA-approved biologic, known as a reference drug. Biosimilars are made of the same type of living sources, are administered in the same way and have the same strength, dosage, potential treatment benefits, and potential side effects as the reference drug. Due to the complex nature and living nature of biologic products, biosimilars cannot be copied exactly from the reference drug and may contain a mix of many slight variations of a protein. However, this variability is not anticipated to result in a difference in effectiveness or disease control in patients that are switching from the reference drug to the biosimilar based on a rigorous evaluation that biosimilar products go through to ensure their safety, effectiveness and quality.
- X. Data from four robust meta-analyses evaluating the impact of switching from a reference drug to a biosimilar, between biosimilars, or from a biosimilar to reference drug demonstrated that there is no significant difference in clinical, safety, or immunogenicity responses between those that switch products and those that are maintained on the reference drug or single biosimilar product. One analysis that evaluated the effect of successive switches of biosimilar products (the second switch occurring 24 months after switch to first biosimilar) did not increase the risk of immunogenicity compared to previous studies that evaluated the use of one biosimilar. Another analysis that focused heavily on safety outcomes found that the unadjusted overall risk (OR) for the switching group compared to non-switching group for all three safety events of death, serious adverse event (SAE), and discontinuation was 1.003, 1.102, and 0.974, respectively; p-value >0.05 was reported for each safety outcome, indicating no significant difference between groups. Although another analysis concluded that switching from a reference drug to biosimilar for non-medical reasons (i.e., insurance formulary status change) was associated with a high prevalence rate of biosimilar discontinuation due to treatment failure or adverse events (AEs), this rate was comparable to yearly discontinue rates of the original TNF-inhibitor. These results confirm that switching from a reference drug to a biosimilar product pose no additional risks for safety, efficacy, or immunogenicity for patients, and it is not expected that such a change puts the patient at undue risk for inadequate disease management.

## **References**

- 1. UpToDate, Inc. Spondyloarthritis in children. UpToDate [database online]. Waltham, MA. Last updated December 4, 2020. Available at uptodate.com. Accessed February 4, 2022.
- 2. Ringold S, Angeles-han ST, Beukelman T, et al. 2019 American College of Rheumatology/Arthritis Foundation Guideline for the Treatment of Juvenile Idiopathic Arthritis: Therapeutic Approaches for Non-Systemic Polyarthritis, Sacroiliitis, and Enthesitis. Arthritis Care Res (Hoboken). 2019.
- 3. UpToDate, Inc. Polyarticular juvenile idiopathic arthritis: treatment. UpToDate [database online]. Waltham, MA. Last updated October 19, 2020. Available at: http://www.uptodate.com/home/index.html. Last accessed November 22, 2021.
- 4. Brunner H, Ting T, el al. Tofacitinib in treatment of Polyarticular-course Juvenile idiopathic Arthritis: Results of a Phase 3 Randomized Double-blind Placebo withdrawal Study. ACR 2019. Abstract number: L22

- Safety and Tolerability of Tofacitinib for Treatment of Polyarticular Course Juvenile Idiopathic Arthritis. 2020 [PROPEL Study] (NCT02592434)
- 6. Upadactinib (Rinvoq/Rinvoq LQ) [Prescribing information]. North Chicago, IL; AbbVie Inc. Updated April 2024
- 7. Kevzara (sarilumab). Package Insert. Sanofi; Bridgewater, NJ, 08807. Updated June 2024.
- 8. Cimzia (certolizumab). Package Insert. UCB, Inc; Smyrna, GA 30080. Updated September 2024.
- 9. Herndon TM, Ausin C, Brahme NN, et al. Safety outcomes when switching between biosimilars and reference biologics: A systematic review and meta-analysis. PLOS ONE. 2023; 18 (10): 1-15.
- 10. Liu Y, Skup M, Yang M, et al. Discontinuatino and switchback after non-medical switching from originator Tumor Necrosis Factor Alpha (TNF) Inhibitors to Biosimiars: A meta-analysis of real-world studies from 2012 to 2018. Adv Ther. 2022; 39: 3711 3734.
- 11. Lauret A, Molto A, Abitbol V, et al. Effects of successive switches to different biosimilars infliximab on immunogenicity in chronic inflammatory diseases in daily clinical practice. Seminars in Arthritis and Rheumatism. 2020; 50: 1449-1456.
- 12. Ascef BO, Almeida MO, Medeiros-Riberio AC, et al. Impact of switching between reference biologics and biosimilars of tumor necrosis factor inhibitors for rheumatoid arthritis: a systematic review and network meta-analysis. Scientific Reports. 2023; 13: 13699.

# **Enthesitis-Related Arthritis (ERA)**

## **Initial Evaluation**

- Secukinumab (Cosentyx) may be considered medically necessary when the following criteria below are met:
  - A. Member is being managed by, or in consultation with, a rheumatologist; AND
  - B. A diagnosis of Enthesitis-Related Arthritis (ERA) when the following is met:
    - Treatment with at least one oral, non-biologic, non-specialty disease-modifying antirheumatic drug (DMARD) has been ineffective, contraindicated, or not tolerated. Guidelines direct to use of methotrexate, sulfasalazine, hydroxychloroquine, or leflunomide. Other examples include azathioprine and cyclosporine.

#### **Renewal Evaluation**

- I. Member has received a previous prior authorization approval for this agent through this health plan or has been established on therapy from a previous health plan; **AND**
- II. Member is not continuing therapy based off being established on therapy through samples, manufacturer coupons, or otherwise. If they have, initial policy criteria must be met for the member to qualify for renewal evaluation through this health plan; **AND**
- III. Member has exhibited improvement or stability of disease symptoms; AND
- IV. Agent prescribed will not be used in combination with other biologics or other non-biologic specialty medication used to treat enthesitis-related arthritis (ERA) or another auto-immune condition (e.g., Humira, Xeljanz, Infliximab, etc.).

# **Supporting Evidence**

I. Enthesitis-related arthritis (ERA) is a subset of juvenile idiopathic arthritis (JIA) and is characterized primarily by inflammation of the entheses, or connective tissue between tendon/ligament and bone, and commonly affects sacroiliac or lumbosacral joints. Other subsets of JIA include PJIA, oligoarthritis (less than five joints affected), systemic juvenile idiopathic arthritis (SJIA; fever, rash, hepatic/splenic/lymphatic involvement) and psoriatic arthritis (psoriasis and dactylitis). While these are distinct disease states, their pathogenesis and presentation are similar so there is significant overlap in effective treatments.



- II. Secukinumab (Cosentyx) was approved for pediatric patients aged four years or older with ERA based on safety and efficacy from a phase 3 study (JUNIPERA) of children aged 2-17 years with a diagnosis of active ERA or juvenile psoriatic arthritis with an inadequate response or intolerance to at least 1 NSAID and at least 1 DMARD. The majority (67.6% of juvenile psoriatic arthritis, 63.5% of ERA) of patients were taking concomitant methotrexate throughout the study. The primary endpoint was time to flare over a 92-week period, which was met with a statistically significant longer time to flare in the secukinumab group compared to placebo group for both indications; risk of flare was reduced by 53% in ERA (HR 0.47, 95% CI 0.17-1.32) and 85% in juvenile psoriatic arthritis (HR 0.15, 95% CI 0.04-0.56). Improvements in the secondary endpoint JIA ACR 30/50/70/90 were also seen in the intervention group relative to placebo. No new safety signals were discovered, and adverse effects were consistent with the established safety profile of secukinumab.
- III. The 2019 ACR JIA guidelines provide recommendations for enthesitis, which include ERA, psoriatic arthritis, and undifferentiated arthritis, all of which fall under the JIA umbrella. For patients with ERA, initial therapy with an NSAID is recommended. In the second-line setting, ACR provides a conditional recommendation for TNF inhibitors over DMARD, though this is based on low-quality evidence; this recommendation is rooted in retrospective cohort and phase 3 studies of etanercept and adalimumab for several different subtypes of JIA, including ERA, which provided mixed signals that biologics are more effective than placebo or no comparator, but the majority of included patients had previously been treated with at least one NSAID and DMARD. It has also been suggested that methotrexate is not as effective at managing axial manifestations of ERA. However, DMARDs remain a viable first-line option for ERA patients given their well-established efficacy and safety profile, especially in those with mild disease or concomitant active polyarthritis. Age-appropriate biologics approved for ERA, PJIA or juvenile psoriatic arthritis should be reserved for subsequent therapy.
- IV. While other biologics have been evaluated for use in ERA or other JIA subtypes, only secukinumab (Cosentyx) is FDA-approved for ERA. Notably, etanercept and adalimumab have undergone one phase 3 study each in ERA patients but neither have pursued FDA approval. In a 12-week randomized, double-blind study of ERA patients age 6-18 years (n=46) followed by a 180-week open label single-arm extension, adalimumab was found to provide a statistically significant greater reduction in the number of active joints with arthritis at week 12 compared to placebo, but the majority of secondary endpoints, including ACR 30/50/70/90, were not met. In a 12-week single-arm open-label study of JIA patients, including ERA, extended oligoarticular JIA and PsA patients age 12-17 years (n=127) with an 86-week single-arm extension, a greater proportion of patients treated with etanercept achieved JIA ACR30 compared to historical placebo data. No new safety concerns arose during studies. At this time, the quality of these data are considered low due to small sample size, single-arm open-label study design, and lack of clinically meaningful endpoints being met.

### References

- 1. Ringold S, Angeles-han ST, Beukelman T, et al. 2019 American College of Rheumatology/Arthritis Foundation Guideline for the Treatment of Juvenile Idiopathic Arthritis: Therapeutic Approaches for Non-Systemic Polyarthritis, Sacroiliitis, and Enthesitis. *Arthritis Care Res (Hoboken)*. 2019;71(6):846-863.
- 2. Ruperto N, Foeldvari I, Alexeeva E, et al. Lb0004 efficacy and safety of secukinumab in enthesitis-related arthritis and juvenile psoriatic arthritis: primary results from a randomised, double-blind, placebo-controlled, treatment withdrawal, phase 3 study(Junipera). *Annals of the Rheumatic Diseases*. 2021;80(Suppl 1):201-202.
- 3. UpToDate, Inc. Spondyloarthritis in children. UpToDate [database online]. Waltham, MA. Last updated December 4, 2020. Available at uptodate.com. Accessed February 4, 2022.

- 4. Burgos-Vargas R, Tse SML, Horneff G, et al. A randomized, double-blind, placebo-controlled multicenter study of adalimumab in pediatric patients with enthesitis-related arthritis. *Arthritis Care Res (Hoboken)*. 2015;67(11):1503-1512.
- 5. Horneff G, Burgos-Vargas R, Constantin T, et al. Efficacy and safety of open-label etanercept on extended oligoarticular juvenile idiopathic arthritis, enthesitis-related arthritis and psoriatic arthritis: part 1 (Week 12) of the CLIPPER study. *Ann Rheum Dis.* 2014;73(6):1114-1122.

# Systemic Juvenile Idiopathic Arthritis (SJIA)

- I. **Tocilizumab-aazg (Tyenne)** may be considered medically necessary when the following criteria below are met:
  - A. Member is being managed by, or in consultation with, a rheumatologist; AND
  - B. A diagnosis of **active SJIA** when the following are met:
    - Treatment with at least one NSAID (e.g., ibuprofen, naproxen, indomethacin, meloxicam, celecoxib, etc.) or glucocorticoid (i.e., prednisone, hydrocortisone, methylprednisolone, etc.) has been ineffective, contraindicated, or not tolerated; OR
    - 2. Patient has severe active disease as indicated by one of the following:
      - Suspected early macrophage activating syndrome (MAS)
      - ii. Disabling polyarthritis
      - iii. Serositis
- II. **Anakinra (Kineret)** may be considered medically necessary when the following criteria below are met:
  - A. Criteria I(A)-I(B) above are met; **AND**
  - B. Treatment with tocilizumab-aazg (Tyenne) has been ineffective, contraindicated, or not tolerated.
- III. **Abatacept (Orencia)** may be considered medically necessary when the following criteria below are met:
  - A. Criteria I(A)-I(B) above are met; **AND**
  - B. Treatment with anakinra (Kineret) AND tocilizumab-aazg (Tyenne) has been ineffective, contraindicated, or not tolerated.
- IV. **Brand Actemra** may be considered medically necessary when the following criteria below are met:
  - A. Criteria I(A)-I(B) above are met; **AND**
  - B. In the absence of a drug shortage, coverage of the multi-source brand drug is to be considered medically necessary when the prescriber is requesting the multi-source brand drug due to a documented adverse reaction to a biosimilar product; **AND**
  - C. If the provider has not reported this reaction to MedWatch, please acknowledge the Health Plan or Specialty Pharmacy may report the reaction to MedWatch and may need to contact the provider for more information regarding reaction details for adequate reporting; **AND** 
    - The member experienced a documented severe intolerance to an adequate trial of the biosimilar which caused patient unable to perform activities of daily living OR documentation of disease progression indicative of ineffectiveness; OR
    - 2. The member started therapy with the reference drug and has chart note documentation of an allergic reaction to the biosimilar [i.e. skin rashes



- (particularly hives), itching, respiratory complications and angioedema] that required medical intervention to prevent impairment or damage (as confirmed by a health plan pharmacist); **OR**
- 3. The member started therapy with the reference drug and has chart note documentation of a serious adverse reaction to a biosimilar that caused one or more of the following (as confirmed by a health plan pharmacist), indicating that the reaction:
  - i. Was life-threatening; **OR**
  - ii. Required hospitalization; OR
  - iii. Required intervention to prevent impairment or damage; AND
- D. Documentation of treatment with all of the following have been ineffective, contraindicated, or not tolerated: tocilizumab-aazg (Tyenne), anakinra (Kineret), and abatacept (Orencia).

## **Renewal Evaluation**

- I. Member has received a previous prior authorization approval for this agent through this health plan or has been established on therapy from a previous health plan; **AND**
- II. Member is not continuing therapy based off being established on therapy through samples, manufacturer coupons, or otherwise. If they have, initial policy criteria must be met for the member to qualify for renewal evaluation through this health plan; **AND**
- III. Member has exhibited improvement or stability of disease symptoms; AND
- I. Agent prescribed will not be used in combination with other biologics or other non-biologic specialty medication used to treat juvenile idiopathic arthritis or another auto-immune condition (e.g., Otezla, Xeljanz, Olumiant, Infliximab, etc.); **AND** 
  - A. If the request is for **Brand Actemra**: In the absence of a drug shortage, coverage of the multi-source brand drug is to be considered medically necessary when the prescriber is requesting the multi-source brand drug due to a documented adverse reaction to the biosimilar; **AND**
  - B. If the provider has not reported this reaction to MedWatch, please acknowledge the Health Plan or Specialty Pharmacy may report the reaction to MedWatch and may need to contact the provider for more information regarding reaction details for adequate reporting; **AND** 
    - The member experienced a documented severe intolerance to an adequate trial of the biosimilar which caused disability, rendering the patient unable to function or perform activities of daily living; AND
      - tocilizumab-aazg (Tyenne) has been tried; OR
    - 2. The member started therapy with the reference drug and has chart note documentation of an allergic reaction to the biosimilar [i.e. skin rashes (particularly hives), itching, respiratory complications and angioedema] that required medical intervention to prevent impairment or damage (as confirmed by a health plan pharmacist); **OR**
    - 3. The member started therapy with the reference drug and has chart note documentation of a serious adverse reaction to a biosimilar that caused one or more of the following (as confirmed by a health plan pharmacist), indicating that the reaction:
      - i. Was life-threatening; **OR**
      - ii. Required hospitalization; OR
      - iii. Required intervention to prevent impairment or damage



- II. Anakinra (Kineret) does not have FDA approval for SJIA but did gain approval recently by the European Medicines Agency for this indication in 2018. A prospective trial examined 42 children with new-onset disease after no response to a seven-day trial of NSAIDs. Rapid improvement was seen, with inactive disease noted in 55% and 71% of patients at one and three months, respectively. A similar rate of response was seen in a small RCT (ANAJIS) to that seen in the tocilizumab trial and is described below in terms of ACR30.
- III. Tocilizumab is approved for treatment of active SJIA in patients two years and older. In a RCT of 112 children with SJIA for greater than six months, who had an inadequate response to NSAIDs and glucocorticoids, tocilizumab patients were more likely to achieve JIA ACR30 response by week 12 compared to placebo (85% vs 24%, p<0.001).
- IV. The SJIA guidelines updated in 2013 by the ACR note that NSAIDs are recommended as an initial treatment approach. However, based off expert opinion, monotherapy is inappropriate for patients with an MD global assessment score of 5 or greater (0-10 scale), indicating severe disease. Likewise, it is noted that macrophage activation syndrome (MAS) which occurs in approximately 10% of SJIA patients, is a severe, life-threatening condition and delay in IL-1 or IL-6 inhibitor therapy should not occur in this scenario. Anakinra (Kineret) is recommended as an initial treatment option in patients with severely active disease, as well as for patients with continued disease activity after treatment with glucocorticoid or NSAID monotherapy. For those patients who have tried both anakinra (Kineret) and tocilizumab (Actemra) sequentially, abatacept (Orencia) is recommended based off expert opinion. A subset of 37 children with systemic JIA was examined in comparison to placebo in a RCT. After four months of treatment in the initial lead-in period, 24 of 37 patients (65%) treated with abatacept had a ACR30 response, which was similar to response rates seen in patients included with other JIA subtypes.
- V. TNF inhibitors demonstrate greater efficacy in patients with nonsystemic JIA compared to SJIA. For instance, a study of 45 children who had systemic symptoms at the start of TNF inhibitor therapy noted lower rates of remission and a high frequency of disease flare (24% and 45%, respectively).
- VI. Biologic products are large, complex molecules that are made from living sources, such as bacteria, yeast, and animal cells. Because these products come from living organisms, biologics inherently contain slight variations from batch to batch. Although there is variability within the product, whether a reference drug or biosimilar, this is not anticipated to produce a difference in product effectiveness overall based on the high testing standards set by the FDA.
- VII. Biosimilars are biologic medications that are highly similar to and have no clinically meaningful differences from an existing FDA-approved biologic, known as a reference drug. Biosimilars are made of the same type of living sources, are administered in the same way and have the same strength, dosage, potential treatment benefits, and potential side effects as the reference drug. Due to the complex nature and living nature of biologic products, biosimilars cannot be copied exactly from the reference drug and may contain a mix of many slight variations of a protein. However, this variability is not anticipated to result in a difference in effectiveness or disease control in patients that are switching from the reference drug to the biosimilar based on a rigorous evaluation that biosimilar products go through to ensure their safety, effectiveness and quality.
- VIII. Data from four robust meta-analyses evaluating the impact of switching from a reference drug to a biosimilar, between biosimilars, or from a biosimilar to reference drug demonstrated that there is no significant difference in clinical, safety, or immunogenicity responses between those that

switch products and those that are maintained on the reference drug or single biosimilar product. One analysis that evaluated the effect of successive switches of biosimilar products (the second switch occurring 24 months after switch to first biosimilar) did not increase the risk of immunogenicity compared to previous studies that evaluated the use of one biosimilar. Another analysis that focused heavily on safety outcomes found that the unadjusted overall risk (OR) for the switching group compared to non-switching group for all three safety events of death, serious adverse event (SAE), and discontinuation was 1.003, 1.102, and 0.974, respectively; p-value >0.05 was reported for each safety outcome, indicating no significant difference between groups. Although another analysis concluded that switching from a reference drug to biosimilar for non-medical reasons (i.e., insurance formulary status change) was associated with a high prevalence rate of biosimilar discontinuation due to treatment failure or adverse events (AEs), this rate was comparable to yearly discontinue rates of the original TNF-inhibitor. These results confirm that switching from a reference drug to a biosimilar product pose no additional risks for safety, efficacy, or immunogenicity for patients, and it is not expected that such a change puts the patient at undue risk for inadequate disease management.

#### References

- Ringold S, Weiss PF, Beukelman T, et al. 2013 update of the 2011 American College of Rheumatology recommendations for the treatment of juvenile idiopathic arthritis: recommendations for the medical therapy of children with systemic juvenile idiopathic arthritis and tuberculosis screening among children receiving biologic medications. *Arthritis Rheum*. 2013;65(10):2499-2512.
- 2. UpToDate, Inc. Systemic juvenile idiopathic arthritis: treatment. UpToDate [database online]. Waltham, MA. Last updated April 2, 2019. Available at: http://www.uptodate.com/home/index.html.
- 3. De benedetti F, Brunner HI, Ruperto N, et al. Randomized trial of tocilizumab in systemic juvenile idiopathic arthritis. *N Engl J Med.* 2012;367(25):2385-2395.
- 4. Ter haar NM, Van dijkhuizen EHP, Swart JF, et al. Treat-to-target using first-line recombinant interleukin-1 receptor antagonist monotherapy in new-onset systemic juvenile idiopathic arthritis: results from a five year follow-up study. *Arthritis Rheumatol.* 2019.
- 5. Quartier P, Allantaz F, Cimaz R, et al. A multicentre, randomised, double-blind, placebo-controlled trial with the interleukin-1 receptor antagonist anakinra in patients with systemic-onset juvenile idiopathic arthritis (ANAJIS trial). *Ann Rheum Dis.* 2011;70(5):747-754.
- 6. Russo RA, Katsicas MM. Clinical remission in patients with systemic juvenile idiopathic arthritis treated with anti-tumor necrosis factor agents. *J Rheumatol.* 2009;36(5):1078-1082.
- 7. Ruperto N, Lovell DJ, Quartier P, et al. Abatacept in children with juvenile idiopathic arthritis: a randomised, double-blind, placebo-controlled withdrawal trial. *Lancet.* 2008;372(9636):383-391.
- 8. Herndon TM, Ausin C, Brahme NN, et al. Safety outcomes when switching between biosimilars and reference biologics: A systematic review and meta-analysis. PLOS ONE. 2023; 18 (10): 1-15.
- Liu Y, Skup M, Yang M, et al. Discontinuatino and switchback after non-medical switching from originator Tumor Necrosis
  Factor Alpha (TNF) Inhibitors to Biosimiars: A meta-analysis of real-world studies from 2012 to 2018. Adv Ther. 2022; 39:
  3711 3734.
- 10. Lauret A, Molto A, Abitbol V, et al. Effects of successive switches to different biosimilars infliximab on immunogenicity in chronic inflammatory diseases in daily clinical practice. Seminars in Arthritis and Rheumatism. 2020; 50: 1449-1456.
- 11. Ascef BO, Almeida MO, Medeiros-Riberio AC, et al. Impact of switching between reference biologics and biosimilars of tumor necrosis factor inhibitors for rheumatoid arthritis: a systematic review and network meta-analysis. Scientific Reports. 2023; 13: 13699.

# **Psoriatic Arthritis**

- Adalimumab-bwwd (Hadlima), adalimumab-adaz (Adalimumab-ADAZ), etanercept (Enbrel), apremilast (Otezla), secukinumab (Cosentyx), ustekinumab-aekn (Selarsdi), ustekinumab-kfce (Yesintek), ustekinumab-stba (Steqeyma), risankizumab (Skyrizi), or guselkumab (Tremfya) may be considered medically necessary when the following criteria below are met:
  - A. Member is being managed by, or in consultation with, a rheumatologist or dermatologist; **AND**
  - B. A diagnosis of active **psoriatic arthritis** when the following are met:
    - Treatment with non-biologic, non-specialty oral small molecules (OSMs) such as methotrexate, leflunomide, sulfasalazine, or cyclosporine has been ineffective, contraindicated, or not tolerated; OR
    - 2. Presence of active, severe disease as indicated by provider assessment and the presence of at least one of the following:
      - i. Erosive disease
      - ii. Elevated C-reactive protein (CRP) or erythrocyte sedimentation rate (ESR)
      - iii. Long-term damage interfering with function (e.g., joint deformities, vision loss)
      - iv. Major impairment of quality of life due to high disease activity at many sites (including dactylitis, enthesitis) or functionally limiting arthritis at a few sites
- II. **Certolizumab (Cimzia)** may be considered medically necessary when the following criteria below are met:
  - A. Criteria I(A)-I(B) above are met; AND
  - B. Treatment with <u>two</u> of the following has been ineffective or not tolerated, or <u>all</u> are contraindicated: adalimumab [e.g., adalimumab-bwwd (Hadlima), adalimumab-adaz (Adalimumab-ADAZ)], etanercept (Enbrel), secukinumab (Cosentyx), ustekinumab [e.g., ustekinumab-aekn (Selarsdi), ustekinumab-kfce (Yesintek), ustekinumab-stba (Steqeyma)], guselkumab (Tremfya), tofacitinib (Xeljanz/Xeljanz XR), risankizumab (Skyrizi), upadacitinib (Rinvoq), and apremilast (Otezla)
- III. Abatacept (Orencia), golimumab (Simponi), ixekizumab (Taltz), bimekizumab (Bimzelx), nonpreferred ustekinumab biosimilars, or non-preferred adalimumab biosimilars may be considered medically necessary when the following criteria below are met:
  - A. Criteria I(A)-I(B) above are met; **AND**
  - B. Member is 18 years of age or older; AND
    - 1. Treatment with adalimumab [e.g., adalimumab-bwwd (Hadlima), adalimumab-adaz (Adalimumab-ADAZ)], etanercept (Enbrel), apremilast (Otezla), secukinumab (Cosentyx), ustekinumab [e.g., ustekinumab-aekn (Selarsdi), ustekinumab-kfce (Yesintek), ustekinumab-stba (Steqeyma)], certolizumab (Cimzia), risankizumab (Skyrizi), guselkumab (Tremfya), tofacitinib (Xeljanz/Xeljanz XR), and upadacitinib (Rinvoq) has been ineffective, contraindicated, or not tolerated; **AND** 
      - i. If the request is for non-preferred adalimumab biosimilars, at least two preferred adalimumab biosimilars (adalimumab-bwwd (Hadlima) and



- adalimumab-adaz (Adalimumab-ADAZ) have been ineffective, contraindicated, or not tolerated; **OR**
- ii. If the request is for non-preferred ustekinumab biosimilars, at least three preferred ustekinumab biosimilars (ustekinumab-aekn (Selarsdi), ustekinumab-kfce (Yesintek), and ustekinumab-stba (Steqeyma)) have been ineffective, contraindicated, or not tolerated; OR
- C. Member is two to five years of age; AND
  - 1. Treatment with secukinumab (Cosentyx) has been ineffective, contraindicated, or not tolerated; **OR**
- D. Member is six to 17 years of age; AND
  - 1. Treatment with secukinumab (Cosentyx) and ustekinumab [e.g., ustekinumab-aekn (Selarsdi), ustekinumab-kfce (Yesintek), ustekinumab-stba (Steqeyma)], have been ineffective, contraindicated, or not tolerated.
- IV. **Brand Humira or brand Stelara** may be considered medically necessary when the following criteria below are met:
  - A. Criteria I(A)-I(B) above are met; **AND**
  - B. In the absence of a drug shortage, coverage of the brand drug is to be considered medically necessary when the prescriber is requesting the brand drug due to a documented adverse reaction to a biosimilar product; **AND**
  - C. If the provider has not reported this reaction to MedWatch, please acknowledge the Health Plan or Specialty Pharmacy may report the reaction to MedWatch and may need to contact the provider for more information regarding reaction details for adequate reporting; **AND** 
    - The member experienced a documented severe intolerance to an adequate trial of the biosimilar which caused patient unable to perform activities of daily living OR documentation of disease progression indicative of ineffectiveness; AND
      - If the request is for brand Humira, treatment with adalimumab-bwwd (Hadlima) AND adalimumab-adaz (Adalimumab-ADAZ) have been ineffective, contraindicated, or not tolerated; OR
      - ii. If the request is for brand Stelara, treatment with ustekinumab-aekn (Selarsdi), ustekinumab-kfce (Yesintek), AND ustekinumab-stba (Steqeyma) have been ineffective, contraindicated, or not tolerated; **OR**
    - The member started therapy with the reference drug and has chart note documentation of an allergic reaction to the biosimilar [i.e. skin rashes (particularly hives), itching, respiratory complications and angioedema] that required medical intervention to prevent impairment or damage (as confirmed by a health plan pharmacist); OR
    - 3. The member started therapy with the reference drug and has chart note documentation of a serious adverse reaction to a biosimilar that caused one or more of the following (as confirmed by a health plan pharmacist), indicating that the reaction:
      - i. Was life-threatening; **OR**
      - ii. Required hospitalization; **OR**
      - iii. Required intervention to prevent impairment or damage; AND
  - D. Documentation of treatment with all of the following have been ineffective, contraindicated, or not tolerated: adalimumab [e.g., adalimumab-bwwd (Hadlima), adalimumab-adaz (Adalimumab-ADAZ)], etanercept (Enbrel), certolizumab (Cimzia), apremilast (Otezla), secukinumab (Cosentyx), ustekinumab [e.g., ustekinumab-aekn

(Selarsdi), ustekinumab-kfce (Yesintek), ustekinumab-stba (Steqeyma)], guselkumab (Tremfya), tofacitinib (Xeljanz/Xeljanz XR), risankizumab (Skyrizi), and upadacitinib (Rinvoq)

\*Clinical note: If a patient has a diagnosis of both plaque psoriasis and psoriatic arthritis, approval of the requested medication can be made as long as the patient fulfills the criteria for at least one of the disease states and associated medication criteria.

#### **Renewal Evaluation**

- I. Member has received a previous prior authorization approval for this agent through this health plan or has been established on therapy from a previous health plan; **AND**
- II. Member is not continuing therapy based off being established on therapy through samples, manufacturer coupons, or otherwise. If they have, initial policy criteria must be met for the member to qualify for renewal evaluation through this health plan; **AND**
- III. Member has exhibited improvement or stability of disease symptoms; AND
- IV. The medication prescribed will not be used in combination with other biologics or other non-biologic specialty medication used to treat psoriatic arthritis or another auto-immune condition (e.g., Humira, Otezla, Olumiant, etc.); **AND** 
  - A. If the request is for **Brand Humira or Brand Stelara**: In the absence of a drug shortage, coverage of the brand drug is to be considered medically necessary when the prescriber is requesting the brand drug due to a documented adverse reaction to the biosimilar; **AND**
  - B. If the provider has not reported this reaction to MedWatch, please acknowledge the Health Plan or Specialty Pharmacy may report the reaction to MedWatch and may need to contact the provider for more information regarding reaction details for adequate reporting; **AND** 
    - The member experienced a documented severe intolerance to an adequate trial of the biosimilar which caused patient unable to perform activities of daily living OR documentation of disease progression indicative of ineffectiveness; AND
      - If the request is for brand Humira, at least two adalimumab biosimilars have been tried [e.g., adalimumab-bwwd (Hadlima) and adalimumab-adaz (Adalimumab-ADAZ)]; OR
      - ii. If the request is for brand Stelara, at least three ustekinumab biosimilars have been tried [e.g., ustekinumab-aekn (Selarsdi), ustekinumab-kfce (Yesintek), and ustekinumab-stba (Steqeyma)]; OR
    - The member started therapy with the reference drug and has chart note documentation of an allergic reaction to the biosimilar [i.e. skin rashes (particularly hives), itching, respiratory complications and angioedema] that required medical intervention to prevent impairment or damage (as confirmed by a health plan pharmacist); OR
    - 3. The member started therapy with the reference drug and has chart note documentation of a serious adverse reaction to a biosimilar that caused one or more of the following (as confirmed by a health plan pharmacist), indicating that the reaction:
      - i. Was life-threatening; **OR**
      - ii. Required hospitalization; OR
      - iii. Required intervention to prevent impairment or damage



- I. Biosimilars are FDA-approved biological products highly similar to reference biologics. These products are valuable therapies in the pharmaceutical landscape, offering cost-effective options while maintaining comparable safety and efficacy profiles. One key aspect of their value lies in promoting competition, which can lead to reduced healthcare costs. Additionally, biosimilars play a crucial role in expanding patient access to essential biologic therapies. The FDA has established rigorous regulatory frameworks for biosimilars, ensuring that they undergo comprehensive testing to demonstrate similarity to the reference biologic. This robust regulatory oversight contributes to building confidence among healthcare professionals and patients, reinforcing the evidence supporting biosimilars are as safe and effective as the reference biologic. As a result, biosimilars offer a compelling value proposition by fostering competition, reducing healthcare expenditures, and broadening access to critical biologic treatments. As of 2023 there were 40 FDA-approved biosimilars in the U.S. The Crohn's and Colitis Foundation, American College of Rheumatology and the American Society of Clinical Oncology support biosimilar integration in clinical practice.
- II. The above agents are approved for adult patients in the treatment of psoriatic arthritis based on safety and efficacy data from randomized-controlled trials. Additionally, secukinumab (Cosentyx) was approved for pediatric patients aged two years or older with psoriatic arthritis based on safety and efficacy from a phase 3 study (JUNIPERA) of children aged 2-17 years with a diagnosis of active enthesitis-related arthritis or juvenile psoriatic arthritis with an inadequate response or intolerance to at least 1 NSAID and at least 1 DMARD. See PJIA section for additional study details.
- III. The 2018 ACR guidelines for psoriatic arthritis make a conditional recommendation for starting a TNF inhibitor over an OSM as a first-line option for patients who are treatment-naïve with active psoriatic arthritis. This recommendation is based on low- to very-low quality of evidence. Many of the studies in which greater benefit was seen in terms of disease severity or radiographic progression compared methotrexate to TNF inhibitors, however, most patients included in these groups were not truly treatment naïve to OSM medications. Guidelines note that OSM can be used first-line in naïve patients who do not have severe PsA, severe PsO, prefer oral therapy, or have contraindications to TNF inhibitors. In patients who continue to have active disease despite OSM treatment, it is recommended to switch to a TNF inhibitor rather than trying a different OSM.
- IV. According to the 2019 ACR guidelines for juvenile idiopathic arthritis (JIA), which have been described in the PJIA section, treatment of pediatric PsA is similar to adult PsA: oral DMARD as first line, TNF inhibitors or other biologics as second line. Regardless of the level of disease activity, initial therapy with a DMARD is recommended over a biologic. However, initial therapy with a biologic may be preferred for patients with risk factors for/involvement of high-risk joints (cervical spine, wrist, hip), high disease activity, and/or those judged by their physician to be at risk of disabling joint disease.
- V. A systematic review of RCTs published in 2015 examined differences in terms of ACR20 response with biologic versus synthetic DMARDs. A statistically significant benefit was not demonstrated with methotrexate, cyclosporine, or sulfasalazine. Leflunomide did demonstrate a statistically significant benefit, though the magnitude of benefit was lower than all of the biologic DMARDs analyzed. There are many limitations to this review, such as a large proportion of trials/data that only included a small number of patients (less than 100). A recent study compared the TNF inhibitor etanercept to methotrexate monotherapy in patients naïve to both biologics and methotrexate. Patients treated with etanercept were statistically more likely to achieve ACR20

- response at week 24 compared to the methotrexate monotherapy group (difference 9.2%, 95% CI 1.0 to 17.3, p = 0.029).
- VI. The 2018 ACR guidelines for psoriatic arthritis also conditionally recommend for use of a TNF inhibitor biologics over IL-17 inhibitors (ixekizumab, secukinumab) or IL-12/23 inhibitors (ustekinumab). In January 2022, the latest agent, risankizumab, an IL-23 inhibitor, was approved; however, the guidelines have not been updated with regard to place in therapy for risankizumab or other IL-23 inhibitors, such as guselkumab.
- VII. The 2021 Group for Research and Assessment of Psoriasis and Psoriatic Arthritis (GRAPPA) clinical guidelines is the latest international clinical guidance document which makes evidence-based treatment recommendations for adults with PsA, utilizing a domain-based approach, spanning six domains of PsA: peripheral arthritis, axial disease, enthesitis, dactylitis, skin psoriasis and nail psoriasis.
  - In patients presenting with peripheral arthritis and treatment naïve to conventional synthetic disease modifying antirheumatic drugs (csDMARDs) (methotrexate, sulfasalazine, or leflunomide), csDMARDs are strongly recommended as a first-line treatment option.
  - For patients with inadequate response to csDMARDs, TNF inhibitors, IL-17 inhibitors, IL-23 inhibitors, IL-12/23 inhibitors, JAK inhibitors, and PDE4 inhibitors are strongly recommended on the basis of high-moderate quality evidence. Based on current evidence, including head-to-head studies TNF inhibitors, IL-17 inhibitors, and JAK inhibitors are equally recommended. There are no studies comparing IL-23 inhibitors with other bDMARDs or JAK inhibitors.
  - For patients with enthesitis, dactylitis, and nail psoriasis TNF inhibitors, IL-12/23 inhibitors, IL-17 inhibitors, IL-23 inhibitors, JAK inhibitors, and PDE4 inhibitors are equally strongly recommended, while methotrexate carries a conditional recommendation for these disease manifestations. For plaque psoriasis, topical therapies, methotrexate, famarate, and bDMARDs all carry a strong recommendation.
- VIII. Expanded approval of ustekinumab for active psoriatic arthritis for children and adolescents was based on data extrapolation from multiple phase 3 studies for adults and pediatric patients with moderate to severe plaque psoriasis (PSTELLAR, CADMUS, and CADMUS Jr) and multiple phase 3 studies for adults with active psoriatic arthritis (PSUMMIT I and II). Pharmacokinetic and safety data analysis in pediatric patients with active psoriasis and psoriatic arthritis are comparable to adult data in regard to pharmacokinetic concentrations and disease-medication response, with no additional safety issues present in the pediatric population (similar with no new safety signals when compared pediatric AE to adult AE rates).
- IX. Expanded approval of abatacept (Orencia) and etanercept (Enbrel) in pediatric patients ages two and up for psoriatic arthritis was based on data extrapolation from studies in adult populations (PsA and RA) and pediatric patients with PJIA (and PsO for Enbrel). Observed trough concentrations were found to be generally comparable between adults and pediatric patients. Pharmacokinetic exposure is expected to be comparable between adult and pediatric patients with PsA.
- X. Biologic products are large, complex molecules that are made from living sources, such as bacteria, yeast, and animal cells. Because these products come from living organisms, biologics inherently contain slight variations from batch to batch. Although there is variability within the product, whether a reference drug or biosimilar, this is not anticipated to produce a difference in product effectiveness overall based on the high testing standards set by the FDA.



- XI. Biosimilars are biologic medications that are highly similar to and have no clinically meaningful differences from an existing FDA-approved biologic, known as a reference drug. Biosimilars are made of the same type of living sources, are administered in the same way and have the same strength, dosage, potential treatment benefits, and potential side effects as the reference drug. Due to the complex nature and living nature of biologic products, biosimilars cannot be copied exactly from the reference drug and may contain a mix of many slight variations of a protein. However, this variability is not anticipated to result in a difference in effectiveness or disease control in patients that are switching from the reference drug to the biosimilar based on a rigorous evaluation that biosimilar products go through to ensure their safety, effectiveness and quality.
- XII. Data from four robust meta-analyses evaluating the impact of switching from a reference drug to a biosimilar, between biosimilars, or from a biosimilar to reference drug demonstrated that there is no significant difference in clinical, safety, or immunogenicity responses between those that switch products and those that are maintained on the reference drug or single biosimilar product. One analysis that evaluated the effect of successive switches of biosimilar products (the second switch occurring 24 months after switch to first biosimilar) did not increase the risk of immunogenicity compared to previous studies that evaluated the use of one biosimilar. Another analysis that focused heavily on safety outcomes found that the unadjusted overall risk (OR) for the switching group compared to non-switching group for all three safety events of death, serious adverse event (SAE), and discontinuation was 1.003, 1.102, and 0.974, respectively; p-value >0.05 was reported for each safety outcome, indicating no significant difference between groups. Although another analysis concluded that switching from a reference drug to biosimilar for non-medical reasons (i.e., insurance formulary status change) was associated with a high prevalence rate of biosimilar discontinuation due to treatment failure or adverse events (AEs), this rate was comparable to yearly discontinue rates of the original TNF-inhibitor. These results confirm that switching from a reference drug to a biosimilar product pose no additional risks for safety, efficacy, or immunogenicity for patients, and it is not expected that such a change puts the patient at undue risk for inadequate disease management.

### **References:**

- 1. Singh JA, Guyatt G, Ogdie A, et al. Special Article: 2018 American College of Rheumatology/National Psoriasis Foundation Guideline for the Treatment of Psoriatic Arthritis. *Arthritis Rheumatol*. 2019;71(1):5-32.
- 2. Kingsley GH, Scott DL. Assessing the effectiveness of synthetic and biologic disease-modifying antirheumatic drugs in psoriatic arthritis a systematic review. Psoriasis (Auckl). 2015;5:71-81.
- 3. Mease PJ, Gladman DD, Samad AS, et al. Design and rationale of the Study of Etanercept and Methotrexate in Combination or as Monotherapy in Subjects with Psoriatic Arthritis (SEAM-PsA). RMD Open. 2018;4(1):e000606.
- 4. UpToDate, Inc. Treatment of psoriatic arthritis. UpToDate [database online]. Waltham, MA. Last updated November 20, 2018. Available at: http://www.uptodate.com/home/index.html.
- Deodhar A, Helliwell PS, Boehncke WH, et al. Guselkumab in patients with active psoriatic arthritis who were biologic-naive or had previously received TNFα inhibitor treatment (DISCOVER-1): a double-blind, randomised, placebo-controlled phase 3 trial [published correction appears in Lancet. 2020 Apr 4;395(10230):1114]. Lancet. 2020;395(10230):1115-1125. doi:10.1016/S0140-6736(20)30265-8
- Mease PJ, Rahman P, Gottlieb AB, et al. Guselkumab in biologic-naive patients with active psoriatic arthritis (DISCOVER-2): a double-blind, randomised, placebo-controlled phase 3 trial [published correction appears in Lancet. 2020 Apr 4;395(10230):1114]. Lancet. 2020;395(10230):1126-1136. doi:10.1016/S0140-6736(20)30263-4
- 7. Kristensen LE, Keiserman M, Papp K,et al. Efficacy and safety of risankizumab for active psoriatic arthritis: 24-week results from the randomised, double-blind, phase 3 KEEPsAKE 1 trial. Ann Rheum Dis. 2022 Feb;81(2):225-231. doi: 10.1136/annrheumdis-2021-221019. Epub 2021 Dec 15. PMID: 34911706; PMCID: PMC8762015



- 8. Östör A, Van den Bosch F, Papp K, et al. Efficacy and safety of risankizumab for active psoriatic arthritis: 24-week results from the randomised, double-blind, phase 3 KEEPsAKE 2 trial. Ann Rheum Dis. 2021 Nov 23:annrheumdis-2021-221048. doi: 10.1136/annrheumdis-2021-221048. Epub ahead of print. PMID: 34815219.
- 9. Gossec L, Baraliakos X, Kerschbaumer A, et alEULAR recommendations for the management of psoriatic arthritis with pharmacological therapies: 2019 updateAnnals of the Rheumatic Diseases 2020;79:700-712.
- 10. Leu JH, Shiff NJ, Clark M, Bensley K, Lomax KG, Berezny K, Nelson RM, Zhou H, Xu Z. Intravenous Golimumab in Patients with Polyarticular Juvenile Idiopathic Arthritis and Juvenile Psoriatic Arthritis and Subcutaneous Ustekinumab in Patients with Juvenile Psoriatic Arthritis: Extrapolation of Data from Studies in Adults and Adjacent Pediatric Populations. Paediatr Drugs. 2022 Sep 28. doi: 10.1007/s40272-022-00533-y. Epub ahead of print. PMID: 36171515.
- 11. Ritchlin CT, Coates LC, McInnes IB, et al. Bimekizumab treatment in biologic DMARD-naïve patients with active psoriatic arthritis: 52-week efficacy and safety results from the phase III, randomised, placebo-controlled, active reference BE OPTIMAL study. Ann Rheum Dis. 2023;82(11):1404-1414. doi:10.1136/ard-2023-224431
- 12. Merola JF, Landewé R, McInnes IB, et al. Bimekizumab in patients with active psoriatic arthritis and previous inadequate response or intolerance to tumour necrosis factor- $\alpha$  inhibitors: a randomised, double-blind, placebo-controlled, phase 3 trial (BE COMPLETE). Lancet. 2023;401(10370):38-48. doi:10.1016/S0140-6736(22)02303-0
- 13. Coates LC, Soriano ER, Corp N, et al. Group for Research and Assessment of Psoriasis and Psoriatic Arthritis (GRAPPA): updated treatment recommendations for psoriatic arthritis 2021 [published correction appears in Nat Rev Rheumatol. 2022 Dec;18(12):734. doi: 10.1038/s41584-022-00861-w]. Nat Rev Rheumatol. 2022;18(8):465-479. doi:10.1038/s41584-022-00798-0
- 14. Herndon TM, Ausin C, Brahme NN, et al. Safety outcomes when switching between biosimilars and reference biologics: A systematic review and meta-analysis. PLOS ONE. 2023; 18 (10): 1-15.
- 15. Liu Y, Skup M, Yang M, et al. Discontinuatino and switchback after non-medical switching from originator Tumor Necrosis Factor Alpha (TNF) Inhibitors to Biosimiars: A meta-analysis of real-world studies from 2012 to 2018. Adv Ther. 2022; 39: 3711 3734.
- 16. Lauret A, Molto A, Abitbol V, et al. Effects of successive switches to different biosimilars infliximab on immunogenicity in chronic inflammatory diseases in daily clinical practice. Seminars in Arthritis and Rheumatism. 2020; 50: 1449-1456.
- 17. Ascef BO, Almeida MO, Medeiros-Riberio AC, et al. Impact of switching between reference biologics and biosimilars of tumor necrosis factor inhibitors for rheumatoid arthritis: a systematic review and network meta-analysis. Scientific Reports. 2023; 13: 13699.

# **Ankylosing Spondylitis**

- I. Adalimumab-bwwd (Hadlima), adalimumab-adaz (Adalimumab-ADAZ), etanercept (Enbrel) or secukinumab (Cosentyx) may be considered medically necessary when the following criteria below are met:
  - A. Member is being managed by, or in consultation with, a rheumatologist; AND
  - B. A diagnosis of **Ankylosing Spondylitis (Axial Spondyloarthritis)** when the following are met:
    - High disease activity (e.g., bothersome chronic neck, back, or hip pain, peripheral
      joint pain, morning stiffness, fatigue, objective signs of inflammation, functional
      impairment, Bath Ankylosing Spondylitis Disease Activity Index (BASDAI) score of
      ≥4, Ankylosing Spondylitis Disease Activity Score (ASDAS) ≥2.1); AND
    - 2. Treatment with at least two different Nonsteroidal Anti-Inflammatory Drugs (NSAIDs) (e.g., indomethacin, meloxicam, celecoxib, naproxen, nabumetone, etc.) over four weeks has been ineffective, contraindicated, or not tolerated.
- II. **Certolizumab (Cimzia)** may be considered medically necessary when the following criteria below are met:
  - A. Criteria I(A)-I(B) above are met; AND
  - B. Treatment with <u>two</u> of the following has been ineffective or not tolerated, or <u>all</u> are contraindicated: adalimumab [e.g., adalimumab-bwwd (Hadlima), adalimumab-adaz (Adalimumab-ADAZ)], etanercept (Enbrel), secukinumab (Cosentyx), upadacitinib (Rinvoq), or tofacitinib (Xeljanz).

- III. Golimumab (Simponi), ixekizumab (Taltz), bimekizumab (Bimzelx) or non-preferred adalimumab biosimilars may be considered medically necessary when the following criteria below are met:
  - A. Criteria I(A)-I(B) above are met; **AND**
  - B. Treatment with adalimumab [e.g., adalimumab-bwwd (Hadlima), adalimumab-adaz (Adalimumab-ADAZ)], etanercept (Enbrel), certolizumab (Cimzia), secukinumab (Cosentyx), tofacitinib (Xeljanz), and upadacitinib (Rinvoq) has been ineffective, contraindicated, or not tolerated; **AND** 
    - 1. If the request is for non-preferred adalimumab biosimilars, at least two preferred adalimumab biosimilars [adalimumab-bwwd (Hadlima) and adalimumab-adaz (Adalimumab-ADAZ)] have been ineffective, contraindicated, or not tolerated
- IV. **Brand Humira** may be considered medically necessary when the following criteria below are met:
  - A. Criteria I(A)-I(B) above are met; AND
  - B. In the absence of a drug shortage, coverage of the brand drug is to be considered medically necessary when the prescriber is requesting the brand drug due to a documented adverse reaction to a biosimilar product; **AND**
  - C. If the provider has not reported this reaction to MedWatch, please acknowledge the Health Plan or Specialty Pharmacy may report the reaction to MedWatch and may need to contact the provider for more information regarding reaction details for adequate reporting; **AND** 
    - 4. The member experienced a documented severe intolerance to an adequate trial of the biosimilar which caused patient unable to perform activities of daily living OR documentation of disease progression indicative of ineffectiveness; AND
      - At least two biosimilars have been tried [e.g., adalimumab-bwwd (Hadlima) and adalimumab-adaz (Adalimumab-ADAZ)]; OR
    - 2. The member started therapy with the reference drug and has chart note documentation of an allergic reaction to the biosimilar [i.e. skin rashes (particularly hives), itching, respiratory complications and angioedema] that required medical intervention to prevent impairment or damage (as confirmed by a health plan pharmacist); **OR**
    - 3. The member started therapy with the reference drug and has chart note documentation of a serious adverse reaction to a biosimilar that caused one or more of the following (as confirmed by a health plan pharmacist), indicating that the reaction:
      - i. Was life-threatening; **OR**
      - ii. Required hospitalization; OR
      - iii. Required intervention to prevent impairment or damage; AND
  - D. Documentation of treatment with all of the following have been ineffective, contraindicated, or not tolerated: etanercept (Enbrel), certolizumab (Cimzia), secukinumab (Cosentyx), tofacitinib (Xeljanz), and upadacitinib (Rinvoq)

# **Renewal Evaluation**

I. Member has received a previous prior authorization approval for this agent through this health plan or has been established on therapy from a previous health plan; **AND** 



- II. Member is not continuing therapy based off being established on therapy through samples, manufacturer coupons, or otherwise. If they have, initial policy criteria must be met for the member to qualify for renewal evaluation through this health plan; AND
- III. Member has exhibited improvement or stability of disease symptoms; AND
- IV. Agent prescribed will not be used in combination with other biologics or other non-biologic specialty medication used to treat ankylosing spondylitis or another auto-immune condition (e.g., Rinvoq, Otezla, Olumiant, Infliximab, etc.); **AND** 
  - A. If the request is for **Brand Humira**: In the absence of a drug shortage, coverage of the brand drug is to be considered medically necessary when the prescriber is requesting the brand drug due to a documented adverse reaction to the biosimilar; **AND**
  - B. If the provider has not reported this reaction to MedWatch, please acknowledge the Health Plan or Specialty Pharmacy may report the reaction to MedWatch and may need to contact the provider for more information regarding reaction details for adequate reporting; **AND** 
    - The member experienced a documented severe intolerance to an adequate trial of the biosimilar which caused patient unable to perform activities of daily living OR documentation of disease progression indicative of ineffectiveness; AND
      - i. At least two biosimilars have been tried [e.g., adalimumab-bwwd (Hadlima) and adalimumab-adaz (Adalimumab-ADAZ)]; **OR**
    - The member started therapy with the reference drug and has chart note documentation of an allergic reaction to the biosimilar [i.e. skin rashes (particularly hives), itching, respiratory complications and angioedema] that required medical intervention to prevent impairment or damage (as confirmed by a health plan pharmacist); OR
    - 3. The member started therapy with the reference drug and has chart note documentation of a serious adverse reaction to a biosimilar that caused one or more of the following (as confirmed by a health plan pharmacist), indicating that the reaction:
      - i. Was life-threatening; **OR**
      - ii. Required hospitalization; OR
      - iii. Required intervention to prevent impairment or damage

I. Biosimilars are FDA-approved biological products highly similar to reference biologics. These products are valuable therapies in the pharmaceutical landscape, offering cost-effective options while maintaining comparable safety and efficacy profiles. One key aspect of their value lies in promoting competition, which can lead to reduced healthcare costs. Additionally, biosimilars play a crucial role in expanding patient access to essential biologic therapies. The FDA has established rigorous regulatory frameworks for biosimilars, ensuring that they undergo comprehensive testing to demonstrate similarity to the reference biologic. This robust regulatory oversight contributes to building confidence among healthcare professionals and patients, reinforcing the evidence supporting biosimilars are as safe and effective as the reference biologic. As a result, biosimilars offer a compelling value proposition by fostering competition, reducing healthcare expenditures, and broadening access to critical biologic treatments. As of 2023 there were 40 FDA-approved biosimilars in the U.S. The Crohn's and Colitis Foundation, American College of Rheumatology and the American Society of Clinical Oncology support biosimilar integration in clinical practice.

- II. The above agents are approved for adult patients in the treatment of ankylosing spondylitis based on safety and efficacy data from randomized-controlled trials.
- III. Axial spondyloarthritis (SpA or axSpA) is an umbrella term which is comprised of ankylosing spondylitis (AS) and non-radiographic axial spondyloarthritis (nr-axSpA). Ankylosing spondylitis (AS) is an older term and is used interchangeably with the term axial spondyloarthritis (SpA or axSpA). AS or axSpA or SpA or r-axSpA and nr-axSpA represent two stages of the same disease: the nr-axSpA represents an earlier stage without definite radiographic sacroiliitis. In contrast, definitive radiographic changes on X-ray are present with AS. However, not all nr-axSpA patients progress to AS. Additionally, it has been shown that axSpA and nr-axSpA are largely similar with regard to burden of disease, including the presence of comorbidities, treatment received and response. Since typical signs and symptoms of SpA do not depend on the degree of SI joint damage, patients' symptoms present similarly. On average, loss of function and work impairment in nr-axSpA and AS are comparable. Both manifestations deserve the same level of treatment and care. Clinical guideline recommendations for both axSpA and nr-axSpA follow the same recommendations with variable quality of evidence.
- IV. SpA is a relapsing remitting disease. When the disease is active it is characterized by chronic low back pain, swelling, and inflammation with a usual onset before 45 years of age. The disease is also commonly associated with insidious onset, fatigue, morning stiffness, improvement of symptoms with exercise, HLA-B27 positivity, elevated markers of inflammation such as C-reactive protein (CRP) and erythrocyte sedimentation rate (ESR). Peripheral manifestations are also possible and include peripheral arthritis, enthesitis, and dactylitis. Peripheral arthritis commonly presents as arthritis of the knees, ankles etc., enthesitis which is inflammation of entheses, (site of insertion of ligaments, tendons, joint capsule, or fascia to bone) commonly manifests as swelling at the heels, at the insertion of the Achilles tendon, or at the insertion of the plantar fascia ligament into the calcaneus, and dactylitis (sausage digits) manifests as swollen digits. Lastly, extramusculoskeletal manifestations (EMMs) are possible, which include uveitis/iritis, skin psoriasis, and inflammatory bowel disease (IBD). In patients SpA and comorbid EMMs, comorbidities often guide therapeutic choices.
- V. Diagnosis of SpA is challenging which requires weighing of multiple risk factors and is based on clinical presentation in combination with laboratory and imaging tests and exclusion of other more likely diagnoses. Importantly, diagnosis is not made based on Assessment of SpondyloArthritis international society (ASAS) axSpA classification criteria, which is only used for research purposes. Although inflammatory back pain alone is not sufficient to diagnose SpA, its presence is an important initial step in preselection of patients with a high probability of SpA. Other typical features of SpA include good initial response to NSAIDs, peripheral manifestations, EMMs, positive family history, elevated lab markers such CRP and ESR, and HLA-B27 positivity. Imaging (plain radiography or X-ray) can detect sacroiliitis of the axial skeleton in patients with radiographic changes (AS). Patients that are not positive for sacroiliitis by plain imaging or X-rays can undergo MRI to detect inflammatory changes of the joints. Patients without abnormalities on imaging (X-ray or MRI) but with other SpA typical features (symptoms, lab markers, etc.) can be diagnosed with nr-axSpA.
- VI. Bath Ankylosing Spondylitis Disease Activity Index (BASDAI) and Ankylosing Spondylitis Disease Activity Score (ASDAS) are scoring instruments that assess disease activity when monitoring patients with SpA. ASDAS incorporates patient perspectives of their disease activity and includes CRP as an objective measure of inflammation while BASDAI reflects only the patient perspective. Both instruments incorporate questions that assess the level of fatigue, pain, swelling, discomfort, and morning stiffness. While the 2022 ASAS-EULAR clinical guidelines endorse the use of these instruments in clinical practice to determine when escalation in therapy may be

needed and to determine response to treatment, the use of these instruments to determine treatment intensification or baseline disease activity is not strongly recommended in the 2019 ACR/SAA/SPARTAN guidelines. The 2019 ACR/SAA/SPARTAN guidelines conditionally recommend regular-interval use and monitoring of a validated AS disease activity measure and conditionally recommend regular-interval use and monitoring of the CRP concentrations or ESR over usual care. The 2019 ACR/SAA/SPARTAN guidelines further note that no studies addressed the effect of routine monitoring of a disease activity measure, such as the BASDAI or the ASDAS, or acute-phase reactants on outcomes in patients with AS. In clinical settings, the use of BASDAI and ASDAS instruments is not uniformly adopted and other factors other than disease activity often play a role when making treatment decisions. Medical necessity for treatment escalation to a biologic or Janus Kinase (JAK) inhibitor requires that patients have high disease activity which may be defined by BASDAI or ASDAS scores if available or could be determined by a positive rheumatologists' opinion to escalate treatment based on prior failure of conventional therapies (e.g., NSAIDs) and a clinical exam which evaluates presence of ongoing bothersome symptoms, as well as laboratory exams that support ongoing inflammation.

- VII. The 2019 ACR/SAA/SPARTAN and the 2022 ASAS-EULAR guidelines on the treatment of ankylosing spondylitis strongly recommend the use of NSAIDs as first-line treatment (with 70-80% patients responding). No particular NSAID has been determined to be superior in efficacy or safety and guidelines don't recommend a preferred choice. Guidelines recommend that lack of response (or intolerance) to at least two different NSAIDs at maximal doses over one month, or incomplete responses to at least two different NSAIDs over 2 months, would be adequate trials with which to judge NSAID responsiveness prior to escalating to treatment with Tumor Necrosis Factor (TNF) inhibitors.
- VIII. For those patients with inadequate response despite continuous NSAID treatment, the 2019 ACR/SAA/SPARTAN panel recommends the use of TNF inhibitors as the preferred next choice due to experience and familiarity with their long-term safety and toxicity. Guidelines do not recommend any particular TNF inhibitor as the preferred choice. For those patients with continued active disease, the panel conditionally recommends a trial of a different TNF inhibitor over treatment with a non-TNF inhibitor in patients with secondary nonresponse to TNF inhibitor (those that initially responded and subsequently lost response over time). In patients that never responded to a first trial of a TNF inhibitor (primary nonresponse), trial of a different TNF inhibitor is not recommended and use of subsequent biologics of JAK inhibitors is preferred. Patients presenting with peripheral arthritis symptoms have additional treatment options before escalating to a biologic, which include sulfasalazine and local glucocorticoid (GC) injections. GC injections may also be used in patients with isolated sacroiliitis.
- IX. In patients with intolerance, contraindications, or loss of efficacy with TNF inhibitors, the 2019 ACR/SAA/SPARTAN guidelines recommend IL-17A inhibitors next, followed by JAK inhibitors. Precautions for cardiovascular risk, malignancy, and thromboembolic events should be considered in patients starting JAK inhibitors. It is unclear whether the increased risk of cardiovascular events and malignancies is specific to a diagnosis of Rheumatoid Arthritis (RA), reflective of a JAK inhibitor class effect, or specific to tofacitinib (Xeljanz). Until more data becomes available, the 2022 ASAS-EULAR guidelines advise against starting JAK inhibitors in specific populations: patients above 50 years of age with one or more cardiovascular risk factor and patients older than 65 years of age.
- X. According to the 2022 ASAS-EULAR and 2019 ACR/SAA/SPARTAN guidelines, treatment decisions may differ for patients presenting with EMMs. For example, for those with SpA and comorbid uveitis/iritis, adalimumab, infliximab, golimumab, and certolizumab pegol may be preferred over etanercept as this TNF inhibitor showed contradictory results. Secukinumab was

- shown to be unsuccessful in patients with non-infectious uveitis while rates of uveitis flares with ixekizumab have not been well-defined. For patients with comorbid inflammatory bowel disease (IBD), TNF inhibitors are preferred (except etanercept which is not effective in IBD). Secukinumab has been associated with the new onset, or exacerbation, of Crohn's disease. Increased risks of IBD exacerbation appear to also occur with ixekizumab. For psoriasis and SpA, guidelines suggest that IL-17 inhibitors may be preferred, however, no comparative data is available on psoriasis patients with axSpA. For the treatment of psoriasis and SpA, a product that is FDA approved for both indications is preferred.
- XI. The 2019 ACR/SAA/SPARTAN guidelines conditionally recommend against the addition of sulfasalazine or methotrexate to biologic drugs and do not recommend these treatments for those with predominantly axial disease symptoms. This is based off controlled trials demonstrating minimal to no benefit with agents such as sulfasalazine, methotrexate, and leflunomide. Some benefit has been seen in patients with peripheral arthritis, and thus these agents may be considered for patients with ankylosing spondylitis with predominantly peripheral arthritis symptoms. Similar recommendations are made by the 2022 ASAS/EULAR guidelines.
- XII. There is no specific treatment algorithm after primary non-response to biologic (TNF inhibitor or IL-17 inhibitor) or JAK inhibitor therapy. In absence of data showing superiority in the treatment sequence, switching to another biologic DMARD (TNF inhibitor or IL-17 inhibitor) or a JAK inhibitor may be considered.
- XIII. Biologic products are large, complex molecules that are made from living sources, such as bacteria, yeast, and animal cells. Because these products come from living organisms, biologics inherently contain slight variations from batch to batch. Although there is variability within the product, whether a reference drug or biosimilar, this is not anticipated to produce a difference in product effectiveness overall based on the high testing standards set by the FDA.
- XIV. Biosimilars are biologic medications that are highly similar to and have no clinically meaningful differences from an existing FDA-approved biologic, known as a reference drug. Biosimilars are made of the same type of living sources, are administered in the same way and have the same strength, dosage, potential treatment benefits, and potential side effects as the reference drug. Due to the complex nature and living nature of biologic products, biosimilars cannot be copied exactly from the reference drug and may contain a mix of many slight variations of a protein. However, this variability is not anticipated to result in a difference in effectiveness or disease control in patients that are switching from the reference drug to the biosimilar based on a rigorous evaluation that biosimilar products go through to ensure their safety, effectiveness and quality.
- XV. Data from four robust meta-analyses evaluating the impact of switching from a reference drug to a biosimilar, between biosimilars, or from a biosimilar to reference drug demonstrated that there is no significant difference in clinical, safety, or immunogenicity responses between those that switch products and those that are maintained on the reference drug or single biosimilar product. One analysis that evaluated the effect of successive switches of biosimilar products (the second switch occurring 24 months after switch to first biosimilar) did not increase the risk of immunogenicity compared to previous studies that evaluated the use of one biosimilar. Another analysis that focused heavily on safety outcomes found that the unadjusted overall risk (OR) for the switching group compared to non-switching group for all three safety events of death, serious adverse event (SAE), and discontinuation was 1.003, 1.102, and 0.974, respectively; p-value >0.05 was reported for each safety outcome, indicating no significant

difference between groups. Although another analysis concluded that switching from a reference drug to biosimilar for non-medical reasons (i.e., insurance formulary status change) was associated with a high prevalence rate of biosimilar discontinuation due to treatment failure or adverse events (AEs), this rate was comparable to yearly discontinue rates of the original TNF-inhibitor. These results confirm that switching from a reference drug to a biosimilar product pose no additional risks for safety, efficacy, or immunogenicity for patients, and it is not expected that such a change puts the patient at undue risk for inadequate disease management.

#### References

- 1. Ward, M.M., Deodhar, A., Gensler, L.S, et al. 2019 Update of the American College of Rheumatology/Spondylitis Association of America/Spondyloarthritis Research and Treatment Network Recommendations for the treatment of ankylosing spondylitis and nonradiographic axial spondyloarthritis. *Arthritis Rheumatol*, 71: 1599-1613.
- 2. Ramiro S, Nikiphorou E, Sepriano A, et al. ASAS-EULAR recommendations for the management of axial spondyloarthritis: 2022 update. *Ann Rheum Dis*. Published online October 21, 2022:ard-2022-223296.
- 3. UpToDate, Inc. Clinical manifestations of axial spondyloarthritis (ankylosing spondylitis and nonradiographic axial spondyloarthritis) in adults. UpToDate [database online]. Waltham, MA. Last updated November 2, 2022. Available at: http://www.uptodate.com/home/index.html.
- 4. UpToDate, Inc. Treatment of axial spondyloarthritis (ankylosing spondylitis and nonradiographic axial spondloarthritis) in adults. UpToDate [database online]. Waltham, MA. Last updated August 24, 2022. Available at: http://www.uptodate.com/home/index.html.
- 5. UpToDate, Inc. Treatment of peripheral spondyloarthritis. UpToDate [database online]. Waltham, MA. Last updated March 17, 2022. Available at: http://www.uptodate.com/home/index.html.
- 6. Baraliakos X, Deodhar A, van der Heijde D, et al. Bimekizumab treatment in patients with active axial spondyloarthritis: 52-week efficacy and safety from the randomised parallel phase 3 BE MOBILE 1 and BE MOBILE 2 studies. Ann Rheum Dis. 2024;83(2):199-213. Published 2024 Jan 11. doi:10.1136/ard-2023-224803
- 7. Deodhar A. What is non-radiographic axial spondyloarthritis? Spondylitis Association of America. Accessed October 25, 2024. https://spondylitis.org/spondylitis-plus/what-is-non-radiographic-axial-spondyloarthritis/
- 8. Herndon TM, Ausin C, Brahme NN, et al. Safety outcomes when switching between biosimilars and reference biologics: A systematic review and meta-analysis. PLOS ONE. 2023; 18 (10): 1-15.
- 9. Liu Y, Skup M, Yang M, et al. Discontinuatino and switchback after non-medical switching from originator Tumor Necrosis Factor Alpha (TNF) Inhibitors to Biosimiars: A meta-analysis of real-world studies from 2012 to 2018. Adv Ther. 2022; 39: 3711 3734.
- 10. Lauret A, Molto A, Abitbol V, et al. Effects of successive switches to different biosimilars infliximab on immunogenicity in chronic inflammatory diseases in daily clinical practice. Seminars in Arthritis and Rheumatism. 2020; 50: 1449-1456.
- 11. Ascef BO, Almeida MO, Medeiros-Riberio AC, et al. Impact of switching between reference biologics and biosimilars of tumor necrosis factor inhibitors for rheumatoid arthritis: a systematic review and network meta-analysis. Scientific Reports. 2023; 13: 13699.

## Non-radiographic Axial Spondyloarthritis

- I. Adalimumab-bwwd (Hadlima), adalimumab-adaz (Adalimumab-ADAZ), etanercept (Enbrel), certolizumab (Cimzia), or secukinumab (Cosentyx) may be considered medically necessary when the following criteria below are met:
  - A. Member is being managed by, or in consultation with, a rheumatologist; AND
  - B. A diagnosis of **Non-radiographic Axial Spondyloarthritis** when the following are met:
    - High disease activity (e.g., bothersome chronic neck, back, or hip pain, peripheral
      joint pain, morning stiffness, fatigue, objective signs or inflammation, functional
      impairment, Bath Ankylosing Spondylitis Disease Activity Index (BASDAI) score ≥4,
      Ankylosing Spondylitis Disease Activity Score (ASDAS) score ≥2.1; AND



- 2. Treatment with at least two different Nonsteroidal Anti-Inflammatory Drugs (NSAIDs) (e.g., indomethacin, meloxicam, celecoxib, naproxen, nabumetone, etc.) over four weeks has been ineffective, contraindicated, or not tolerated.
- II. **Ixekizumab (Taltz), bimekizumab (Bimzelx) or non-preferred adalimumab biosimilars** may be considered medically necessary when the following criteria below are met:
  - A. Criteria I(A)-I(B) above are met; AND
  - B. Treatment with adalimumab [e.g., adalimumab-bwwd (Hadlima), adalimumab-adaz (Adalimumab-ADAZ)], etanercept (Enbrel), certolizumab (Cimzia), secukinumab (Cosentyx), and upadacitinib (Rinvog) has been ineffective, contraindicated, or not tolerated; **AND** 
    - 1. If the request is for non-preferred adalimumab biosimilars, at least two preferred adalimumab biosimilars [adalimumab-bwwd (Hadlima) and adalimumab-adaz (Adalimumab-ADAZ)] have been ineffective, contraindicated, or not tolerated
- III. Brand Humira may be considered medically necessary when the following criteria below are met:
  - A. Criteria I(A)-I(B) above are met; **AND**
  - B. In the absence of a drug shortage, coverage of the brand drug is to be considered medically necessary when the prescriber is requesting the brand drug due to a documented adverse reaction to a biosimilar product; **AND**
  - C. If the provider has not reported this reaction to MedWatch, please acknowledge the Health Plan or Specialty Pharmacy may report the reaction to MedWatch and may need to contact the provider for more information regarding reaction details for adequate reporting; **AND** 
    - The member experienced a documented severe intolerance to an adequate trial of the biosimilar which caused patient unable to perform activities of daily living OR documentation of disease progression indicative of ineffectiveness; AND
      - i. At least two biosimilars have been tried [e.g., adalimumab-bwwd (Hadlima) and adalimumab-adaz (Adalimumab-ADAZ)]; **OR**
    - The member started therapy with the reference drug and has chart note documentation of an allergic reaction to the biosimilar [i.e. skin rashes (particularly hives), itching, respiratory complications and angioedema] that required medical intervention to prevent impairment or damage (as confirmed by a health plan pharmacist); OR
    - 3. The member started therapy with the reference drug and has chart note documentation of a serious adverse reaction to a biosimilar that caused one or more of the following (as confirmed by a health plan pharmacist), indicating that the reaction:
      - i. Was life-threatening; **OR**
      - ii. Required hospitalization; **OR**
      - Required intervention to prevent impairment or damage; AND
  - D. Documentation of treatment with all of the following have been ineffective, contraindicated, or not tolerated: etanercept (Enbrel), certolizumab (Cimzia), secukinumab (Cosentyx), and upadacitinib (Rinvoq)

# **Renewal Evaluation**

I. Member has received a previous prior authorization approval for this agent through this health plan or has been established on therapy from a previous health plan; **AND** 



- II. Member is not continuing therapy based off being established on therapy through samples, manufacturer coupons, or otherwise. If they have, initial policy criteria must be met for the member to qualify for renewal evaluation through this health plan; **AND**
- III. Member has exhibited improvement or stability of disease symptoms; AND
- IV. Agent prescribed will not be used in combination with other biologics or other non-biologic specialty medication used to treat non-radiographic axial spondyloarthritis or another auto-immune condition (e.g., Otezla, Xeljanz, Olumiant, Infliximab, etc.); **AND** 
  - A. If the request is for **Brand Humira**: In the absence of a drug shortage, coverage of the brand drug is to be considered medically necessary when the prescriber is requesting the brand drug due to a documented adverse reaction to the biosimilar; **AND**
  - B. If the provider has not reported this reaction to MedWatch, please acknowledge the Health Plan or Specialty Pharmacy may report the reaction to MedWatch and may need to contact the provider for more information regarding reaction details for adequate reporting; **AND** 
    - The member experienced a documented severe intolerance to an adequate trial of the biosimilar which caused patient unable to perform activities of daily living OR documentation of disease progression indicative of ineffectiveness; AND
      - i. At least two biosimilars have been tried [e.g., adalimumab-bwwd (Hadlima) and adalimumab-adaz (Adalimumab-ADAZ)]; **OR**
    - The member started therapy with the reference drug and has chart note documentation of an allergic reaction to the biosimilar [i.e. skin rashes (particularly hives), itching, respiratory complications and angioedema] that required medical intervention to prevent impairment or damage (as confirmed by a health plan pharmacist); OR
    - 3. The member started therapy with the reference drug and has chart note documentation of a serious adverse reaction to a biosimilar that caused one or more of the following (as confirmed by a health plan pharmacist), indicating that the reaction:
      - i. Was life-threatening; **OR**
      - ii. Required hospitalization; OR
      - iii. Required intervention to prevent impairment or damage

I. Biosimilars are FDA-approved biological products highly similar to reference biologics. These products are valuable therapies in the pharmaceutical landscape, offering cost-effective options while maintaining comparable safety and efficacy profiles. One key aspect of their value lies in promoting competition, which can lead to reduced healthcare costs. Additionally, biosimilars play a crucial role in expanding patient access to essential biologic therapies. The FDA has established rigorous regulatory frameworks for biosimilars, ensuring that they undergo comprehensive testing to demonstrate similarity to the reference biologic. This robust regulatory oversight contributes to building confidence among healthcare professionals and patients, reinforcing the evidence supporting biosimilars are as safe and effective as the reference biologic. As a result, biosimilars offer a compelling value proposition by fostering competition, reducing healthcare expenditures, and broadening access to critical biologic treatments. As of 2023 there were 40 FDA-approved biosimilars in the U.S. The Crohn's and Colitis Foundation, American College of Rheumatology and the American Society of Clinical Oncology support biosimilar integration in clinical practice.



- II. Currently, certolizumab pegol, ixekizumab, secukinumab, upadacitinib, and bimekizumab are the only FDA approved agent for adults with non-radiographic axial spondyloarthritis. All FDA approved drugs were studied in Phase 3 studies which demonstrated statistically significant improvements in ASAS 40 response and other outcomes. Other TNF inhibitors are approved in Europe for this indication, have demonstrated efficacy in RCTs, and are utilized frequently in clinical practice. For instance, a study of 192 patients taking adalimumab demonstrated significant improvement compared to placebo in ASAS40 response by week 12 in patients with non-radiographic disease (36% vs 15%, p < 0.001). Likewise, etanercept and golimumab have also been approved by the European Medicines Agency, and the 2022 ASAS/EULAR guidelines note that efficacy in regard to musculoskeletal signs and symptoms appears comparable based off indirect comparison.
- III. Axial spondyloarthritis (SpA or axSpA) is an umbrella term which is comprised of ankylosing spondylitis (AS) and non-radiographic axial spondyloarthritis (nr-axSpA). Ankylosing spondylitis (AS) is an older term and is used interchangeably with the term axial spondyloarthritis (SpA or axSpA). AS or axSpA or SpA or r-axSpA and nr-axSpA represent two stages of the same disease: the nr-axSpA represents an earlier stage without definite radiographic sacroiliitis. In contrast, definitive radiographic changes on X-ray are present with AS. However, not all nr-axSpA patients progress to AS. Additionally, it has been shown that axSpA and nr-axSpA are largely similar with regard to burden of disease, including the presence of comorbidities, treatment received and response. Since typical signs and symptoms of SpA do not depend on the degree of SI joint damage, patients' symptoms present similarly. On average, loss of function and work impairment in nr-axSpA and AS are comparable. Both manifestations deserve the same level of treatment and care. Clinical guideline recommendations for both axSpA and nr-axSpA follow the same recommendations with variable quality of evidence.
- IV. SpA is a relapsing remitting disease. When the disease is active it is characterized by chronic low back pain, swelling, and inflammation with a usual onset before 45 years of age. The disease is also commonly associated with insidious onset, fatigue, morning stiffness, improvement of symptoms with exercise, HLA-B27 positivity, elevated markers of inflammation such as C-reactive protein (CRP) and erythrocyte sedimentation rate (ESR). Peripheral manifestations are also possible and include peripheral arthritis, enthesitis, and dactylitis. Peripheral arthritis commonly presents as arthritis of the knees, ankles etc., enthesitis which is inflammation of entheses, (site of insertion of ligaments, tendons, joint capsule, or fascia to bone) commonly manifests as swelling at the heels, at the insertion of the Achilles tendon, or at the insertion of the plantar fascia ligament into the calcaneus, and dactylitis (sausage digits) manifests as swollen digits. Lastly, extramusculoskeletal manifestations (EMMs) are possible, which include uveitis/iritis, skin psoriasis, and inflammatory bowel disease (IBD). In patients SpA and comorbid EMMs, comorbidities often guide therapeutic choices.
- V. Per 2019 ACR/SAA/SPARTAN non-radiographic axial spondyloarthritis treatment guidelines, the panel strongly recommends treatment with TNF inhibitors over no treatment with TNF inhibitors. Moreover, the panel conditionally recommends treatment with TNF inhibitors over treatment with secukinumab or ixekizumab and conditionally recommends treatment with secukinumab or ixekizumab over tofacitinib. In patients with primary nonresponse to the first TNF inhibitor, the panel conditionally recommends switching to secukinumab or ixekizumab over switching to a different TNF inhibitor. A systematic review by Corbett et al published in 2016 demonstrated significant improvement in disease state measures such as the ASAS20 and BASDAI50 in patients with non-radiographic axial spondyloarthritis taking TNF inhibitors such as adalimumab, certolizumab pegol, etanercept, and infliximab.

- VI. Diagnosis of SpA is challenging which requires weighing of multiple risk factors and is based on clinical presentation in combination with laboratory and imaging tests and exclusion of other more likely diagnoses. Importantly, diagnosis is not made based on Assessment of SpondyloArthritis international society (ASAS) axSpA classification criteria, which is only used for research purposes. Although inflammatory back pain alone is not sufficient to diagnose SpA, its presence is an important initial step in preselection of patients with a high probability of SpA. Other typical features of SpA include good initial response to NSAIDs, peripheral manifestations, EMMs, positive family history, elevated lab markers such CRP and ESR, and HLA-B27 positivity. Imaging (plain radiography or X-ray) can detect sacroiliitis of the axial skeleton in patients with radiographic changes (AS). Patients that are not positive for sacroiliitis by plain imaging or X-rays can undergo MRI to detect inflammatory changes of the joints. Patients without abnormalities on imaging (X-ray or MRI) but with other SpA typical features (symptoms, lab markers, etc.) can be diagnosed with nr-axSpA.
- VII. Bath Ankylosing Spondylitis Disease Activity Index (BASDAI) and Ankylosing Spondylitis Disease Activity Score (ASDAS) are scoring instruments that assess disease activity when monitoring patients with SpA. ASDAS incorporates patient perspectives of their disease activity and includes CRP as an objective measure of inflammation while BASDAI reflects only the patient perspective. Both instruments incorporate questions that assess the level of fatigue, pain, swelling, discomfort, and morning stiffness. While the 2022 ASAS-EULAR clinical guidelines endorse the use of these instruments in clinical practice to determine when escalation in therapy may be needed and to determine response to treatment, the use of these instruments to determine treatment intensification or baseline disease activity is not strongly recommended in the 2019 ACR/SAA/SPARTAN guidelines. The 2019 ACR/SAA/SPARTAN guidelines conditionally recommend regular-interval use and monitoring of a validated AS disease activity measure and conditionally recommend regular-interval use and monitoring of the CRP concentrations or ESR over usual care. The 2019 ACR/SAA/SPARTAN guidelines further note that no studies addressed the effect of routine monitoring of a disease activity measure, such as the BASDAI or the ASDAS, or acute-phase reactants on outcomes in patients with AS. In clinical settings, the use of BASDAI and ASDAS instruments is not uniformly adopted and other factors other than disease activity often play a role when making treatment decisions. Medical necessity for treatment escalation to a biologic or Janus Kinase (JAK) inhibitor requires that patients have high disease activity which may be defined by BASDAI or ASDAS scores if available or could be determined by a positive rheumatologists' opinion to escalate treatment based on prior failure of conventional therapies (e.g., NSAIDs) and a clinical exam which evaluates presence of ongoing bothersome symptoms, as well as laboratory exams that support ongoing inflammation.
- VIII. The 2019 ACR/SAA/SPARTAN and the 2022 ASAS-EULAR guidelines on the treatment of ankylosing spondylitis strongly recommend the use of NSAIDs as first-line treatment (with 70-80% patients responding). No particular NSAID has been determined to be superior in efficacy or safety and guidelines don't recommend a preferred choice. Guidelines recommend that lack of response (or intolerance) to at least two different NSAIDs at maximal doses over one month, or incomplete responses to at least two different NSAIDs over 2 months, would be adequate trials with which to judge NSAID responsiveness prior to escalating to treatment with Tumor Necrosis Factor (TNF) inhibitors.
- IX. For those patients with inadequate response despite continuous NSAID treatment, the 2019 ACR/SAA/SPARTAN panel recommends the use of TNF inhibitors as the preferred next choice due to experience and familiarity with their long-term safety and toxicity. Guidelines do not recommend any particular TNF inhibitor as the preferred choice. For those patients with continued active disease, the panel conditionally recommends a trial of a different TNF inhibitor

- over treatment with a non-TNF inhibitor in patients with secondary nonresponse to TNF inhibitor (those that initially responded and subsequently lost response over time). In patients that never responded to a first trial of a TNF inhibitor (primary nonresponse), trial of a different TNF inhibitor is <u>not</u> recommended and use of subsequent biologics of JAK inhibitors is preferred. Patients presenting with peripheral arthritis symptoms have additional treatment options before escalating to a biologic, which include sulfasalazine and local glucocorticoid (GC) injections.
- X. In patients with intolerance, contraindications, or loss of efficacy with TNF inhibitors, the 2019 ACR/SAA/SPARTAN guidelines recommend IL-17A inhibitors next, followed by JAK inhibitors. Precautions for cardiovascular risk, malignancy, and thromboembolic events should be considered in patients starting JAK inhibitors. It is unclear whether the increased risk of cardiovascular events and malignancies is specific to a diagnosis of Rheumatoid Arthritis (RA), reflective of a JAK inhibitor class effect, or specific to tofacitinib (Xeljanz). Until more data becomes available, the 2022 ASAS-EULAR guidelines advise against starting JAK inhibitors in specific populations: patients above 50 years of age with one or more cardiovascular risk factor and patients older than 65 years of age.
- XI. According to the 2022 ASAS-EULAR and 2019 ACR/SAA/SPARTAN guidelines, treatment decisions may differ for patients presenting with EMMs. For example, for those with SpA and comorbid uveitis/iritis, adalimumab, infliximab, golimumab, and certolizumab pegol may be preferred over etanercept as this TNF inhibitor showed contradictory results. Secukinumab was shown to be unsuccessful in patients with non-infectious uveitis while rates of uveitis flares with ixekizumab have not been well-defined. For patients with comorbid inflammatory bowel disease (IBD), TNF inhibitors are preferred (except etanercept which is not effective in IBD). Secukinumab has been associated with the new onset, or exacerbation, of Crohn's disease. Increased risks of IBD exacerbation appear to also occur with ixekizumab. For psoriasis and SpA, guidelines suggest that IL-17 inhibitors may be preferred, however, no comparative data is available on psoriasis patients with axSpA. For the treatment of psoriasis and SpA, a product that is FDA approved for both indications is preferred.
- XII. The 2019 ACR/SAA/SPARTAN guidelines conditionally recommend against the addition of sulfasalazine or methotrexate to biologic drugs and do not recommend these treatments for those with predominantly axial disease symptoms. This is based off controlled trials demonstrating minimal to no benefit with agents such as sulfasalazine, methotrexate, and leflunomide. Some benefit has been seen in patients with peripheral arthritis, and thus these agents may be considered for patients with ankylosing spondylitis with predominantly peripheral arthritis symptoms. Similar recommendations are made by the 2022 ASAS/EULAR guidelines.
- XIII. There is no specific treatment algorithm after primary non-response to biologic (TNF inhibitor or IL-17 inhibitor) or JAK inhibitor therapy. In absence of data showing superiority in the treatment sequence, switching to another biologic DMARD (TNF inhibitor or IL-17 inhibitor) or a JAK inhibitor may be considered.
- XIV. Biologic products are large, complex molecules that are made from living sources, such as bacteria, yeast, and animal cells. Because these products come from living organisms, biologics inherently contain slight variations from batch to batch. Although there is variability within the product, whether a reference drug or biosimilar, this is not anticipated to produce a difference in product effectiveness overall based on the high testing standards set by the FDA.
- XV. Biosimilars are biologic medications that are highly similar to and have no clinically meaningful differences from an existing FDA-approved biologic, known as a reference drug. Biosimilars are

- made of the same type of living sources, are administered in the same way and have the same strength, dosage, potential treatment benefits, and potential side effects as the reference drug. Due to the complex nature and living nature of biologic products, biosimilars cannot be copied exactly from the reference drug and may contain a mix of many slight variations of a protein. However, this variability is not anticipated to result in a difference in effectiveness or disease control in patients that are switching from the reference drug to the biosimilar based on a rigorous evaluation that biosimilar products go through to ensure their safety, effectiveness and quality.
- XVI. Data from four robust meta-analyses evaluating the impact of switching from a reference drug to a biosimilar, between biosimilars, or from a biosimilar to reference drug demonstrated that there is no significant difference in clinical, safety, or immunogenicity responses between those that switch products and those that are maintained on the reference drug or single biosimilar product. One analysis that evaluated the effect of successive switches of biosimilar products (the second switch occurring 24 months after switch to first biosimilar) did not increase the risk of immunogenicity compared to previous studies that evaluated the use of one biosimilar. Another analysis that focused heavily on safety outcomes found that the unadjusted overall risk (OR) for the switching group compared to non-switching group for all three safety events of death, serious adverse event (SAE), and discontinuation was 1.003, 1.102, and 0.974, respectively; p-value >0.05 was reported for each safety outcome, indicating no significant difference between groups. Although another analysis concluded that switching from a reference drug to biosimilar for non-medical reasons (i.e., insurance formulary status change) was associated with a high prevalence rate of biosimilar discontinuation due to treatment failure or adverse events (AEs), this rate was comparable to yearly discontinue rates of the original TNF-inhibitor. These results confirm that switching from a reference drug to a biosimilar product pose no additional risks for safety, efficacy, or immunogenicity for patients, and it is not expected that such a change puts the patient at undue risk for inadequate disease management.

## References

- Deodhar A, Gensler LS, Kay J, et al. A 52-Week Randomized Placebo-Controlled Trial of Certolizumab Pegol in Non-Radiographic Axial Spondyloarthritis. Arthritis Rheumatol. 2019.
- 2. Sieper J, Van der heijde D, Dougados M, et al. Efficacy and safety of adalimumab in patients with non-radiographic axial spondyloarthritis: results of a randomised placebo-controlled trial (ABILITY-1). *Ann Rheum Dis.* 2013;72(6):815-822.
- 3. Deodhar A, van der Heijde D, Gensler LS, Kim TH et al. lxekizumab for patients with non-radiographic axial spondyloarthritis (COAST-X): a randomised, placebo-controlled trial. *Lancet* 2020;395(10217):53-64.
- Corbett M, Soares M, Jhuti G, et al. Tumour necrosis factor-α inhibitors for ankylosing spondylitis and non-radiographic axial spondyloarthritis: a systematic review and economic evaluation. *Health Technol Assess*. 2016;20(9):1-vi. doi:10.3310/hta20090.
- Ward MM, Deodhar A, Gensler LS, et al. 2019 Update of the American College of Rheumatology/ Spondylitis Association of America/Spondyloarthritis Research and Treatment Network Recommendations for the treatment of ankylosing spondylitis and nonradiographic axial spondyloarthritis. *Arthritis Rheumatol*. 2019;71(10):1599-1613.
- 6. Ramiro S, Nikiphorou E, Sepriano A, et al. ASAS-EULAR recommendations for the management of axial spondyloarthritis: 2022 update. *Ann Rheum Dis.* Published online October 21, 2022:ard-2022-223296.
- 7. UpToDate, Inc. Clinical manifestations of axial spondyloarthritis (ankylosing spondylitis and nonradiographic axial spondyloarthritis) in adults. UpToDate [database online]. Waltham, MA. Last updated November 2, 2022. Available at: http://www.uptodate.com/home/index.html.
- 8. UpToDate, Inc. Treatment of axial spondyloarthritis (ankylosing spondylitis and nonradiographic axial spondloarthritis) in adults. UpToDate [database online]. Waltham, MA. Last updated August 24, 2022. Available at: http://www.uptodate.com/home/index.html.
- 9. UpToDate, Inc. Treatment of peripheral spondyloarthritis. UpToDate [database online]. Waltham, MA. Last updated March 17, 2022. Available at: http://www.uptodate.com/home/index.html.



- 10. Baraliakos X, Deodhar A, van der Heijde D, et al. Bimekizumab treatment in patients with active axial spondyloarthritis: 52-week efficacy and safety from the randomised parallel phase 3 BE MOBILE 1 and BE MOBILE 2 studies. Ann Rheum Dis. 2024;83(2):199-213. Published 2024 Jan 11. doi:10.1136/ard-2023-224803
- 11. Deodhar A. What is non-radiographic axial spondyloarthritis? Spondylitis Association of America. Accessed October 25, 2024. https://spondylitis.org/spondylitis-plus/what-is-non-radiographic-axial-spondyloarthritis/
- 12. Herndon TM, Ausin C, Brahme NN, et al. Safety outcomes when switching between biosimilars and reference biologics: A systematic review and meta-analysis. PLOS ONE. 2023; 18 (10): 1-15.
- 13. Liu Y, Skup M, Yang M, et al. Discontinuatino and switchback after non-medical switching from originator Tumor Necrosis Factor Alpha (TNF) Inhibitors to Biosimiars: A meta-analysis of real-world studies from 2012 to 2018. Adv Ther. 2022; 39: 3711 3734.
- 14. Lauret A, Molto A, Abitbol V, et al. Effects of successive switches to different biosimilars infliximab on immunogenicity in chronic inflammatory diseases in daily clinical practice. Seminars in Arthritis and Rheumatism. 2020; 50: 1449-1456.
- 15. Ascef BO, Almeida MO, Medeiros-Riberio AC, et al. Impact of switching between reference biologics and biosimilars of tumor necrosis factor inhibitors for rheumatoid arthritis: a systematic review and network meta-analysis. Scientific Reports. 2023; 13: 13699.

# **Plaque Psoriasis**

- Adalimumab-bwwd (Hadlima), adalimumab-adaz (Adalimumab-ADAZ), etanercept (Enbrel), secukinumab (Cosentyx), apremilast (Otezla), ustekinumab-aekn (Selarsdi), ustekinumab-kfce (Yesintek), ustekinumab-stba (Steqeyma), risankizumab (Skyrizi), or guselkumab (Tremfya) may be considered medically necessary when the following criteria below are met:
  - A. A diagnosis of one of the following:
    - 1. Mild to moderate plaque psoriasis when the following are met:
      - i. The request is for apremilast (Otezla); AND
      - ii. Member has chronic disease (greater than 6 months), and a body surface area under 10% unless areas of the face, ears, hands, feet, genitalia are involved (moves to moderate-severe disease); AND
      - iii. Treatment with the following has been ineffective or not tolerated, or all are contraindicated:
        - a. Phototherapy (UVB or PUVA) unless it is contraindicated: **OR**
        - b. Treatment with at least <u>one</u> of the following groups has been ineffective or not tolerated, unless ALL are contraindicated:
          - i. Group 1: Topical corticosteroids of at least medium/moderate potency (e.g., clobetasol, betamethasone, halobetasol)
          - ii. Group 2: Topical calcineurin inhibitors (e.g., pimecrolimus cream, tacrolimus ointment)
          - iii. Group 3: Topical vitamin D analogue (e.g., calcipotriene)
          - iv. Group 4: Topical retinoid (i.e., tazarotene); OR
    - 2. Moderate to severe plaque psoriasis when the following are met:
      - Member is being managed by, or in consultation with, a dermatologist;
         AND
      - ii. Chronic disease (greater than 6 months), and at least 10% of body surface area is involved or involves areas of the face, ears, hands, feet or genitalia;
      - iii. Treatment with the following has been ineffective or not tolerated, or all are contraindicated:
        - a. Phototherapy (UVB or PUVA); OR



- b. At least one non-biologic, non-specialty DMARD (e.g., methotrexate, cyclosporine, acitretin, azathioprine, etc.)
- II. **Certolizumab (Cimzia)** may be considered medically necessary when the following criteria below are met:
  - A. Criteria I(A) above are met; **AND**
  - B. Treatment with <u>two</u> of the following has been ineffective or not tolerated, or <u>all</u> are contraindicated: adalimumab [e.g., adalimumab-bwwd (Hadlima), adalimumab-adaz (Adalimumab-ADAZ)], etanercept (Enbrel), secukinumab (Cosentyx), ustekinumab [e.g., ustekinumab-aekn (Selarsdi), ustekinumab-kfce (Yesintek), ustekinumab-stba (Steqeyma)], guselkumab (Tremfya), risankizumab (Skyrizi), and apremilast (Otezla)
- III. Brodalumab (Siliq), ixekizumab (Taltz), bimekizumab (Bimzelx), non-preferred ustekinumab biosimilars, or non-preferred adalimumab biosimilars may be considered medically necessary when the following criteria below are met:
  - A. Criteria I(A) above are met; AND
  - B. Treatment with adalimumab [e.g., adalimumab-bwwd (Hadlima), adalimumab-adaz (Adalimumab-ADAZ)], etanercept (Enbrel), secukinumab (Cosentyx), certolizumab (Cimzia), apremilast (Otezla), ustekinumab [e.g., ustekinumab-aekn (Selarsdi), ustekinumab-kfce (Yesintek), ustekinumab-stba (Steqeyma)], guselkumab (Tremfya), and risankizumab (Skyrizi) have been ineffective, contraindicated, or not tolerated; AND
    - 1. If the request is for non-preferred adalimumab biosimilars, at least two preferred adalimumab biosimilars [adalimumab-bwwd (Hadlima) and adalimumab-adaz (Adalimumab-ADAZ)] have been ineffective, contraindicated, or not tolerated; **OR**
    - If the request is for non-preferred ustekinumab biosimilars, at least three
      preferred ustekinumab biosimilars [ustekinumab-aekn (Selarsdi), ustekinumabkfce (Yesintek), ustekinumab-stba (Steqeyma)] have been ineffective,
      contraindicated, or not tolerated.
- IV. **Brand Humira or brand Stelara** may be considered medically necessary when the following criteria below are met:
  - A. Criteria I(A) above are met; **AND**
  - B. In the absence of a drug shortage, coverage of the brand drug is to be considered medically necessary when the prescriber is requesting the brand drug due to a documented adverse reaction to a biosimilar product; **AND**
  - C. If the provider has not reported this reaction to MedWatch, please acknowledge the Health Plan or Specialty Pharmacy may report the reaction to MedWatch and may need to contact the provider for more information regarding reaction details for adequate reporting; **AND** 
    - The member experienced a documented severe intolerance to an adequate trial of the biosimilar which caused patient unable to perform activities of daily living OR documentation of disease progression indicative of ineffectiveness; AND
      - If the request is for brand Humira, treatment with adalimumab-bwwd (Hadlima) AND adalimumab-adaz (Adalimumab-ADAZ) have been ineffective, contraindicated, or not tolerated; OR
      - ii. If the request is for **brand Stelara**, treatment with ustekinumab-aekn (Selarsdi), ustekinumab-kfce (Yesintek), AND ustekinumab-stba (Steqeyma) have been ineffective, not tolerated, or are contraindicated; **OR**



- The member started therapy with the reference drug and has chart note
  documentation of an allergic reaction to the biosimilar [i.e. skin rashes
  (particularly hives), itching, respiratory complications and angioedema] that
  required medical intervention to prevent impairment or damage (as confirmed by
  a health plan pharmacist); OR
- 3. The member started therapy with the reference drug and has chart note documentation of a serious adverse reaction to a biosimilar that caused one or more of the following (as confirmed by a health plan pharmacist), indicating that the reaction:
  - i. Was life-threatening; **OR**
  - ii. Required hospitalization; OR
  - iii. Required intervention to prevent impairment or damage; AND
- D. Documentation of treatment with all of the following have been ineffective, contraindicated, or not tolerated: adalimumab [e.g., adalimumab-bwwd (Hadlima), adalimumab-adaz (Adalimumab-ADAZ)], etanercept (Enbrel), certolizumab (Cimzia), secukinumab (Cosentyx), apremilast (Otezla), ustekinumab [e.g., ustekinumab-aekn (Selarsdi), ustekinumab-kfce (Yesintek), ustekinumab-stba (Steqeyma)], guselkumab (Tremfya), and risankizumab (Skyrizi)

#### **Renewal Evaluation**

- I. Member has received a previous prior authorization approval for this agent through this health plan or has been established on therapy from a previous health plan; **AND**
- II. Member is not continuing therapy based off being established on therapy through samples, manufacturer coupons, or otherwise. If they have, initial policy criteria must be met for the member to qualify for renewal evaluation through this health plan; **AND**
- III. Member has exhibited improvement or stability of disease symptoms; AND
- IV. The medication prescribed will not be used in combination with other biologics or other non-biologic specialty medication used to treat plaque psoriasis or another auto-immune condition (e.g., Otezla, Xeljanz, Olumiant, Rinvoq, etc.); **AND** 
  - A. If the request is for **Brand Humira or Brand Stelara**: In the absence of a drug shortage, coverage of the brand drug is to be considered medically necessary when the prescriber is requesting the brand drug due to a documented adverse reaction to the biosimilar; **AND**
  - B. If the provider has not reported this reaction to MedWatch, please acknowledge the Health Plan or Specialty Pharmacy may report the reaction to MedWatch and may need to contact the provider for more information regarding reaction details for adequate reporting; **AND** 
    - The member experienced a documented severe intolerance to an adequate trial of the biosimilar which caused patient unable to perform activities of daily living OR documentation of disease progression indicative of ineffectiveness; AND
      - If the request is for brand Humira, at least two adalimumab biosimilars have been tried [e.g., adalimumab-bwwd (Hadlima) and adalimumab-adaz (Adalimumab-ADAZ)]; OR
      - ii. If the request is for brand Stelara, at least three ustekinumab biosimilars have been tried [e.g., ustekinumab-aekn (Selarsdi), ustekinumab-kfce (Yesintek), ustekinumab-stba (Steqeyma)]; OR
    - 2. The member started therapy with the reference drug and has chart note documentation of an allergic reaction to the biosimilar [i.e. skin rashes (particularly hives), itching, respiratory complications and angioedema] that

Washington State Rx Services is administered by

- required medical intervention to prevent impairment or damage (as confirmed by a health plan pharmacist); AND
- 3. The member started therapy with the reference drug and has chart note documentation of a serious adverse reaction to a biosimilar that caused one or more of the following (as confirmed by a health plan pharmacist), indicating that the reaction:
  - i. Was life-threatening; OR
  - ii. Required hospitalization; OR
  - iii. Required intervention to prevent impairment or damage

- I. Biosimilars are FDA-approved biological products highly similar to reference biologics. These products are valuable therapies in the pharmaceutical landscape, offering cost-effective options while maintaining comparable safety and efficacy profiles. One key aspect of their value lies in promoting competition, which can lead to reduced healthcare costs. Additionally, biosimilars play a crucial role in expanding patient access to essential biologic therapies. The FDA has established rigorous regulatory frameworks for biosimilars, ensuring that they undergo comprehensive testing to demonstrate similarity to the reference biologic. This robust regulatory oversight contributes to building confidence among healthcare professionals and patients, reinforcing the evidence supporting biosimilars are as safe and effective as the reference biologic. As a result, biosimilars offer a compelling value proposition by fostering competition, reducing healthcare expenditures, and broadening access to critical biologic treatments. As of 2023 there were 40 FDA-approved biosimilars in the U.S. The Crohn's and Colitis Foundation, American College of Rheumatology and the American Society of Clinical Oncology support biosimilar integration in clinical practice.
- II. The above agents are approved in the treatment of moderate to severe plaque psoriasis in adult patients. Otezla, a small-molecule therapy, is the only specialty agent approved for mild psoriasis, making it approved for psoriasis at any severity. As of July 2024, only apremilast (Otezla), etanercept (Enbrel), ixekizumab (Taltz), ustekinumab (Stelara), and secukinumab (Cosentyx) have been studied and approved for use in pediatric patients. Etanercept (Enbrel) is indicated in patients at least four years of age; apremilast (Otezla), ixekizumab (Taltz), ustekinumab (Stelara), and secukinumab (Cosentyx) are indicated in patients at least six years of age.
- III. Adalimumab (Humira), apremilast (Otezla), brodalumab (Siliq), certolizumab (Cimzia), etanercept (Enbrel), ixekizumab (Taltz), guselkumab (Tremfya), risankizumab (Skyrizi), secukinumab (Cosentyx), and ustekinumab (Stelara) statistically significantly improves PASI by at least 90% in patients with moderate to severe plaque psoriasis compared to placebo.
- IV. As of March 2021, there are four head-to-head trials that studied both induction and maintenance treatment, 14 head-to-head induction trials, and seven head-to-head maintenance trials published. Although head-to-head comparisons have shown statistical advantages for one product over another, the clinical meaningfulness of these differences remain unknown, and all products offer improvements in relevant outcomes with comparable safety profile.
  - Induction and maintenance:
    - i. The following agents statistically and significantly improve PASI by at least 90% compared to ustekinumab (Stelara): brodalumab (Siliq) with low certainty evidence; bimekizumab (Bimzelx), risankizumab (Skyrizi), and secukinumab (Cosentyx) with moderate certainty.



#### Induction:

- i. The following agents statistically significantly improve PASI by at least 90% compared to adalimumab (Humira) with moderate certainty: guselkumab (Tremfya) and risankizumab (Skyrizi).
- ii. The following agents statistically and significantly improve PASI by at least 90% compared to etanercept (Enbrel) with moderate certainty: certolizumab (Cimzia), ixekizumab (Taltz), and ustekinumab (Stelara).
- iii. Ixekizumab (Taltz) statistically significantly improves PASI by at least 90% compared to ustekinumab (Stelara) with moderate certainty.
- iv. There is insufficient evidence to suggest that etanercept (Enbrel) is statistically inferior to apremilast (Otezla).

#### Maintenance:

- Guselkumab (Tremfya) statistically significantly improves PASI by at least 90% compared to adalimumab (Humira) and secukinumab (Cosentyx) with moderate certainty.
- ii. Secukinumab (Cosentyx) statistically significantly improves PASI by at least 90% compared to etanercept (Enbrel) with low certainty.

# V. 2019 American Academy of Dermatology (AAD) and National Psoriasis Foundation (NPF) guidelines of care for the management and treatment of psoriasis with biologics:

- "Majority of patients with mild to moderate disease (<10% BSA) are capable of adequately controlling disease solely with topical mediations or phototherapy."
- Guidelines define moderate psoriasis by 3 10% of the total body surface area involved and severe psoriasis is defined as ≥10% BSA involvement; however, psoriasis can be considered severe irrespective of BSA when it occurs in select locations (e.g., hands, feet, scalp, face, or genital area) or when it causes intractable pruritus.
- Biologics may be considered as monotherapy or in combination with other topical or systemic agents in patients with moderate to severe plaque psoriasis.
- Guidelines provide a Grade A recommendation for use of adalimumab (Humira), apremilast (Otezla), brodalumab (Siliq), etanercept (Enbrel), guselkumab (Tremfya), ixekizumab (Taltz), secukinumab (Cosentyx), and ustekinumab (Stelara) and a Grade B recommendation for risankizumab (Skyrizi) as a monotherapy treatment option in adult patients with moderate to severe plaque psoriasis. Guidelines were published in 2019 and precede the FDA-approval of risankizumab; however, phase II and phase III risankizumab (Skyrizi) trials were available and included during guideline development.
- Guidelines have not provided recommendations for certolizumab (Cimzia) and bimekizumab (Bimzelx).
- Guidelines do not point to a specific agent or class when initiating treatment with a biologic. Primary failure is defined as those who are nonresponsive to initial biologic treatment whereas secondary failure represents those who initially respond but lose efficacy over time. Guidelines suggest primary failure to one agent does not preclude successful response to another agent under the same class; however, this may foretell reduced efficacy.
- Guidelines do not provide recommendations for switching therapies.
- Guidelines provide a Grade C recommendation indicating use for adalimumab (Humira), etanercept (Enbrel), or ustekinumab (Stelara) may be combined with apremilast (Otezla) to augment efficacy for the treatment of moderate to severe plaque psoriasis in adults when clinically indicated. This recommendation comes from consensus guidelines,



- opinion, case studies, or disease-oriented evidence. There is lack of patient-oriented evidence to support combination use with other biologics or other non-biologic specialty medications used to treat plaque psoriasis. Therefore, coverage for combination use with other biologics or other non-biologic specialty medications remains experimental and investigational.
- Mild to moderate psoriasis: Guidelines state that because psoriasis generally recurs after discontinuation of topical corticosteroid treatment, it is important to consider using steroid sparing agents that have been developed to supplement and reduce over-reliance on topical corticosteroids as monotherapy, decreasing the risk of corticosteroid adverse effects. Agents such as vitamin D analogues (Grade A recommendation), topical retinoids (Grade B recommendation), and calcineurin inhibitors (Grade B recommendation) can be used as a maintenance treatment.
- As of January 2022, the guidelines have not been updated to place apremilast (Otezla) into a routine place of care in the treatment of mild to moderate psoriasis over the current guidelines of phototherapy, topical treatments, or a systemic DMARD.
- VI. Coverage for the above agents in the setting of palmoplantar psoriasis (defined as psoriasis of the palms or soles presenting with hyperkeratotic, erythematous, plaques and fissures) may be appropriate when criteria for moderate-severe plaque psoriasis are met. Medical necessity for the treatment of guttate psoriasis and/or palmoplantar *pustulosis* are reviewed in the experimental and investigational section of this policy.
- VII. Biologic products are large, complex molecules that are made from living sources, such as bacteria, yeast, and animal cells. Because these products come from living organisms, biologics inherently contain slight variations from batch to batch. Although there is variability within the product, whether a reference drug or biosimilar, this is not anticipated to produce a difference in product effectiveness overall based on the high testing standards set by the FDA.
- VIII. Biosimilars are biologic medications that are highly similar to and have no clinically meaningful differences from an existing FDA-approved biologic, known as a reference drug. Biosimilars are made of the same type of living sources, are administered in the same way and have the same strength, dosage, potential treatment benefits, and potential side effects as the reference drug. Due to the complex nature and living nature of biologic products, biosimilars cannot be copied exactly from the reference drug and may contain a mix of many slight variations of a protein. However, this variability is not anticipated to result in a difference in effectiveness or disease control in patients that are switching from the reference drug to the biosimilar based on a rigorous evaluation that biosimilar products go through to ensure their safety, effectiveness and quality.
- IX. Data from four robust meta-analyses evaluating the impact of switching from a reference drug to a biosimilar, between biosimilars, or from a biosimilar to reference drug demonstrated that there is no significant difference in clinical, safety, or immunogenicity responses between those that switch products and those that are maintained on the reference drug or single biosimilar product. One analysis that evaluated the effect of successive switches of biosimilar products (the second switch occurring 24 months after switch to first biosimilar) did not increase the risk of immunogenicity compared to previous studies that evaluated the use of one biosimilar. Another analysis that focused heavily on safety outcomes found that the unadjusted overall risk (OR) for the switching group compared to non-switching group for all three safety events of death, serious adverse event (SAE), and discontinuation was 1.003, 1.102, and 0.974, respectively; p-value >0.05 was reported for each safety outcome, indicating no significant

difference between groups. Although another analysis concluded that switching from a reference drug to biosimilar for non-medical reasons (i.e., insurance formulary status change) was associated with a high prevalence rate of biosimilar discontinuation due to treatment failure or adverse events (AEs), this rate was comparable to yearly discontinue rates of the original TNF-inhibitor. These results confirm that switching from a reference drug to a biosimilar product pose no additional risks for safety, efficacy, or immunogenicity for patients, and it is not expected that such a change puts the patient at undue risk for inadequate disease management.

#### References

- 1. Adalimumab (Humira) [Prescribing Information]. North Chicago, IL; AbbVie. Updated March 2020.
- 2. Apremilast (Otezla) [Prescribing Information]. Thousand Oaks, CA; Amgen. Updated December 2021.
- 3. Brodalumab (Siliq) [Prescribing Information]. Bridgewater, NJ; Bausch Health. Updated April 2020.
- 4. Certolizumab pegol (Cimzia) [Prescribing Information]. Smyrna, GA; UCB. Updated September 2019.
- 5. Etanercept (Enbrel) [Prescribing Information]. Thousand Oaks, CA; Amgen. Updated August 2020.
- 6. Ixekizumab (Taltz) [Prescribing Information]. Indianapolis, IN; Eli Lilly. Updated May 2020.
- 7. Guselkumab (Tremfya) [Prescribing Information]. Horsham, PA; Janssen. Updated July 2020.
- 8. Risankizumab (Skyrizi) [Prescribing Information]. North Chicago, IL; AbbVie. Updated March 2020.
- 9. Secukinumab (Cosentyx) [Prescribing Information]. East Hanover, NJ; Novartis. Updated June 2020.
- 10. Ustekinumab (Stelara) [Prescribing Information]. Horsham, PA; Janssen. Updated July 2020.
- 11. Bimekizumab (Bimzelx) [Prescribing Information]. Smyrna, GA. UCB, Inc. October 2023.
- 12. Menter A, Strober BE, Kaplan DH, et al. Joint AAD-NPF guidelines of care for the management and treatment of psoriasis with biologics. *J Am Acad Dermatol.* 2019;80(4):1029-1072.
- 13. Menter A, Gelfand JM, Connor C et al. Joint American Academy of Dermatology–National Psoriasis Foundation guidelines of care for the management of psoriasis with systemic nonbiologic therapies. J Amer Academy of Dermol 2020;82:1445-86.
- 14. Sbidian E, Chaimani A, Afach Sivem et al. Systemic pharmacological treatments for chronic plaque psoriasis: a network meta-analysis. *Cochrane Database Syst Rev* 2020;1(1):1-602.
- 15. Singh S, Singh S, Thangaswamy A et al. Efficacy and safety of Risankizumab in moderate to severe psoriasis: A systematic review and meta-analysis. *Dermatol Ther* 2020;e14487.
- 16. Sawyer LM, Cornic L, Levin LA et al. Long-term efficacy of novel therapies in moderate-to-severe plaque psoriasis: a systematic review and network meta-analysis of PASI response. *J Eur Acad Dermatol Venereol* 2019;33(2):355-366.
- 17. Lebwohl M, Blauvelt A, Paul C et al. Certolizumab pegol for the treatment of chronic plaque psoriasis: Results through 48 weeks of a phase 3, multicenter, randomized, double-blind, etanercept- and placebo-controlled study (CIMPACT). *Acad Dermatol* 2018;79(2):266-276.
- 18. Reich K, Armstrong AW, Langley RG et al. Guselkumab versus secukinumab for the treatment of moderate-to-severe psoriasis (ECLIPSE): results from a phase 3, randomised controlled trial. *Lancet* 2019;394(10201):831-839.
- 19. UpToDate, Inc. Psoriasis: Epidemiology, clinical manifestations, and diagnosis. UpToDate [database online]. Waltham, MA. Last updated December 30, 2019. Available at: http://www.uptodate.com/home/index.html.
- 20. Stein Gold L, Papp K, Pariser D, et al. Efficacy and safety of apremilast in patients with mild-to-moderate plaque psoriasis: Results of a phase 3, multicenter, randomized, double-blind, placebo-controlled trial. J Am Acad Dermatol. 2022 Jan;86(1):77-85. doi: 10.1016/j.jaad.2021.07.040. Epub 2021 Jul 31. PMID: 34343599.
- 21. Fiorillo L, Becker E, de Lucas R, et al. Efficacy and safety of apremilast in pediatric patients with moderate-to-severe plaque psoriasis: 16-week results from SPROUT, a randomized controlled trial. *J Am Acad Dermatol*. 2024;90(6):1232-1239. doi:10.1016/j.jaad.2023.11.068
- 22. Herndon TM, Ausin C, Brahme NN, et al. Safety outcomes when switching between biosimilars and reference biologics: A systematic review and meta-analysis. PLOS ONE. 2023; 18 (10): 1-15.
- 23. Liu Y, Skup M, Yang M, et al. Discontinuatino and switchback after non-medical switching from originator Tumor Necrosis Factor Alpha (TNF) Inhibitors to Biosimiars: A meta-analysis of real-world studies from 2012 to 2018. Adv Ther. 2022; 39: 3711 3734.
- 24. Lauret A, Molto A, Abitbol V, et al. Effects of successive switches to different biosimilars infliximab on immunogenicity in chronic inflammatory diseases in daily clinical practice. Seminars in Arthritis and Rheumatism. 2020; 50: 1449-1456.
- 25. Ascef BO, Almeida MO, Medeiros-Riberio AC, et al. Impact of switching between reference biologics and biosimilars of tumor necrosis factor inhibitors for rheumatoid arthritis: a systematic review and network meta-analysis. Scientific Reports. 2023; 13: 13699.

## **Crohn's Disease**

- I. Adalimumab-bwwd (Hadlima), adalimumab-adaz (Adalimumab-ADAZ), guselkumab (Tremfya), ustekinumab-aekn (Selarsdi), ustekinumab-kfce (Yesintek), ustekinumab-stba (Steqeyma), or risankizumab (Skyrizi) may be considered medically necessary when the following criteria below are met:
  - A. Member is being managed by, or in consultation with, a gastroenterologist; AND
  - B. Diagnosis of moderate to severe Crohn's disease; AND
  - C. Provider attestation or clinical documentation of at least one of the following:
    - 1. Treatment with systemic corticosteroids (e.g., prednisone, budesonide) has been ineffective, contraindicated, or not tolerated; **OR**
    - 2. Treatment with an immunomodulator (e.g., methotrexate, azathioprine, 6-mercaptopurine) has been ineffective, contraindicated, or not tolerated; **OR**
    - 3. Provider attestation or clinical documentation of high-risk disease (e.g., symptoms despite conventional therapy, obstruction, abscess, stricture, phlegmon, fistulas, resection, extensive bowel involvement, early age of onset, growth retardation)
- II. **Vedolizumab SC (Entyvio) or certolizumab (Cimzia)** may be considered medically necessary when the following criteria are met:
  - A. Criteria I(A)-I(C) above are met; AND
  - B. Treatment with <u>two</u> of the following have been ineffective, contraindicated, or all are not tolerated: adalimumab [e.g., adalimumab-bwwd (Hadlima), adalimumab-adaz (Adalimumab-ADAZ)], guselkumab (Tremfya), ustekinumab [e.g., ustekinumab-aekn (Selarsdi), ustekinumab-kfce (Yesintek), ustekinumab-stba (Steqeyma)], risankizumab (Skyrizi), or upadacitinib (Rinvoq); **OR** 
    - 1. Member has achieved remission of disease using Entyvio IV and is continuing therapy with the SC formulation.
- III. Mirikizumab (Omvoh), non-preferred ustekinumab biosimilars, or non-preferred adalimumab biosimilars may be considered medically necessary when the following criteria below are met:
  - A. Criteria I(A)-I(C) above are met; AND
  - B. Treatment with adalimumab [e.g., adalimumab-bwwd (Hadlima), adalimumab-adaz (Adalimumab-ADAZ)], ustekinumab [e.g., ustekinumab-aekn (Selarsdi), ustekinumab-kfce (Yesintek), ustekinumab-stba (Steqeyma)], certolizumab (Cimzia), guselkumab (Tremfya), risankizumab (Skyrizi), vedolizumab SC (Entyvio), and upadacitinib (Rinvoq) have been ineffective, contraindicated, or not tolerated; **AND** 
    - If the request is for non-preferred adalimumab biosimilars, at least two preferred adalimumab biosimilars [adalimumab-bwwd (Hadlima) and adalimumab-adaz (Adalimumab-ADAZ)] have been ineffective, contraindicated, or not tolerated; OR
- IV. If the request is for non-preferred ustekinumab biosimilars, at least three preferred ustekinumab biosimilars (ustekinumab-aekn (Selarsdi), ustekinumab-kfce (Yesintek), and ustekinumab-stba (Steqeyma) have been ineffective, contraindicated, or not tolerated. **Infliximab-dyyb (Zymfentra)** is considered not medically necessary when used for all conditions, including but not limited to, maintenance of remission in Crohn's disease in place of intravenous (IV) formulation.
  - A. Infliximab-dyyb (Zymfentra) is considered not medically necessary when used for all indications, including but not limited to maintenance of remission in Crohn's disease.



Intravenous (IV) formulation is clinically comparable in efficacy and safety to the subcutaneous (SC) formulation and is the preferred product which can be accessed via the medical benefit. Preference for SC formulation over IV does not establish medical necessity for use.

- V. **Brand Humira or brand Stelara** may be considered medically necessary when the following criteria below are met:
  - A. Criteria I(A)-I(C) above are met; **AND**
  - B. In the absence of a drug shortage, coverage of the brand drug is to be considered medically necessary when the prescriber is requesting the brand drug due to a documented adverse reaction to a biosimilar product; **AND**
  - C. If the provider has not reported this reaction to MedWatch, please acknowledge the Health Plan or Specialty Pharmacy may report the reaction to MedWatch and may need to contact the provider for more information regarding reaction details for adequate reporting; **AND** 
    - The member experienced a documented severe intolerance to an adequate trial of the biosimilar which caused patient unable to perform activities of daily living OR documentation of disease progression indicative of ineffectiveness; AND
      - If the request is for brand Humira, treatment with adalimumab-bwwd (Hadlima) AND adalimumab-adaz (Adalimumab-ADAZ) have been ineffective, not tolerated, or are contraindicated; OR
      - ii. If the request is for brand Stelara, treatment with ustekinumab-aekn (Selarsdi), ustekinumab-kfce (Yesintek), AND ustekinumab-stba (Steqeyma) have been ineffective, contraindicated, or not tolerated; **OR**
    - The member started therapy with the reference drug and has chart note documentation of an allergic reaction to the biosimilar [i.e. skin rashes (particularly hives), itching, respiratory complications, and angioedema] that required medical intervention to prevent impairment or damage (as confirmed by a health plan pharmacist); AND
    - 3. The member started therapy with the reference drug and has chart note documentation of a serious adverse reaction to a biosimilar that caused one or more of the following (as confirmed by a health plan pharmacist), indicating that the reaction:
      - i. Was life-threatening; **OR**
      - ii. Required hospitalization; OR
      - iii. Required intervention to prevent impairment or damage; AND
  - D. Documentation of treatment with all of the following have been ineffective, contraindicated, or not tolerated: adalimumab [e.g., adalimumab-bwwd (Hadlima), adalimumab-adaz (Adalimumab-ADAZ)], ustekinumab [e.g., ustekinumab-aekn (Selarsdi), ustekinumab-kfce (Yesintek), AND ustekinumab-stba (Steqeyma)], certolizumab (Cimzia), guselkumab (Tremfya), risankizumab (Skyrizi), vedolizumab SC (Entyvio), and upadacitinib (Rinvog)

## **Renewal Evaluation**

I. Member has received a previous prior authorization approval for this agent through this health plan or has been established on therapy from a previous health plan; **AND** 



- II. Member is not continuing therapy based off being established on therapy through samples, manufacturer coupons, or otherwise. If they have, initial policy criteria must be met for the member to qualify for renewal evaluation through this health plan; **AND**
- III. Member has exhibited improvement or stability of disease symptoms; AND
- IV. Agent prescribed will not be used in combination with other biologics or other non-biologic specialty medication used to treat Crohn's disease or another auto-immune condition (e.g., Otezla, Xeljanz, Olumiant, Infliximab, etc.); AND
  - A. If the request is for **Brand Humira or Brand Stelara**: In the absence of a drug shortage, coverage of the brand drug is to be considered medically necessary when the prescriber is requesting the brand drug due to a documented adverse reaction to the biosimilar; **AND**
  - B. If the provider has not reported this reaction to MedWatch, please acknowledge the Health Plan or Specialty Pharmacy may report the reaction to MedWatch and may need to contact the provider for more information regarding reaction details for adequate reporting; **AND** 
    - The member experienced a documented severe intolerance to an adequate trial of the biosimilar which caused patient unable to perform activities of daily living OR documentation of disease progression indicative of ineffectiveness; AND
      - i. If the request is for brand Humira, at least two adalimumab biosimilars have been tried [e.g., adalimumab-bwwd (Hadlima) and adalimumab-adaz (Adalimumab-ADAZ)]; **OR**
      - ii. If the request is for brand Stelara, at least three ustekinumab biosimilars have been tried [e.g., ustekinumab-aekn (Selarsdi), ustekinumab-kfce (Yesintek), and ustekinumab-stba (Steqeyma)]; OR
    - The member started therapy with the reference drug and has chart note
      documentation of an allergic reaction to the biosimilar [i.e. skin rashes
      (particularly hives), itching, respiratory complications, and angioedema] that
      required medical intervention to prevent impairment or damage (as confirmed by
      a health plan pharmacist); OR
    - 3. The member started therapy with the reference drug and has chart note documentation of a serious adverse reaction to a biosimilar that caused one or more of the following (as confirmed by a health plan pharmacist), indicating that the reaction:
      - i. Was life-threatening; OR
      - ii. Required hospitalization; OR
      - iii. Required intervention to prevent impairment or damage

I. Biosimilars are FDA-approved biological products highly similar to reference biologics. These products are valuable therapies in the pharmaceutical landscape, offering cost-effective options while maintaining comparable safety and efficacy profiles. One key aspect of their value lies in promoting competition, which can lead to reduced healthcare costs. Additionally, biosimilars play a crucial role in expanding patient access to essential biologic therapies. The FDA has established rigorous regulatory frameworks for biosimilars, ensuring that they undergo comprehensive testing to demonstrate similarity to the reference biologic. This robust regulatory oversight contributes to building confidence among healthcare professionals and patients, reinforcing the evidence supporting biosimilars are as safe and effective as the reference biologic. As a result, biosimilars offer a compelling value proposition by fostering competition, reducing healthcare expenditures, and broadening access to critical biologic



- treatments. As of 2023 there were 40 FDA-approved biosimilars in the U.S. The Crohn's and Colitis Foundation, American College of Rheumatology and the American Society of Clinical Oncology support biosimilar integration in clinical practice.
- II. The above agents are FDA approved for the treatment of moderate to severe Crohn's disease (CD) based on safety and efficacy data from randomized-controlled trials. Certolizumab pegol (Cimzia), guselkumab (Tremfya), ustekinumab (Stelara), risankizumab (Skyrizi), infliximab-dyyb (Zymfentra), mirikizumab (Omvoh), and vedolizumab SC (Entyvio) are FDA-approved in adults only, while adalimumab (Humira) is approved in patients six years of age and older.
- III. Diagnosis of CD is based on a combination of clinical presentation, endoscopic, radiologic, histologic, and pathologic findings that demonstrate inflammation of the luminal GI tract. As such, it is recommended that diagnosis is made by a provider specialized in detecting and treating inflammatory bowel diseases, such as a gastroenterologist.
- IV. Therapeutic recommendations for patients with CD are established based upon disease location, disease severity, disease associated complications, and future disease prognosis. The goals of therapy are to induce remission, prevent relapse, and prevent the occurrence of disease complications, such as stricture and fistula.

### **Moderate to severe CD**

- V. According to the 2018 American College of Gastroenterology (ACG) guidelines patients with moderate to severe CD are considered to have failed to respond to treatment for mild to moderate disease, or those with more prominent symptoms of fever, significant weight loss, abdominal pain or tenderness, intermittent nausea or vomiting (without obstructive findings), or significant anemia. They have moderate to severely active endoscopic mucosal disease and disease activity corresponding to Crohn's Disease Activity Index (CDAI) score of 220-450.
- VI. The symptoms of CD do not correlate well with the presence of active inflammation, and therefore should not be the sole guide for therapy. Objective evaluation by endoscopic imaging should be undertaken to avoid errors of under or overtreatment.
- VII. Patients with CD are at risk of developing intestinal complications such as strictures, abscess, fistula, or phlegmon formation. According to the 2018 ACG guidelines features associated with high risk for progressive disease include age at diagnosis, initial extensive bowel involvement, ileal/ileocolonic or proximal gastrointestinal (GI) involvement, perianal/severe rectal disease, and patients presenting with a penetrating or stenosis disease phenotype.
- VIII. For patients with moderate to severe disease and those with moderate to high-risk disease, the 2018 ACG guidelines recommend treatment with oral corticosteroids used short term to induce remission (strong recommendation, moderate level of evidence). However, it is noted that one in five patients will become steroid refractory which is thought to be the result of unreliable efficacy in healing of the mucosa associated with steroids (weak recommendation, low level of evidence). Corticosteroids are also implicated in the development of perforating complications (abscess and fistula) and are relatively contraindicated in those patients. The 2021 American Gastroenterological Association (AGA) clinical guidelines make similar recommendations and suggest the use of corticosteroids in adult outpatients with moderate to severe CD over no treatment for induction of remission (conditional recommendation, moderate level of evidence).
- IX. In patients with moderate to severe CD who remain symptomatic despite current or prior corticosteroid therapy, 2018 ACG guidelines recommend immunomodulators such as azathioprine, 6-mercaptopurine (strong recommendation, moderate level of evidence), and methotrexate (conditional recommendation, low level of evidence) to be effective for maintenance of remission. Due to slow time to clinical response that may not be evident for as long as 12 weeks, these agents are not recommended for short-term induction. The 2021 AGA

- guidelines make similar suggestions and recommend the use of thiopurines over no treatment for the maintenance of remission (conditional recommendation, low level of evidence).
- X. ACG guidelines recommend anti-TNF-alpha agents (infliximab [e.g., Remicade, Inflectra], adalimumab [Humira], certolizumab pegol [Cimzia]) in patients resistant to treatment with corticosteroids and refractory to thiopurines or methotrexate (strong recommendation, moderate level of evidence). Additionally, combination therapy of infliximab (e.g., Remicade, Inflectra) with immunomodulators (thiopurines) is more effective than treatment with either immunomodulators alone or infliximab (e.g., Remicade, Inflectra) alone in patients who are naïve to those agents (strong recommendation, high level of evidence). Recommendations are also made regarding the use of vedolizumab (Entyvio), natalizumab (Tysabri), and ustekinumab (Stelara) without preference for one biologic over the other. The AGA guidelines recommend early introduction of biologics with or without immunomodulators rather than delaying their use until after failure of 5-aminosalicylates and/or corticosteroids; however, this recommendation is conditional with low certainty of evidence.
- XI. Adalimumab (Humira), ustekinumab (Stelara), certolizumab (Cimzia), infliximab (e.g., Remicade, Inflectra), vedolizumab (Entyvio), natalizumab (Tysabri), guselkumab (Tremfya), risankizumab (Skyrizi), mirikizumab (Omvoh), and infliximab-dyyb (Zymfentra) have not been studied in head-to-head trials to compare the efficacy and safety between these agents. Results from studies of each agent against placebo have shown statistically and clinically significant efficacy outcomes in inducing and maintaining remission during their respective pivotal trials. The net health benefit provided by all biologic agents FDA approved for the treatment of moderate to severe CD in adults is incremental or better when evaluated against placebo.
- XII. The timing of introduction of biologic agents is a matter of debate and more studies are needed to assess a stepwise approach versus earlier administration of biologic agents in patients with moderate to severe disease. The 2019 British Society of Gastroenterology guidelines suggest that systemic corticosteroids are still an effective initial therapy for uncomplicated luminal moderate to severe disease, regardless of disease location; however, every effort should be made to limit exposure (strong recommendation, high-quality evidence). In patients with an aggressive disease course, or high risk, poor prognostic factors, early introduction of biologics may be considered (weak recommendation, moderate-quality evidence). High risk features include extensive disease, complex (stricturing or penetrating disease), perianal fistulizing disease, age under 40 years at diagnosis, and the need for steroids to control index flare; however, the predictive power of these features is limited.

# High-risk/severe CD

- XIII. Patients who are considered to have severe/fulminant disease are those with persistent symptoms despite the introduction of conventional corticosteroids or biologic agents as outpatients, or individuals presenting with high fevers, persistent vomiting, evidence of intestinal obstruction, significant peritoneal signs such as involuntary guarding or rebound tenderness, cachexia, or evidence of an abscess. They have endoscopic or radiographic evidence of severe mucosal disease and disease activity corresponding to CDAI score of >450.
- XIV. Collective evidence suggests that initial treatment with biologics may be considered for patients with the following disease features: severe CD (CDAI >450, evidence of intestinal obstruction, abscess, stricture, or phlegmon, and endoscopic or radiographic evidence of severe mucosal disease such as deep ulcerations), perianal fistulizing disease, and pre- and post-operative CD. Additional consideration may be given to patients presenting with other poor prognostic factors (e.g., extensive bowel involvement, early age of onset) and should be evaluated on a case-bycase basis.

# **Pediatric CD**

- XV. Children and adolescents with CD often present with a more complicated disease course compared to adult patients. Additionally, the potential impact of CD on growth, pubertal, and emotional development warrants a specific management strategy. The goals of therapy in pediatric CD are to relieve symptoms, achieve remission, optimize growth, and improve quality of life while minimizing drug toxicity.
- XVI. Oral corticosteroids are recommended for inducing remission in children with moderate to severe active luminal CD. Corticosteroids should not be used as maintenance therapy. Thiopurines (azathioprine or 6-mercaptopurine) and methotrexate are recommended options for maintenance of steroid free remission in children at risk for poor disease outcomes. Methotrexate can be used as primary maintenance therapy or in thiopurine failure.
- XVII. Anti-TNF-alpha therapy is recommended for inducing and maintaining remission in children with chronically active luminal CD despite prior optimized immunomodulator therapy or with active steroid-refractory disease. Anti-TNF-alpha therapy is recommended as primary induction and maintenance therapy for children with active perianal and fistulizing disease and can be considered for selected children with high risk for poor outcomes. According to ECCO/ESPGHAN clinical guidelines on the management of pediatric CD, early use of immunomodulators and biologics warrants selection of ideal candidates who are at high risk for developing severe disease and depends on predictive factors. Predictive factors are largely the same as the ones for adults but further include the presence of marked growth retardation (>-2.5 height Z scores) and severe osteoporosis.
- XVIII. Biologic products are large, complex molecules that are made from living sources, such as bacteria, yeast, and animal cells. Because these products come from living organisms, biologics inherently contain slight variations from batch to batch. Although there is variability within the product, whether a reference drug or biosimilar, this is not anticipated to produce a difference in product effectiveness overall based on the high testing standards set by the FDA.
- XIX. Biosimilars are biologic medications that are highly similar to and have no clinically meaningful differences from an existing FDA-approved biologic, known as a reference drug. Biosimilars are made of the same type of living sources, are administered in the same way and have the same strength, dosage, potential treatment benefits, and potential side effects as the reference drug. Due to the complex nature and living nature of biologic products, biosimilars cannot be copied exactly from the reference drug and may contain a mix of many slight variations of a protein. However, this variability is not anticipated to result in a difference in effectiveness or disease control in patients that are switching from the reference drug to the biosimilar based on a rigorous evaluation that biosimilar products go through to ensure their safety, effectiveness and quality.
- XX. Data from four robust meta-analyses evaluating the impact of switching from a reference drug to a biosimilar, between biosimilars, or from a biosimilar to reference drug demonstrated that there is no significant difference in clinical, safety, or immunogenicity responses between those that switch products and those that are maintained on the reference drug or single biosimilar product. One analysis that evaluated the effect of successive switches of biosimilar products (the second switch occurring 24 months after switch to first biosimilar) did not increase the risk of immunogenicity compared to previous studies that evaluated the use of one biosimilar. Another analysis that focused heavily on safety outcomes found that the unadjusted overall risk (OR) for the switching group compared to non-switching group for all three safety events of death, serious adverse event (SAE), and discontinuation was 1.003, 1.102, and 0.974, respectively; p-value >0.05 was reported for each safety outcome, indicating no significant difference between groups. Although another analysis concluded that switching from a

reference drug to biosimilar for non-medical reasons (i.e., insurance formulary status change) was associated with a high prevalence rate of biosimilar discontinuation due to treatment failure or adverse events (AEs), this rate was comparable to yearly discontinue rates of the original TNF-inhibitor. These results confirm that switching from a reference drug to a biosimilar product pose no additional risks for safety, efficacy, or immunogenicity for patients, and it is not expected that such a change puts the patient at undue risk for inadequate disease management.

### References

- 1. Adalimumab (Humira) [Prescribing Information] North Chicago, IL; AbbVie Inc., February 2021.
- 2. Certolizumab (Cimzia) [Prescribing Information] Smyrna, GA. UCB Inc., September 2019.
- 3. Ustekinumab (Stelara) [Prescribing Information] Raritan, NJ; Janssen Biotech, Inc. December 2020.
- 4. Risankizumab (Skyrizi) [Prescribing Information]. North Chicago, IL; AbbVie. Updated January 2021.
- 5. Infliximab (Zymfentra) [Prescribing Information] Jersey City, NJ; Celltrion USA Inc., October 2023
- 6. Vedolizumab (Entyvio) [Prescribing Information]. Cambridge, MA, Takeda., April 2024.
- 7. Mirikizumab (Omvoh) [Prescribing information]. Indianapolis, IN. January 2025.
- 8. Singh S, Fumery M, Sandborn WJ, et al. Systematic review and network meta-analysis: first- and second-line biologic therapies for moderate-severe Crohn's disease. Aliment Pharmacol Ther. 2018;48(4):394-409. doi:10.1111/apt.14852
- 9. Ma C, Lee JK, Mitra AR, et al. Systematic review with meta-analysis: efficacy and safety of oral Janus kinase inhibitors for inflammatory bowel disease. Aliment Pharmacol Ther. 2019;50(1):5-23. doi:10.1111/apt.15297
- 10. Nelson SM, Nguyen TM, McDonald JW, et al. Natalizumab for induction of remission in Crohn's disease. Cochrane Database Syst Rev. 2018;8(8):CD006097. Published 2018 Aug 1. doi:10.1002/14651858.CD006097.pub3
- 11. Lichtenstein GR, Loftus EV, Isaacs KL, Regueiro MD, Gerson LB, Sands BE. ACG Clinical Guideline: Management of Crohn's Disease in Adults. Am J Gastroenterol. 2018;113(4):481-517.
- 12. Lamb, Christopher Andrew et al. "British Society of Gastroenterology consensus guidelines on the management of inflammatory bowel disease in adults." Gut vol. 68,Suppl 3 (2019): s1-s106. doi:10.1136/gutjnl-2019-318484
- 13. UpToDate, Inc. Overview of the management of Crohn disease in children and adolescents. UpToDate [database online]. Waltham, MA. Last updated September 14, 2021. Available at: <a href="http://www.uptodate.com/home/index.html">http://www.uptodate.com/home/index.html</a>.
- 14. van Rheenen PF, Aloi M, Assa A, et al. The Medical Management of Paediatric Crohn's Disease: an ECCO-ESPGHAN Guideline Update [published online ahead of print, 2020 Oct 7]. J Crohns Colitis. 2020;jjaa161. doi:10.1093/ecco-jcc/jjaa161
- 15. Feuerstein JD, Ho EY, Shmidt E, et al. AGA Clinical Practice Guidelines on the Medical Management of Moderate to Severe Luminal and Perianal Fistulizing Crohn's Disease. Gastroenterology. 2021;160(7):2496-2508. doi:10.1053/j.gastro.2021.04.022
- 16. Vermeire S, D'Haens G, Baert F, et al. Efficacy and Safety of Subcutaneous Vedolizumab in Patients With Moderately to Severely Active Crohn's Disease: Results From the VISIBLE 2 Randomised Trial. J Crohns Colitis. 2022;16(1):27-38. doi:10.1093/ecco-jcc/jjab133
- 17. Herndon TM, Ausin C, Brahme NN, et al. Safety outcomes when switching between biosimilars and reference biologics: A systematic review and meta-analysis. PLOS ONE. 2023; 18 (10): 1-15.
- 18. Liu Y, Skup M, Yang M, et al. Discontinuatino and switchback after non-medical switching from originator Tumor Necrosis Factor Alpha (TNF) Inhibitors to Biosimiars: A meta-analysis of real-world studies from 2012 to 2018. Adv Ther. 2022; 39: 3711 3734.
- 19. Lauret A, Molto A, Abitbol V, et al. Effects of successive switches to different biosimilars infliximab on immunogenicity in chronic inflammatory diseases in daily clinical practice. Seminars in Arthritis and Rheumatism. 2020; 50: 1449-1456.
- 20. Ascef BO, Almeida MO, Medeiros-Riberio AC, et al. Impact of switching between reference biologics and biosimilars of tumor necrosis factor inhibitors for rheumatoid arthritis: a systematic review and network meta-analysis. Scientific Reports. 2023; 13: 13699.

# **Ulcerative Colitis**

## **Initial Evaluation**

I. Adalimumab-bwwd (Hadlima), adalimumab-adaz (Adalimumab-ADAZ), guselkumab (Tremfya), ustekinumab-aekn (Selarsdi), ustekinumab-kfce (Yesintek), ustekinumab-stba (Steqeyma), or risankizumab (Skyrizi) may be considered medically necessary when the following criteria below are met:



- A. Member is being managed by, or in consultation with, a gastroenterologist; AND
- B. Diagnosis of moderate to severe ulcerative colitis; AND
- C. Provider attestation or clinical documentation of at least one of the following:
  - 1. Treatment with systemic corticosteroids (e.g., prednisone, budesonide) has been ineffective, contraindicated, or not tolerated; **OR**
  - 2. Treatment with an immunomodulator (e.g., azathioprine, 6-mercaptopurine) has been ineffective, contraindicated, or not tolerated
- II. **Vedolizumab SC (Entyvio)** may be considered medically necessary when the following criteria are met:
  - A. Criteria I(A)-I(C) above are met; **AND**
  - B. Treatment with <u>two</u> of the following have been ineffective, contraindicated, or not tolerated: adalimumab [e.g., adalimumab-bwwd (Hadlima), adalimumab-adaz (Adalimumab-ADAZ)], guselkumab (Tremfya), ustekinumab [e.g., ustekinumab-aekn (Selarsdi), ustekinumab-kfce (Yesintek), ustekinumab-stba (Steqeyma)], risankizumab (Skyrizi), tofacitinib (Xeljanz/Xeljanz XR) or upadacitinib (Rinvoq); **OR** 
    - 1. Member has achieved remission of disease using Entyvio IV and is continuing therapy with the SC formulation.
- III. Golimumab (Simponi), ozanimod (Zeposia), mirikizumab (Omvoh), etrasimod (Velsipity), nonpreferred ustekinumab biosimilars, or non-preferred adalimumab biosimilars may be considered medically necessary when the following criteria below are met:
  - A. Criteria I(A)-I(C) above are met; AND
  - B. Treatment with adalimumab [e.g., adalimumab-bwwd (Hadlima), adalimumab-adaz (Adalimumab-ADAZ)], guselkumab (Tremfya), ustekinumab [e.g., ustekinumab-aekn (Selarsdi), ustekinumab-kfce (Yesintek), ustekinumab-stba (Steqeyma)], risankizumab (Skyrizi), vedolizumab SC (Entyvio), tofacitinib (Xeljanz/Xeljanz XR), and upadacitinib (Rinvoq) have been ineffective, contraindicated, or not tolerated; **AND** 
    - 1. If the request is for non-preferred adalimumab biosimilars, at least two preferred adalimumab biosimilars [adalimumab-bwwd (Hadlima) and adalimumab-adaz (Adalimumab-ADAZ)] have been ineffective, contraindicated, or not tolerated; **OR**
    - If the request is for non-preferred ustekinumab biosimilars, at least three
      preferred ustekinumab biosimilars [ustekinumab-aekn (Selarsdi), ustekinumabkfce (Yesintek), and ustekinumab-stba (Steqeyma)] have been ineffective,
      contraindicated, or not tolerated.
- IV. Infliximab-dyyb (Zymfentra) is considered not medically necessary when used for all conditions, including but not limited to, maintenance of remission in ulcerative colitis in place of intravenous (IV) formulations.
  - A. Infliximab-dyyb (Zymfentra) is considered not medically necessary when used for all indications, including but not limited to maintenance of remission in ulcerative colitis. Intravenous (IV) formulations are clinically comparable in efficacy and safety to the SC formulations and are the preferred products which can be accessed via the medical benefit. Preference for SC formulation over IV does not establish medical necessity for use.
- V. **Brand Humira or brand Stelara** may be considered medically necessary when the following criteria below are met:
  - A. Criteria I(A)-I(C) above are met; AND



- B. In the absence of a drug shortage, coverage of the brand drug is to be considered medically necessary when the prescriber is requesting the brand drug due to a documented adverse reaction to a biosimilar product; **AND**
- C. If the provider has not reported this reaction to MedWatch, please acknowledge the Health Plan or Specialty Pharmacy may report the reaction to MedWatch and may need to contact the provider for more information regarding reaction details for adequate reporting; **AND** 
  - The member experienced a documented severe intolerance to an adequate trial of the biosimilar which caused patient unable to perform activities of daily living OR documentation of disease progression indicative of ineffectiveness; AND
    - i. If the request is for brand Humira, treatment with adalimumab-bwwd (Hadlima) AND adalimumab-adaz (Adalimumab-ADAZ) have been ineffective, not tolerated, or are contraindicated: **OR**
    - ii. If the request is for brand Stelara, treatment with ustekinumab-aekn (Selarsdi), ustekinumab-kfce (Yesintek), AND ustekinumab-stba (Steqeyma) have been ineffective, contraindicated, or not tolerated; **OR**
  - 2. The member started therapy with the reference drug and has chart note documentation of an allergic reaction to the biosimilar [i.e. skin rashes (particularly hives), itching, respiratory complications and angioedema] that required medical intervention to prevent impairment or damage (as confirmed by a health plan pharmacist); **OR**
  - 3. The member started therapy with the reference drug and has chart note documentation of a serious adverse reaction to a biosimilar that caused one or more of the following (as confirmed by a health plan pharmacist), indicating that the reaction:
    - i. Was life-threatening; **OR**
    - ii. Required hospitalization; **OR**
    - iii. Required intervention to prevent impairment or damage; AND
- D. Documentation of treatment with all of the following have been ineffective, contraindicated, or not tolerated: adalimumab [e.g., adalimumab-bwwd (Hadlima), adalimumab-adaz (Adalimumab-ADAZ)], ustekinumab [e.g., ustekinumab-aekn (Selarsdi), ustekinumab-kfce (Yesintek), ustekinumab-stba (Steqeyma)], guselkumab (Tremfya), risankizumab (Skyrizi), vedolizumab SC (Entyvio), tofacitinib (Xeljanz/Xeljanz XR), and upadacitinib (Rinvoq)

### **Renewal Evaluation**

- I. Member has received a previous prior authorization approval for this agent through this health plan or has been established on therapy from a previous health plan; **AND**
- II. Member is not continuing therapy based off being established on therapy through samples, manufacturer coupons, or otherwise. If they have, initial policy criteria must be met for the member to qualify for renewal evaluation through this health plan; **AND**
- III. Member has exhibited improvement or stability of disease symptoms; AND
- IV. Agent prescribed will not be used in combination with other biologics or other non-biologic specialty medication used to treat ulcerative colitis or another auto-immune condition (e.g., Remicade, Cimzia, etc.); **AND** 
  - A. If the request is for **Brand Humira or Brand Stelara**: In the absence of a drug shortage, coverage of the brand drug is to be considered medically necessary when the prescriber is requesting the brand drug due to a documented adverse reaction to the biosimilar; **AND**

- B. If the provider has not reported this reaction to MedWatch, please acknowledge the Health Plan or Specialty Pharmacy may report the reaction to MedWatch and may need to contact the provider for more information regarding reaction details for adequate reporting; **AND** 
  - The member experienced a documented sever intolerance to an adequate trial of the biosimilar which caused patient unable to perform activities of daily living OR documentation of disease progression indicative of ineffectiveness; AND
    - i. If the request is for brand Humira, at least two adalimumab biosimilars have been tried [e.g., adalimumab-bwwd (Hadlima)and adalimumab-adaz (Adalimumab-ADAZ)]; **OR**
    - ii. If the request is for brand Stelara, at least three ustekinumab biosimilars have been tried [e.g., ustekinumab-aekn (Selarsdi), ustekinumab-kfce (Yesintek), and ustekinumab-stba (Stegeyma)]; **OR**
  - The member started therapy with the reference drug and has chart note
    documentation of an allergic reaction to the biosimilar [i.e. skin rashes
    (particularly hives), itching, respiratory complications and angioedema] that
    required medical intervention to prevent impairment or damage (as confirmed by
    a health plan pharmacist); OR
  - 3. The member started therapy with the reference drug and has chart note documentation of a serious adverse reaction to a biosimilar that caused one or more of the following (as confirmed by a health plan pharmacist), indicating that the reaction:
    - i. Was life-threatening; **OR**
    - ii. Required hospitalization; OR
    - iii. Required intervention to prevent impairment or damage

- I. Biosimilars are FDA-approved biological products highly similar to reference biologics. These products are valuable therapies in the pharmaceutical landscape, offering cost-effective options while maintaining comparable safety and efficacy profiles. One key aspect of their value lies in promoting competition, which can lead to reduced healthcare costs. Additionally, biosimilars play a crucial role in expanding patient access to essential biologic therapies. The FDA has established rigorous regulatory frameworks for biosimilars, ensuring that they undergo comprehensive testing to demonstrate similarity to the reference biologic. This robust regulatory oversight contributes to building confidence among healthcare professionals and patients, reinforcing the evidence supporting biosimilars are as safe and effective as the reference biologic. As a result, biosimilars offer a compelling value proposition by fostering competition, reducing healthcare expenditures, and broadening access to critical biologic treatments. As of 2023 there were 40 FDA-approved biosimilars in the U.S. The Crohn's and Colitis Foundation, American College of Rheumatology and the American Society of Clinical Oncology support biosimilar integration in clinical practice.
- II. The above agents are FDA approved in the treatment of moderate to severe ulcerative colitis (UC) in adult patients. As of May 2021, only adalimumab (Humira) has been FDA approved in moderate to severe ulcerative colitis in pediatric patients aged 5 years and older.
- III. Adalimumab (Humira), tofacitinib (Xeljanz), ustekinumab (Stelara), golimumab (Simponi), ozanimod (Zeposia), upadacitinib (Rinvoq), mirikizumab (Omvoh), etrasimod (Velsipity), infliximab-dyyb (Zymfentra), and risankizumab (Skyrizi), have not been evaluated in head-to-head trials to compare the efficacy and safety between these agents. Results from studies of

- each agent against placebo have shown statistically and clinically significant efficacy outcomes in inducing and maintaining remission during their respective pivotal trials. The net health benefit provided by adalimumab (Humira), tofacitinib (Xeljanz), ustekinumab (Stelara), golimumab (Simponi), ozanimod (Zeposia), upadacitinib (Rinvoq), mirikizumab (Omvoh), etrasimod (Velsipity), infliximab-dyyb (Zymfentra), and risankizumab (Skyrizi) is incremental or better when evaluated against placebo.
- IV. Comparative efficacy and safety data are only available for vedolizumab (Entyvio) and adalimumab (Humira) at this time. There is low certainty that vedolizumab (Entyvio) has a comparable or better net health benefit compared to adalimumab (Humira) for induction and maintenance of clinical remission and mucosal healing in patients with moderate to severe UC. Vedolizumab (Entyvio) was found to be statistically superior with respect to certain efficacy outcomes; however, efficacy and safety is regarded as clinically comparable between the two agents.
- ٧. The safety and efficacy of adalimumab (Humira) for the treatment of moderate to severe ulcerative colitis in pediatric patients aged five years and older was evaluated in one phase 3, double-blind, randomized, historical placebo controlled clinical trial (ENVISION-1). The trial included 93 patients, the majority of which were previously treated with corticosteroids and immunosuppressants at baseline and majority of patients (84%) were anti-TNF therapy naïve. Due to challenges with enrollment in the placebo arm, the trial underwent protocol amendments and was partially open label. The clinical trial studied two adalimumab (Humira) doses: 0.6 mg/kg every week (high dose) and 0.6 mg/kg every other week (standard dose). The two primary efficacy outcomes, Partial Mayo Score (PMS) and Full Mayo Score (FMS), were statistically significant against historical placebo in the high dose adalimumab (Humira) arm only, with 60% [95% CI: 44%-74%] of patients achieving PMS during induction and 45% [95% CI: 27%-64%] of patients achieving FMS during maintenance. During induction and maintenance phases, 22% and 37% of patients, respectively, experienced infections. There were 8% of patients which experienced serious infections, and 11% and 14% of patients experienced serious adverse events in the induction and maintenance phases, respectively.
- The 2019 American College of Gastroenterology (ACG) clinical guideline on the management of VI. ulcerative colitis in adults recommend oral systemic corticosteroids for induction of remission in moderate to severe disease (strong recommendation, moderate quality of evidence). TNF inhibitors (adalimumab, golimumab, and infliximab), vedolizumab (Entyvio), and tofacitinib (Xeljanz) are also recommended for induction of remission (strong recommendation, moderate quality of evidence). For maintenance of remission, thiopurines are recommended if remission was achieved after corticosteroid induction (conditional recommendation, low quality of evidence). The guidelines note a systematic review of 1,632 patients with ulcerative colitis demonstrated that azathioprine and mercaptopurine had a 76% mean efficacy in maintaining remission. If remission was achieved with anti-TNF therapy, vedolizumab (Entyvio), or tofacitinib (Xeljanz), clinical guidelines support continuing with the same agent to maintain remission (strong recommendation, moderate quality of evidence). The 2020 American Gastroenterology Association (AGA) guidelines make similar recommendations. Additionally, AGA recommends early use of biologic agents, rather than gradual step up after failure of 5-ASA in moderate to severe disease at high risk for colectomy. However, the overall quality of evidence supporting this recommendation was rated as very low. Guidelines also note that for patients with less severe disease, 5-ASA therapy may still be a reasonable choice of therapy to start with. For maintenance of remission, AGA makes no recommendation in favor of, or against, using biologic monotherapy, rather than thiopurine monotherapy due to absence of evidence.



- VII. Patients who are primary non-responders to an anti-TNF therapy should be evaluated and considered for alternative mechanisms of disease control (e.g., in a different class of therapy) rather than cycling to another drug within the anti-TNF class. In patients with moderate to severe active ulcerative colitis who had an initial response but subsequently lost efficacy to one anti-TNF therapy, clinical guidelines recommend alternative anti-TNF therapy (but not the biosimilar to the original brand) compared with no treatment for induction of remission.
- VIII. The 2018 European Crohn's and Colitis Organization and European Society of Pediatric Gastroenterology, Hepatology, and Nutrition clinical guidelines recommend treatment with oral systemic corticosteroids if patients are in the higher end of the moderate disease range and treatment with thiopurines for maintaining remission in children who are corticosteroid-dependent or relapsing frequently despite 5-ASA treatment, and 5-ASA intolerant patients. The guidelines recommend infliximab (e.g., Remicade, Inflectra) in chronically active or steroid-dependent ulcerative colitis, uncontrolled by 5-ASA and thiopurines, for both induction and maintenance of remission. Adalimumab (Humira) or golimumab (Simponi) could be considered in those who initially respond but then lose response or intolerant to infliximab (e.g., Remicade, Inflectra), based on serum levels and antibodies. Vedolizumab (Entyvio) should be considered in chronically active or steroid-dependent patients as second-line biologic therapy after anti-TNF failure.
- IX. In September 2024, guselkumab (Tremfya) was approved for adults with moderate to severe UC. For the treatment of UC, guselkumab (Tremfya) is administered as a 200 mg intravenous (IV) induction dose at Weeks 0, 4, and 8 followed by a maintenance dose of 100 mg subcutaneously (SC) at Week 16 and every 8 weeks thereafter, or 200 mg SC at Week 12 and every 4 weeks thereafter. This approval was based on the ongoing QUASAR trial, which included a Phase 2b dose-ranging induction study of IV guselkumab (Tremfya), a confirmatory Phase 3 induction study, and a Phase 3 maintenance study. All participants had failed conventional therapies (thiopurines/corticosteroids) and 50% had failed two or more advanced therapies (i.e., TNF inhibitors, vedolizumab, tofacitinib). The primary endpoint of the Phase 2B IV portion of the trial was clinical remission measured at week 12, with the primary endpoint of the maintenance Phase 3 portion, sustained remission. A significantly greater proportion of patients in the guselkumab (Tremfya) group achieved clinical remission compared with those in the placebo group (22.6% vs 7.9%, respectively; adjusted treatment difference, 14.9%; P<0.001) at week 12; and, at week 44, 45.2% of patients on guselkumab (Tremfya) 100mg every 8 weeks, 50.0% on 200mg every 4 weeks, and 18.0% on placebo sustained remission. Adjusted treatment difference of 25.2%, p<0.001 for 100mg and 29.5%, p<0.001 for 200mg versus placebo. The largest number of ADE were COVID-19 infections and arthralgias (6.1% guselkumab [Tremfya] vs 6.8% placebo).
- X. Biologic products are large, complex molecules that are made from living sources, such as bacteria, yeast, and animal cells. Because these products come from living organisms, biologics inherently contain slight variations from batch to batch. Although there is variability within the product, whether a reference drug or biosimilar, this is not anticipated to produce a difference in product effectiveness overall based on the high testing standards set by the FDA.
- XI. Biosimilars are biologic medications that are highly similar to and have no clinically meaningful differences from an existing FDA-approved biologic, known as a reference drug. Biosimilars are made of the same type of living sources, are administered in the same way and have the same strength, dosage, potential treatment benefits, and potential side effects as the reference drug. Due to the complex nature and living nature of biologic products, biosimilars cannot be copied exactly from the reference drug and may contain a mix of many slight variations of a protein.

- However, this variability is not anticipated to result in a difference in effectiveness or disease control in patients that are switching from the reference drug to the biosimilar based on a rigorous evaluation that biosimilar products go through to ensure their safety, effectiveness and quality.
- XII. Data from four robust meta-analyses evaluating the impact of switching from a reference drug to a biosimilar, between biosimilars, or from a biosimilar to reference drug demonstrated that there is no significant difference in clinical, safety, or immunogenicity responses between those that switch products and those that are maintained on the reference drug or single biosimilar product. One analysis that evaluated the effect of successive switches of biosimilar products (the second switch occurring 24 months after switch to first biosimilar) did not increase the risk of immunogenicity compared to previous studies that evaluated the use of one biosimilar. Another analysis that focused heavily on safety outcomes found that the unadjusted overall risk (OR) for the switching group compared to non-switching group for all three safety events of death, serious adverse event (SAE), and discontinuation was 1.003, 1.102, and 0.974, respectively; p-value >0.05 was reported for each safety outcome, indicating no significant difference between groups. Although another analysis concluded that switching from a reference drug to biosimilar for non-medical reasons (i.e., insurance formulary status change) was associated with a high prevalence rate of biosimilar discontinuation due to treatment failure or adverse events (AEs), this rate was comparable to yearly discontinue rates of the original TNF-inhibitor. These results confirm that switching from a reference drug to a biosimilar product pose no additional risks for safety, efficacy, or immunogenicity for patients, and it is not expected that such a change puts the patient at undue risk for inadequate disease management.

## References

- 1. Adalimumab (Humira) [Prescribing Information]. North Chicago, IL; AbbVie. Updated December 2020.
- 2. Ustekinumab (Stelara) [Prescribing Information]. Horsham, PA; Janssen. Updated December 2020.
- 3. Golimumab (Simponi) [Prescribing Information]. Raritan, NJ; Janssen Biotech, Inc. Updated September 2019.
- 4. Infliximab (Remicade) [Prescribing Information]. Raritan, NJ; Janssen Biotech, Inc. Updated May 2020.
- 5. Vedolizumab (Entyvio) [Prescribing Information]. Cambridge, MA; Takeda Inc., Updated September 2023.
- 6. Ozanimod (Zeposia) [Prescribing Information]. New York, NY; Bristol Myers Squibb Inc., Updated May 2021.
- 7. Tofacitinib (Xeljanz) [Prescribing Information]. New York, NY; Pfizer Inc., Updated September 2020.
- 8. Mirikizumab (Omvoh) [Prescribing Information]. Indianapolis, IN; Eli Lilly, Inc. Updated November 2023.
- 9. Etrasimod (Velsipity) [Prescribing Information]. New York, NY; Pfizer Inc., October 2023.
- 10. Infliximab (Zymfentra) [Prescribing Information]. Jersey City, NJ; Celltrion USA Inc., October 2023.
- 11. Risankizumab (Skyrizi) [Prescribing Information]. North Chicago, IL; AbbVie. Updated June 2024.
- 12. Rubin DT, Ananthakrishnan AN, Siegel CA, Sauer BG, Long MD. ACG Clinical Guideline: Ulcerative Colitis in Adults. *Am J Gastroenterol.* 2019;114(3):384-413.
- 13. Feuerstein JD, Isaacs KL, Schneider Y, et al. AGA Clinical Practice Guidelines on the Management of Moderate to Severe Ulcerative Colitis. Gastroenterology. 2020;158(5):1450-1461. doi:10.1053/j.gastro.2020.01.006
- 14. Sands BE, Peyrin-Biroulet L, Loftus EV Jr, et al. Vedolizumab versus Adalimumab for Moderate-to-Severe Ulcerative Colitis. N Engl J Med. 2019 Sep 26;381(13):1215-1226. doi:10.1056/NEJMoa1905725. PMID: 31553834.
- 15. Sands BE, Sandborn WJ, Panaccione R, et al. Ustekinumab as Induction and Maintenance Therapy for Ulcerative Colitis. N Engl J Med. 2019 Sep 26;381(13):1201-1214. doi: 10.1056/NEJMoa1900750. PMID: 31553833.
- 16. Paschos P, Katsoula A, Salanti G, et al. Systematic review with network meta-analysis: the impact of medical interventions for moderate-to-severe ulcerative colitis on health-related quality of life. Aliment Pharmacol Ther. 2018 Dec;48(11-12):1174-1185. doi: 10.1111/apt.15005. Epub 2018 Oct 30. PMID: 30378141.
- 17. Trigo-Vicente C, Gimeno-Ballester V, García-López S, et al. Systematic review and network meta-analysis of treatment for moderate-to-severe ulcerative colitis. Int J Clin Pharm. 2018 Dec;40(6):1411-1419. doi: 10.1007/s11096-018-0743-4. Epub 2018 Nov 26. PMID: 30478492.



- 18. Bonovas S, Lytras T, Nikolopoulos G, et al. Systematic review with network meta-analysis: comparative assessment of tofacitinib and biological therapies for moderate-to-severe ulcerative colitis. Aliment Pharmacol Ther. 2018 Feb;47(4):454-465. doi: 10.1111/apt.14449. Epub 2017 Dec 4. PMID: 29205421.
- 19. Zeposia (ozanimod) Clinical Summary: TRUENORTH phase 3 trial for Ulcerative Colitis. Bristol Myers Squibb. December 2020.
- 20. Turner et al. Management of Paediatric Ulcerative Colitis, Part 1: Ambulatory Care—An Evidence-based Guideline From European Crohn's and Colitis Organization and European Society of Paediatric Gastroenterology, Hepatology and Nutrition, Journal of Pediatric Gastroenterology and Nutrition: August 2018.
- 21. Tremfya (guselkumab) [Prescribing Information] Horsham, PA; Janssen Biotech, Inc., Updated September 2024.
- 22. The Efficacy and Safety of Guselkumab Induction Therapy in Patients With Moderately to Severely Active Ulcerative Colitis: Results From the Phase 3 QUASAR Induction Study. *Gastroenterol Hepatol (N Y)*. 2023;19(7 Suppl 3):9-10.
- 23. Herndon TM, Ausin C, Brahme NN, et al. Safety outcomes when switching between biosimilars and reference biologics: A systematic review and meta-analysis. PLOS ONE. 2023; 18 (10): 1-15.
- 24. Liu Y, Skup M, Yang M, et al. Discontinuatino and switchback after non-medical switching from originator Tumor Necrosis Factor Alpha (TNF) Inhibitors to Biosimiars: A meta-analysis of real-world studies from 2012 to 2018. Adv Ther. 2022; 39: 3711 3734.
- 25. Lauret A, Molto A, Abitbol V, et al. Effects of successive switches to different biosimilars infliximab on immunogenicity in chronic inflammatory diseases in daily clinical practice. Seminars in Arthritis and Rheumatism. 2020; 50: 1449-1456.
- 26. Ascef BO, Almeida MO, Medeiros-Riberio AC, et al. Impact of switching between reference biologics and biosimilars of tumor necrosis factor inhibitors for rheumatoid arthritis: a systematic review and network meta-analysis. Scientific Reports. 2023; 13: 13699.

# Behcet's Disease (i.e., Behcet Syndrome)

- I. Adalimumab-bwwd (Hadlima), adalimumab-adaz (Adalimumab-ADAZ), etanercept (Enbrel), or apremilast (Otezla) may be considered medically necessary when the following criteria below are met:
  - A. Member is being managed by, or in consultation with, a specialist that is treatment this condition (e.g., rheumatologist, dermatologist, ophthalmologist, etc.); **AND** 
    - A diagnosis of recurrent Behcet's Disease manifesting as oral ulcers of the mouth;
       AND
      - i. One of the following have been ineffective, not tolerated, or all are contraindicated:
        - a. Topical corticosteroids (e.g., triamcinolone) OR sucralfate mouthwash; **OR**
        - b. Systemic therapy (e.g., colchicine, thalidomide, prednisone, benzathine penicillin); **OR**
    - 2. A diagnosis of Behcet's disease manifesting as uveitis; AND
      - All of the following have been ineffective, not tolerated, or are contraindicated;
        - a. Oral corticosteroids; AND
        - b. At least one non-biologic, non-specialty DMARD (e.g., methotrexate, cyclosporine, acitretin, azathioprine, etc.)
- II. **Non-preferred adalimumab biosimilars** may be considered medically necessary when the following criteria below are met:
  - A. Criteria I(A) above are met; AND
  - B. Treatment with adalimumab [e.g., adalimumab-bwwd (Hadlima), adalimumab-adaz (Adalimumab-ADAZ)], apremilast (Otezla), and etanercept (Enbrel) have been ineffective, contraindicated, or not tolerated; **AND**



- 1. If the request is for non-preferred adalimumab biosimilars, at least two preferred adalimumab biosimilars [adalimumab-bwwd (Hadlima) and adalimumab-adaz (Adalimumab-ADAZ)] have been ineffective, contraindicated, or not tolerated
- III. Brand Humira may be considered medically necessary when the following criteria below are met:
  - A. Criteria I(A) above are met; **AND**
  - B. In the absence of a drug shortage, coverage of the brand drug is to be considered medically necessary when the prescriber is requesting the brand drug due to a documented adverse reaction to a biosimilar product; **AND**
  - C. If the provider has not reported this reaction to MedWatch, please acknowledge the Health Plan or Specialty Pharmacy may report the reaction to MedWatch and may need to contact the provider for more information regarding reaction details for adequate reporting; **AND** 
    - The member experienced a documented severe intolerance to an adequate trial of the biosimilar which caused patient unable to perform activities of daily living OR documentation of disease progression indicative of ineffectiveness; AND
      - i. At least two biosimilars have been tried [e.g., adalimumab-bwwd (Hadlima) and adalimumab-adaz (Adalimumab-ADAZ)]; **OR**
    - 2. The member started therapy with the reference drug and has chart note documentation of an allergic reaction to the biosimilar [i.e. skin rashes (particularly hives), itching, respiratory complications and angioedema] that required medical intervention to prevent impairment or damage (as confirmed by a health plan pharmacist); **OR**
    - 3. The member started therapy with the reference drug and has chart note documentation of a serious adverse reaction to a biosimilar that caused one or more of the following (as confirmed by a health plan pharmacist), indicating that the reaction:
      - i. Was life-threatening; **OR**
      - ii. Required hospitalization; OR
      - iii. Required intervention to prevent impairment or damage; AND
  - D. Documentation of treatment with all of the following have been ineffective, contraindicated, or not tolerated: apremilast (Otezla) and etanercept (Enbrel)

## **Renewal Evaluation**

- I. Member has received a previous prior authorization approval for this agent through this health plan or has been established on therapy from a previous health plan; **AND**
- II. Member is not continuing therapy based off being established on therapy through samples, manufacturer coupons, or otherwise. If they have, initial policy criteria must be met for the member to qualify for renewal evaluation through this health plan; **AND**
- III. Member has exhibited improvement of disease symptoms (reduction in inflammation, and/or lesions, reduction in amount of oral glucocorticoids needed, reduction in number of flares, etc.);
  AND
- IV. The medication prescribed will not be used in combination with other biologics or other non-biologic specialty medication used to treat Behcet's Disease or another auto-immune condition (e.g., Otezla, Xeljanz, Olumiant, Rinvoq, etc.); **AND** 
  - A. If the request is for **Brand Humira**: In the absence of a drug shortage, coverage of the brand drug is to be considered medically necessary when the prescriber is requesting the brand drug due to a documented adverse reaction to the biosimilar; **AND**

- B. If the provider has not reported this reaction to MedWatch, please acknowledge the Health Plan or Specialty Pharmacy may report the reaction to MedWatch and may need to contact the provider for more information regarding reaction details for adequate reporting; **AND** 
  - The member experienced a documented severe intolerance to an adequate trial of the biosimilar which caused patient unable to perform activities of daily living OR documentation of disease progression indicative of ineffectiveness; AND
    - i. At least two biosimilars have been tried [e.g., adalimumab-bwwd (Hadlima) and adalimumab-adaz (Adalimumab-ADAZ)]; **OR**
  - The member started therapy with the reference drug and has chart note
    documentation of an allergic reaction to the biosimilar [i.e. skin rashes
    (particularly hives), itching, respiratory complications and angioedema] that
    required medical intervention to prevent impairment or damage(as confirmed by a
    health plan pharmacist); OR
  - 3. The member started therapy with the reference drug and has chart note documentation of a serious adverse reaction to a biosimilar that caused one or more of the following (as confirmed by a health plan pharmacist), indicating that the reaction:
    - i. Was life-threatening; OR
    - ii. Required hospitalization; OR
    - iii. Required intervention to prevent impairment or damage

- I. Biosimilars are FDA-approved biological products highly similar to reference biologics. These products are valuable therapies in the pharmaceutical landscape, offering cost-effective options while maintaining comparable safety and efficacy profiles. One key aspect of their value lies in promoting competition, which can lead to reduced healthcare costs. Additionally, biosimilars play a crucial role in expanding patient access to essential biologic therapies. The FDA has established rigorous regulatory frameworks for biosimilars, ensuring that they undergo comprehensive testing to demonstrate similarity to the reference biologic. This robust regulatory oversight contributes to building confidence among healthcare professionals and patients, reinforcing the evidence supporting biosimilars are as safe and effective as the reference biologic. As a result, biosimilars offer a compelling value proposition by fostering competition, reducing healthcare expenditures, and broadening access to critical biologic treatments. As of 2023 there were 40 FDA-approved biosimilars in the U.S. The Crohn's and Colitis Foundation, American College of Rheumatology and the American Society of Clinical Oncology support biosimilar integration in clinical practice.
- II. Adalimumab (Humira) and Etanercept (Enbrel) are not FDA-approved for the treatment of any manifestation of Behcet's Disease; however, several studies are available to support the use of these agents for various manifestations of the disease. Notably, mouth ulcers and ophthalmic complications. Examples are provided below.
  - Trial of etanercept in Behcet's Disease, double blind, placebo-controlled trial: 40
    patients with mucocutaneous disease were enrolled in a trial evaluating etancercept
    compared to placebo. Results indicated efficacy of etanercept on oral ulcers, nodular
    lesions, papulopustular lesions, and had an increased probability of being ulcer and
    nodular lesion free compared to the placebo group. Although a small trial, the rarity of
    Behcet's Disease shall be taken into account.



- A multicenter study of refractory Behcet's Disease treated with and-TNF alpha treatments was conducted: The trial included infliximab and adalimumab. These therapies resulted in an overall 90.4% response rate for all clinical manifestations, and specifically an 88% response rate for mucocutaneous manifestations and 96.3% for severe and/or refractory ocular disease. The incidence of flares was reduced during anti-TNF alpha treatment.
- An analysis of published data in 369 patients using anti-TNF alpha agents for Behcet's
  Disease: This included peer-reviewed articles on Medline/PubMed and evaluated
  patients that were uncontrolled with or intolerant to other immunosuppressives. A rate
  of 90% clinical response was seen for the mucocutaneous manifestations of Behcet's
  disease, and a rate of 89% for ocular disease.
- III. Behcet's Disease may manifest in many forms; however, it is commonly managed by rheumatology specialists; however, there may be instances when other inflammatory specialists may be managing and prescribing.
- IV. Corticosteroids and oral DMARDS (typically azathioprine) have been mainstays of Behcet's Disease, with oral DMARDS having a particular role in ophthalmic manifestations.
- V. For oral manifestations first line treatment is triamcinolone acetonide cream 0.1% in orabase, applied three to four times daily. High potency topical steroids may also be employed. Topical sucralfate may also be used with or as an alternative to topical corticosteroids. A strength of 1 gram/5 mL four times daily as a mouthwash is recommended to reduce pain, frequency, and healing time.
- VI. In the latest 2018 EULAR recommendations in the treatment of Behcet's Disease, colchicine is used as the first-line treatment of mucocutaneous lesions. As well as benzathine penicillin, which is often added to colchicine to increase the effectiveness. Thalidomide is often helpful but should be used in caution in selected patients because of potential side effects. In acute and severe attacks of mucocutaneous lesions, oral corticosteroids can be used as an effective treatment. Additional other oral DMARDS (such as azathioprine) may be useful but are supported with less clinical evidence and are more case by case in nature of providing disease control or management.
- VII. Apremilast (Otezla) was evaluated for Behcet's Disease in the following trial: Efficacy of apremilast for oral ulcers associated with active Behcet's Syndrome in a Phase III study. This indication was FDA-approved for treatment of oral ulcers of the mouth associated with Behcet's Disease in July 2019. A total of 207 patients were randomized to apremilast or placebo, and favorable treatment effect was noted. Although apremilast is an FDA-approved medication for Behcet's Disease, anti-TNF alpha therapies have equal or greater safety and efficacy data to support their use in this condition. Guidelines and key opinion leaders have consensus in regard to use of anti-TNF alpha therapies prior to use of apremilast; however, due to limited evidence of using one anti-TNF alpha agent after failure of another, trial of more than one agent is not required.
- VIII. Standard dosing for adalimumab (Humira) is 40 mg every other week, and standard dosing for Etanercept (Enbrel) is 50 mg per week, either 25 mg twice weekly or 50 mg once weekly.
- IX. Biologic products are large, complex molecules that are made from living sources, such as bacteria, yeast, and animal cells. Because these products come from living organisms, biologics inherently contain slight variations from batch to batch. Although there is variability within the product, whether a reference drug or biosimilar, this is not anticipated to produce a difference in product effectiveness overall based on the high testing standards set by the FDA.



- X. Biosimilars are biologic medications that are highly similar to and have no clinically meaningful differences from an existing FDA-approved biologic, known as a reference drug. Biosimilars are made of the same type of living sources, are administered in the same way and have the same strength, dosage, potential treatment benefits, and potential side effects as the reference drug. Due to the complex nature and living nature of biologic products, biosimilars cannot be copied exactly from the reference drug and may contain a mix of many slight variations of a protein. However, this variability is not anticipated to result in a difference in effectiveness or disease control in patients that are switching from the reference drug to the biosimilar based on a rigorous evaluation that biosimilar products go through to ensure their safety, effectiveness and quality.
- XI. Data from four robust meta-analyses evaluating the impact of switching from a reference drug to a biosimilar, between biosimilars, or from a biosimilar to reference drug demonstrated that there is no significant difference in clinical, safety, or immunogenicity responses between those that switch products and those that are maintained on the reference drug or single biosimilar product. One analysis that evaluated the effect of successive switches of biosimilar products (the second switch occurring 24 months after switch to first biosimilar) did not increase the risk of immunogenicity compared to previous studies that evaluated the use of one biosimilar. Another analysis that focused heavily on safety outcomes found that the unadjusted overall risk (OR) for the switching group compared to non-switching group for all three safety events of death, serious adverse event (SAE), and discontinuation was 1.003, 1.102, and 0.974, respectively; p-value >0.05 was reported for each safety outcome, indicating no significant difference between groups. Although another analysis concluded that switching from a reference drug to biosimilar for non-medical reasons (i.e., insurance formulary status change) was associated with a high prevalence rate of biosimilar discontinuation due to treatment failure or adverse events (AEs), this rate was comparable to yearly discontinue rates of the original TNF-inhibitor. These results confirm that switching from a reference drug to a biosimilar product pose no additional risks for safety, efficacy, or immunogenicity for patients, and it is not expected that such a change puts the patient at undue risk for inadequate disease management.

#### References

- Mahr A., Takeno M., Kim DY. Efficacy of apremilast for oral ulcers associated with active Behcet's Syndrome in a phase III study: a prespecified analysis by baseline patient demographics and disease characteristics. ARHP Annual Meeting. 2018; abstract 1791.
- 2. Yazici H, Pazarli H, Barnes CG, et al. A controlled trial of azathioprine in Behçet's syndrome. N Engl J Med. 1990:322(5):281-5.
- 3. Arida A, Fragiadaki K, Giavri E, Sfikakis PP. Anti-TNF agents for Behçet's disease: analysis of published data on 369 patients. Semin Arthritis Rheum. 2011;41(1):61-70.
- 4. Vallet H, Riviere S, Sanna A, et al. Efficacy of anti-TNF alpha in severe and/or refractory Behçet's disease: Multicenter study of 124 patients. J Autoimmun. 2015;62:67-74.
- 5. Melikoglu M, Fresko I, Mat C, et al. Short-term trial of etanercept in Behçet's disease: a double blind, placebo controlled study. J Rheumatol. 2005;32(1):98-105.
- 6. Alpsoy, Erkan, Leccese Pietro, et al. Treatment of Behcet's Disease: An Algorithmic Multidisciplinary Approach. *Front. Med.*, April 2021
- 7. Hatemi G, Christensen R, Bang D, et al2018 update of the EULAR recommendations for the management of Behçet's syndromeAnnals of the Rheumatic Diseases 2018;77:808-818. Herndon TM, Ausin C, Brahme NN, et al. Safety outcomes when switching between biosimilars and reference biologics: A systematic review and meta-analysis. PLOS ONE. 2023; 18 (10): 1-15.
- 8. Liu Y, Skup M, Yang M, et al. Discontinuatino and switchback after non-medical switching from originator Tumor Necrosis Factor Alpha (TNF) Inhibitors to Biosimiars: A meta-analysis of real-world studies from 2012 to 2018. Adv Ther. 2022; 39: 3711 3734.

- 9. Lauret A, Molto A, Abitbol V, et al. Effects of successive switches to different biosimilars infliximab on immunogenicity in chronic inflammatory diseases in daily clinical practice. Seminars in Arthritis and Rheumatism. 2020; 50: 1449-1456.
- 10. Ascef BO, Almeida MO, Medeiros-Riberio AC, et al. Impact of switching between reference biologics and biosimilars of tumor necrosis factor inhibitors for rheumatoid arthritis: a systematic review and network meta-analysis. Scientific Reports. 2023; 13: 13699.

## **Hidradenitis Suppurativa**

- I. Adalimumab-bwwd (Hadlima), adalimumab-adaz (Adalimumab-ADAZ), or secukinumab (Cosentyx) may be considered medically necessary when the following criteria below are met:
  - A. Member is being managed by, or in consultation with, a dermatologist; AND
  - B. A diagnosis of hidradenitis suppurativa when the following are met:
    - 1. Presence of inflammatory nodules and/or abscesses; AND
    - 2. Hurley Stage III (severe) disease; OR
    - 3. Hurley Stage II (moderate) disease with:
      - Treatment with at least one oral antibiotic (i.e., doxycycline, minocycline, tetracycline, clindamycin/rifampin, etc.) has been ineffective, contraindicated, or not tolerated
- II. **Bimekizumab (Bimzelx) or non-preferred adalimumab biosimilars** may be considered medically necessary when the following criteria below are met:
  - A. Criteria I(A)-I(B) above are met; AND
  - B. Treatment with adalimumab [e.g., adalimumab-bwwd (Hadlima), adalimumab-adaz (Adalimumab-ADAZ)] and secukinumab (Cosentyx) has been ineffective, contraindicated, or not tolerated; **AND** 
    - If the request is for non-preferred adalimumab biosimilars, at least two preferred adalimumab biosimilars [adalimumab-bwwd (Hadlima) and adalimumab-adaz (Adalimumab-ADAZ)] have been ineffective, contraindicated, or not tolerated
- III. **Brand Humira** may be considered medically necessary when the following criteria below are met:
  - A. Criteria I(A)-I(B) above are met; **AND**
  - B. In the absence of a drug shortage, coverage of the brand drug is to be considered medically necessary when the prescriber is requesting the brand drug due to a documented adverse reaction to a biosimilar product; **AND**
  - C. If the provider has not reported this reaction to MedWatch, please acknowledge the Health Plan or Specialty Pharmacy may report the reaction to MedWatch and may need to contact the provider for more information regarding reaction details for adequate reporting; **AND** 
    - The member experienced a documented sever intolerance to an adequate trial of the biosimilar which caused patient unable to perform activities of daily living OR documentation of disease progression indicative of ineffectiveness; AND
      - At least two biosimilars have been tried [e.g., adalimumab-bwwd (Hadlima) and adalimumab-adaz (Adalimumab-ADAZ)]; OR
    - The member started therapy with the reference drug and has chart note
      documentation of an allergic reaction to the biosimilar [i.e. skin rashes
      (particularly hives), itching, respiratory complications and angioedema] that
      required medical intervention to prevent impairment or damage (as confirmed by
      a health plan pharmacist); OR



- 3. The member started therapy with the reference drug and has chart note documentation of a serious adverse reaction to a biosimilar that caused one or more of the following (as confirmed by a health plan pharmacist), indicating that the reaction:
  - i. Was life-threatening; **OR**
  - ii. Required hospitalization; **OR**
  - iii. Required intervention to prevent impairment or damage; AND
- D. Documentation of treatment with all of the following have been ineffective, contraindicated, or not tolerated: secukinumab (Cosentyx)

### **Renewal Evaluation**

- I. Member has received a previous prior authorization approval for this agent through this health plan or has been established on therapy from a previous health plan; **AND**
- II. Member is not continuing therapy based off being established on therapy through samples, manufacturer coupons, or otherwise. If they have, initial policy criteria must be met for the member to qualify for renewal evaluation through this health plan; **AND**
- III. Member has exhibited improvement or stability of disease symptoms (e.g., reduction in abscess and inflammatory nodule count, decrease in frequency of inflammatory lesions, etc.); **AND**
- IV. The medication prescribed will not be used in combination with other biologics or other non-biologic specialty medication used to treat hidradenitis suppurativa or another auto-immune condition (e.g., Otezla, Xeljanz, Olumiant, etc.); **AND** 
  - A. If the request is for **Brand Humira**: In the absence of a drug shortage, coverage of the brand drug is to be considered medically necessary when the prescriber is requesting the brand drug due to a documented adverse reaction to the biosimilar; **AND**
  - B. If the provider has not reported this reaction to MedWatch, please acknowledge the Health Plan or Specialty Pharmacy may report the reaction to MedWatch and may need to contact the provider for more information regarding reaction details for adequate reporting; **AND** 
    - 1. The member experienced a documented severe intolerance to an adequate trial of the biosimilar which caused patient unable to perform activities of daily living OR documentation of disease progression indicative of ineffectiveness; **AND** 
      - i. At least two biosimilars have been tried [e.g., adalimumab-bwwd (Hadlima) and adalimumab-adaz (Adalimumab-ADAZ)]; **OR**
    - The member started therapy with the reference drug and has chart note documentation of an allergic reaction to the biosimilar [i.e. skin rashes (particularly hives), itching, respiratory complications and angioedema] that required medical intervention to prevent impairment or damage (as confirmed by a health plan pharmacist); OR
    - 3. The member started therapy with the reference drug and has chart note documentation of a serious adverse reaction to a biosimilar that caused one or more of the following (as confirmed by a health plan pharmacist), indicating that the reaction:
      - i. Was life-threatening; OR
      - ii. Required hospitalization; OR
      - iii. Required intervention to prevent impairment or damage



- I. Biosimilars are FDA-approved biological products highly similar to reference biologics. These products are valuable therapies in the pharmaceutical landscape, offering cost-effective options while maintaining comparable safety and efficacy profiles. One key aspect of their value lies in promoting competition, which can lead to reduced healthcare costs. Additionally, biosimilars play a crucial role in expanding patient access to essential biologic therapies. The FDA has established rigorous regulatory frameworks for biosimilars, ensuring that they undergo comprehensive testing to demonstrate similarity to the reference biologic. This robust regulatory oversight contributes to building confidence among healthcare professionals and patients, reinforcing the evidence supporting biosimilars are as safe and effective as the reference biologic. As a result, biosimilars offer a compelling value proposition by fostering competition, reducing healthcare expenditures, and broadening access to critical biologic treatments. As of 2023 there were 40 FDA-approved biosimilars in the U.S. The Crohn's and Colitis Foundation, American College of Rheumatology and the American Society of Clinical Oncology support biosimilar integration in clinical practice.
- II. Hidradenitis suppurativa (HS), also known as acne inversa, is a chronic, inflammatory disease affecting sweat glands characterized by recurrent, painful lesions that typically develop in intertriginous areas such as the axillae, groin, vulva, or gluteal cleft/anal region. Lesions usually start small and, over weeks to months, form into nodules, abscesses, or tunnels that can lead to scarring and fistulas overtime. The disease is classified in 3 clinical stages which help guide treatment: Hurley stage I (least severe), Hurley stage II (moderate severity), and Hurley stage III (most severe).
- III. Adalimumab (Humira) is FDA-approved in patients in 12 years or older with moderate to severe HS supported by results of the PIONEER I and II RCTs.
- IV. In the PIONEER studies, patients were only included if they had a diagnosis of Hurley Stage II or Hurley Stage III disease, had at least three inflammatory nodules/abscesses present at baseline, and had previously had an inadequate response to at least a 3-month trial of oral antibiotics. Adalimumab met the primary end point at week 12, where the Hidradenitis Suppurativa Clinical Response (HiSCR) primary efficacy endpoint (≥50 percent reduction in the total abscess and inflammatory nodule count with no increase in the abscess or draining sinus count) was achieved with adalimumab 40mg once weekly compared to the placebo groups. A three-year, open-label, extension study that followed the PIONEER trials suggests long-term efficacy and safety of adalimumab. The OLE study found a sustained rate of response (achievement of HiSCR) over time among patients who received 40 mg of adalimumab once weekly for at least 60 weeks. No new safety concerns were raised.
- V. While oral antibiotics are frequently employed in moderate to severe disease as noted above, the data for these agents primarily stems from studies in patients with Hurley Stage I and II disease. Although the combination of clindamycin/rifampin has demonstrated improvement in terms of partial or total remission, only one small study with 10 patients has examined the use in Hurley Stage III patients. Nearly 50% of patients in the PIONEER I and II studies of adalimumab had Hurley Stage III disease, and the randomized, controlled nature of the study provides greater assurance of efficacy for this more severe population than prior studies of oral antibiotics.
- VI. Two phase 3, multicenter, double-blind, randomized, placebo-controlled trials (SUNSHINE and SUNRISE) evaluated the efficacy and safety of secukinumab (Cosentyx) in patients aged 18 years or older with a diagnosis of moderate to severe HS, defined as a total of five or more inflammatory lesions affecting two or more distinct anatomical areas. In both trials, this



correlated to over 90 percent of participants having a diagnosis of Hurley Stage II or Hurley Stage III. Patients were randomized to secukinumab 300mg subQ every 2 weeks, every 4 weeks, or placebo. The primary endpoint evaluated the proportion of patients with a hidradenitis suppurative clinical response (HiSCR), defined as a decrease in abscess and inflammatory nodule count by 50% or more with no increase in the number of abscesses or in the number of draining fistulae compared with baseline at week 16. Key secondary endpoints include change in abscess and inflammatory nodule count, number of flares, and reduction in skin pain at week 16.

- The primary endpoint was met in the SUNRISE trial, where 42% of participants on secukinumab every 2 weeks and 46% of those on secukinumab every 4 weeks achieved a clinically meaningful response in HiSCR, compared to 31% on placebo (p<0.01). In the SUNSHINE trial, the primary endpoint was not met in the secukinumab every 4 weeks, but secukinumab every 2 weeks achieved statistical and clinically significant change in HiSCR (p=0.007). Based on the results of the SUNSHINE trial, secukinumab every 2 weeks may be preferred over every 4 weeks dosing, especially in regard to the primary endpoint.
- For the pooled secondary endpoints, only the SUNSHINE trial showed significantly fewer patients having flares in the secukinumab every 2 weeks group than in the placebo group during the first 16 weeks, while the SUNRISE trial showed significantly improved abscess and nodule count at week 16 in secukinumab every 4 weeks compared to placebo and statistically significant differences in the proportion of patients with flares between the secukinumab every 4 weeks group and the placebo group during the first 16 weeks. Both trials did show secukinumab improved patients' health-related quality of life (HRQoL) up to 52 weeks and many patients that did achieve a HiSCR at week 16 maintained their response at week 52.
- No new safety concerns were raised in either trial.
- VII. Two Phase 3, multicenter, double-blind, randomized, placebo-controlled trials (BE HEARD I and BE HEARD II) evaluated the efficacy and safety of bimekizumab (Bimzelx) in patients aged 18 years or older with a diagnosis of moderate to severe HS, defined as a total of five or more inflammatory lesions affecting two or more distinct anatomical areas. In both trials, participants had HS severity corresponding to Hurley Stage II or Hurley Stage III. The primary endpoint evaluated the proportion of patients with a hidradenitis suppurative clinical response (HiSCR50), defined as a decrease in abscess and inflammatory nodule count by 50% or more with no increase in the number of abscesses or in the number of draining fistulae compared with baseline at week 16. Key secondary endpoints included attainment of HiSCR75 response, number of flares, change in the Dermatology Life Quality Index (DLQI) and reduction in skin pain at week 16.
  - The primary endpoint was met in both trials at week 16, where 48% (BE HEARD I) and 52% (BE HEARD II) of participants on bimekizumab (Bimzelx) every 2 weeks achieved a clinically meaningful response in HiSCR50, compared to 29% (BE HEARD I) and 32% (BE HEARD II) on placebo (p<0.006; p<0.003, respectively).
  - For secondary endpoints, HiSCR75 was statistically significant in both trials for the FDA approved dose. Incidence of flares was reported only in the BE HEARD II trial which did not meet statistical significance and was numerically higher in the bimekizumab (Bimzlex) arm than in placebo (29% vs 28%, p=0.87). HRQoL improvements were reported to be statistically and clinically meaningful at week 16 and skin pain response was numerically better with bimekizumab (Bimzelx) compared to placebo (32% vs 15%, p=0.41). Both trials showed that response was either higher or maintained at week 52.
  - No new safety concerns were raised in either trial.

- VIII. The Unites States and Canadian Hidradenitis Suppurativa Foundation 2019 guidelines provide recommendations for the treatment of HS. For mild-to-moderate HS, systemic antibiotics including tetracyclines are recommended as monotherapy and clindamycin and rifampin in combination is recommended in the second-line setting. For severe disease, clindamycin and rifampin may be used as a first line or adjunct treatment. For moderate-to-severe disease, moxifloxacin, metronidazole, and rifampin in combination are recommended as second- or third-line treatment. This recommendation is based on moderate-quality evidence from RCTs and one systemic review of retrospective and prospective studies. In moderate-to-severe disease when systemic antibiotics are ineffective or insufficient, the guidelines recommend the use of biologics, with a strong recommendation for adalimumab based on high quality evidence. Limited evidence is available for infliximab, anakinra, and ustekinumab with limitations including considerable variability and validity of end points, lack of dose ranging studies, and short follow-up periods. As of June 2023, the guidelines have not been updated with regard to place in therapy for secukinumab.
- IX. Biologic products are large, complex molecules that are made from living sources, such as bacteria, yeast, and animal cells. Because these products come from living organisms, biologics inherently contain slight variations from batch to batch. Although there is variability within the product, whether a reference drug or biosimilar, this is not anticipated to produce a difference in product effectiveness overall based on the high testing standards set by the FDA.
- X. Biosimilars are biologic medications that are highly similar to and have no clinically meaningful differences from an existing FDA-approved biologic, known as a reference drug. Biosimilars are made of the same type of living sources, are administered in the same way and have the same strength, dosage, potential treatment benefits, and potential side effects as the reference drug. Due to the complex nature and living nature of biologic products, biosimilars cannot be copied exactly from the reference drug and may contain a mix of many slight variations of a protein. However, this variability is not anticipated to result in a difference in effectiveness or disease control in patients that are switching from the reference drug to the biosimilar based on a rigorous evaluation that biosimilar products go through to ensure their safety, effectiveness and quality.
- XI. Data from four robust meta-analyses evaluating the impact of switching from a reference drug to a biosimilar, between biosimilars, or from a biosimilar to reference drug demonstrated that there is no significant difference in clinical, safety, or immunogenicity responses between those that switch products and those that are maintained on the reference drug or single biosimilar product. One analysis that evaluated the effect of successive switches of biosimilar products (the second switch occurring 24 months after switch to first biosimilar) did not increase the risk of immunogenicity compared to previous studies that evaluated the use of one biosimilar. Another analysis that focused heavily on safety outcomes found that the unadjusted overall risk (OR) for the switching group compared to non-switching group for all three safety events of death, serious adverse event (SAE), and discontinuation was 1.003, 1.102, and 0.974, respectively; p-value >0.05 was reported for each safety outcome, indicating no significant difference between groups. Although another analysis concluded that switching from a reference drug to biosimilar for non-medical reasons (i.e., insurance formulary status change) was associated with a high prevalence rate of biosimilar discontinuation due to treatment failure or adverse events (AEs), this rate was comparable to yearly discontinue rates of the original TNF-inhibitor. These results confirm that switching from a reference drug to a biosimilar

product pose no additional risks for safety, efficacy, or immunogenicity for patients, and it is not expected that such a change puts the patient at undue risk for inadequate disease management.

#### References

- 1. Kimball AB, Okun MM, Williams DA, et al. Two Phase 3 Trials of Adalimumab for Hidradenitis Suppurativa. *N Engl J Med*. 2016;375(5):422-434.
- 2. Zouboulis CC, Okun MM, Prens EP, et al. Long-term adalimumab efficacy in patients with moderate-to-severe hidradenitis suppurativa/acne inversa: 3-year results of a phase 3 open-label extension study. *J Am Acad Dermatol*. 2019;80(1):60-69.e2. doi:10.1016/j.jaad.2018.05.040
- 3. Ingram JR, Collier F, Brown D, et al. British Association of Dermatologists guidelines for the management of hidradenitis suppurativa (acne inversa) 2018. *Br J Dermatol.* 2019;180(5):1009-1017.
- 4. Alikhan A, Sayed C, Alavi A, et al. North American clinical management guidelines for hidradenitis suppurativa: A publication from the United States and Canadian Hidradenitis Suppurativa Foundations: Part II: Topical, intralesional, and systemic medical management. *J Am Acad Dermatol.* 2019;81(1):91-101. doi:10.1016/j.jaad.2019.02.068
- 5. UpToDate, Inc. Hidradenitis suppurativa: management. UpToDate [database online]. Waltham, MA. Last updated June 30, 2022. Available at: http://www.uptodate.com/home/index.html.
- 6. Gulliver W, Zouboulis CC, Prens E, Jemec GB, Tzellos T. Evidence-based approach to the treatment of hidradenitis suppurativa/acne inversa, based on the European guidelines for hidradenitis suppurativa. *Rev Endocr Metab Disord*. 2016;17(3):343-351.
- 7. Kimball AB, Jemec GBE, Alavi A, et al. Secukinumab in moderate-to-severe hidradenitis suppurativa (SUNSHINE and SUNRISE): week 16 and week 52 results of two identical, multicentre, randomised, placebo-controlled, double-blind phase 3 trials. *Lancet*. 2023;401(10378):747-761. doi:10.1016/S0140-6736(23)00022-3
- 8. Kimball AB, Jemec GBE, Sayed CJ, et al. Efficacy and safety of bimekizumab in patients with moderate-to-severe hidradenitis suppurativa (BE HEARD I and BE HEARD II): two 48-week, randomised, double-blind, placebo-controlled, multicentre phase 3 trials. Lancet. 2024;403(10443):2504-2519. doi:10.1016/S0140-6736(24)00101-6.
- 9. Herndon TM, Ausin C, Brahme NN, et al. Safety outcomes when switching between biosimilars and reference biologics: A systematic review and meta-analysis. PLOS ONE. 2023; 18 (10): 1-15.
- 10. Liu Y, Skup M, Yang M, et al. Discontinuatino and switchback after non-medical switching from originator Tumor Necrosis Factor Alpha (TNF) Inhibitors to Biosimiars: A meta-analysis of real-world studies from 2012 to 2018. Adv Ther. 2022; 39: 3711 3734.
- 11. Lauret A, Molto A, Abitbol V, et al. Effects of successive switches to different biosimilars infliximab on immunogenicity in chronic inflammatory diseases in daily clinical practice. Seminars in Arthritis and Rheumatism. 2020; 50: 1449-1456.
- 12. Ascef BO, Almeida MO, Medeiros-Riberio AC, et al. Impact of switching between reference biologics and biosimilars of tumor necrosis factor inhibitors for rheumatoid arthritis: a systematic review and network meta-analysis. Scientific Reports. 2023; 13: 13699.

### **Uveitis and Panuveitis**

- I. Adalimumab-bwwd (Hadlima) or adalimumab-adaz (Adalimumab-ADAZ) may be considered medically necessary when the following criteria below are met:
  - A. Member is being managed by, or in consultation with, an ophthalmologist or rheumatologist; **AND**
  - B. A diagnosis of **non-infectious intermediate**, **posterior**, **or panuveitis** when the following are met:
    - Previous treatment with at least one periocular injection, implant, topical, or systemic corticosteroid (i.e., triamcinolone, dexamethasone, prednisone, fluocinolone, difluprednate, etc.) has been ineffective, contraindicated, or not tolerated; AND
    - 2. Previous treatment with at least one non-corticosteroid systemic immunomodulatory therapy (i.e., mycophenolate mofetil, tacrolimus,



cyclosporine, azathioprine, or methotrexate) has been ineffective, contraindicated, or not tolerated.

- II. **Non-preferred adalimumab biosimilars** may be considered medically necessary when the following criteria below are met:
  - A. Criteria I(A)-I(B) above are met; AND
  - B. Treatment with adalimumab-bwwd (Hadlima) and adalimumab-adaz (Adalimumab-ADAZ) has been ineffective, contraindicated, or not tolerated.
- III. **Brand Humira** may be considered medically necessary when the following criteria below are met:
  - A. Criteria I(A)-I(B) above are met; **AND**
  - B. In the absence of a drug shortage, coverage of the brand drug is to be considered medically necessary when the prescriber is requesting the brand drug due to a documented adverse reaction to a biosimilar product; **AND**
  - C. If the provider has not reported this reaction to MedWatch, please acknowledge the Health Plan or Specialty Pharmacy may report the reaction to MedWatch and may need to contact the provider for more information regarding reaction details for adequate reporting; **AND** 
    - The member experienced a documented severe intolerance to an adequate trial of the biosimilar which caused patient unable to perform activities of daily living OR documentation of disease progression indicative of ineffectiveness; AND
      - i. At least two biosimilars have been tried [e.g., adalimumab-bwwd (Hadlima) and adalimumab-adaz (Adalimumab-ADAZ)]; **OR**
    - The member started therapy with the reference drug and has chart note documentation of an allergic reaction to the biosimilar [i.e. skin rashes (particularly hives), itching, respiratory complications and angioedema] that required medical intervention to prevent impairment or damage (as confirmed by a health plan pharmacist); OR
    - 3. The member started therapy with the reference drug and has chart note documentation of a serious adverse reaction to a biosimilar that caused one or more of the following (as confirmed by a health plan pharmacist), indicating that the reaction:
      - i. Was life-threatening; **OR**
      - ii. Required hospitalization; OR
      - iii. Required intervention to prevent impairment or damage

### **Renewal Evaluation**

- I. Member has received a previous prior authorization approval for this agent through this health plan or has been established on therapy from a previous health plan; **AND**
- II. Member is not continuing therapy based off being established on therapy through samples, manufacturer coupons, or otherwise. If they have, initial policy criteria must be met for the member to qualify for renewal evaluation through this health plan; AND
- III. Member has exhibited improvement or stability of disease symptoms; AND
- IV. Agent prescribed will not be used in combination with other biologics or other non-biologic specialty medication used to treat uveitis and panuveitis or another auto-immune condition (e.g., Otezla, Xeljanz, Olumiant, etc.); **AND**



- A. If the request is for **Brand Humira**: In the absence of a drug shortage, coverage of the brand drug is to be considered medically necessary when the prescriber is requesting the brand drug due to a documented adverse reaction to the biosimilar; **AND**
- B. If the provider has not reported this reaction to MedWatch, please acknowledge the Health Plan or Specialty Pharmacy may report the reaction to MedWatch and may need to contact the provider for more information regarding reaction details for adequate reporting; **AND** 
  - The member experienced a documented severe intolerance to an adequate trial of the biosimilar which caused patient unable to perform activities of daily living OR documentation of disease progression indicative of ineffectiveness; AND
    - i. At least two biosimilars have been tried [e.g., adalimumab-bwwd (Hadlima) and adalimumab-adaz (Adalimumab-ADAZ)]; **OR**
  - The member started therapy with the reference drug and has chart note
    documentation of an allergic reaction to the biosimilar [i.e. skin rashes
    (particularly hives), itching, respiratory complications and angioedema] that
    required medical intervention to prevent impairment or damage (as confirmed by
    a health plan pharmacist); OR
  - 3. The member started therapy with the reference drug and has chart note documentation of a serious adverse reaction to a biosimilar that caused one or more of the following (as confirmed by a health plan pharmacist), indicating that the reaction:
    - i. Was life-threatening; **OR**
    - ii. Required hospitalization; OR
    - iii. Required intervention to prevent impairment or damage

- I. Biosimilars are FDA-approved biological products highly similar to reference biologics. These products are valuable therapies in the pharmaceutical landscape, offering cost-effective options while maintaining comparable safety and efficacy profiles. One key aspect of their value lies in promoting competition, which can lead to reduced healthcare costs. Additionally, biosimilars play a crucial role in expanding patient access to essential biologic therapies. The FDA has established rigorous regulatory frameworks for biosimilars, ensuring that they undergo comprehensive testing to demonstrate similarity to the reference biologic. This robust regulatory oversight contributes to building confidence among healthcare professionals and patients, reinforcing the evidence supporting biosimilars are as safe and effective as the reference biologic. As a result, biosimilars offer a compelling value proposition by fostering competition, reducing healthcare expenditures, and broadening access to critical biologic treatments. As of 2023 there were 40 FDA-approved biosimilars in the U.S. The Crohn's and Colitis Foundation, American College of Rheumatology and the American Society of Clinical Oncology support biosimilar integration in clinical practice.
- II. Adalimumab (Humira) is FDA-approved for patients at least two years of age with non-infectious intermediate, posterior, or panuveitis based off data from the VISUAL I and II phase 3 RCTs.
- III. The Fundamentals of Care for Uveitis (FOCUS) guideline recommends that the noncorticosteroid systemic immunomodulatory therapy (NCIST) agents listed above may be indicated for patients who have a failure or lack of tolerance to regional or systemic corticosteroids. Prior to initiation of alternative medications such as biologic agents, guidelines recommend dose escalation to the maximum tolerated/effective dose of NCIST. It is noted that use of biologic agents is supported for adalimumab, infliximab, and interferon alpha-2a.



- IV. A meta-analysis published recently in 2018 supports this statement of biologic utility in uveitis. The analysis included 3 RCTs and 20 non-RCTs that examined adalimumab use in patients with non-infectious uveitis, with reduced time to treatment failure and improvements in visual acuity demonstrated.
- V. Biologic products are large, complex molecules that are made from living sources, such as bacteria, yeast, and animal cells. Because these products come from living organisms, biologics inherently contain slight variations from batch to batch. Although there is variability within the product, whether a reference drug or biosimilar, this is not anticipated to produce a difference in product effectiveness overall based on the high testing standards set by the FDA.
- VI. Biosimilars are biologic medications that are highly similar to and have no clinically meaningful differences from an existing FDA-approved biologic, known as a reference drug. Biosimilars are made of the same type of living sources, are administered in the same way and have the same strength, dosage, potential treatment benefits, and potential side effects as the reference drug. Due to the complex nature and living nature of biologic products, biosimilars cannot be copied exactly from the reference drug and may contain a mix of many slight variations of a protein. However, this variability is not anticipated to result in a difference in effectiveness or disease control in patients that are switching from the reference drug to the biosimilar based on a rigorous evaluation that biosimilar products go through to ensure their safety, effectiveness and quality.
- VII. Data from four robust meta-analyses evaluating the impact of switching from a reference drug to a biosimilar, between biosimilars, or from a biosimilar to reference drug demonstrated that there is no significant difference in clinical, safety, or immunogenicity responses between those that switch products and those that are maintained on the reference drug or single biosimilar product. One analysis that evaluated the effect of successive switches of biosimilar products (the second switch occurring 24 months after switch to first biosimilar) did not increase the risk of immunogenicity compared to previous studies that evaluated the use of one biosimilar. Another analysis that focused heavily on safety outcomes found that the unadjusted overall risk (OR) for the switching group compared to non-switching group for all three safety events of death, serious adverse event (SAE), and discontinuation was 1.003, 1.102, and 0.974, respectively; p-value >0.05 was reported for each safety outcome, indicating no significant difference between groups. Although another analysis concluded that switching from a reference drug to biosimilar for non-medical reasons (i.e., insurance formulary status change) was associated with a high prevalence rate of biosimilar discontinuation due to treatment failure or adverse events (AEs), this rate was comparable to yearly discontinue rates of the original TNF-inhibitor. These results confirm that switching from a reference drug to a biosimilar product pose no additional risks for safety, efficacy, or immunogenicity for patients, and it is not expected that such a change puts the patient at undue risk for inadequate disease management.

# **References**

- 1. Nguyen QD, Merrill PT, Jaffe GJ, et al. Adalimumab for prevention of uveitic flare in patients with inactive non-infectious uveitis controlled by corticosteroids (VISUAL II): a multicentre, double-masked, randomised, placebo-controlled phase 3 trial. *Lancet*. 2016;388(10050):1183-1192.
- 2. Jaffe GJ, Dick AD, Brézin AP, et al. Adalimumab in Patients with Active Noninfectious Uveitis. *N Engl J Med*. 2016;375(10):932-943.
- 3. Dick AD, Rosenbaum JT, Al-dhibi HA, et al. Guidance on Noncorticosteroid Systemic Immunomodulatory Therapy in Noninfectious Uveitis: Fundamentals Of Care for Uveitis (FOCUS) Initiative. *Ophthalmology*. 2018;125(5):757-773.
- 4. Ming S, Xie K, He H, Li Y, Lei B. Efficacy and safety of adalimumab in the treatment of non-infectious uveitis: a meta-analysis and systematic review. *Drug Des Devel Ther.* 2018;12:2005-2016.



- 5. Herndon TM, Ausin C, Brahme NN, et al. Safety outcomes when switching between biosimilars and reference biologics: A systematic review and meta-analysis. PLOS ONE. 2023; 18 (10): 1-15.
- 6. Liu Y, Skup M, Yang M, et al. Discontinuatino and switchback after non-medical switching from originator Tumor Necrosis Factor Alpha (TNF) Inhibitors to Biosimiars: A meta-analysis of real-world studies from 2012 to 2018. Adv Ther. 2022; 39: 3711 3734.
- 7. Lauret A, Molto A, Abitbol V, et al. Effects of successive switches to different biosimilars infliximab on immunogenicity in chronic inflammatory diseases in daily clinical practice. Seminars in Arthritis and Rheumatism. 2020; 50: 1449-1456.
- 8. Ascef BO, Almeida MO, Medeiros-Riberio AC, et al. Impact of switching between reference biologics and biosimilars of tumor necrosis factor inhibitors for rheumatoid arthritis: a systematic review and network meta-analysis. Scientific Reports. 2023; 13: 13699.

# **Giant Cell Arteritis**

- I. Tocilizumab-aazg (Tyenne) may be considered medically necessary when the following criteria below are met:
  - A. Member is being managed by, or in consultation with, a rheumatologist; AND
  - B. A diagnosis of giant cell arteritis when the following are met:
    - 1. Member is 18 years of age or older; AND
      - i. A diagnosis of **giant cell arteritis** positively confirmed by one of the following:
        - a. Temporal artery biopsy
        - b. Doppler ultrasound
        - c. Magnetic resonance angiography (MRA)
        - d. Positron emission tomography (PET)
- II. **Brand Actemra** may be considered medically necessary when the following criteria below are met:
  - A. Criteria I(A)-I(B) above are met; AND
  - B. In the absence of a drug shortage, coverage of the multi-source brand drug is to be considered medically necessary when the prescriber is requesting the multi-source brand drug due to a documented adverse reaction to a biosimilar product; **AND**
  - C. If the provider has not reported this reaction to MedWatch, please acknowledge the Health Plan or Specialty Pharmacy may report the reaction to MedWatch and may need to contact the provider for more information regarding reaction details for adequate reporting; **AND** 
    - The member experienced a documented severe intolerance to an adequate trial of the biosimilar which caused patient unable to perform activities of daily living OR documentation of disease progression indicative of ineffectiveness; OR
      - i. Documentation of treatment with tocilizumab-aazg (Tyenne) has been ineffective, contraindicated, or not tolerated; **OR**
    - The member started therapy with the reference drug and has chart note
      documentation of an allergic reaction to the biosimilar [i.e. skin rashes
      (particularly hives), itching, respiratory complications and angioedema] that
      required medical intervention to prevent impairment or damage (as confirmed by
      a health plan pharmacist); OR
    - 3. The member started therapy with the reference drug and has chart note documentation of a serious adverse reaction to a biosimilar that caused one or



more of the following (as confirmed by a health plan pharmacist), indicating that the reaction:

- i. Was life-threatening; **OR**
- ii. Required hospitalization; OR
- iii. Required intervention to prevent impairment or damage; AND

### **Renewal Evaluation**

- I. Member has received a previous prior authorization approval for this agent through this health plan or has been established on therapy from a previous health plan; **AND**
- II. Member is not continuing therapy based off being established on therapy through samples, manufacturer coupons, or otherwise. If they have, initial policy criteria must be met for the member to qualify for renewal evaluation through this health plan; **AND**
- III. Member has exhibited improvement or stability of disease symptoms; AND
- IV. Agent prescribed will not be used in combination with other biologics or other non-biologic specialty medication used to treat psoriatic arthritis or another auto-immune condition (e.g., Otezla, Xeljanz, Olumiant); AND
  - A. If the request is for **Brand Actemra**: In the absence of a drug shortage, coverage of the multi-source brand drug is to be considered medically necessary when the prescriber is requesting the multi-source brand drug due to a documented adverse reaction to the biosimilar; **AND**
  - B. If the provider has not reported this reaction to MedWatch, please acknowledge the Health Plan or Specialty Pharmacy may report the reaction to MedWatch and may need to contact the provider for more information regarding reaction details for adequate reporting; **AND** 
    - The member experienced a documented severe intolerance to an adequate trial of the biosimilar which caused patient unable to perform activities of daily living OR documentation of disease progression indicative of ineffectiveness; AND
      - tocilizumab-aazg (Tyenne) has been tried; OR
    - 2. The member started therapy with the reference drug and has chart note documentation of an allergic reaction to the biosimilar [i.e. skin rashes (particularly hives), itching, respiratory complications and angioedema] that required medical intervention to prevent impairment or damage (as confirmed by a health plan pharmacist); **OR**
    - 3. The member started therapy with the reference drug and has chart note documentation of a serious adverse reaction to a biosimilar that caused one or more of the following (as confirmed by a health plan pharmacist), indicating that the reaction:
      - i. Was life-threatening; OR
      - ii. Required hospitalization; OR
      - iii. Required intervention to prevent impairment or damage

#### **Supporting Evidence**

I. Giant cell arteritis (GCA) is an inflammatory vascular condition that is most frequently occurring in adult patients 50 years of age or older. It manifests with fever, fatigue, headache, transient or permanent vision loss, and large vessels involved like the aorta, and major vessels in upper extremities. Large vessel involvement includes dissections, aneurysm, tenderness to palpation,



- or asymmetric blood pressure. This condition is associated with elevated serum ESR and CRP levels and it is often closely related to polymyalgia rhematic disease.
- II. Tocilizumab (Actemra) is FDA-approved for adult patients with giant cell arteritis based off results of a phase 3 RCT. In this trial, 251 patients were randomized to subcutaneous tocilizumab plus a prednisone taper or placebo plus a prednisone taper. The primary outcome of glucocorticoid-free remission statistically significant, with 53% and 56% (weekly and every other week dosing, respectively) of tocilizumab patients having sustained remission at week 52, compared to 14% and 18% (26-week versus 52-week taper, respectively) of prednisone patients (p < 0.001).
- III. In 2022 ACR/EULAR came out with updated classification criteria for giant cell arteritis. These criteria have demonstrated a sensitivity of 87% and a specificity of 94.8%. Current ACR guidelines are from 2021, therefore this new classification criteria are not included in the most current guidelines.
- IV. The 1990 ACR criteria for giant cell arteritis have been demonstrated to have a sensitivity of 93.5% and a specificity of 91.2%. Newer criteria were proposed in 2012 by a collaborative effort of EULAR/ACR that aimed to reduce the need for arterial biopsy. The newer criteria thus have a lower sensitivity (68%) and specificity (78%) and have not been officially endorsed by the ACR.
- V. While not entirely clear at this time what long-term effects tocilizumab use has on the underlying pathophysiology and outcomes in giant cell arteritis patients, treatment to maintain remission may prevent potential adverse effects associated with long-term glucocorticoid use. Up to 50% of patients may experience return/relapse of giant cell arteritis after a successful taper of prednisone over one to two years, and in most cases, relapses do not lead to major adverse effects such as vision loss. Glucocorticoids are thus considered standard of care as first-line therapy and the primary treatment in patients presenting with giant cell arteritis. A guideline published by the British Society for Rheumatology (BSR)/British Health Professional in Rheumatology (BHPR) recommends that adjuvant therapy with methotrexate or other immunosuppressants be considered with recurrent relapses (started at the third relapse) or in patients who are unsuccessful with glucocorticoid taper.
- VI. The 2021 American College of Rheumatology guidelines for GCA recommends starting high dose daily glucocorticoids, or tocilizumab with glucocorticoids or tocilizumab alone in newly diagnosed GCA. Patients with active extracranial large vessel involvement OR disease relapse with symptoms of cranial ischemia may start tocilizumab and glucocorticoids or start methotrexate with glucocorticoids if tocilizumab is not an option due to cost or tolerability. Guidelines have not been updated to include upadacitinib (Rinvoq).
- VII. In a 2022 two-part study comparing new-onset compared to relapsing GCA treated with tocilizumab looking at 3-year timeline, 250 participants were randomized to receive tocilizumab weekly, tocilizumab every other week or placebo for 52 weeks (part 1), with a prednisone taper. In part two (open label), participants were treated at investigator discretion for 104 weeks. The primary endpoint in part 1 was the portion of patients achieving sustained glucocorticoid-free remission from week 12 to 52. In part two, the primary endpoint was maintenance of remission defined as absence of flare. A total of 250 participants completed part 1 and 215 participants transitioned to part 2. Of those, 184 patients (86%) were in clinical remission [TCZ QW, 81 (95%); TCW Q2W, 36 (90%); PBO, 67 (74%)] and stopped receiving blinded injections when they entered part 2. During part 2, 7 patients (3.3%) withdrew from the study for safety reasons, and 11 patients (5.1%) withdrew for non-safety reasons. Among the patients with new-onset disease, 49% in the TCZ QW group remained flare-free compared with 27% in the TCZ Q2W group and 28% in the PBO group. Participants with added tocilizumab experienced relapse after



- 575 (95% CI: 463) days. Whereas participants with glucocorticoids alone experienced relapse after 224 days (95% CI: 148, 322).
- VIII. Tocilizumab can be used as initial treatment or as combination therapy with glucocorticoids in the first line setting. GCA is an emergent condition and patients diagnosed with GCA may be at great risk of sudden vision loss. Due to the urgency of the disease, patients are likely referred to seek urgent care and receive intravenous steroids to immediately reduce inflammation. Tocilizumab may be administered intravenously at point of care and patients may transition to subcutaneous injections thereafter.
- IX. Biologic products are large, complex molecules that are made from living sources, such as bacteria, yeast, and animal cells. Because these products come from living organisms, biologics inherently contain slight variations from batch to batch. Although there is variability within the product, whether a reference drug or biosimilar, this is not anticipated to produce a difference in product effectiveness overall based on the high testing standards set by the FDA.
- X. Biosimilars are biologic medications that are highly similar to and have no clinically meaningful differences from an existing FDA-approved biologic, known as a reference drug. Biosimilars are made of the same type of living sources, are administered in the same way and have the same strength, dosage, potential treatment benefits, and potential side effects as the reference drug. Due to the complex nature and living nature of biologic products, biosimilars cannot be copied exactly from the reference drug and may contain a mix of many slight variations of a protein. However, this variability is not anticipated to result in a difference in effectiveness or disease control in patients that are switching from the reference drug to the biosimilar based on a rigorous evaluation that biosimilar products go through to ensure their safety, effectiveness and quality.
- Data from four robust meta-analyses evaluating the impact of switching from a reference drug XI. to a biosimilar, between biosimilars, or from a biosimilar to reference drug demonstrated that there is no significant difference in clinical, safety, or immunogenicity responses between those that switch products and those that are maintained on the reference drug or single biosimilar product. One analysis that evaluated the effect of successive switches of biosimilar products (the second switch occurring 24 months after switch to first biosimilar) did not increase the risk of immunogenicity compared to previous studies that evaluated the use of one biosimilar. Another analysis that focused heavily on safety outcomes found that the unadjusted overall risk (OR) for the switching group compared to non-switching group for all three safety events of death, serious adverse event (SAE), and discontinuation was 1.003, 1.102, and 0.974, respectively; p-value >0.05 was reported for each safety outcome, indicating no significant difference between groups. Although another analysis concluded that switching from a reference drug to biosimilar for non-medical reasons (i.e., insurance formulary status change) was associated with a high prevalence rate of biosimilar discontinuation due to treatment failure or adverse events (AEs), this rate was comparable to yearly discontinue rates of the original TNF-inhibitor. These results confirm that switching from a reference drug to a biosimilar product pose no additional risks for safety, efficacy, or immunogenicity for patients, and it is not expected that such a change puts the patient at undue risk for inadequate disease management.

#### **References:**

- 1. Stone JH, Tuckwell K, Dimonaco S, et al. Trial of Tocilizumab in Giant-Cell Arteritis. N Engl J Med. 2017;377(4):317-328.
- 2. Buttgereit F, Dejaco C, Matteson EL, Dasgupta B. Polymyalgia Rheumatica and Giant Cell Arteritis: A Systematic Review. JAMA. 2016;315(22):2442-2258.



- 3. Dasgupta B, Borg FA, Hassan N, et al. BSR and BHPR guidelines for the management of giant cell arteritis. *Rheumatology* (Oxford). 2010;49(8):1594-1597.
- 4. UpToDate, Inc. Treatment of giant cell arteritis. UpToDate [database online]. Waltham, MA. Last updated April 18, 2019. Available at: http://www.uptodate.com/home/index.html.
- Nesher G, Breuer GS. Giant Cell Arteritis and Polymyalgia Rheumatica: 2016 Update. Rambam Maimonides Med J. 2016;7(4)
- 6. Hunder GG, Bloch DA, Michel BA, et al. The American College of Rheumatology 1990 criteria for the classification of giant cell arteritis. Arthritis Rheum. 1990;33(8):1122-1128.
- 7. Herndon TM, Ausin C, Brahme NN, et al. Safety outcomes when switching between biosimilars and reference biologics: A systematic review and meta-analysis. PLOS ONE. 2023; 18 (10): 1-15.
- 8. Liu Y, Skup M, Yang M, et al. Discontinuatino and switchback after non-medical switching from originator Tumor Necrosis Factor Alpha (TNF) Inhibitors to Biosimiars: A meta-analysis of real-world studies from 2012 to 2018. Adv Ther. 2022; 39: 3711 3734.
- 9. Lauret A, Molto A, Abitbol V, et al. Effects of successive switches to different biosimilars infliximab on immunogenicity in chronic inflammatory diseases in daily clinical practice. Seminars in Arthritis and Rheumatism. 2020; 50: 1449-1456.
- 10. Ascef BO, Almeida MO, Medeiros-Riberio AC, et al. Impact of switching between reference biologics and biosimilars of tumor necrosis factor inhibitors for rheumatoid arthritis: a systematic review and network meta-analysis. Scientific Reports. 2023; 13: 13699.

# **Cryopyrin-Associated Periodic Syndromes (CAPS)**

### **Initial Evaluation**

- I. **Anakinra (Kineret)** may be considered medically necessary when the following criteria below are met:
  - A. Member is being managed by, or in consultation with, a rheumatologist; AND
  - B. A diagnosis of a cryopyrin-associated periodic syndrome (CAPS), including neonatal-onset multisystem inflammatory disease (NOMID), familial cold autoinflammatory syndrome (FCAS) or Muckle-Wells syndrome (MWS); AND
  - C. Member has documented laboratory evidence of a genetic mutation in the Cold-Induced Auto-inflammatory Syndrome 1 (CIAS1), also known as NLRP
- II. **Rilonacept (Arcalyst)** may be considered medically necessary when the following criteria below are met:
  - A. Member is being managed by or in consultation with a rheumatologist; AND
  - B. A diagnosis of CAPS, including FCAS or MWS; AND
  - C. Member has documented laboratory evidence of a genetic mutation in the Cold-Induced Auto-inflammatory Syndrome 1 (CIAS1), also known as NLRP3

### **Renewal Evaluation**

- I. Member has received a previous prior authorization approval for this agent through this health plan or has been established on therapy from a previous health plan; **AND**
- II. Member is not continuing therapy based off being established on therapy through samples, manufacturer coupons, or otherwise. If they have, initial policy criteria must be met for the member to qualify for renewal evaluation through this health plan; **AND**
- III. Member has exhibited improvement or stability of disease symptoms; AND
- IV. Agent prescribed will not be used in combination with other biologics or other non-biologic specialty medication used to treat cryopyrin-associated periodic syndromes (CAPS) or another auto-immune condition (e.g., Otezla, Xeljanz, Olumiant, etc.)



- I. Anakinra (Kineret) is FDA approved for the treatment of CAPS, particularly neonatal-onset multisystem inflammatory disease (NOMID). Anakinra is also frequently employed in the other CAPS, including Muckle-Wells syndrome (MWS) and familial cold autoinflammatory syndrome (FCAS), and can lead to rapid symptom improvement and a decrease in inflammatory markers. The pivotal trial in patients with NOMID was a single arm, prospective study that examined 43 patients treated with anakinra for up to 60 months. Outcomes included the use of a disease-specific symptom dairy as well as reduction in inflammatory markers, with improvement seen in both. Eleven patients also went through a withdrawal phase, in which symptoms/inflammatory markers worsened, followed by response again when anakinra was reinitiated. A retrospective review of 22 patients with CAPS (varied phenotypes), demonstrated efficacy of anakinra. All 15 patients treated with anakinra achieved serologic remission and resolution of symptoms (fever, rash, conjunctivitis, and rheumatic symptoms). Other small, observational studies have demonstrated similar improvements both serologically and symptomatically in patients with MWS and FCAS.
- II. Rilonacept (Arcalyst) is FDA approved for treatment of CAPS, particularly in patients 12 years of age and older with familial cold autoinflammatory syndrome (FCAS) or Muckle-Wells syndrome (MWS). The relevant phase III trials included 47 patients who were randomized to either weekly rilonacept or placebo, with the first trial analyzing efficacy within a six-week follow-up, and the second looking at response after withdrawal of the agent in the same population. Disease activity via symptom score (0-10 scale) was significantly reduced within a few days of onset (84% rilonacept vs 13% placebo), with a decrease in inflammatory markers also observed. No data is available for analysis in the NOMID population, and no head-to-head comparison with anakinra has been identified at this time.

### References

- 1. Kineret [package insert]. Stockholm, Sweden: Swedish Orphan Biovitrum AB; 2016.
- 2. Leslie KS, Lachmann HJ, Bruning E, et al. Phenotype, genotype, and sustained response to anakinra in 22 patients with autoinflammatory disease associated with CIAS-1/NALP3 mutations. *Arch Dermatol.* 2006;142(12):1591-1597.
- 3. Hoffman HM, Throne ML, Amar NJ, et al. Efficacy and safety of rilonacept (interleukin-1 Trap) in patients with cryopyrin-associated periodic syndromes: results from two sequential placebo-controlled studies. Arthritis Rheum. 2008;58(8):2443-2452.
- 4. UpToDate, Inc. Cryopyrin-associated periodic syndromes and related disorders. UpToDate [database online]. Waltham, MA. Last updated May 17, 2019. Available at: http://www.uptodate.com/home/index.html.
- 5. Kuemmerle-deschner JB, Ozen S, Tyrrell PN, et al. Diagnostic criteria for cryopyrin-associated periodic syndrome (CAPS). *Ann Rheum Dis.* 2017;76(6):942-947.
- 6. Terreri MT, Bernardo WM, Len CA, et al. Guidelines for the management and treatment of periodic fever syndromes: Cryopyrin-associated periodic syndromes (cryopyrinopathies CAPS). Rev Bras Reumatol Engl Ed. 2016;56(1):44-51.

### Tumor Necrosis Factor Receptor-Associated Periodic Syndrome (TRAPS)

- I. **Anakinra (Kineret)** may be considered medically necessary when the following criteria below are met:
  - A. Member is being managed by, or in consultation with, a rheumatologist or immunologist; **AND**
  - B. A diagnosis of Tumor Necrosis Factor Receptor-Associated Periodic Syndrome (TRAPS); **AND**



- C. Documentation of TNFRSF1A gene mutation; AND
  - 1. Member has chronic or recurrent fever flares, defined by three or more flares a year; **AND** 
    - i. Documentation of fever flares that last <u>FIVE</u> days or more; **AND**
    - ii. Fever flares are accompanied by at least ONE of the following symptoms:
      - a. Myalgia
      - b. Rash
      - c. Eye symptoms (e.g., conjunctivitis, periorbital edema)
      - d. Limb pain
      - e. Abdominal symptoms (e.g., pain, vomiting)
      - f. Lymphadenopathy
      - g. Chest pain; AND
- D. Provider attestation that other causes of recurrent fever have been ruled out (e.g., recurrent bacterial/viral infection, cyclic neutropenia, interferonopathies, etc.)

#### **Renewal Evaluation**

- I. Member has received a previous prior authorization approval for this agent through this health plan or has been established on therapy from a previous health plan; **AND**
- II. Member is not continuing therapy based off being established on therapy through samples, manufacturer coupons, or otherwise. If they have, initial policy criteria must be met for the member to qualify for renewal evaluation through this health plan; **AND**
- III. Member has exhibited improvement or stability of disease symptoms; AND
- IV. Agent prescribed will not be used in combination with other biologics or other non-biologic specialty medication used to treat Tumor Necrosis Factor Receptor-Associated Periodic Syndrome (TRAPS) (e.g., Ilaris, Arcalyst, etc) or another auto-immune condition (e.g., Otezla, Xeljanz, Olumiant, etc.)

- I. Tumor Necrosis Factor Receptor-Associated Periodic Syndrome (TRAPS) is a rare genetic disorder that affects approximately one person per million. TRAPS diagnosis is confirmed by TNFRSF1A genetic mutation, in addition to prolonged fevers lasting 5 or more days and one additional clinical hallmark feature, such as myalgias, limb pain, abdominal symptoms (pain, vomiting), rash, headache, lymphadenopathy, chest pain, conjunctivitis, or periorbital edema. Underlying infections or neoplastic causes of fever must be ruled out prior to diagnosis. Given the rarity and complexity of diagnosis and management of TRAPS, the treatment of TRAPS must be initiated by, or in consultation with a rheumatologist.
- II. Patients with three or more flares per year with inadequate response to oral glucocorticoids may be treated with prophylactic therapy with monoclonal antibodies that block IL-1 receptors. The 2021 European Alliance of Associations for Rheumatology (EULAR) and American College of Rheumatology (ACR) Guidelines for Treatment of Interleukin-1 Mediated Autoinflammatory Diseases recognize both canakinumab (Ilaris) and anakinra (Kineret) as potential treatment options for prophylaxis of TRAPS over DMARDs.
- III. Anakinra (Kineret) was the first IL-1 blocker successfully used in patients with TRAPS in small series and observational studies. One study was a small observational study with four children (mean age 9.1 years) and 1 adult (33 years) with TRAPS were treated with anakinra 1.5mg/kg/day. All patients had prompt responses with resolution of symptoms at 15 days. A systemic literature review identified 11 observational studies evaluating the use of anakinra

- (Kineret) in TRAPS. A total of 33% of patients achieved a complete response with anakinra at both short term and long-term follow-up. Other studies revealed patients with TRAPS that were successfully treated with anakinra had a complete clinical response and improvement in functional status. Studies evaluated anakinra (Kineret) at doses from 1-5mg/kg/day (max of 100mg daily) subcutaneously for pediatric patients 2 years and older with TRAPS.
- IV. Given the rarity of the disease, the evidence to support efficacy and safety of anakinra (Kineret) in treatment of TRAPS is based on small series and observational studies. The guidelines do not make clear recommendations with anakinra (Kineret) as Canakinumab (Ilaris) is the only FDA-approved biologic for treatment of TRAPS but does recognize anakinra (Kineret) as a potential treatment option.

### References

- 1. Kineret (anakinra) [prescribing information]. Stockholm, Sweden: Swedish Orphan Biovitrum AB; December 2020.
- 2. Gattorno M, Pelagatti MA, Meini A, et al. Persistent efficacy of anakinra in patients with tumor necrosis factor receptor-associated periodic syndrome. Arthritis Rheum. 2008;58(5):1516-1520.
- 3. ter Haar NM, Oswald M, Jeyaratnam J, et al. Recommendations for the management of autoinflammatory diseases. Ann Rheum Dis. 2015;74(9):1636-1644.
- 4. Romano M, Arici ZS, Piskin D, et al. The 2021 EULAR/American College of Rheumatology points to consider for diagnosis, management and monitoring of the interleukin-1 mediated autoinflammatory diseases: cryopyrin-associated periodic syndromes, tumour necrosis factor receptor-associated periodic syndrome, mevalonate kinase deficiency, and deficiency of the interleukin-1 receptor antagonist. Ann Rheum Dis. 2022;81(7):907-921.
- 5. UpToDate, Inc. Tumor necrosis factor receptor-1 associated periodic syndrome (TRAPS). UpToDate [database online]. Waltham, MA. Last updated October 3, 2023.
- 6. Kuemmerle-Deschner JB, Gautam R, George AT, Raza S, Lomax KG, Hur P. Systematic literature review of efficacy/effectiveness and safety of current therapies for the treatment of cryopyrin-associated periodic syndrome, hyperimmunoglobulin D syndrome and tumour necrosis factor receptor-associated periodic syndrome. RMD Open. 2020;6(2):e001227.

# **Familial Mediterranean Fever**

## **Initial Evaluation**

- I. Anakinra (Kineret) may be considered medically necessary when the following criteria below are met:
  - A. Member is being managed by, or in consultation with, a rheumatologist, nephrologist, or gastroenterologist; **AND**
  - B. A diagnosis of Familial Mediterranean Fever; AND
  - C. Member has recurrent febrile episodes accompanied by at least <u>ONE</u> of the following:
    - 1. Peritonitis
    - 2. Synovitis or pleuritis
    - 3. Erysipelas-like erythema
    - 4. First degree relative with Familial Mediterranean Fever; AND
  - D. Provider attestation that other causes of recurrent fever have been ruled out (e.g., recurrent bacterial/viral infection, cyclic neutropenia, interferonopathies, etc.); **AND**
  - E. Treatment with colchicine has been ineffective, contraindicated, or not tolerated

# **Renewal Evaluation**

I. Member has received a previous prior authorization approval for this agent through this health plan or has been established on therapy from a previous health plan; **AND** 



- II. Member is not continuing therapy based off being established on therapy through samples, manufacturer coupons, or otherwise. If they have, initial policy criteria must be met for the member to qualify for renewal evaluation through this health plan; **AND**
- III. Member has exhibited improvement or stability of disease symptoms; AND
- IV. Agent prescribed will not be used in combination with other biologics or other non-biologic specialty medication used to treat Familial Mediterranean Fever (e.g., Ilaris, Arcalyst etc) or another auto-immune condition (e.g., Otezla, Xeljanz, Olumiant, etc.)

- I. Familial Mediterranean Fever (FMF) is a hereditary autoinflammatory disorder characterized by recurrent bouts of fever lasting a couple of days and serosal inflammation (e.g., peritonitis, pleuritis, pericarditis, synovitis) or erysipelas-like-erythema. Untreated FMF may lead to the development of secondary amyloidosis with eventual renal failure. Given the rarity and complexity of diagnosis and management of FMF, the treatment of FMF must be initiated by, or in consultation with a rheumatologist, nephrologist, or gastroenterologist.
- II. The 2016 EULAR Recommendations for the Management of Familial Mediterranean Fever recommends colchicine as first line therapy and notes colchicine should be started as soon as a clinical diagnosis is made (grade A recommendation). The guidelines note that IL-1 blockers may be a treatment option based on case reports demonstrating successful use of anakinra (Kineret).
- III. A systemic review and meta-analysis that evaluated 44 reports with 1399 FMF patients found that 60% (95% CI, 49-72%) of adults and 81% (95% CI, 72-89%) of pediatric patients achieved complete remission. At least one adverse event was observed in 25% (95% CI, 13-37%) of the adult patients and 12% (95% CI, 3-21%) of the pediatric patients. Studies evaluated anakinra (Kineret) at doses of 1-5mg/kg/day (max of 100mg daily) subcutaneously for pediatric patients 2 years and older with FMF.
- IV. Anakinra (Kineret) may be considered second line treatment after colchicine in treatment of FMF.

#### References

- 1. Kineret (anakinra) [prescribing information]. Stockholm, Sweden: Swedish Orphan Biovitrum AB; December 2020.
- 2. Ozen S, Demirkaya E, Erer B, et al. EULAR recommendations for the management of familial Mediterranean fever. Ann Rheum Dis. 2016;75(4):644-651.
- 3. Kilic B, Guler Y, Azman FN, Bostancı E, Ugurlu S. Efficacy and safety of anti-ınterleukin-1 treatment in familial Mediterranean fever patients: a systematic review and meta-analysis [published online ahead of print, 2023 Sep 28]. Rheumatology (Oxford). 2023;kead514.
- UpToDate, Inc. Clinical manifestations and diagnosis of familial Mediterranean fever.a UpToDate [database online].
   Waltham, MA. Last updated September 26, 2023.

# <u>Hyperimmunoglobulin D Syndrome/Mevalonate Kinase Deficiency (HIDS/MKD)</u>

- I. Anakinra (Kineret) may be considered medically necessary when the following criteria below are met:
  - A. Member is being managed by, or in consultation with, a rheumatologist; AND
  - B. A diagnosis of Hyperimmunoglobulin D Syndrome/Mevalonate Kinase Deficiency (HIDS/MKD); **AND** 
    - 1. Documentation of elevated immunoglobulin D (IgD) levels; OR
      - Documentation of V3771 mutation in the mevalonate kinase gene; AND



- C. Documentation of fever flares that last four days or more; AND
- D. Fever flares are accompanied by at least ONE of the following symptoms:
  - 1. Chills
  - 2. Cervical lymphadenopathy
  - 3. Abdominal symptoms (e.g., pain, vomiting, diarrhea)
  - 4. Lymphadenopathy; AND
- E. Provider attestation that other causes of recurrent fever have been ruled out (e.g., recurrent bacterial/viral infection, cyclic neutropenia, interferonopathies, etc.)

### **Renewal Evaluation**

- I. Member has received a previous prior authorization approval for this agent through this health plan or has been established on therapy from a previous health plan; **AND**
- II. Member is not continuing therapy based off being established on therapy through samples, manufacturer coupons, or otherwise. If they have, initial policy criteria must be met for the member to qualify for renewal evaluation through this health plan; **AND**
- III. Member has exhibited improvement or stability of disease symptoms; AND
- IV. Agent prescribed will not be used in combination with other biologics or other non-biologic specialty medication used to treat Hyperimmunoglobulin D Syndrome/Mevalonate Kinase Deficiency (HIDS/MKD) (e.g., Ilaris, Actemra, etc) or another auto-immune condition (e.g., Otezla, Xeljanz, Olumiant, etc.)

- I. Mevalonate Kinase Deficiency (MKD), formerly called Hyperimmunoglobulin D Syndrome (HIDS), is a rare, autosomal-recessive genetic disorder. Classic HIDS is due to compound heterozygous or homozygous V3771 mutation in the mevalonate kinase (MVK) gene. HIDS/MKD is characterized by recurrent febrile episodes lasting four or more days with chills and lymphadenopathy, abdominal pain, and elevated serum IgD levels above 14 mg/mL. Over 90% of patients have palpable lymphadenopathy during a febrile episode and 85% of patients present with abdominal pain (with or without vomiting and diarrhea). Elevated IgD levels are considered to be an epiphenomenon secondary to the inflammatory process and patients may not present with elevated IgD levels. When patients present with HIDS/MKD symptoms but do not have elevated IgD levels, genetic testing may be completed to confirm a diagnosis of HIDS/MKD but is not required if IgD levels are elevated. Underlying infections or neoplastic causes of fever must be ruled out prior to diagnosis. Given the rarity and complexity of diagnosis and management of HIDS/MKD, the treatment of HIDS/MKD must be initiated by, or in consultation with a rheumatologist.
- II. Acute treatment for fever flares includes NSAIDs and corticosteroids. A 2015 retrospective study found that prophylactic use of anakinra (Kiineret) in HIDS/MKD resulted in 30% full response and 70% partial response in 10 patients. A systemic literature review identified 11 observational studies evaluating the use of anakinra (Kineret) in HIDS/MKD. A total of 11-30% of patients treated with anakinra achieved complete response at mid-term follow-up and 78% achieved partial response. Other observational studies revealed that anakinra decreased the AIDAI score and attained complete clinical response in 52% and functional status improvement in 81% of patients. Studies evaluated anakinra (Kineret) in pediatric patients 2 years and older with FMF.
- III. The 2021 EULAR and ACR Guidelines for Treatment of Interleukin-1 Mediated Autoinflammatory Diseases recommend treatment with IL-1 antagonist as first line therapy for HIDS/MKD prophylaxis (grade C recommendation). Guidelines note that anakinra (Kineret) and



canakinumab (Ilaris) have been used in children with HIDS/MKD with success, despite only canakinumab (Ilaris) having an FDA-approved indication in this space.

#### References

- 1. Kineret (anakinra) [prescribing information]. Stockholm, Sweden: Swedish Orphan Biovitrum AB; December 2020.
- 2. Favier LA, Schulert GS. Mevalonate kinase deficiency: current perspectives. Appl Clin Genet. 2016;9:101-110. Published 2016 Jul 20.
- 3. Rossi-Semerano L, Fautrel B, Wendling D, et al. Tolerance and efficacy of off-label anti-interleukin-1 treatments in France: a nationwide survey. Orphanet J Rare Dis. 2015;10:19. Published 2015 Feb 15.
- 4. Kuemmerle-Deschner JB, Gautam R, George AT, Raza S, Lomax KG, Hur P. Systematic literature review of efficacy/effectiveness and safety of current therapies for the treatment of cryopyrin-associated periodic syndrome, hyperimmunoglobulin D syndrome and tumour necrosis factor receptor-associated periodic syndrome. RMD Open. 2020;6(2):e001227.

## **Recurrent Pericarditis**

### **Initial Evaluation**

- I. Rilonacept (Arcalyst) may be considered medically necessary when the following criteria below are met:
  - A. Medication is prescribed by, or in consultation with, a cardiologist; AND
  - B. Member has a history of three or more episodes of pericarditis; AND
  - C. Documentation that ALL of the following were ineffective, or all are contraindicated:
    - 1. NSAID
    - 2. colchicine
    - 3. corticosteroids

### **Renewal Evaluation**

- I. Member has received a previous prior authorization approval for this agent through this health plan or has been established on therapy from a previous health plan; **AND**
- II. Member is not continuing therapy based off being established on therapy through samples, manufacturer coupons, or otherwise. If they have, initial policy criteria must be met for the member to qualify for renewal evaluation through this health plan; **AND**
- III. Member has exhibited improvement or stability of disease symptoms; AND
- IV. Agent prescribed will not be used in combination with other biologics or other non-biologic specialty medication used to treat another auto-immune condition (e.g., Otezla, Xeljanz, Olumiant, etc.)

- I. Rilonacept (Arcalyst) is FDA approved for the treatment of recurrent pericarditis (RP) and reduction in risk of recurrence in adults and children 12 years of age and older.
- II. According to the American College of Cardiology (ACC), pericarditis can be categorized as acute, incessant, recurrent, or chronic. An episode lasting ≥ 4-6 weeks without remission is defined to be incessant pericarditis, while pericarditis lasting > 3 months is defined to be chronic pericarditis. Key opinion leader input supports this classification and notes that for patients with an episode that appears to "recur" within 4 weeks is likely not a true recurrence but is still part of the initial episode or is incessant pericarditis.
- III. The approval for this indication is based on findings from a phase III, multicenter, double-blind, event-driven, randomized-withdrawal design (RHAPSODY) trial (NCT03737110). Participants

must have had at least one prior pericarditis episode meeting at least two of the following criteria: pericarditic chest pain, pericardial rub, new widespread ST-segment elevation/PRsegment depression, or new/worsening pericardial effusion. During the 12-week run-in period, participants received rilonacept (Arcalyst). Participants were then randomized 1:1 to monotherapy rilonacept (Arcalyst) versus placebo during the double-blind withdrawal period. A total of 86 patients were enrolled in the trial who predominantly had idiopathic pericarditis (85%) and only 15% had post-cardiac-injury pericarditis. In order for the trial to have 90% power to evaluate the primary efficacy endpoint, 22 recurrence events would be needed to detect a statistical significance. A total of 25 primary efficacy end-point events had accrued when the randomized-withdrawal period closed. The primary efficacy endpoint of the study was time to pericarditis recurrence; however, during the withdrawal period, there were too few recurrent events noted in the rilonacept (Arcalyst) group to allow for median time calculation. The median time to the first adjudicated recurrence in the placebo group was 8.6 weeks (95% CI, 4.0 to 11.7). One notable secondary endpoint was the proportion of participants who maintained clinical response at 16 weeks with 81% of the rilonacept group (95% CI; 58-95) compared to 20% (95% CI; 6-44) in the placebo group.

- IV. According to key opinion leader input and available information from Kiniksa, the place in therapy for rilonacept (Arcalyst) is in recurrent pericarditis only. According to a Journal of American College of Cardiology (JACC) review on the management of acute and recurrent pericarditis, in acute pericarditis, the injury to the pericardium leads to a cascade of inflammatory process where IL-1 receptor (IL-1R) occupies a central role. In this process, IL-1 $\alpha$  functions as an alarmin that is released during tissue injury and IL-1 $\beta$  gets released leading to amplification of the process. The rationale for the evaluation of rilonacept (Arcalyst) for recurrent pericarditis notes that this process is thought to stimulate the production of additional IL-1 $\alpha$  and IL-1 $\beta$  which induces a self-perpetuating cycle of pericardial inflammation.
- V. Both the 2015 European Society of Cardiology (ESC) Guidelines for the diagnosis and management of pericardial diseases, and the 2020 American College of Cardiology review on the management of acute and recurrent pericarditis list treatment with NSAIDs/aspirin with colchicine for both acute pericarditis and recurrent pericarditis. According to ACC, anti-inflammatory therapy is the cornerstone of acute pericarditis. NSAIDs are recommended during an acute episode. Colchicine, which has a known anti-inflammatory effect, is recommended in patients with acute pericarditis in addition to aspirin or other NSAIDs. The benefit of colchicine is well established in both acute and recurrent pericarditis through various trials including, but not limited to, the CORE trial (2005), COPE trial (2005), and ICAP (2013). The ACC also notes that the efficacy of colchicine in recurrence has been shown in various studies. Key opinion leader input also supports the use of NSAIDs/aspirin and colchicine for both acute and recurrent pericarditis and that trial of these prior to rilonacept (Arcalyst) is clinically appropriate and aligns with evidence. Currently a 3-month course of colchicine is recommended for acute pericarditis; whereas, for recurrent pericarditis, a treatment course of at least 6 months is recommended.
- VI. According to available information or guidelines for recurrent pericarditis, key opinion leader input and available data for the use of rilonacept (Arcalyst) in recurrent pericarditis, NSAIDs and colchicine (≥ 6 months) remain the standard of care for the treatment for initial recurrence of pericarditis. Low-dose corticosteroids are also often used in the treatment of recurrent pericarditis and are associated with a high treatment success rate per ACC. Currently, the place in therapy for rilonacept (Arcalyst) can be considered for patients with multiple recurrence of pericarditis, and/or for patients where further use of NSAIDs, colchicine, and a low-dose corticosteroid are not clinically appropriate.

### References

- 1. Arcalyst [package insert]. London, UK: Kiniksa Pharmaceuticals (UK), Ltd.; 2021.
- Klein AL, Imazio M, Crèmer P, et al. Phase 3 Trial of Interleukin-1 Trap Rilonacept in Recurrent Pericarditis. N Engl J Med 2021;384:31-41. DOI: 10.1056/NEJMoa2027892
- 3. Chiabrando JG, Bonaventura A, Vecchie A. Management of Acute and Recurrent Pericarditis: JACC State-of-the-Art Review. J Am Coll Cardiol. 2020; 75(1):76–92.
- 4. Adler Y, Charron P, Imazio M, et al. 2015 ESC Guidelines for the diagnosis and management of pericardial diseases. The Task Force for the Diagnosis and Management of Pericardial Diseases of the European Society of Cardiology (ESC). European Heart Journal.2015;36:2921–2964.
- 5. Chiabrando JG, Bonaventura A, Vecchié A, et al. Management of Acute and Recurrent Pericarditis: JACC State-of-the-Art Review. 2020; 75(1):76-92. doi.org/10.1016/j.jacc.2019.11.021.
- 6. Klein AL, Imazio M, Brucato A, et al. RHAPSODY: Rationale for and design of a pivotal Phase 3 trial to assess efficacy and safety of rilonacept, an interleukin-1α and interleukin-1β trap, in patients with recurrent pericarditis. J. Am. Heart Assoc. 2020: 228: 81-90. doi.org/10.1016/j.ahj.2020.07.004.

## Systemic Sclerosis-Associated Interstitial Lung Disease (SSc-ILD)

## **Initial Evaluation**

- I. Tocilizumab-aazg (Tyenne) may be considered medically necessary when the following criteria below are met:
  - A. Medication is prescribed by, or in consultation with, a pulmonologist or rheumatologist; **AND**
  - B. Tocilizumab (Actemra, Tyenne) will not be used in combination with nintedanib (Ofev) or pirfenidone (Esbriet); **AND**
  - C. A diagnosis of **Systemic Sclerosis-Associated Interstitial Lung Disease (SSc-ILD)** when all of the following are met:
    - 1. The diagnosis is confirmed by a high resolution computed tomographic (HRCT) scan; **AND**
    - 2. Treatment with immunomodulators (e.g., mycophenolate mofetil or cyclophosphamide) has been ineffective, contraindicated, or not tolerated.
- II. **Brand Actemra** may be considered medically necessary when the following criteria below are met:
  - a. Criteria I(A)-I(C) above are met; **AND**
  - b. In the absence of a drug shortage, coverage of the multi-source brand drug is to be considered medically necessary when the prescriber is requesting the multi-source brand drug due to a documented adverse reaction to a biosimilar product; **AND**
  - c. If the provider has not reported this reaction to MedWatch, please acknowledge the Health Plan or Specialty Pharmacy may report the reaction to MedWatch and may need to contact the provider for more information regarding reaction details for adequate reporting; AND
    - The member experienced a documented severe intolerance to an adequate trial
      of the biosimilar which caused patient unable to perform activities of daily living
      OR documentation of disease progression indicative of ineffectiveness; AND
      - 1. tocilizumab-aazg (Tyenne) has been tried; OR
    - ii. The member started therapy with the reference drug and has chart note documentation of an allergic reaction to the biosimilar [i.e. skin rashes (particularly hives), itching, respiratory complications and angioedema] that



- required medical intervention to prevent impairment or damage (as confirmed by a health plan pharmacist); **OR**
- iii. The member started therapy with the reference drug and has chart note documentation of a serious adverse reaction to a biosimilar that caused one or more of the following (as confirmed by a health plan pharmacist), indicating that the reaction:
  - 1. Was life-threatening; OR
  - 2. Required hospitalization; OR
  - 3. Required intervention to prevent impairment or damage

## **Renewal Evaluation**

- I. Member has received a previous prior authorization approval for this agent through this health plan or has been established on therapy from a previous health plan; **AND**
- II. Member is not continuing therapy based off being established on therapy through samples, manufacturer coupons, or otherwise. If they have, initial policy criteria must be met for the member to qualify for renewal evaluation through this health plan; **AND**
- III. Provider attests that member has exhibited improvement or stability of disease symptoms (e.g., sustained forced vital capacity (%FVC) decline or minimal decline in diffusing capacity of the lung for carbon monoxide (DLCO)); AND
  - A. If the request is for **Brand Actemra**: In the absence of a drug shortage, coverage of the multi-source brand drug is to be considered medically necessary when the prescriber is requesting the multi-source brand drug due to a documented adverse reaction to the biosimilar; **AND**
  - B. If the provider has not reported this reaction to MedWatch, please acknowledge the Health Plan or Specialty Pharmacy may report the reaction to MedWatch and may need to contact the provider for more information regarding reaction details for adequate reporting; **AND** 
    - The member experienced a documented severe intolerance to an adequate trial of the biosimilar which caused patient unable to perform activities of daily living OR documentation of disease progression indicative of ineffectiveness; AND
      - i. tocilizumab-aazg (Tyenne) has been tried; **OR**
    - 2. The member started therapy with the reference drug and has chart note documentation of an allergic reaction to the biosimilar [i.e. skin rashes (particularly hives), itching, respiratory complications and angioedema] that required medical intervention to prevent impairment or damage (as confirmed by a health plan pharmacist); **OR**
    - 3. The member started therapy with the reference drug and has chart note documentation of a serious adverse reaction to a biosimilar that caused one or more of the following (as confirmed by a health plan pharmacist), indicating that the reaction:
      - i. Was life-threatening; **OR**
      - ii. Required hospitalization; **OR**
      - iii. Required intervention to prevent impairment or damage

## **Supporting Evidence**

Scleroderma-associated interstitial lung disease (SSc-ILD) is a chronic lung disease in which
fibrosis builds up in the lungs in a person diagnosed with systemic sclerosis (SSc). Direct
pulmonary involvement in SSc is the main cause of death in patients with SSc. Early diagnosis,

Washington State Rx Services is administered by



- severity assessment, prediction of progression, and appropriate treatment of SSc- ILD is necessary to achieve the best possible patient outcomes. Goals of treatments include optimizing therapy, slowing disease progression, and prolonging time to progression and survival.
- II. The presence of SSc-ILD is defined by the identification of fibrotic features on high- resolution CT (HRCT) scan. Surgical lung biopsy is seldom performed in SSc patients, unless the HRCT pattern is atypical, there is suspicion of a different diagnosis, or there is a complication such as cancer.
- III. Pulmonary function tests (PFT) in patients with SSc-ILD demonstrate a restrictive pattern, with FVC and diffusion capacity of the lung for carbon monoxide (DLCO). DLCO is a measure of the conductance of gas transfer from inspired gas to the red blood cells. A low DLCO combined with reduced lung volumes suggests interstitial lung disease (ILD).
- IV. Decisions to initiate or advance treatment often take into consideration the likelihood of progression, patient comorbidities, risk of toxicities, and current data on efficacy. Patients are treated based on expert-derived recommendations for the management of organ-specific manifestations. The European expert consensus published in 2020 recommends immunosuppressive therapies in severe or progressive ILD, including mycophenolate mofetil, cyclophosphamide, or nintedanib (Ofev) in patients requiring pharmacotherapy.
- V. Nintedanib (Ofev) is approved to slow the rate of decline in pulmonary function in patients with SSc-ILD. Given its recent approval in 2019, its role in clinical practice (e.g., timing of initiation, use as add-on or monotherapy) for patients with SSc-ILD has not been well-defined.
- VI. There is no evidence to suggest that combination therapy of tocilizumab (Actemra) and nintedanib (Ofev) or pirfenidone (Esbriet) will be safe or effective when used to treat Scc-ILD.
- VII. The FDA has approved tocilizumab (Actemra) for slowing the rate of decline in pulmonary function in adult patients with SSc-ILD. The decision was based on the two clinical trials: the focuSSced Phase 3 trial and the Phase 2/3 faSScinate trial.
  - A. The focuSSed trial: A randomized, double-blind, placebo-controlled trial enrolled 212 participants >18 years of age to receive tocilizumab (Actemra) 145 mg subcutaneously once weekly (N=104) or placebo (N=106) for at least 48 weeks. Participants were excluded if they had severe restricted airway disease, including a percentage of predicted forced vital capacity (FVC% predicted) < 55%, DLCO <45, or PAH WHO class 2 or higher. Patients were not on immunomodulating therapy (mycophenolate, cyclophosphamide) during enrollment.
    - a. The primary endpoint, the difference in change from baseline in modified Rodnan skin score (mRSS), was not met. Post-hoc analyses were performed to evaluate results within the subgroups of participants with and without SSc-ILD. Results of the FVC secondary endpoints support the effectiveness of tocilizumab (Actemra) in reducing the rate of progressive loss of lung function in SSc-ILD.

	Overall	population	Subgrou	p without SSc- ILD*	SSc-ILD s	ubgroup*
	Placebo	Tocilizumab	Placebo	Tocilizumab	Placebo	Tocilizumab
Number of patients	106	104	36	34	68	68
	Change from baseline in mRSS score					
LSM	-4.41	-6.14	-6.16	-8.56	-3.77	-5.88
Difference in LSM (95% CI)†	•	3.78, 0.32); = 0.10	-2.40 (	(-5.59, 0.79)	-2.11 (-4.	.89, 0.67)
Change from baseline in ppFVC (%)						
LSM	-4.58	-0.38	-0.82	-0.32	-6.40	0.07

Difference in LSM (95% CI)†	4.20 (2.00, 6.40); p=0.0002 0.50 (-2.27, 3.27)		6.47 (3.43, 9.50)			
Change from baseline in observed FVC (mL)						
LSM	-190	-24	-53	-11	-255	-14
Difference in LSM (95% CI)†	,	83, 250); 0.0001	43 (	(-60, 145)	241 (12	24, 358)

<sup>\*</sup>Post-hoc results are shown for this subgroup. Four patients had ILD status missing at baseline.
†Difference in LSM (least means squared) between tocilizumab and placebo populations at week 48

- Subjects with SSc-ILD treated with tocilizumab (Actemra) had a smaller decline in mean ppFVC than placebo (0.07% vs. -6.4%, mean difference 6.47%), and a smaller decline in FVC compared to placebo (mean change 14mL vs. -255mL, mean difference 241mL).
- B. The faSSinate trial was a randomized, double-blind, placebo-controlled trial which enrolled 87 participants > 18 years of age with SSc to receive tocilizumab (Actemra) 145 mg subcutaneously once weekly (N=44) or placebo (N=43). Participants were excluded if they had severe restricted airway disease, including a percentage of predicted forced vital capacity (FVC% predicted) ≤ 50%, DLCO ≤40, or PAH WHO class 2 or higher. Patients were not on immunomodulating therapy (mycophenolate, cyclophosphamide) during enrollment. The primary endpoint, the difference in change from baseline in modified Rodnan skin score (mRSS) at week 24, was not met. Results of the ad-hoc FVC secondary endpoints support the effectiveness of tocilizumab (Actemra) in reducing the rate of progressive loss of lung function in SSc at week 48.

ITT population					
Placebo	Tocilizumab				
mRSS change from baseline at week 48					
44	43				
-2.10	-5.46				
-3.36 (-7.3,0.32); p=0.0726					
Change from baseline in ppFVC (%) at week 48					
26 28					
-6.31	-2.04				
4.27 (0.68,7.78); p = 0.02					
Change from baseline in observed FVC (mL) at week 48					
27	28				
-230	-91				
138 (-2,279); p =0.05					
	Placebo  baseline at week 48  44  -2.10  -3.36 (-7.3,0.3) in ppFVC (%) at week  26  -6.31  4.27 (0.68,7.  pserved FVC (mL) at v  27  -230				

- VIII. No new or unexpected safety findings were observed in both studies. Adverse events observed in subjects receiving tocilizumab (Actemra) were consistent with the known safety profile in other indications.
- IX. The impact of tocilizumab (Actemra) on disease involvement in lung tissue as examined by CT scans has not been evaluated.
- X. Safety and efficacy of tocilizumab (Actemra) in the setting of SSc-ILD has not been established in patients <18 years of age.
- XI. Safety and efficacy of tocilizumab (Actemra) has not been established in other etiologies of ILD (e.g., idiopathic pulmonary fibrosis, non-specific interstitial pneumonia) and would remain experimental or investigational in non-SSc ILD.

- XII. Biologic products are large, complex molecules that are made from living sources, such as bacteria, yeast, and animal cells. Because these products come from living organisms, biologics inherently contain slight variations from batch to batch. Although there is variability within the product, whether a reference drug or biosimilar, this is not anticipated to produce a difference in product effectiveness overall based on the high testing standards set by the FDA.
- XIII. Biosimilars are biologic medications that are highly similar to and have no clinically meaningful differences from an existing FDA-approved biologic, known as a reference drug. Biosimilars are made of the same type of living sources, are administered in the same way and have the same strength, dosage, potential treatment benefits, and potential side effects as the reference drug. Due to the complex nature and living nature of biologic products, biosimilars cannot be copied exactly from the reference drug and may contain a mix of many slight variations of a protein. However, this variability is not anticipated to result in a difference in effectiveness or disease control in patients that are switching from the reference drug to the biosimilar based on a rigorous evaluation that biosimilar products go through to ensure their safety, effectiveness and quality.
- XIV. Data from four robust meta-analyses evaluating the impact of switching from a reference drug to a biosimilar, between biosimilars, or from a biosimilar to reference drug demonstrated that there is no significant difference in clinical, safety, or immunogenicity responses between those that switch products and those that are maintained on the reference drug or single biosimilar product. One analysis that evaluated the effect of successive switches of biosimilar products (the second switch occurring 24 months after switch to first biosimilar) did not increase the risk of immunogenicity compared to previous studies that evaluated the use of one biosimilar. Another analysis that focused heavily on safety outcomes found that the unadjusted overall risk (OR) for the switching group compared to non-switching group for all three safety events of death, serious adverse event (SAE), and discontinuation was 1.003, 1.102, and 0.974, respectively; pvalue >0.05 was reported for each safety outcome, indicating no significant difference between groups. Although another analysis concluded that switching from a reference drug to biosimilar for non-medical reasons (i.e., insurance formulary status change) was associated with a high prevalence rate of biosimilar discontinuation due to treatment failure or adverse events (AEs), this rate was comparable to yearly discontinue rates of the original TNF-inhibitor. These results confirm that switching from a reference drug to a biosimilar product pose no additional risks for safety, efficacy, or immunogenicity for patients, and it is not expected that such a change puts the patient at undue risk for inadequate disease management.

#### References

- 1. Actemra® [prescribing information]. South San Francisco, CA: Genentech; March 2021
- Khanna D, Lin CJF, Furst DE, et al. Tocilizumab in systemic sclerosis: a randomised, double-blind, placebo-controlled, phase 3 trial. Lancet Respir Med. 2020 Oct;8(10):963-974. doi: 10.1016/S2213-2600(20)30318-0. Epub 2020 Aug 28. Erratum in: Lancet Respir Med. 2020 Oct;8(10):e75. Erratum in: Lancet Respir Med. 2021 Mar;9(3):e29. PMID: 32866440.
- 3. Khanna D, Denton CP, Jahreis A, et al. Safety and efficacy of subcutaneous tocilizumab in adults with systemic sclerosis (faSScinate): a phase 2, randomised, controlled trial [published correction appears in *Lancet*. 2018 Apr 7;391(10128):1356]. Lancet. 2016;387(10038):2630-2640. doi:10.1016/S0140-6736(16)00232-4
- 4. NIH National Center for Advancing Translational Sciences. Systemic Scleroderma. Accessed June 7, 2021. https://rarediseases.info.nih.gov/diseases/9748/systemic-scleroderma



- 5. Khanna D, Tashkin DP, Denton CP, Renzoni EA, Desai SR, Varga J. Etiology, Risk Factors, and Biomarkers in Systemic Sclerosis with Interstitial Lung Disease. *Am J Respir Crit Care Med*. 2020 Mar 15;201(6):650-660. doi: 10.1164/rccm.201903-0563CI. PMID: 31841044; PMCID: PMC7068837.
- Bernstein EJ, Huggins JT, Hummers LK, Owens GM. Systemic sclerosis with associated interstitial lung disease: management considerations and future directions. *Am J Manag Care*. 2021;27(7 Suppl):S138-S146. doi:10.37765/ajmc.2021.88656

## Polymyalgia Rheumatica (PMR)

## **Initial Evaluation**

- I. Sarilumab (Kevzara) may be considered medically necessary when the following criteria are met:
  - A. Member is being managed by, or in consultation with, a rheumatologist; AND
  - B. A diagnosis of **polymyalgia rheumatica** when the following are met:
    - 1. Presence of the following:
      - I. Age at disease onset of at least 50 years; AND
      - II. Presence of bilateral shoulder and/or pelvic girdle pain lasting at least 2 weeks;
      - III. Presence of morning stiffness > 45 minutes; AND
      - IV. Elevated CRP or ESR; AND
      - V. Previous treatment with at least one glucocorticoid (i.e., prednisone, hydrocortisone, methylprednisolone, etc.) and attempted dose reduction/taper has been ineffective, contraindicated, or not tolerated

## **Renewal Evaluation**

- I. Member has received a previous prior authorization approval for this agent through this health plan or has been established on therapy from a previous health plan; **AND**
- II. Member is not continuing therapy based off being established on therapy through samples, manufacturer coupons, or otherwise. If they have, initial policy criteria must be met for the member to qualify for renewal evaluation through this health plan; **AND**
- III. Member has exhibited improvement or stability of disease symptoms (e.g., reduction of elevated inflammatory markers the CRP and ESR, improvement of bilateral shoulder and/or pelvic girdle pain, reduction of duration of daily morning stiffness)

## **Supporting Evidence**

I. Sarilumab (Kevzara) is FDA-approved for adult patients with Polymyalgia rheumatica based off results of the SAPHYR study (n=118), a phase 3, randomized, double-blind placebo-controlled trial evaluating the efficacy of sarilumab in patients with PMR as assessed by the proportion of subjects with sustained remission for sarilumab with a shorter corticosteroid (CS) tapering regimen as compared to placebo with a longer CS tapering regimen. The duration was approximately 62 weeks which included a 4-week screening period, 52-week treatment period and 4-week follow-up period. Sustained remission rate was significantly higher in the sarilumab arm vs the placebo arm (28.3% vs 10.3%; P=0.0193). With regards to safety of sarilumab compared to placebo in the SAPHYR trial, more patients had adverse events in the sarilumab arm (94.9% vs 84.5% for sarilumab vs placebo), however, less patients experienced serious adverse events in the sarilumab arm when compared to placebo (20.7% vs 13.6%). The common adverse reactions occurring in ≥5% of patients treated with KEVZARA were neutropenia (15.3%), leukopenia (6.8%), constipation (6.8%), rash pruritus (5.1%), myalgia (6.8%), fatigue (5.1%), and injection site pruritus (5.1%).

- II. The diagnosis and management of PMR requires detailed clinical examination. Given the complexities of diagnosis and treatment of this condition, supervision of treatment by a rheumatologist is required.
- III. According to the European League Against Rheumatism/American College of Rheumatology Collaborative Initiative (EULAR/ACR) classification criteria for PMR, patients are required to be age 50 years and older to be considered for a diagnosis of PMR. The typical age of onset of the disease is 60-70 years old, and it is unlikely that a patient be diagnosed with PMR under the age of 50 years old. Other diagnoses should be considered and ruled out if a patient presents with symptoms under the age of 50. Additionally, the safety and efficacy of Kevzara in patients less than 50 years old have not been established in patients with PMR
- IV. The presence of bilateral shoulder and/or hip pain are hallmark presenting symptoms for PMR. Within EULAR/ACR classification criteria for PMR and in the SAPHYR trial, bilateral shoulder and/or hip pain is required for diagnosis. Although morning stiffness is not mutually exclusive to PMR, the presence of morning stiffness for greater than > 45 minutes is very strong predictor of a PMR diagnosis and is commonly utilized in clinical practice.
- V. Elevation of acute phase reactants such as CRP and/or ESR are strong predictors of diagnosis of PMR and are requirements for diagnosis within the EULAR/ACR classification criteria. All patients included in the SAPHYR trial must have had elevation in either CRP or ESR, defined as CRP> 10mg/L and/or ESR> 30mm/hour.
- VI. Trial of a corticosteroid (e.g., prednisone) is considered first-line therapy and the standard of care for patients diagnosed with PMR. If patients exhibit a response/sustained remission with corticosteroids, a dose reduction or taper may be implemented to reduce long term exposure steroids. Sarilumab (Kevzara) is only indicated for patients who have had an inadequate response to corticosteroids or who cannot tolerate corticosteroid taper. Every patient within the SAPHYR trial were required to start prednisone and undergo a taper before starting sarilumab or placebo. The efficacy and safety of sarilumab in the first-line setting prior to corticosteroid use have not been established at this time.

## References

- 1. Sarilumab (Kevzara) [Prescribing Information]. Bridgewater, NJ; Sanofi-Aventis. May 2017.
- Dasgupta B, Unizony S, Warrington KJ, et al LB0006 Sarilumab in patients with relapsing polymyalgia rheumatica. A
  phase 3, multicenter, randomized, double blind, placebo controlled trial (SAPHYR) Annals of the Rheumatic
  Diseases 2022;81:210-211.
- 3. Evaluation of the Efficacy and Safety of Sarilumab in Patients With Polymyalgia Rheumatica. Results posted. Available at: <a href="https://clinicaltrials.gov/ct2/show/NCT03600818">https://clinicaltrials.gov/ct2/show/NCT03600818</a>
- 4. Dejaco C, Singh YP, Perel P, et al 2015 Recommendations for the management of polymyalgia rheumatica: a European League Against Rheumatism/American College of Rheumatology collaborative initiative *Annals of the Rheumatic Diseases* 2015;74:1799-1807.
- Manzo C. Messages from the history of polymyalgia rheumatica. Reumatologia. 2021;59(6):425-426. doi:10.5114/reum.2021.110221Lee JH, Choi ST, Kim JS, et al. Clinical characteristics and prognostic factors for relapse in patients with polymyalgia rheumatica (PMR). Rheumatol Int. 2013;33(6):1475-1480. doi:10.1007/s00296-012-2580-4
- 6. Hernández-Rodríguez J, Cid MC, López-Soto A, Espigol-Frigolé G, Bosch X. Treatment of polymyalgia rheumatica: a systematic review. *Arch Intern Med.* 2009;169(20):1839-1850. doi:10.1001/archinternmed.2009.352
- 7. Floris, A., Piga, M., Chessa, E., Congia, M., Erre, G. L., Angioni, M. M., Mathieu, A., & Cauli, A. (2022). Long-term glucocorticoid treatment and high relapse rate remain unresolved issues in the real-life management of polymyalgia rheumatica: a systematic literature review and meta-analysis. Clinical rheumatology, 41(1), 19–31. https://doi.org/10.1007/s10067-021-05819-z
- 8. Dejaco C, Singh YP, Perel P, Hutchings A, Camellino D, Mackie S, Matteson EL, Dasgupta B. Current evidence for therapeutic interventions and prognostic factors in polymyalgia rheumatica: a systematic literature review informing the 2015 European League Against Rheumatism/American College of Rheumatology recommendations for the

- management of polymyalgia rheumatica. Ann Rheum Dis. 2015 Oct;74(10):1808-17. doi:10.1136/annrheumdis-2015-207578. PMID: 26359489
- 9. Dasgupta B, Cimmino MA, Maradit-Kremers H, et al. 2012 provisional classification criteria for polymyalgia rheumatica: a European League Against Rheumatism/American College of Rheumatology collaborative initiative. *Ann Rheum Dis*. 2012;71(4):484-492. doi:10.1136/annrheumdis-2011-200329
- 10. Herndon TM, Ausin C, Brahme NN, et al. Safety outcomes when switching between biosimilars and reference biologics: A systematic review and meta-analysis. PLOS ONE. 2023; 18 (10): 1-15.
- 11. Liu Y, Skup M, Yang M, et al. Discontinuatino and switchback after non-medical switching from originator Tumor Necrosis Factor Alpha (TNF) Inhibitors to Biosimiars: A meta-analysis of real-world studies from 2012 to 2018. Adv Ther. 2022; 39: 3711 3734.
- 12. Lauret A, Molto A, Abitbol V, et al. Effects of successive switches to different biosimilars infliximab on immunogenicity in chronic inflammatory diseases in daily clinical practice. Seminars in Arthritis and Rheumatism. 2020; 50: 1449-1456.
- 13. Ascef BO, Almeida MO, Medeiros-Riberio AC, et al. Impact of switching between reference biologics and biosimilars of tumor necrosis factor inhibitors for rheumatoid arthritis: a systematic review and network meta-analysis. Scientific Reports. 2023; 13: 13699.

## **Investigational or Not Medically Necessary Uses**

- I. Cutaneous Sarcoidosis
  - A. Apremilast and adalimumab have both been analyzed in this disease state. Efficacy data is limited to case reports and small studies at this time. One small RCT of adalimumab (n = 16) demonstrated a decrease in target lesion area compared to placebo. Similarly, a small observational study in 15 patients receiving apremilast demonstrated a reduction in induration at week 12 compared to baseline. Only one investigator performed the lesion assessment in this study, and similar to adalimumab, further larger scale, randomized studies are needed to fully establish efficacy of these agents.
- II. Deficiency of IL-1 Receptor Antagonist (DIRA)
  - A. Although anakinra (Kineret) is FDA approved for the treatment of deficiency of interleukin-1 receptor antagonist (DIRA), the safety and efficacy data that led to FDA approval is considered to be of low quality. This approval is based on safety data from a National Institute of Allergy and Infectious Diseases (NIAID) study of nine patients with IL1RN mutations (17-I-0016). This study was neither designed nor powered to evaluate the efficacy of anakinra (Kineret) for the treatment of deficiency of interleukin-1 receptor antagonist (DIRA). This study was part of a larger ongoing NIAID sponsored study on patients NOMID/CAPS, DIRA, CANDLE, SAVI, NLRC4-MAS, Still's Disease, and with other yet undifferentiated autoinflammatory diseases. This study is designed to identify the disease pathogenesis, including clinical, immunological, genetic and endocrinological characteristics of the disease. Currently, this indication is considered experimental and investigational due to the ongoing study and limited efficacy data for this indication.
  - B. DIRA is a recently described recessively inherited autoinflammatory disease linked to activation of the IL-1 pathway. DIRA is to not be confused with DITRA (deficiency of interleukin-36 receptor antagonist) which usually results to generalized pustular psoriasis. Children with DIRA usually present with the following within the first weeks of life: symptoms of systemic inflammation (such as elevation of acute phase reactants and low-grade fever), pustular rashes, joint swelling, oral mucosal lesions and severe bone pain when being picked up. Currently, there are no other FDA approved agents approved for the treatment of DIRA. Patients who were evaluated in the NIAID sponsored study were previously treated with antibiotics, NSAIDs, corticosteroids, IVIG, and DMARDs (e.g. methotrexate, azathioprine, etc).
- III. Graft Versus Host Disease (GVHD)



- A. A number of observational trials have examined etanercept in acute GVHD. Treatment regimens vary significantly between these observational studies. Data from a pilot and phase II trial pooled against observational data of standard of care patients receiving standard of care with steroids observed a higher complete response rate in those treated with etanercept. The results are significantly limited, however, by the observational, nonrandomized nature and thus prospective, randomized trials are needed to fully establish possible benefit in GVHD. The use of tocilizumab has also been studied in a small population (n = 8) with refractory GVHD. While response was observed in four of the six tocilizumab treated patients, the limited sample size is insufficient to confirm efficacy at this time.
- B. The safety and efficacy of the self-administered formulation of abatacept (Orencia) has not been evaluated. The intravenous form of abatacept (Orencia) is FDA-approved for the prevention or prophylaxis of acute graft vs. host disease (aGVHD). The FDA-approval of intravenous abatacept (Orencia) in aGVHD was based on two studies; a double-blind, placebo-controlled trial that showed survival benefit over placebo when used in combination with other immunosuppressive drugs; and a registry-based evaluation that compared patients that received abatacept (Orencia) in addition to conventional immunosuppressant therapy vs. conventional immunosuppressive therapy alone. The study observed to abatacept (Orencia) to have a survival benefit when used with conventional immunosuppressive treatments. The FDA-approved dose is 10 mg/kg IV over 60 minutes the day prior to stem cell transplantation, as well as days 5, 14, 28 days after transplantation, which conveniently overlaps with the expected inpatient stay following stem cell transplantation. Accurate dosing may only be achieved with the intravenous formulation. In addition to having unknown safety and efficacy, the self-administered formulation would have a greater injection burden, greater medication waste, and greater cost compared to the intravenous formulation. No other biologic therapies have been evaluated for this condition.

## IV. Grave's Ophthalmopathy

A. A small, phase III RCT (n = 32) analyzed tocilizumab use compared to placebo in this disease state. A statistically significant reduction was observed in the clinical activity score from baseline by week 16, but given the small sample size, the American Academy of Ophthalmology has recommended that larger studies be completed to fully establish safety and efficacy for this indication.

## V. Guttate Psoriasis

A. In this form of psoriasis, case reports suggest that the use of TNF inhibitors may induce flares when used. Typical treatment involves phototherapy and topical corticosteroids/vitamin D analogs, with tonsillectomy or antibiotics used for more refractory disease. There is no established efficacy data for the use of biologics or targeted DMARDs in this setting at this time.

## VI. Interstitial Cystitis

- A. TNF inhibitors such as adalimumab and certolizumab pegol have been studied in small, phase III RCTs. In the study of certolizumab pegol, no difference was observed in interstitial cystitis compared to placebo at week 2. Secondary outcomes indicate benefit may occur in this population by week 10-18 of therapy. A similar study was completed with adalimumab, with no statistical difference observed in the primary outcome at week 12 compared to placebo. Further studies are needed to analyze efficacy in this population.
- VII. Lupus Nephritis and Systemic Lupus Erythematosus (SLE)



A. Abatacept was analyzed in a large phase III RCT (n =695) in patients with lupus nephritis and in combination with mycophenolate and steroids. No difference was observed in the primary outcome of complete renal response at one year compared to placebo. Studies utilizing ustekinumab are currently recruiting in patients with SLE.

## VIII. Osteoarthritis

A. Infliximab and adalimumab have been examined for use in patients with erosive, hand osteoarthritis. Mixed results have been seen so far. Open-label, observational studies of infliximab have shown potential benefit, while studies with adalimumab have been inconclusive. For instance, in a RCT of 60 patients, the difference in proportion of active disease in the adalimumab versus placebo group was not statistically significant. Further studies are needed to establish safety and efficacy.

## IX. Palmoplantaris **Pustulosis**/Pustulosis palmaris et plantaris

- A. It is not uncommon for forms of <u>pustulosis</u> to coexist with plaque psoriasis/psoriasis vulgaris; however, in absence of a covered indication and when associated criteria are met, use of non-biologic and biologic therapies in the setting of pustulosis is considered experimental and investigational.
- B. A small placebo-controlled (n =15) of etanercept in palmoplantaris pustolosis supported potential efficacy of TNF inhibitors. Observations have also occurred demonstrating worsening of this disease with use of TNF inhibitors. Other biologics, such as the use of IL-12/IL-23 inhibitor ustekinumab, did not demonstrate benefit in palmoplantaris pustolosis. A phase II study has analyzed guselkumab, and case reports of IL-1 inhibitors such as anakinra have been reported, though further study is needed to confirm the use of biologics in this population.

## X. Polymyositis and Dermatomyositis

A. One phase III trial is currently recruiting to analyze abatacept in patients with polymyositis and dermatomyositis. Anakinra has also been examined in a single group study (n = 15). Decrease in certain inflammatory markers was observed, however, the clinical and patient-centered outcomes of anakinra use in this population requires further analysis. Another single-group, non-randomized trial (n = 13) looked at infliximab use in this population. None of the included patients had improvement in muscle strength by manual, and only two patients saw any improvement in disease activity scores.

## XI. Pulmonary Sarcoidosis

A. The TNF inhibitors infliximab, adalimumab, and etanercept have been studied to some extent in pulmonary sarcoidosis. A phase II study (n = 138) saw a statistically significant increase in functional vital capacity at week 24 compared to placebo, however, the effect size was small with a mean increase of just 2.5% from baseline. A small, open-label phase II study with etanercept was terminated early due to an excessive number of treatment failures. Case reports of adalimumab exist, and one study which examined 18 patients who switched after infliximab use saw improvement in just over one-third of patients, however, further prospective, randomized trials would be needed to fully establish safety and efficacy.

## XII. Pyoderma gangrenosum

A. Case reports of the use of TNF inhibitors are available in this patient population. Most reports have involved patients with another indication for a TNF inhibitor, such as IBD or RA. A Phase III trial for this disease state is currently recruiting in Japan.

## XIII. Sciatica

A. One small RCT has examined adalimumab in patients with acute/severe radicular leg pain and imagine-confirmed lumber disc herniation. Of the 61 patients, a statistically

significant, though small effect, was seen at week 6 compared to placebo. At the 6 month follow up, the statistically significant difference was lost. While a difference in surgical discectomies was also seen,

## XIV. Systemic sclerosis (scleroderma)

A. A phase III RCT (n =212) comparing tocilizumab to placebo in patients with systemic sclerosis did not observe a statistically significant difference in change from baseline to week 48 in the primary outcome in the Modified Rodnan Skin Score (mRSS).

## XV. Sjogren's Syndrome

A. Studies with TNF inhibitors etanercept and infliximab have not demonstrated benefit in Sjogren's syndrome. A RCT (n = 103) found no difference in disease activity between infliximab and placebo by week 22. Likewise, a smaller RCT (n = 28) found no statistical difference with etanercept versus placebo at 12 weeks after treatment initiation. Small, open-label studies have also been done with abatacept, though sample size has been small, and data has been mixed, with one trial demonstrating improvement in salivary gland biopsy and extraglandular manifestations, and one showing no change in tear flow or improvement in other symptoms.

## XVI. Wegener's Granulomatosis

A. One phase III RCT (n = 181) exists for the use of etanercept in patients with Wegener's Granulomatosis. Compared to standard of care (steroids plus cyclophosphamide or methotrexate), patient on etanercept demonstrated an initial sustained remission for at least six months that was not statistically different from standard of care. Likewise, a large proportion of patients lost response over the 27 months mean follow up period. An openlabel study with infliximab (n = 16) has also been completed, with similar response rates to that described above in the etanercept study.

## XVII. Secukinumab in Rheumatoid Arthritis

A. Three phase III studies (NURTURE-1, REASSURE, REASSURE-2) evaluated the use of secukinumab in patients with rheumatoid arthritis. Novartis is not planning to pursue approval for secukinumab as the trials were terminated due to lack of comparative efficacy. Given the availability of other FDA approved options in this setting with established safety profiles and signals of efficacy, there is insufficient data to allow a standard path to coverage for Cosentyx in rheumatoid arthritis.

## XVIII. Infliximab-dyyb (Infliximab)

A. Infliximab-dyyb (Zymfentra) is considered not medically necessary when used for all indications, including but not limited to maintenance of remission in ulcerative colitis and Crohn's disease. Intravenous (IV) infliximab formulation is clinically comparable in efficacy and safety to the SC formulation and is the preferred product which can be accessed via the medical benefit. Preference for SC formulation over IV does not establish medical necessity for use.

## References

- 1. Melikoglu M, Fresko I, Mat C, et al. Short-term trial of etanercept in Behçet's disease: a double blind, placebo controlled study. *J Rheumatol.* 2005;32(1):98-105.
- 2. Vallet H, Riviere S, Sanna A, et al. Efficacy of anti-TNF alpha in severe and/or refractory Behçet's disease: Multicenter study of 124 patients. *J Autoimmun*. 2015;62:67-74.
- 3. Pariser RJ, Paul J, Hirano S, Torosky C, Smith M. A double-blind, randomized, placebo-controlled trial of adalimumab in the treatment of cutaneous sarcoidosis. *J Am Acad Dermatol.* 2013;68(5):765-773.
- 4. Baughman RP, Judson MA, Ingledue R, Craft NL, Lower EE. Efficacy and safety of apremilast in chronic cutaneous sarcoidosis. *Arch Dermatol.* 2012;148(2):262-264.



- 5. Levine JE, Paczesny S, Mineishi S, et al. Etanercept plus methylprednisolone as initial therapy for acute graft-versus-host disease. *Blood.* 2008;111(4):2470-2475.
- 6. Drobyski WR, Pasquini M, Kovatovic K, et al. Tocilizumab for the treatment of steroid refractory graft-versus-host disease. Biol Blood Marrow Transplant. 2011;17(12):1862-1868.
- Allen RC. Tocilizumab shows promise in refractory Graves orbitopathy. American Academy of Ophthalmology website. https://www.aao.org/editors-choice/tocilizumab-shows-promise-in-refractory-graves-orb. Published December 4, 2018. Accessed June 21, 2019.
- 8. Guerra I, Algaba A, Pérez-calle JL, et al. Induction of psoriasis with anti-TNF agents in patients with inflammatory bowel disease: a report of 21 cases. *J Crohns Colitis*. 2012;6(5):518-523.
- 9. Bosch PC. A Randomized, Double-blind, Placebo-controlled Trial of Certolizumab Pegol in Women with Refractory Interstitial Cystitis/Bladder Pain Syndrome. *Eur Urol.* 2018;74(5):623-630.
- 10. Bosch PC. A randomized, double-blind, placebo controlled trial of adalimumab for interstitial cystitis/bladder pain syndrome. *J Urol*. 2014;191(1):77-82
- 11. Bristol-Myers Squibb. Efficacy and safety study of abatacept to treat lupus nephritis. Available from: https://clinicaltrials.gov/ct2/show/results/NCT01714817?term=abatacept&cond=Lupus+Nephritis&rank=1. NLM Identifier: NCT01714817. Accessed June 21, 2019.
- 12. Güler-yüksel M, Allaart CF, Watt I, et al. Treatment with TNF-α inhibitor infliximab might reduce hand osteoarthritis in patients with rheumatoid arthritis. *Osteoarthr Cartil*. 2010;18(10):1256-1262.
- 13. Verbruggen G, Wittoek R, Vander cruyssen B, Elewaut D. Tumour necrosis factor blockade for the treatment of erosive osteoarthritis of the interphalangeal finger joints: a double blind, randomised trial on structure modification. *Ann Rheum Dis.* 2012;71(6):891-898.
- 14. Bissonnette R, Poulin Y, Bolduc C, et al. Etanercept in the treatment of palmoplantar pustulosis. *J Drugs Dermatol.* 2008;7(10):940-946.
- 15. Bissonnette R, Nigen S, Langley RG, et al. Increased expression of IL-17A and limited involvement of IL-23 in patients with palmo-plantar (PP) pustular psoriasis or PP pustulosis; results from a randomised controlled trial. *J Eur Acad Dermatol Venereol.* 2014;28(10):1298-1305.
- 16. Kreiner F, Galbo H. Effect of etanercept in polymyalgia rheumatica: a randomized controlled trial. *Arthritis Res Ther*. 2010;12(5):R176.
- 17. Salvarani C, Macchioni P, Manzini C, et al. Infliximab plus prednisone or placebo plus prednisone for the initial treatment of polymyalgia rheumatica: a randomized trial. *Ann Intern Med.* 2007;146(9):631-639.
- 18. Zong M, Dorph C, Dastmalchi M, et al. Anakinra treatment in patients with refractory inflammatory myopathies and possible predictive response biomarkers: a mechanistic study with 12 months follow-up. *Ann Rheum Dis.* 2014;73(5):913-920.
- 19. Dastmalchi M, Grundtman C, Alexanderson H, et al. A high incidence of disease flares in an open pilot study of infliximab in patients with refractory inflammatory myopathies. *Ann Rheum Dis.* 2008;67(12):1670-1677.
- 20. Baughman RP, Drent M, Kavuru M, et al. Infliximab therapy in patients with chronic sarcoidosis and pulmonary involvement. *Am J Respir Crit Care Med.* 2006;174(7):795-802.
- 21. Crommelin HA, Van der burg LM, Vorselaars AD, et al. Efficacy of adalimumab in sarcoidosis patients who developed intolerance to infliximab. *Respir Med.* 2016;115:72-77.
- 22. Reddick CL, Singh MN, Chalmers RJ. Successful treatment of superficial pyoderma gangrenosum associated with hidradenitis suppurativa with adalimumab. *Dermatol Online J.* 2010;16(8):15.
- 23. Cariñanos I, Acosta MB, Domènech E. Adalimumab for pyoderma gangrenosum associated with inflammatory bowel disease. *Inflamm Bowel Dis.* 2011;17(12):E153-154.
- 24. Genevay S, Viatte S, Finckh A, Zufferey P, Balagué F, Gabay C. Adalimumab in severe and acute sciatica: a multicenter, randomized, double-blind, placebo-controlled trial. *Arthritis Rheum.* 2010;62(8):2339-2346.
- 25. Hoffman-La Roche. A study of efficacy and safety of tocilizumab in participants with systemic sclerosis (SSc) (focuSSced). Available from: https://clinicaltrials.gov/ct2/show/results/NCT02453256?term=tocilizumab&phase=2&rank=14. NLM Identifier: NCT02453256. Accessed June 21, 2019.
- 26. Mariette X, Ravaud P, Steinfeld S, et al. Inefficacy of infliximab in primary Sjögren's syndrome: results of the randomized, controlled Trial of Remicade in Primary Sjögren's Syndrome (TRIPSS). *Arthritis Rheum*. 2004;50(4):1270-1276.
- 27. Sankar V, Brennan MT, Kok MR, et al. Etanercept in Sjögren's syndrome: a twelve-week randomized, double-blind, placebo-controlled pilot clinical trial. *Arthritis Rheum*. 2004;50(7):2240-2245.
- 28. Adler S, Körner M, Förger F, Huscher D, Caversaccio MD, Villiger PM. Evaluation of histologic, serologic, and clinical changes in response to abatacept treatment of primary Sjögren's syndrome: a pilot study. *Arthritis Care Res (Hoboken)*. 2013;65(11):1862-1888.
- 29. Meiners PM, Vissink A, Kroese FG, et al. Abatacept treatment reduces disease activity in early primary Sjögren's syndrome (open-label proof of concept ASAP study). *Ann Rheum Dis.* 2014;73(7):1393-1396.
- 30. Etanercept plus standard therapy for Wegener's granulomatosis. N Engl J Med. 2005;352(4):351-361.

- 31. Booth A, Harper L, Hammad T, et al. Prospective study of TNFalpha blockade with infliximab in anti-neutrophil cytoplasmic antibody-associated systemic vasculitis. *J Am Soc Nephrol.* 2004;15(3):717-721.
- 32. Cetin P., Sari I., Sozeri B., et al. Efficacy of Interlukin-1 targeting Treatments in Patients with Familial Mediterranean Fever. Inflammation 2015, 368:1;27-31.
- 33. Ozen S., Demirkaya E., Erer B., et al. EULAR recommendation for the Management of Familial Mediterranean Fever. Annuals of Rheumatic Disease 2016:0; 1-8.
- 34. Nikiphorou E., Neocleous V., Phylactou L., et al. Successful use of tocilizumab in two cases of severe autoinflammatory disease with single copy of the Mediterranean Fever gene. Rheumatology 2017;56:9:1627-1628.
- 35. Fujikawa K., Migita K., Tsukada T., et al. Interleukin-6 targeting therapy in familial Mediterranean Fever. Clinical and experimental rheumatology 2013:31;150-151.
- 36. Akgul O., Kilic E., Kilic G., et al. Efficacy and safety of biologic treatments in Familial Mediterranean Fever. The American Journal of Medical Sciences 2013:346; 137-141.
- 37. Tumor Necrosis Factor Receptor-Associated Periodic Syndrome. National Organization for Rare Disorders. Updated 2019. Accessed January 25, 2021. https://rarediseases.org/rare-diseases/tumor-necrosis-factor-receptor-associated-periodic-syndrome/
- 38. Aksentijevich I, Master SL, Ferguson PJ, et al. An Autoinflammatory Disease with Deficiency of the Interleukin-1–Receptor Antagonist. N Engl J Med. 2009;360(23):2427-2437.
- 39. Jesus AA, Goldbach-Mansky R. IL-1 Blockade in Autoinflammatory Syndromes. Annu. Rev. Med. 2014. 65:223-244.
- 40. Blanco FJ, Möricke R, Dokoupilova E, et al. Secukinumab in active rheumatoid arthritis: a phase iii randomized, double-blind, active comparator- and placebo-controlled study. Arthritis Rheumatol. 2017;69(6):1144-1153.
- 41. Tahir H, Deodhar A, Genovese M, et al. Secukinumab in active rheumatoid arthritis after anti-tnfα therapy: a randomized, double-blind placebo-controlled phase 3 study. Rheumatol Ther. 2017;4(2):475-488.
- 42. Dokoupilová E, Aelion J, Takeuchi T, et al. Secukinumab after anti-tumour necrosis factor-α therapy: a phase III study in active rheumatoid arthritis. Scand J Rheumatol. 2018;47(4):276-281.
- 43. Huang Y, Fan Y, Liu Y, Xie W, Zhang Z. Efficacy and safety of secukinumab in active rheumatoid arthritis with an inadequate response to tumor necrosis factor inhibitors: a meta-analysis of phase III randomized controlled trials. Clin Rheumatol. 2019;38(10):2765-2776.
- 44. Orencia [Prescribing Information]. Bristol Myers Squibb. Princeton, NJ. December, 2021.
- 45. Abatacept combined with a calcineurin inhibitor and methotrexate for graft versus host disease prophylaxis: a randomized controlled trial. Results posted. Available at: <a href="https://clinicaltrials.gov/ct2/show/NCT01743131">https://clinicaltrials.gov/ct2/show/NCT01743131</a>.
- 46. UpToDate, Inc. Psoriasis: Epidemiology, clinical manifestations, and diagnosis. UpToDate [database online]. Waltham, MA. Last updated December 30, 2019. Available at: http://www.uptodate.com/home/index.html.

### **Related Policies**

Policies listed below may be related to the current policy. Related policies are identified based on similar indications, similar mechanisms of action, and/or if a drug in this policy is also referenced in the related policy.

Policy	Disease State		
	Rheumatoid Arthritis		
	Polyarticular Juvenile Idiopathic Arthritis (PJIA)		
	Psoriatic Arthritis		
Customic laws Associated Kinnes (LAK) labibitans	Plaque Psoriasis		
Systemic Janus Associated Kinase (JAK) Inhibitors	Ankylosing Spondylitis		
in Chronic Inflammatory Disease Policy	Non-radiographic axial spondyloarthritis (nr-axSpA)		
	Crohn's Diease		
	Ulcerative Colitis		
	Atopic Dermatitis		
Multiple Sclerosis Policy	Multiple Sclerosis		
nintedanib (Ofev); prifenidone (Esbriet)	Systemic sclerosis-associated interstitial lung disease (SSc-ILD)		
tapinarof (Vtama)	Plaque Psoriasis		
spesolimab SC (Spevigo)	Generalized pustular psoriasis (GPP)		

## Policy Implementation/Update

Action and Summary of Changes	Date
Live 07/01/2025: Stelara moved to non-preferred. Addition of select ustekinumab biosimilars (Selarsdi,	06/2025
Steqeyma, and Yesintek) to preferred. Moved tocilizumab-aazg (Tyenne) to first line for all applicable	00/2025



Updated indication table format	indications. Moved cortalizumah (Cimzia) to access nosition, stenning through two professed products	T
Updated indication table format Broke out non preferred biosimilars to improve clarity on the requirement to trial two preferred biosimilars. Added the following language, "biosimilar which caused patient unable to perform activities of daily living OR documentation of disease progression indicative of ineffectiveness" within multisource brand section. Addition of mirikizumab (Omvoh) in Crohn's Disease Removed age limits requirements. Addition of bimekizumab (Bimzelx) for the treatment of Hidradenitis Suppurativa and Psoriatic Arthritis. Addition of ustekinumab biosimilars (Steqeyma, Yesintek, Pyzchiva). Live 40/10/25. Addition of guselkumab (Temsyl) for Crohn's Disease Addition of ustekinumab biosimilar (Wetalana)  Use 11/2025. Tyenne preferred over Actemra and moved to access position behind one preferred product. Removed specialist requirement in mild to moderate plaque psoriasis. Addition of certolizumab (Cimzia) to polyarticular juvenile idiopathic arthritis (pilA). Addition of guselkumab (Tremtya) to ulcerative colitis (UC) for adults. Addition of pimekizumab (Bimzelx) to Ankylosing Spondyliats (AS) and Non-radiographic Axial Spondyloarthritis (ranas/SpA) criteria. Change to AS and na-ras/SpA criteria to remove requirements for disease manifestation as axial or peripheral arthritis, change to definition of high disease activity, change to supportive evidence sections. Updated related policies.  Removed specialist requirement in mild to moderate plaque psoriasis. Addition of riankizumab (Evaras) to polyarticular juvenile idiopathic arthritis (pilA). Removed weight requirement for Taltz in pediatric plaque psoriasis. Addition of riankizumab (Syraz) to ulcerative colitis policy requirements.  Addition of riankizumab (Syraz) to ulcerative colitis policy requirements.  Addition of riankizumab (Syraz) to ulcerative colitis policy requirements.  Addition of riankizumab (Syraz) to ulcerative colitis policy requirements.  Addition of riankizumab (Syraz) to ulcerative colitis and teast one corticosteroid or immu	indications. Moved certolizumab (Cimzia) to access position, stepping through two preferred products.  Revised criteria for diagnosis of GCA	
Broke out non preferred biosimilars to improve clarity on the requirement to trial two preferred biosimilars. Added the following language, " biosimilar which caused patient unable to perform activities of daily living OR documentation of disease progression indicative of ineffectiveness" within multisource brand section.  Addition of miniziumab (Omvoh) in Crohn's Disease Removed age limits requirements. Addition of bimekizumab (Bimzelx) for the treatment of Hidradenitis Suppurativa and Psorialtic Arthritis. Addition of usekinumab biosimilars (Stegeyma, Yesintek, Pyzchiva). Live 04/01/25: Addition of guselkumab (Tremfya) for Crohn's Disease Addition of Jestickumab biosimilar (Wezlana)		05/2025
Removed age limits requirements. Addition of bimekizumab (Bimzek), for the treatment of Hidradenitis Suppurativa and Psoriatic Arthritis. Addition of ustekinumab biosimilars (Steqeyma, Yesintek, Pyzchiva).  102/2025  112/2024  112/2025  112/2025  112/2025  112/2025  112/2026  112/2026  112/2027  112/2027  112/2028  112/2028  112/2029	broke out non preferred biosimilars to improve clarity on the requirement to trial two preferred biosimilars. Added the following language, "biosimilar which caused patient unable to perform activities of daily living OR documentation of disease progression indicative of ineffectiveness" within multisource brand section.	
Live 04/01/25: Addition of guselkumab biosimilar (Wezlana)  01/2025 Live 17/1/2025: Tyenne preferred over Actemra and moved to access position behind one preferred product.  Removed specialist requirement in mild to moderate plaque psoriasis. Addition of certolizumab (Cimzia) to polyarticular juvenile idiopathic arthritis (p1A). Addition of guselkumab (Tremfya) to ulcerative colitis (UC) for adults. Addition of bimekizumab (Bimzelx) to Ankylosing Spondylitis (AS) and Non-radiographic Axial Spondylorathritis (nr-axSpA) criteria. Change to AS and nr-axSpA criteria to remove requirements for disease manifestation as axial or peripheral arthritis, change to definition of high disease activity, change to supportive evidence sections. Updated related policies.  Removed specialist requirement in mild to moderate plaque psoriasis.  Removed specialist requirement in mild to moderate plaque psoriasis.  Removed specialist requirement in mild to moderate plaque psoriasis.  Addition of sarilumab (Revzara) to polyarticular juvenile idiopathic arthritis (p1A). Removed weight requirement for Taltz in pediatric plaque psoriasis. Addition of medical necessity criteria to Entityio SC after trial of two preferred agents in Crohn's disease and ulcerative colitis.  Addition of vanakizumab (Sikryiz) to ulcerative colitis poly requirements.  08/2024  Addition of vedolizumab SC (Entyvio) to Crohn's disease policy requirements. Otezla age expansion in the setting of moderate to severe plaque psoriasis.  Addition of bimekizumab (Bimzelx) into policy.  10x004/10x024: addition of select biosimilars (Hadlima and adalimumab-adaz) as preferred products, removal of brand Humira as a preferred product.  Change to ulcerative colitis criteria to require trial of at least one corticosteroid or immunomodulator; change to Crohn's disease eriteria to require trial of at least one corticosteroid or immunomodulator; and change to define high-risk Crohn's disease and remove severe Chron's disease.  Added added mirkizumab (Dromoh) probley for ulcerative	Removed age limits requirements. Addition of bimekizumab (Bimzelx) for the treatment of Hidradenitis Suppurativa and Psoriatic Arthritis. Addition of ustekinumab biosimilars (Stegeyma, Yesintek, Pyzchiva).	02/2025
Live 11/1/2025: Tyenne preferred over Actemra and moved to access position behind one preferred product.  Removed specialist requirement in mild to moderate plaque psoriasis. Addition of certolizumab (Cimzia) to polyarticular juvenile idiopathic arthritis (pIIA). Addition of guselkumab (Tremfya) to ulcerative colitis (UC) for adults. Addition of bimekizumab (Bimzek) to Ankylosing Spondylitis (AS) and Non-radiographic Axial Spondyloarthritis (nr-axSpA) criteria. Change to AS and nr-axSpA criteria to remove requirements for disease manifestation as axial or peripheral arthritis, change to definition of high disease activity, change to supportive evidence sections. Updated related policies.  Removed specialist requirement in mild to moderate plaque psoriasis.  Removed specialist requirement in mild to moderate plaque psoriasis.  Removed specialist requirement in mild to moderate plaque psoriasis.  Removed specialist requirement in mild to moderate plaque psoriasis.  Removed specialist requirement in mild to moderate plaque psoriasis.  Removed specialist requirement in mild to moderate plaque psoriasis.  Removed specialist requirement in mild to moderate plaque psoriasis.  Removed specialist requirement in mild to moderate plaque psoriasis.  Addition of rankizumab (Skryizi) to ulcerative colitits policy requirements.  O8/2024  Addition of vedolizumab SC (Entyvio) to Crohn's disease policy requirements. Otezla age expansion in the setting of moderate to severe plaque psoriasis.  Addition of tocilizumab Exage (Tyenne) into policy.  Use 04/01/2024: addition of select biosmiliars (Hadima and adalimumab-adaz) as preferred products, removal of brand Humira as a preferred product.  Change to ulcerative colitis criteria to require trial of at least one corticosteroid or immunomodulator; change to define high-risk Crohn's disease and remove severe Chron's disease  Added age depansions for abatacept (Orencia) and etanercepte (Tenzhe) in psoriatic arthritis.  Added age to define high-risk Crohn's Disease criteria. Updated Sup	Live 04/01/25: Addition of guselkumab (Tremfya) for Crohn's Disease	
product.  Removed specialist requirement in mild to moderate plaque psoriasis. Addition of certolizumab (Cimzia) to polyarticular juvenile idiopathic arthritis (pIJA). Addition of guselkumab (Tremfya) to ulcerative colitis (UC) for adults. Addition of bimekizumab (Bimzek) to Ankylosing Spondylitis (AS) and Non-radiographic Axial Spondyloarthitis (nr-axSpA) criteria to remove requirements for disease manifestation as axial or peripheral arthritis, change to definition of high disease activity, change to supportive evidence sections. Updated related policies.  Removed specialist requirement in mild to moderate plaque psoriasis.  Addition of sarilumab (Kevzara) to polyarticular juvenile idiopathic arthritis (pIJA). Removed weight requirement for Taltz in pediatric plaque psoriasis. Addition of medical necessity criteria to Entyvio SC after trial of two preferred agents in Crohn's disease and ulcerative colitis.  Addition of redolizumab Sc (Entyvio) to Crohn's disease policy requirements.  Addition of soledizumab Sc (Entyvio) to Crohn's disease policy requirements.  Addition of tocilizumab-aazg (Tyenne) into policy  Addition of bimekizumab (Bimzek) into policy  Added age expansions for abatacept (Orencia) and etanercept (Enbrel) in psoriatic arthritis.  Added age expansions for abatacept (Orencia) and etanercept (Enbrel) in psoriatic arthritis.  Added vine high-risk fron's disease an	Addition of ustekinumab biosimilar (Wezlana)	01/2025
polyarticular juvenile idiopathic arthritis (pIIA). Addition of guselkumab (Tremfya) to ulcerative colitis (UC) for adults. Addition of bimekizumab (Bimzelx) to Ankylosing Spondylitis (AS) and Non-radiographic Axial Spondyloarthritis (n-raxSpA) criteria. Change to AS and n-raxSpA criteria to remove requirements for disease manifestation as axial or peripheral arthritis, change to definition of high disease activity, change to supportive evidence sections. Updated erlated policies.  Removed specialist requirement in mild to moderate plaque psoriasis.  Removed specialist requirement in mild to moderate plaque psoriasis.  Removed specialist requirement in mild to moderate plaque psoriasis.  Removed specialist requirement in mild to moderate plaque psoriasis.  Removed specialist requirement in mild to moderate plaque psoriasis.  Addition of Taltz in pediatric plaque psoriasis.  Addition of risankizumab (Skyriz) to ulcerative colitis policy requirements.  Addition of risankizumab (Skyriz) to ulcerative colitis policy requirements.  Addition of broekizumab (Bimzelx) into policy.  Addition of bimekizumab (Bimzelx) into policy.  Of/2024  Of/2024  Addition of bimekizumab (Bimzelx) into policy.  Of/2024  Of/2024	product.	12/2024
Removed specialist requirement in mild to moderate plaque psoriasis.  Addition of sarilumab (Kevzara) to polyarticular juvenile idiopathic arthritis (pJIA). Removed weight requirement for Taltz in pediatric plaque psoriasis. Addition of medical necessity criteria to Entyvio SC after trial of two preferred agents in Crohn's disease and ulcerative colitis.  Addition of risankizumab (Skyrizi) to ulcerative colitis policy requirements.  Addition of vedolizumab SC (Entyvio) to Crohn's disease policy requirements. Otezla age expansion in the setting of moderate to severe plaque psoriasis.  Addition of tocilizumab-aazg (Tyenne) into policy  Addition of bimekizumab (Bimzelx) into policy.  Live 04/01/2024: addition of select biosimilars (Hadlima and adalimumab-adaz) as preferred products, removal of brand Humira as a preferred product.  Change to ulcerative colitis criteria to require trial of at least one corticosteroid or immunomodulator; change to Crohn's disease criteria to require trial of at least one corticosteroid or immunomodulator and change to define high-risk Crohn's disease and remove severe Chron's disease.  Added age expansions for abatacept (Orencia) and etanercept (Enbrel) in psoriatic arthritis.  Added etrasimad (Velsipity) to ulcerative colitis policy. Added infisimab-dyby (Zymfentra) as not medically necessary sections.  Live 01/2024: Added guselkumab (Tremfya) as a preferred product.  11/2023  Added vedolizumab SC (Entyvio) to policy for ulcerative colitis as not medically necessary when used for all indications. Updated Investigational or Not Medically Necessary Uses section to include vedolizumab SC (Entyvio) to policy for ulcerative colitis as not medically necessary when used for all indications. Updated Investigational or Not Medically Necessary Uses section to include vedolizumab SC (Entyvio) to policy for ulcerative colitis indication. Updated supportive evidence section accordingly.  Added criteria for anakinra (Kineret) off-label use in TRAPS (tumor necrosis factor receptor-associated perio	polyarticular juvenile idiopathic arthritis (pJIA). Addition of guselkumab (Tremfya) to ulcerative colitis (UC) for adults. Addition of bimekizumab (Bimzelx) to Ankylosing Spondylitis (AS) and Non-radiographic Axial Spondyloarthritis (nr-axSpA) criteria. Change to AS and nr-axSpA criteria to remove requirements for disease manifestation as axial or peripheral arthritis, change to definition of high disease activity, change to	11/2024
Addition of sarilumab (Kevzara) to polyarticular juvenile idiopathic arthritis (pJIA). Removed weight requirement for Taltz in pediatric plaque psoriasis. Addition of medical necessity criteria to Entyvio SC after trial of two preferred agents in Crohn's disease and ulcerative colitis.  Addition of risankizumab (Skyrizi) to ulcerative colitis policy requirements.  Addition of risankizumab (Skyrizi) to ulcerative colitis policy requirements.  O8/2024  Addition of of risankizumab (Skyrizi) to ulcerative colitis policy requirements.  O8/2024  Addition of of tocilizumab-aazg (Tyenne) into policy  Addition of bimekizumab (Bimzelx) into policy.  O6/2024  Addition of bimekizumab (Bimzelx) into policy.  Live 04/01/2024: addition of select biosimilars (Hadlima and adalimumab-adaz) as preferred products, removal of brand Humira as a preferred product.  Change to ulcerative colitis criteria to require trial of at least one corticosteroid or immunomodulator; change to define high-risk Crohn's disease and remove severe Chron's disease  Added age expansions for abatacept (Orencia) and etanercept (Enbrel) in psoriatic arthritis.  Added etrasimod (Velsipity) to ulcerative colitis policy. Added infliximab-dyyb (Zymfentra) as not medically necessary to ulcerative colitis and Crohn's Disease criteria. Updated Supportive evidence section and not medically necessary to ulcerative colitis and Crohn's Disease criteria. Updated Supportive evidence section and not medically necessary under the develoizandab of the develoizanda of the develoizanda of the develoizandab of the develoizanda of the de		10/2024
Addition of risankizumab (Skyrizi) to ulcerative colitis policy requirements.  Od/2024 Addition of vedolizumab SC (Entyvio) to Crohn's disease policy requirements. Otezla age expansion in the setting of moderate to severe plaque psoriasis.  Od/2024 Addition of bimekizumab (Bimzelx) into policy.  Od/01/2024: addition of select biosimilars (Hadlima and adalimumab-adaz) as preferred products, removal of brand Humira as a preferred product.  Change to ulcerative colitis criteria to require trial of at least one corticosteroid or immunomodulator; change to Crohn's disease criteria to require trial of at least one corticosteroid or immunomodulator and change to Crohn's disease and remove severe Chron's disease  Added age expansions for abatacept (Orencia) and etanercept (Enbrel) in psoriatic arthritis.  Added age expansions for abatacept (Orencia) and etanercept (Enbrel) in psoriatic arthritis.  Added detrasimod (Velsipity) to ulcerative colitis policy. Added infliximab-dyyb (Zymfentra) as not medically necessary to ulcerative colitis and Crohn's Disease criteria. Updated Supportive evidence section and not medically necessary sections.  Live 01/2024: Added guselkumab (Tremfya) as a preferred product.  Added vedolizumab SC (Entyvio) to policy for ulcerative colitis as not medically necessary when used for all indications. Updated Investigational or Not Medically Necessary Uses section to include vedolizumab SC (Entyvio). Added mirikizumab (Omvoh) to policy for ulcerative colitis indication. Updated supportive evidence section accordingly.  Added criteria for anakinra (Kineret) off-label use in TRAPS (tumor necrosis factor receptor-associated periodic syndrome), FMF (Familial Mediterranean Fever) and HIDS/MKD (hyperimmunoglobulin D Syndrome/Mevalonate Kinase Deficiency). Removed FMF (Familial Mediterranean Fever) from the E/I section.  10/2023  Live 12/2023: Updated criteria for hidradenitis suppurativa to include new line indication for Cosentyx.  Updated supporting evidence and references.  Added polymyalgia rheumat	Addition of sarilumab (Kevzara) to polyarticular juvenile idiopathic arthritis (pJIA). Removed weight requirement for Taltz in pediatric plaque psoriasis. Addition of medical necessity criteria to Entyvio SC after	-
setting of moderate to severe plaque psoriasis.  Addition of tocilizumab-aazg (Tyenne) into policy.  Addition of bimekizumab (Bimzelx) into policy.  Live 04/01/2024: addition of select biosimilars (Hadlima and adalimumab-adaz) as preferred products, removal of brand Humira as a preferred product.  Change to ulcerative colitis criteria to require trial of at least one corticosteroid or immunomodulator; change to Uchra's disease criteria to require trial of at least one corticosteroid or immunomodulator and change to define high-risk Crohn's disease and remove severe Chron's disease  Added age expansions for abatacept (Orencia) and etanercept (Enbrel) in psoriatic arthritis.  Added etrasimod (Velsipity) to ulcerative colitis policy. Added infliximab-dyyb (Zymfentra) as not medically necessary to ulcerative colitis and Crohn's Disease criteria. Updated Supportive evidence section and not medically necessary sections.  Live 01/2024: Added guselkumab (Tremfya) as a preferred product.  Added vedolizumab SC (Entyvio) to policy for ulcerative colitis as not medically necessary when used for all indications. Updated Investigational or Not Medically Necessary Uses section to include vedolizumab SC (Entyvio). Added mirikizumab (Omvoh) to policy for ulcerative colitis indication. Updated supportive evidence section accordingly.  Added criteria for anakinra (Kineret) off-label use in TRAPS (tumor necrosis factor receptor-associated periodic syndrome), FMF (Familial Mediterranean Fever) and HIDS/MKD (hyperimmunoglobulin D syndrome/Mevalonate Kinase Deficiency). Removed FMF (Familial Mediterranean Fever) from the E/I section.  Addition of new adalimumab biosimilars into policy.  Live 12/2023: Updated criteria for hidradenitis suppurativa to include new line indication for Cosentyx.  Updated supporting evidence and references.  Added polymyalgia rheumatica indication for Sarilumab (Kevzara) with associated criteria and supporting evidence. Removed polymyalgia rheumatica from E/I section.  Live 06/2023: Added Rinvoq to Crohn's	Addition of risankizumab (Skyrizi) to ulcerative colitis policy requirements.	08/2024
Addition of bimekizumab (Bimzelx) into policy.  Live 04/01/2024: addition of select biosimilars (Hadlima and adalimumab-adaz) as preferred products, removal of brand Humira as a preferred product.  Change to ulcerative colitis criteria to require trial of at least one corticosteroid or immunomodulator; change to Crohn's disease criteria to require trial of at least one corticosteroid or immunomodulator and change to define high-risk Crohn's disease and remove severe Chron's disease  Added age expansions for abatacept (Orencia) and etanercept (Enbrel) in psoriatic arthritis.  Added etrasimod (Velsipity) to ulcerative colitis policy. Added infliximab-dyyb (Zymfentra) as not medically necessary to ulcerative colitis and Crohn's Disease criteria. Updated Supportive evidence section and not medically necessary sections.  Live 01/2024: Added guselkumab (Tremfya) as a preferred product.  Added vedolizumab SC (Entyvio) to policy for ulcerative colitis as not medically necessary when used for all indications. Updated Investigational or Not Medically Necessary Uses section to include vedolizumab SC (Entyvio). Added mirikizumab (Omvoh) to policy for ulcerative colitis indication. Updated supportive evidence section accordingly.  Added criteria for anakinra (Kineret) off-label use in TRAPS (tumor necrosis factor receptor-associated periodic syndrome), FMF (Familial Mediterranean Fever) and HIDS/MKD (hyperimmunoglobulin D Syndrome/Mevalonate Kinase Deficiency). Removed FMF (Familial Mediterranean Fever) from the E/I section.  Addition of new adalimumab biosimilars into policy.  10/2023  Live 12/2023: Updated criteria for hidradenitis suppurativa to include new line indication for Cosentyx.  Updated supporting evidence and references.  Added polymyalgia rheumatica indication for Sarilumab (Kevzara) with associated criteria and supporting evidence. Removed polymyalgia rheumatica from E/I section.  Live 06/2023: Added Rinvoq to Crohn's Disease, updated supportive evidence section for Crohn's Disease, updated references for Cro	Addition of vedolizumab SC (Entyvio) to Crohn's disease policy requirements. Otezla age expansion in the setting of moderate to severe plaque psoriasis.	07/2024
Live 04/01/2024: addition of select biosimilars (Hadlima and adalimumab-adaz) as preferred products, removal of brand Humira as a preferred product.  Change to ulcerative colitis criteria to require trial of at least one corticosteroid or immunomodulator; change to Orohn's disease criteria to require trial of at least one corticosteroid or immunomodulator and change to define high-risk Crohn's disease and remove severe Chron's disease  Added age expansions for abatacept (Orencia) and etanercept (Enbrel) in psoriatic arthritis.  Added etrasimod (Velsipity) to ulcerative colitis policy. Added infliximab-dyyb (Zymfentra) as not medically necessary to ulcerative colitis and Crohn's Disease criteria. Updated Supportive evidence section and not medically necessary sections.  Live 01/2024: Added guselkumab (Tremfya) as a preferred product.  Added vedolizumab SC (Entyvio) to policy for ulcerative colitis as not medically necessary when used for all indications. Updated Investigational or Not Medically Necessary Uses section to include vedolizumab SC (Entyvio). Added mirikizumab (Omvoh) to policy for ulcerative colitis indication. Updated supportive evidence section accordingly.  Added criteria for anakinra (Kineret) off-label use in TRAPS (tumor necrosis factor receptor-associated periodic syndrome), FMF (Familial Mediterranean Fever) and HIDS/MKD (hyperimmunoglobulin D Syndrome/Mevalonate Kinase Deficiency). Removed FMF (Familial Mediterranean Fever) from the E/I section.  Addition of new adalimumab biosimilars into policy.  Live 12/2023: Updated criteria for hidradenitis suppurativa to include new line indication for Cosentyx.  Updated supporting evidence and references.  Added polymyalgia rheumatica indication for Sarilumab (Kevzara) with associated criteria and supporting evidence. Removed polymyalgia rheumatica from E/I section.  Live 06/2023: Added Rinvoq to Crohn's Disease policy, updated supportive evidence section for Crohn's Disease, updated references for Crohn's Disease, updated Related Policies section. Re	Addition of tocilizumab-aazg (Tyenne) into policy	06/2024
removal of brand Humira as a preferred product.  Change to ulcerative collitis criteria to require trial of at least one corticosteroid or immunomodulator; change to Crohn's disease criteria to require trial of at least one corticosteroid or immunomodulator and change to define high-risk Crohn's disease and remove severe Chron's disease  Added age expansions for abatacept (Orencia) and etanercept (Enbrel) in psoriatic arthritis.  Added etrasimod (Velsipity) to ulcerative colitis policy. Added infliximab-dyyb (Zymfentra) as not medically necessary to ulcerative colitis and Crohn's Disease criteria. Updated Supportive evidence section and not medically necessary sections.  Live 01/2024: Added guselkumab (Tremfya) as a preferred product.  Added vedolizumab SC (Entyvio) to policy for ulcerative colitis as not medically necessary when used for all indications. Updated Investigational or Not Medically Necessary Uses section to include vedolizumab SC (Entyvio). Added mirikizumab (Omvoh) to policy for ulcerative colitis indication. Updated supportive evidence section accordingly.  Added criteria for anakinra (Kineret) off-label use in TRAPS (tumor necrosis factor receptor-associated periodic syndrome), FMF (Familial Mediterranean Fever) and HIDS/MKD (hyperimmunoglobulin D Syndrome/Mevalonate Kinase Deficiency). Removed FMF (Familial Mediterranean Fever) from the E/I section.  Addition of new adalimumab biosimilars into policy.  Live 12/2023: Updated criteria for hidradenitis suppurativa to include new line indication for Cosentyx.  Updated supporting evidence and references.  Added polymyalgia rheumatica indication for Sarilumab (Kevzara) with associated criteria and supporting evidence. Removed polymyalgia rheumatica from E/I section.  Live 06/2023: Added Rinvoq to Crohn's Disease, updated Related Policies section. Removed step criteria requiring trial of corticosteroids in giant cell arteritis. Added updated supporting evidence and updated guideline recommendations.	Addition of bimekizumab (Bimzelx) into policy.	03/2024
Added age expansions for abatacept (Orencia) and etanercept (Enbrel) in psoriatic arthritis.  Added etrasimod (Velsipity) to ulcerative colitis policy. Added infliximab-dyyb (Zymfentra) as not medically necessary to ulcerative colitis and Crohn's Disease criteria. Updated Supportive evidence section and not medically necessary sections.  Live 01/2024: Added guselkumab (Tremfya) as a preferred product.  Added vedolizumab SC (Entyvio) to policy for ulcerative colitis as not medically necessary when used for all indications. Updated Investigational or Not Medically Necessary Uses section to include vedolizumab SC (Entyvio). Added mirikizumab (Omvoh) to policy for ulcerative colitis indication. Updated supportive evidence section accordingly.  Added criteria for anakinra (Kineret) off-label use in TRAPS (tumor necrosis factor receptor-associated periodic syndrome), FMF (Familial Mediterranean Fever) and HIDS/MKD (hyperimmunoglobulin D Syndrome/Mevalonate Kinase Deficiency). Removed FMF (Familial Mediterranean Fever) from the E/I section.  Addition of new adalimumab biosimilars into policy.  Live 12/2023: Updated criteria for hidradenitis suppurativa to include new line indication for Cosentyx.  Updated supporting evidence and references.  Added polymyalgia rheumatica indication for Sarilumab (Kevzara) with associated criteria and supporting evidence. Removed polymyalgia rheumatica from E/I section.  Live 06/2023: Added Rinvoq to Crohn's Disease policy, updated supportive evidence section for Crohn's Disease, updated references for Crohn's Disease, updated references for Crohn's Disease, updated Related Policies section. Removed step criteria requiring trial of corticosteroids in giant cell arteritis. Added updated supporting evidence and updated guideline recommendations.	Live 04/01/2024: addition of select biosimilars (Hadlima and adalimumab-adaz) as preferred products, removal of brand Humira as a preferred product.  Change to ulcerative colitis criteria to require trial of at least one corticosteroid or immunomodulator; change to Crohn's disease criteria to require trial of at least one corticosteroid or immunomodulator and change to define high-risk Crohn's disease and remove severe Chron's disease	02/2024
Added vedolizumab SC (Entyvio) to policy for ulcerative colitis as not medically necessary when used for all indications. Updated Investigational or Not Medically Necessary Uses section to include vedolizumab SC (Entyvio). Added mirikizumab (Omvoh) to policy for ulcerative colitis indication. Updated supportive evidence section accordingly.  Added criteria for anakinra (Kineret) off-label use in TRAPS (tumor necrosis factor receptor-associated periodic syndrome), FMF (Familial Mediterranean Fever) and HIDS/MKD (hyperimmunoglobulin D Syndrome/Mevalonate Kinase Deficiency). Removed FMF (Familial Mediterranean Fever) from the E/I section.  Addition of new adalimumab biosimilars into policy.  10/2023  Live 12/2023: Updated criteria for hidradenitis suppurativa to include new line indication for Cosentyx. Updated supporting evidence and references.  Added polymyalgia rheumatica indication for Sarilumab (Kevzara) with associated criteria and supporting evidence. Removed polymyalgia rheumatica from E/I section.  Live 06/2023: Added Rinvoq to Crohn's Disease policy, updated supportive evidence section for Crohn's Disease, updated references for Crohn's Disease, updated Related Policies section. Removed step criteria requiring trial of corticosteroids in giant cell arteritis. Added updated supporting evidence and updated guideline recommendations.	Added age expansions for abatacept (Orencia) and etanercept (Enbrel) in psoriatic arthritis.  Added etrasimod (Velsipity) to ulcerative colitis policy. Added infliximab-dyyb (Zymfentra) as not medically necessary to ulcerative colitis and Crohn's Disease criteria. Updated Supportive evidence section and not medically necessary sections.	01/2024
indications. Updated Investigational or Not Medically Necessary Uses section to include vedolizumab SC (Entyvio). Added mirikizumab (Omvoh) to policy for ulcerative colitis indication. Updated supportive evidence section accordingly.  Added criteria for anakinra (Kineret) off-label use in TRAPS (tumor necrosis factor receptor-associated periodic syndrome), FMF (Familial Mediterranean Fever) and HIDS/MKD (hyperimmunoglobulin D Syndrome/Mevalonate Kinase Deficiency). Removed FMF (Familial Mediterranean Fever) from the E/I section.  Addition of new adalimumab biosimilars into policy.  Live 12/2023: Updated criteria for hidradenitis suppurativa to include new line indication for Cosentyx.  Updated supporting evidence and references.  Added polymyalgia rheumatica indication for Sarilumab (Kevzara) with associated criteria and supporting evidence. Removed polymyalgia rheumatica from E/I section.  Live 06/2023: Added Rinvoq to Crohn's Disease policy, updated supportive evidence section for Crohn's Disease, updated references for Crohn's Disease, updated Related Policies section. Removed step criteria requiring trial of corticosteroids in giant cell arteritis. Added updated supporting evidence and updated guideline recommendations.	Live 01/2024: Added guselkumab (Tremfya) as a preferred product.	11/2023
periodic syndrome), FMF (Familial Mediterranean Fever) and HIDS/MKD (hyperimmunoglobulin D Syndrome/Mevalonate Kinase Deficiency). Removed FMF (Familial Mediterranean Fever) from the E/I section.  Addition of new adalimumab biosimilars into policy.  Live 12/2023: Updated criteria for hidradenitis suppurativa to include new line indication for Cosentyx.  Updated supporting evidence and references.  Added polymyalgia rheumatica indication for Sarilumab (Kevzara) with associated criteria and supporting evidence. Removed polymyalgia rheumatica from E/I section.  Live 06/2023: Added Rinvoq to Crohn's Disease policy, updated supportive evidence section for Crohn's Disease, updated references for Crohn's Disease, updated Related Policies section. Removed step criteria requiring trial of corticosteroids in giant cell arteritis. Added updated supporting evidence and updated guideline recommendations.	Added vedolizumab SC (Entyvio) to policy for ulcerative colitis as not medically necessary when used for all indications. Updated Investigational or Not Medically Necessary Uses section to include vedolizumab SC (Entyvio). Added mirikizumab (Omvoh) to policy for ulcerative colitis indication. Updated supportive evidence section accordingly.	11/2023
Live 12/2023: Updated criteria for hidradenitis suppurativa to include new line indication for Cosentyx.  Updated supporting evidence and references.  Added polymyalgia rheumatica indication for Sarilumab (Kevzara) with associated criteria and supporting evidence. Removed polymyalgia rheumatica from E/I section.  Live 06/2023: Added Rinvoq to Crohn's Disease policy, updated supportive evidence section for Crohn's Disease, updated references for Crohn's Disease, updated Related Policies section. Removed step criteria requiring trial of corticosteroids in giant cell arteritis. Added updated supporting evidence and updated guideline recommendations.	Added criteria for anakinra (Kineret) off-label use in TRAPS (tumor necrosis factor receptor-associated periodic syndrome), FMF (Familial Mediterranean Fever) and HIDS/MKD (hyperimmunoglobulin D Syndrome/Mevalonate Kinase Deficiency). Removed FMF (Familial Mediterranean Fever) from the E/I section.	10/2023
Live 12/2023: Updated criteria for hidradenitis suppurativa to include new line indication for Cosentyx.  Updated supporting evidence and references.  Added polymyalgia rheumatica indication for Sarilumab (Kevzara) with associated criteria and supporting evidence. Removed polymyalgia rheumatica from E/I section.  Live 06/2023: Added Rinvoq to Crohn's Disease policy, updated supportive evidence section for Crohn's Disease, updated references for Crohn's Disease, updated Related Policies section. Removed step criteria requiring trial of corticosteroids in giant cell arteritis. Added updated supporting evidence and updated guideline recommendations.	Addition of new adalimumab biosimilars into policy.	07/2023
evidence. Removed polymyalgia rheumatica from E/I section.  Live 06/2023: Added Rinvoq to Crohn's Disease policy, updated supportive evidence section for Crohn's Disease, updated references for Crohn's Disease, updated Related Policies section. Removed step criteria requiring trial of corticosteroids in giant cell arteritis. Added updated supporting evidence and updated guideline recommendations.	Live 12/2023: Updated criteria for hidradenitis suppurativa to include new line indication for Cosentyx.  Updated supporting evidence and references.	06/2023
Disease, updated references for Crohn's Disease, updated Related Policies section. Removed step criteria requiring trial of corticosteroids in giant cell arteritis. Added updated supporting evidence and updated guideline recommendations.	Added polymyalgia rheumatica indication for Sarilumab (Kevzara) with associated criteria and supporting evidence. Removed polymyalgia rheumatica from E/I section.	06/2023
	Live 06/2023: Added Rinvoq to Crohn's Disease policy, updated supportive evidence section for Crohn's Disease, updated references for Crohn's Disease, updated Related Policies section. Removed step criteria requiring trial of corticosteroids in giant cell arteritis. Added updated supporting evidence and updated guideline recommendations.	03/2023
, , , , ,	Addition of adalimumab-atto (Amjevita) into policy.	02/2023

Updated nr-axSpA formulary agents to include new line indication for Rinvoq. Updated supporting evidence and references for AS and nr-axSpA. Updated wording of renewal criteria regarding combination biologic	11/2022
use to reflect specific disease state referenced. Updated related policies section.	11,2022
Added Stelara age expansion in psoriatic arthritis to include members 6 years of age or older, formatting, and supporting evidence.	10/2022
Added Skyrizi to Crohn's disease criteria, updated supporting evidence section, updated formatting.	
Updated AS formulary agents to include new indication for Rinvoq.	06/2022
Added Rinvoq to ulcerative colitis criteria given newly approved indication	05/2022
Updated criteria in setting of mild-moderate plaque psoriasis to require phototherapy OR treatment with	04/2022
only one of the list groups	0 ., 2022
Added ERA section and created criteria for use of Cosentyx as prompted by recent FDA approval. Updated PsA criteria to include expanded age for Cosentyx and new FDA approval for Skyrizi. Refined supporting evidence for PJIA and PsA to further clarify guidelines and treatment algorithm in pediatrics.	03/2022
Added criteria for Otezla to include line extension in setting of mild to moderate psoriasis with update to supporting evidence section. Updated PsA and AS formulary agents to include new indications for Rinvoq and Xeljanz with updates to supporting evidence and references. Removed Behcet's oral corticosteroid requirement and updated to include systemic therapy to align more appropriately with guidelines. Updated Palmoplantar pustulosis E/I summary. Added Graft Vs. Host disease to E/I.	2/2022
Added Skyrizi, Rinvoq, and Xeljanz to the preferred product mix (effective 1/1/2022). Separated/removed JAK inhibitors (Xeljanz, Rinvoq, Olumiant) and created JAK Inhibitor Policy. Removed JAK inhibitors in E/I section and added Cosentyx in RA to E/I. Added Related Policies section.	12/2021
Removed criteria defining moderate to severe Crohn's disease, severe/fulminant Crohn's disease, and surgical Crohn's disease. Updated supporting evidence section accordingly.	09/2021
Added criteria for the treatment of systemic sclerosis-associated interstitial lung disease prompted by new FDA approval of Actemra for this indication.	08/2021
Updated Plaque Psoriasis, Cosentyx criteria to allow coverage in patients 6 six years of age or older	07/2021
Added criteria for treatment of recurrent pericarditis with Arcalyst	06/2021
Updated criteria for ulcerative colitis to include FDA approval of ozanimod (Zeposia) for adults with moderate to severe ulcerative colitis. Modified the weight requirement for Humira to a specific age group. Added a requirement to try and fail TNF blockers before allowing treatment with tofacitinib (Xeljanz) as recommended by FDA labeling. Supporting evidence and references updated.	06/2021
Updated criteria for ulcerative colitis to include FDA approval of adalimumab (Humira) for pediatric patients five years and older. Added the requirement for the documentation of member's current weight. Updated the language in the criterion requiring use of thiopurines only if corticosteroids were used to induce remission. Supporting evidence and references updated.	05/2021
Added DIRA indication as E/I for anakinra (Kineret); Updated the supporting evidence and references for plaque psoriasis.	04/2021
Updated PA policy to include FDA approvals for Xeljanz for PJIA. Updated supporting evidence section with clinical trial data	11/2020
Updated PA policy to include FDA approvals for Stelara and Taltz for plaque psoriasis in pediatric population. Updated supporting information section for plaque psoriasis to include clinical trial data supporting use of Stelara and Taltz in pediatric patients	09/2020
Updated the products for psoriatic arthritis to include guselkumab (Tremfya). Updated the supporting evidence section for psoriatic arthritis to reflect no changes in the guidelines with regard to guselkumab (Tremfya). Updated non-radiographic axial spondyloarthritis (nr-axSpA) criteria to include secukinumab (Cosentyx) and ixekizumab (Taltz). Updated nr-axSpA supporting evidence section to include trial information regarding new addition of secukinumab (Cosentyx) and ixekizumab (Taltz), as well as updated ACR guidelines.	08/2020
Removed Behçet syndrome from the E/I section	02/2020
Updated preferred products to also include Cosentyx, Stelara, and Otezla within their FDA label designation.	01/2020
Updated policy to add new indications for Stelara and Taltz. Included Familial Mediterranean Fever to experimental/investigational section.	11/2019
Criteria updated to new policy format. Specific changes include:  Rheumatoid Arthritis  Removed the number of joints and duration of disease question as evidence and guidelines did not support the requirement	08/2019
•	~~~

- Removed requirements for diagnosis due to varying methods to diagnose and limited value of this question from health plan standpoint
- Clarified use of oral DMARD requirement may be bypassed if all of them are contraindicated
- Added newly approved upadacitinib (Rinvoq) as a non-preferred alternative

## Polyarticular Juvenile Idiopathic Arthritis (PJIA)

- Removed the number of joints and duration of disease question as evidence and guidelines did not support the requirement
- Added route to approval of Actemra as Actemra was previously in a separate policy

## Systemic Juvenile Idiopathic Arthritis (SJIA)

- Separated SJIA from PJIA to have individual requirements
- Removed the number of joints and duration of disease question as evidence and guidelines did not support the requirement
- Updated route to approval to require trial of NSAIDs or indication member has severe active disease
- Routed therapy through anakinra (Kineret) over tocilizumab (Actemra) and abatacept (Orencia);
   followed by tocilizumab (Actemra) over abatacept (Orencia) as per

#### **Psoriatic Arthritis**

- Added requirement of the presence of active severe disease and provided specific indicators of severe disease
- Added clinical note: "If a patient has a diagnosis of both plaque psoriasis and psoriatic arthritis,
  approval of the requested medication can be made as long as the patient fulfills the criteria for at
  least one of the disease states and associated medication criteria."

## Ankylosing Spondylitis and Non-Radiographic Axial Spondyloarthritis

- Removal of the requirement of DMARDs per the 2015 ACR guideline and 2016 ASAS/EULAR guideline
- Added requirement of a trial of two or more NSAIDS for an adequate trial of at least 4 weeks, also based on the above guidelines

## Plaque Psoriasis

- Clarified that moderate to severe disease is needed for payment consideration
- Clarified use of oral DMARD requirement may be bypassed if all are contraindicated

## Crohn's Disease

- Added age requirement of six years of age or older
- Incorporated definition of moderate to severe Crohn's disease to help confirm disease severity
- Addition of breakdown to separate severe/fulminant Crohn's disease with definition to help confirm disease severity
  - Addition of IV corticosteroids as appropriate for this level of severity
- Addition of breakdown to Crohn's disease with surgical resection completed or planned
  - With further addition requiring presence of one additional factor demonstrating medical necessity of biologic treatment

## **Ulcerative Colitis**

- Added age of 18 years or older
- Addition of trial of thiopurine for at least 8 weeks

## Behcet's Disease

- New indication added following approval of Otezla in this setting
- Literature supports TNF therapy in oral and ophthalmic manifestations for Behcet's. A path to approval was added to the criteria
- Otezla was added as a potential option after TNF have been found inefficacious or are contraindicated

## **Hidradentitis Suppurativa**

- Updated prescriber language to be consistent with other sections
- Added requirement of a trial of antibiotics for moderate disease

## <u>Uveitis/Panuveitis</u>

- Added age of 2 years or older
- Improved trial/fail wording to state "ineffective, contraindicated, or not tolerated"



No changes to trial and failure requirements			
Giant Cell Arteritis (GCA)			
Added age of 18 years or older			
Added criteria endorsed by guidelines to confirm diagnosis of GCA			
<ul> <li>Updated terminology around steroid use to require a previous trial with steroids rather than</li> </ul>			
requiring concomitant steroid use with Actemra			
Cryopyrin-Associated Periodic Syndromes (CAPS)			
Added requirement, of documented laboratory evidence of a genetic mutation			
Criteria update: Increased initial approval from 3 months to 6 months, updated initial QL to reflect 6 month			
approval duration. Added new Xeljanz IR 10mg tablet availability. Added baricitinib (Olumiant) as an option	07/2018		
for the treatment of rheumatoid arthritis after trial and failure of a TNF antagonist.			
Criteria update: Added new Kevzara auto injector formulation, Xeljanz new indication in ulcerative colitis,	06/2018		
added Cimzia new indication in plaque psoriasis, minor formatting edits.			
Criteria update: Align dosage and administration with quantity limit. Removal of the question pertaining to			
active infection.			
New Criteria Set – consolidated from all biologic agents along with Otezla and Xeljanz criteria sets. Within			
this new criteria set, here are the following updates:  1. 18 years of age requirement has been removed for Stelara as it has now been FDA approved for			
<ol> <li>18 years of age requirement has been removed for Stelara as it has now been FDA approved for pediatric plaque psoriasis.</li> </ol>			
New FDA approved indication of psoriatic arthritis has been added for Xeljanz/Xeljanz XR and			
Taltz			
3. The question regarding dual therapy has been refined to encompass the language of biologics and	01/2018		
other non-biologics (e.g. Otezla and Xeljanz).			
4. The question regarding DMARDs has been refined to only include agents that are administered			
non-biologic, non-specialty and that are administered orally.			
5. For the indication of plaque psoriasis, the question addressing the trial of UVB has been			
combined with the trial of DMARDs.			



## cobimetinib (Cotellic®), vemurafenib (Zelboraf®) UMP POLICY



## Policy Type: PA/SP Pharmacy Coverage Policy: UMP070

## **Description**

Cobimetinib (Cotellic) is an orally administered mitogen-activated protein kinase (MAPK)/extracellular signal regulated kinase 1 (MEK1) and MEK2 inhibitor. Vemurafenib (Zelboraf) is an orally administered BRAF kinase inhibitor. These agents are FDA-approved for combination use or single use.

## **Length of Authorization**

Initial: Six monthsRenewal: 12 months

## **Quantity Limits**

Product Name	Indication	Dosage Form	Quantity Limit
cobimetinib (Cotellic)	Unresectable or metastatic melanoma with a BRAF V600E or V600K mutation  Histiocytic neoplasms	20 mg tablets	63 tablets/28 days
	in adults		
vemurafenib (Zelboraf)	Unresectable or metastatic melanoma with a BRAF V600E mutation	240 mg tablets	224 tablets/28 days
(Zeiborai)	Erdheim-Chester disease with a BRAF V600 mutation		

## **Initial Evaluation**

- I. **Cobimetinib (Cotellic) and vemurafenib (Zelboraf)** may be considered medically necessary when the following criteria are met:
  - A. Member is 18 years of age or older; AND
  - B. Medications are prescribed by, or in consultation with, an oncologist; AND
  - C. A diagnosis of one of the following:
    - Unresectable, locally advanced (Stage IIIC) or metastatic (Stage IV) melanoma;
       AND
      - i. Documented BRAF V600E or V600K mutation; AND
      - ii. Member has not previously received systemic anti-cancer therapy for metastatic melanoma (e.g., chemotherapy, radiation therapy, immunotherapy, hormonal therapy, biologic therapy); AND
      - iii. Cobimetinib (Cotellic) will be used only in combination with the following:



- a. Vemurafenib (Zelboraf); OR
- b. Vemurafenib (Zelboraf) AND atezolizumab (Tecentrig); OR
- 2. Histiocytic Neoplasms (i.e., Erdheim-Chester disease, Rosai-Dorfman disease, Langerhans cell histiocytosis); AND
  - i. Documentation of prior treatment with, intolerance, or contraindication to both of the following:
    - a. Cytarabine (non Erdheim-Chester disease indications)
    - b. Cladribine; AND
  - ii. Provider attestation member is <u>not</u> eligible or does not have access to clinical trial; **AND**
  - iii. The request is for cobimetinib (Cotellic) monotherapy; AND
    - a. Member has not previously progressed on therapy with a MEK inhibitor [i.e, binimetinib (Mektovi), selumetinib (Koselugo), or trametinib (Mekinist)];AND
    - Member has had previous progression on or after BRAF inhibitor [e.g., vemurafenib (Zelboraf)]; AND
      - i. Provider attestation that the member has an amenable MEK mutation; OR
  - iv. The request is for vemurafenib (Zelboraf) monotherapy; AND
    - a. Member has a diagnosis of Erdheim-Chester disease; AND
    - b. Documented BRAF V600E mutation.
- II. Cobimetinib (Cotellic) and vemurafenib (Zelboraf) are considered <u>investigational</u> when used for all other conditions, including but <u>not limited to</u>:
  - A. Wild-type BRAF melanoma
  - B. Melanoma in the neoadjuvant setting
  - C. Breast cancer, solid tumors, colorectal cancer, thyroid cancer, central nervous system cancer, follicular/papillary cancer, and non-small cell lung cancer (NSCLC) with/without BRAF V600E mutation
  - D. Hairy cell leukemia
  - E. Cotellic in combination with Zelboraf for treatment of histiocytic neoplasms

## **Renewal Evaluation**

- I. Member has received a previous prior authorization approval for this agent through this health plan or has been established on therapy from a previous plan; **AND**
- II. Member is not continuing therapy based off being established on therapy through samples, manufacturer coupons, or otherwise. If they have, initial policy criteria must be met for the member to qualify for renewal evaluation through this health plan; **AND**
- III. Disease response to treatment defined by stabilization of disease or decrease in tumor size or tumor spread; **AND** 
  - A. **For treatment of melanoma:** the request is for cobimetinib (Cotellic) to be used only in combination with the following:



- 1. Vemurafenib (Zelboraf); OR
- 2. Vemurafenib (Zelboraf) AND atezolizumab (Tecentrig); OR
- B. For the treatment of histiocytic neoplasms; AND
  - a. The request is for cobimetinib (Cotellic) monotherapy; OR
  - b. The request is for vemurafenib (Zelboraf) monotherapy; AND
    - i. Member has a diagnosis of Erdheim-Chester disease.

## **Supporting Evidence**

## I. Advanced or Metastatic Melanoma

- A. Cobimetinib (Cotellic) is indicated for use in two different combinations for patients with unresectable or metastatic melanoma with a BRAF V600E or V600K mutation.
  - i. In combination with vemurafenib (Zelboraf) coBRIM trial
  - ii. In combination with atezolizumab (Tecentriq) and vemurafenib (Zelboraf)— IMspire150 trial
- B. Cobimetinib (Cotellic) was studied in a phase 3, randomized, double-blind, placebocontrolled trial (coBRIM) in 495 patients with unresectable, locally advanced stage IIIC or IV BRAF-mutated melanoma. The trial evaluated treatment with cobimetinib (Cotellic) in combination with vemurafenib (Zelboraf) (COBI-VEM) compared to placebo with vemurafenib (Zelboraf) (PBO-VEM). The trial studied patients who were treatment-naïve defined as no prior systemic advanced/metastatic melanoma therapy (e.g., chemotherapy, radiation therapy, immunotherapy, hormonal therapy, and biologic therapy), but did allow prior adjuvant therapy (including immunotherapy, e.g., ipilimumab).
  - i. The primary endpoint was progression free survival (PFS), which resulted in 9.9 months in the COBI-VEM arm compared to 6.2 months in the PBO-VEM arm. Additionally, updated results, approximately 14 months post-trial, concluded PFS of 12.3 months in the COBI-VEM arm compared to 7.2 months in the PBO-VEM arm. Key secondary endpoints were overall survival (OS), which was 22.3 months in the COBI-VEM arm compared to 17.4 months in the PBO-VEM arm; complete response rate (CRR) of 68% in the COBI-VEM arm compared to 45% in the PBO-VEM arm; and duration of response (DoR) of 13 months in the COBI-VEM arm compared to 9.2 months in the PBO-VEM arm. Quality of life (QoL) parameters were studied; however, QoL analysis was not performed in all patients and was not studied through the entire length of the trial. QoL was evaluated until cycle 8 day 1, after which investigators report less than 25% of patients with baseline QoL scores remained enrolled in the PBO arm. There were no differences in quality-of-life scores between the two groups.
  - ii. Safety results were analyzed in all patients who received at least one dose of study drug (N=254 COBI-VEM, N=239 PBO-VEM). The most common adverse events (>20% incidence) included diarrhea, nausea, vomiting, rash, photosensitivity reaction, hyperkeratosis, fatigue, pyrexia, arthralgia, alopecia, and increase creatine kinase. Cobimetinib (Cotellic) showed a 55%



discontinuation rate: 14% due to adverse events versus 7% in the PBO-VEM arm.

- C. Cobimetinib (Cotellic) was also studied in a phase 3, randomized, double-blind, placebo-controlled trial (IMspire150) in 514 patients with unresectable, locally advanced stage IIIC or IV BRAF-mutated melanoma. The trial evaluated treatment with atezolizumab (Tecentriq) in combination with cobimetinib (Cotellic) and vemurafenib (Zelboraf) (ATEZO-COBI-VEM) compared to placebo, cobimetinib (Cotellic), and vemurafenib (Zelboraf) (PBO-COBI-VEM). The trial studied patients who were treatment-naïve defined as no prior systemic melanoma therapy (e.g., chemotherapy, hormonal therapy, targeted therapy, immunotherapy, or other biologic therapies); however, use with prior adjuvant therapy was allowed.
  - i. The primary endpoint was PFS, which resulted in 15.1 months in the ATEZO-COBI-VEM arm compared to 10.6 months in the PBO-COBI-VEM arm. Key secondary endpoints were OS, which was 28.8 months versus 25.1 months in the PBO-COBI-VEM arm (HR 0.85, 95% CI 0.64-1.11, p=0.231); objective response rate (ORR), which was 66.3% versus 65% in the PBO-COBI-VEM arm; and DoR, which was 21 months versus 12.6 months in the PBO-COBI-VEM arm. QoL parameters were studied, which was 14.4 months to decline in QoL in the ATEZO-COBI-VEM arm, and not estimable for the comparator (HR 1.23, 95% CI 0.9-1.67).
  - ii. Safety results were analyzed in all patients who received at least one dose of study drug (N=230 ATEZO-COBI-VEM, N=281 PBO-COBI-VEM). The most common adverse events (>20% incidence) included increased blood creatine phosphokinase, rash, diarrhea, arthralgia, pyrexia, increased alanine aminotransferase aspartate, increased lipase, increased aminotransferase, fatigue, nausea, pruritus, myalgia, photosensitivity, maculopapular rash, and increase amylase. Overall, 44% discontinued treatment in the ATEZO-COBI-VEM arm compared to 51% in the PBO-COBI-VEM arm: 13% in the ATEZO-COBI-VEM arm due to adverse events versus 16% in the PBO-COBI-VEM arm.
- D. As of January 2021, the National Comprehensive Cancer Network (NCCN) treatment guideline for cutaneous melanoma has included cobimetinib (Cotellic) in combination with vemurafenib (Zelboraf) as first-line therapy (Category 1) or subsequent systemic therapy (Category 2A) for metastatic or unresectable disease. Additionally, triple therapy of atezolizumab (Tecentriq) in combination with cobimetinib (Cotellic) and vemurafenib (Zelboraf) were included as first-line therapy with a Category 2A recommendation.

## II. Histiocytic Neoplasms

A. Histiocytic neoplasms are a heterogeneous group of clonal hematopoietic disorders thought to be derived from mononuclear phagocytic cells (macrophages and dendritic cells) or histiocytes. The Histiocyte Society's classification divides histiocytic disorders into five categories, based on clinical, histologic, immunophenotypic, and molecular features. Its Langerhans group includes LCH, Erdheim-Chester disease (ECD), mixed LCH/ECD, indeterminate cell histiocytosis, and extracutaneous juvenile xanthogranuloma.

- B. Histiocytic neoplasms are heterogeneous, and presentation varies from localized and mild to disseminated and lethal. Initial presentation is often nonspecific but is marked by diverse mutations in the mitogen-activated protein kinase (MAPK) pathway. ERK dependence has been hypothesized to be a consistent feature across the group.
- C. The evidence supporting the management of histiocytic neoplasms in adults is largely based on small retrospective studies, case series, and case reports, due to the rarity of prospective studies in adults. In addition, some of the diagnostic and treatment recommendations for adults with histiocytic neoplasms are, of necessity, extrapolated from prospective studies in children and young adults, except when stated otherwise. NCCN guidelines focus recommendations onto three of the histiocytic neoplasms: LCH, ECD, and RDD.
- D. Current treatment options for LCH, ECD, and other histiocytic neoplasms include targeted therapies (BRAF: vemurafenib, PIK3CA/ALK/MAP2K1/etc: cobimetinib, trametinib, dabrafenib, ALK inhibitors), interferon alfa, glucocorticoids, methotrexate, mTOR inhibitors, systemic chemotherapy, and clinical trials. NCCN guidelines recommend first or subsequent-line therapy with vemurafenib (BRAF V600 mutation), cobimetinib (MAPK mutation or no mutation) or treatments irrespective of mutation cladribine, cytarabine (non-ECD histiocytic neoplasms), interferon alpha (ECD); other recommended regimens target identified mutations.
- E. Cobimetinib (Cotellic) is FDA approved as a single agent for the treatment of adult patients with histiocytic neoplasms. Cobimetinib (Cotellic) was studied in a phase 2, single arm, open-label trial of patients with histologically confirmed histiocytic disorders. Participants (n=26) included those diagnosed with Langerhans Cell Histiocytosis (n=4), Rosai-Dorfman Disease (n=4), Erdheim-Chester Disease (n=13), Xanthogranuloma (n=2) and Mixed Histiocytosis (n=3). Of the 26 participants 6 were BRAF V600 mutant positive and 20 were BRAF V600 wild type. Those with documented BRAF V600E mutations were enrolled if they were unable to access a BRAF inhibitor or if they discontinued a BRAF inhibitor due to toxicity. Additionally, those BRAF mutated patients had to have subsequent testing to assess for amenable mutations. Other baseline characteristics included: median age 50.5 years (range, 18 to 79 years), male (65%), White (85%), Black or African American (8%), and Asian (4%). Those with prior history of therapy with MEK inhibitors [i.e, binimetinib (Mektovi), selumetinib (Koselugo), or trametinib (Mekinist)] were excluded. The primary endpoint was overall response rate (measured via PET response), which was obtained in 76.9% of participants (95% CI 56.4 – 91). The overall level of evidence is considered low given the lack of a comparator arm and overall survival data; however, given the limited options in this disease state, allowance for coverage has been outlined in the criteria section above.
- F. Vemurafenib (Zelboraf) was studied in one single-arm, open-label, and multiple cohort basket trial of patients with non-melanoma BRAF V600 mutation-positive disease (n=26), including 22 patients with ECD and four with Langerhans Cell Histiocytosis, a similar but distinctly different type of histiocytic neoplasm. Population characteristics were as follows: median age 58.5 years (range 34-77 years), 55% male, 68% previous systemic therapy. Primary endpoint was overall response rate, which was obtained in 54% of participants (95% CI 32.2 75.6). Given the study design, and the inability to

- distinguish between the effect of vemurafenib (Zelboraf) and the natural history of ECD, the evidence is considered low quality; however, given the limited options in this disease state, allowance for coverage has been outlined in the criteria section above.
- G. Combination therapy with cobimetinib (Cotellic) and vemurafenib (Zelboraf) has not been evaluated for use in histiocytic neoplasms.

## **Investigational or Not Medically Necessary Uses**

- I. Cobimetinib (Cotellic) has not been sufficiently evaluated outside of unresectable or metastatic melanoma and histiocytic neoplasms. Limited evidence is available consisting of early phase studies evaluating use in other cancers; however, safety and efficacy have not been established in these conditions:
  - A. Wild-type BRAF melanoma
  - B. Melanoma in the neoadjuvant setting
  - C. Breast cancer, solid tumors, colorectal cancer, thyroid cancer, central nervous system cancer, follicular/papillary cancer and non-small cell lung cancer (NSCLC) with/without BRAF V600E mutation
  - D. Hairy cell leukemia
  - E. Cotellic in combination with Zelboraf for histiocytic neoplasms

### References

- 1. Cotellic [Prescribing Information]. Genentech, Inc. South San Francisco, CA. Updated October 2022. Accessed February 2023.
- 2. Tecentriq [Prescribing Information]. Genentech, Inc. South San Francisco, CA. Updated December 2020. Accessed January 2021.
- 3. Zelboraf [Prescribing Information]. Genentech, Inc. South San Francisco, CA. Updated May 2020. Accessed June 2022.
- National Comprehensive Cancer Network NCCN Guidelines: Melanoma: Cutaneous v1.2021. November 25, 2020. Available at <a href="https://www.nccn.org/professionals/physician\_gls/pdf/cutaneous\_melanoma.pdf">https://www.nccn.org/professionals/physician\_gls/pdf/cutaneous\_melanoma.pdf</a>. Accessed January 2021.
- 5. Larkin J, Ascierto PA, Dreno B et al. Combined vemurafenib and cobimetinib in BRAF-mutated melanoma. *N Engl J Med* 2014;371(2):1867-1876. Available at: <a href="https://pubmed.ncbi.nlm.nih.gov/25265494/">https://pubmed.ncbi.nlm.nih.gov/25265494/</a>
- 6. Ascierto PA, McArthur GA, Dreno B et al. Cobimetinib combined with vemurafenib in advanced BRAFV600-mutant melanoma (coBRIM): updated efficacy results from a randomised, double-blind, phase 3 trial. *Lancet Oncol* 2016;17:1248-1260. Available at: https://pubmed.ncbi.nlm.nih.gov/27480103/
- Gutzmer R, Stroyakovskiy D, Gogas H et al. Atezolizumab, vemurafenib, and cobimetinib as first-line treatment for unresectable advanced BRAFV600 mutation positive melanoma (IMspire150): primary analysis of the randomised, double-blind, placebo-controlled, phase 3 trial. *Lancet* 2020;395:1835-1844. Available at: <a href="https://pubmed.ncbi.nlm.nih.gov/32534646/">https://pubmed.ncbi.nlm.nih.gov/32534646/</a>
- 8. National Comprehensive Cancer Network NCCN Guidelines: Histiocytic Neoplasms v1.2022. May 20, 2022. Available at https://www.nccn.org/professionals/physician\_gls/pdf/histiocytic\_neoplasms.pdf. Accessed February 2022.
- 9. Diamond EL, Durham BH, Ulaner GA, et al. Efficacy of MEK inhibition in patients with histiocytic neoplasms. Nature. 2019;567(7749):521-524.



## **Related Policies**

Policies listed below may be related to the current policy. Related policies are identified based on similar indications, similar mechanisms of action, and/or if a drug in this policy is also referenced in the related policy.

Policy Name	Disease state		
	Anaplastic thyroid carcinoma, advanced or metastatic, BRAF V600E mutated, combination therapy		
trametinib (Mekinist®), dabrafenib (Tafinlar®)	Melanoma, BRAF V600E or K mutated, adjuvant therapy for malignant disease as combination therapy and for malignant unresectable or metastatic disease as monotherapy in treatment-naïve patients		
	Non-small cell lung cancer, metastatic, BRAF V600E mutated, combination therapy		
encorafenib (Braftovi®), binimetinib	Malignant melanoma, unresectable or metastatic, with BRAF V600E or V600K mutation, combination therapy		
(Mektovi®)	Metastatic colorectal cancer, with BRAF V600E mutation, combination therapy		
selumetinib (Koselugo™)	Neurofibromatosis type 1 (NF1)		

## **Policy Implementation/Update:**

Action and Summary of Changes	Date
Added new indication for cobimetinib (Cotellic) in histiocytic neoplasms with supporting evidence.	
Combined initial criteria and renewal criteria sections to include ECD under histiocyctic neoplasms.	
Updated E/I section to disallow combination use of cobimetinib (Cotellic) and vemurafenib (Zelboraf) for	06/2023
histiocytic neoplasms. Removed RDD and LCH from E/I. Updated related policies criteria to include	
selumetinib (Koselugo).	
Revised initial and renewal criteria to align standard verbiage/formatting. Removed requirement for	
oncologist prescriber/consultation in renewal criteria. Updated supporting evidence for Erdheim-Chester	06/2022
disease. Added cobimetinib (Cotellic) monotherapy or combination with vemurafenib (Zelboraf) for ECD	06/2022
to E/I section with supporting evidence. Added Related Policies table.	
Cobimetinib (Cotellic) criteria transitioned to policy format. Consolidated cobimetinib (Cotellic) and	
vemurafenib (Zelboraf) criteria. Addition of E/I and supporting evidence section. Updated length of initial	
approval from three to six months. Addition of the following to initial criteria: age requirement (18+yrs);	
not to be used in combination with any other oncology therapy unless outlined in criteria; disease is	
unresectable/locally advanced (Stage IIIC) or metastatic (Stage IV); provider attestation to all the	
following: member has not previously received systemic anti-cancer therapy for melanoma (e.g.,	
chemotherapy, radiation therapy, immunotherapy, hormonal therapy, biologic therapy), or if previously	
received immunotherapy, treatment was for use in the adjuvant setting only; additional combination	
agent option (atezolizumab [Tecentriq] and vemurafenib [Zelboraf]). Addition of the following to renewal	01/2021
criteria: member has received a previous prior authorization approval for this agent through this health;	
not continuing therapy based off being established on therapy through samples, manufacturer coupons,	
or otherwise. Initial policy criteria must be met for the member to qualify for renewal evaluation through	
this health plan; medication prescribed by, or in consultation with, an oncologist; not to be used in	
combination with any other oncology therapy unless outlined in criteria. In consolidation, removed	
verbiage requiring BRAF V600E mutation "by an FDA-approved test" from vemurafenib (Zelboraf) criteria.	
Updated QL for vemurafenib (Zelboraf) to align with cobimetinib (Cotellic), from 240 tablets per 30 days	
to 224 tablets per 28 days.	
Policy created	02/2016



# colchicine (Lodoco®)



Policy Type: PA/SP Pharmacy Coverage Policy: UMP286

## Description

Colchicine (Lodoco) is an orally administered alkaloid. The mechanism of action of colchicine (Lodoco) in prevention of major cardiovascular events is not well understood at this time.

## **Length of Authorization**

Initial: 12 monthsRenewal: 12 months

## **Quantity Limits**

<b>Product Name</b>	Indication	Dosage Form	Quantity Limit
colchicine (Lodoco)	Cardiovascular risk reduction in patients with established atherosclerotic cardiovascular disease (ASCVD) or with multiple risk factors for cardiovascular disease	0.5mg tablet	30 tablets/30 days

## **Initial Evaluation**

- I. Colchicine (Lodoco) may be considered medically necessary when the following criteria are met:
  - A. Member is 35 years of age or older; AND
  - B. Medication is prescribed by, or in consultation with, a provider specializing in heart disease (i.e., cardiology, lipidology); **AND**
  - C. A diagnosis of **established Atherosclerotic Cardiovascular Disease (ASCVD)** when the following are met:
    - 1. Diagnosis is confirmed by one of the following:
      - i. Primary prevention failure (e.g., member has had a stroke, myocardial infarction, percutaneous coronary intervention [PCI], etc.); **OR**
      - ii. Evidence of clinical atherosclerotic disease on invasive or non-invasive testing (e.g., coronary angiography, CT angiography, etc.); **AND**
    - 2. Blood pressure is controlled and stable on current antihypertensive therapy; AND
    - 3. Provider attestation that member does not have any of the following comorbidities:
      - i. Renal failure (i.e., CrCl <15 mL/min)
      - ii. Severe liver impairment
      - iii. Pre-existing blood dyscrasias
      - iv. Concurrent use of strong CYP3A4 or P-gp inhibitors; AND
    - 4. Member will continue background therapy with maximally tolerated statin (e.g., atorvastatin, rosuvastatin, simvastatin, etc.); **OR**



- If statin intolerant, member will continue background therapy with maximally tolerated non-statin lipid-lowering agents (e.g., ezetimibe, Repatha, Praluent, fenofibric acid, etc.) unless contraindicated or not tolerated; AND
- 5. Treatment with colchicine 0.6mg (Colcrys) has been ineffective, contraindicated, or not tolerated
- II. Colchicine (Lodoco) is considered <u>not medically necessary</u> when criteria above are not met and/or when used for:
  - A. Gout
  - B. Familial Mediterranean fever
- III. Colchicine (Lodoco) is considered <u>investigational</u> when used for all other conditions, including but not limited to:
  - A. Actinic Keratosis
  - B. Amyloidosis
  - C. Behcet's syndrome
  - D. Pericarditis, acute or recurrent
  - E. Post-pericardiotomy syndrome

## **Renewal Evaluation**

- I. Member has received a previous prior authorization approval for this agent through this health plan or has been established on therapy from a previous health plan; **AND**
- II. Member is not continuing therapy based off being established on therapy through samples, manufacturer coupons, or otherwise. If they have, initial policy criteria must be met for the member to qualify for renewal evaluation through this health plan; **AND**
- III. Member has not experienced a major cardiovascular event (e.g., stroke, myocardial infarction);
  OR
  - If member has experienced a major cardiovascular event, the provider attests continuation
    of therapy is medically necessary AND clinical rationale of medical necessity has been
    provided and reviewed by a Moda Health clinician; AND
- IV. Member will continue background therapy with maximally tolerated statin (e.g., atorvastatin, rosuvastatin, simvastatin, etc.); **OR** 
  - If statin intolerant, member will continue background therapy with maximally tolerated non-statin lipid-lowering agents (e.g., ezetimibe, Repatha, Praluent, fenofibric acid, etc.) unless contraindicated or not tolerated; AND
- V. Treatment with colchicine 0.6mg (Colcrys) has been ineffective, contraindicated, or not tolerated

## **Supporting Evidence**

I. Colchicine (Lodoco) 0.5mg tablets was evaluated in one pivotal phase 3, randomized, double-blind, placebo-controlled trial (LoDoCo2) to evaluate the safety and efficacy in patients with chronic coronary artery disease in 5,522 adult patients aged 35 to 82 years old. The primary

- composite endpoint of time to first cardiovascular (CV) death, spontaneous (non-procedural) myocardial infarction (MI), ischemic stroke, or ischemia-driven coronary revascularization was statistically significant compared to placebo, with an incidence rate per 100 person-years of 2.5 and 3.6 events, respectively [(hazard ratio, 0.69; 95% confidence interval [CI], 0.57 to 0.83; P<0.001)]. The key secondary endpoint of composite of CV death, spontaneous MI, or ischemic stroke was also met, with incidence rates of 1.5 and 2.1 events per 100 person-years in the colchicine and placebo groups, respectively [hazard ratio, 0.72; 95% CI, 0.57 to 0.92; P = 0.007)].
- II. The most commonly adverse event reported during the LoDoCo2 clinical trial was myalgia, which occurred in 21.2% of colchicine (Lodoco) treated patients and 18.5% of patients in the placebo group. Colchicine (Lodoco) also carries labeled contraindications for use in patients with renal failure (e.g., CrCl <15 mL/min), severe hepatic impairment, and pre-existing blood dyscrasias due to higher risk of toxicity in this population.
- III. Insight from cardiology specialists indicate that diagnosis of clinical ASCVD in the absence of a cardiovascular event can be achieved by angiography, ischemia on stress test, or stenosis of 50% or more using other imaging techniques. The inclusion trial for the LoDoCo2 clinical trial also included patients who had proven coronary disease by a Coronary Artery Calcium score ≥400; Although coronary calcium scores are not typically used as a diagnostic tool for ASCVD, this could be accepted as a verification of ASCVD based on the population colchicine (Lodoco) was studied in.
- IV. Emerging data has shown that inflammation, in addition to hyperlipidemia, contributes to the risk of future atherothrombotic events. A collaborative analysis of three randomized trials observed that inflammation of high-sensitivity C-reactive protein (CRP) was a stronger predictor for risk of future CV events and death than cholesterol assessed by low-density lipoprotein cholesterol (LDL-C). The 2021 ESC guidelines for secondary prevention of CV events indicates that colchicine is an appropriate therapy to consider in patients with established ASCVD (secondary prevention) who remain at very high risk of future CV events, particularly if other risk factors are insufficiently controlled or if recurrent CV events occur under optimal therapy (i.e., controlled blood pressure, controlled hyperlipidemia, etc.). Guidelines indicate that statins continue to provide the strongest level LDLC reduction and protection against CV events; however, in those who do not tolerate statin therapy, use of other anti-hyperlipidemic therapy is appropriate to reduce LDL.
- V. Although colchicine 0.6mg tablet has not specifically been studied in the setting of CV prevention, this is likely due to the lack of availability of this formulation in the geography of the clinical trial (i.e., Europe). There is no anticipated clinically meaningful difference in the effect of colchicine 0.5mg (Lodoco) compared to 0.6mg; therefore, the off-label use of colchicine 0.6mg tablets is required as cost-effective step therapy.

## **Investigational or Not Medically Necessary Uses**

- I. Colchicine (Lodoco) has not been FDA-approved, or sufficiently studied for safety and efficacy for the conditions or settings listed below:
  - A. Gout
    - i. Colchicine 0.6mg (Colcrys) is currently FDA-approved for the treatment of gout. Although there is no anticipated clinically meaningful difference in the effect of



colchicine 0.5mg (Lodoco) compared to 0.6mg, therapies are only considered medically necessary when prescription drug or prescription drug dose recommended for this condition is cost-effective compared to alternative interventions, including no intervention. Since colchicine 0.6mg tablets are considered a cost-effective therapy, use of colchicine 0.5mg (Lodoco) is considered not medically necessary for this indication.

## B. Familial Mediterranean fever

- i. Colchicine 0.6mg (Colcrys) is currently FDA-approved for the treatment of familial mediterranean fever. Although there is no anticipated clinically meaningful difference in the effect of colchicine 0.5mg (Lodoco) compared to 0.6mg, therapies are only considered medically necessary when prescription drug or prescription drug dose recommended for this condition is cost-effective compared to alternative interventions, including no intervention. Since colchicine 0.6mg tablets are considered a cost-effective therapy, use of colchicine 0.5mg (Lodoco) is considered not medically necessary for this indication.
- C. Actinic Keratosis
- D. Amyloidosis
- E. Behcet's syndrome
- F. Pericarditis, acute or recurrent
- G. Post-pericardiotomy syndrome

## **Appendix**

I. Table 1: Examples of CYP3A4 and P-gp inhibitors

Strong CYP3A4 inhibitors	Atazanavir
	Clarithromycin
	Darunavir/ritonavir
	Indinavir
	Itraconazole
	Ketoconazole
	Lopinavir/ritonavir
	Nefazodone
	Nelfinavir
	Ritonavir
	Saquinavir
	Telithromycin
	Tipranavir/ritonavir
	Amprenavir
Moderate CYP3A4 inhibitors	Aprepitant
	Diltiazem
	Erythromycin
	Fluconazole
	Fosamprenavir (prodrug of amprenavir)
	Verapamil

P-gp inhibitors	Cyclosporine
	Ranolazine

## References

- 1. LODOCO. Package inset. Agepha Pharma USA, LLC; June 2023.
- 2. Nidorf SM, Fiolet ATL, Mosterd A, et al. Colchicine in Patients with Chronic Coronary Disease. N Engl J Med. 2020;383(19):1838-1847. doi:10.1056/NEJMoa2021372
- 3. Ridker PM, Bhatt DL, Pradhan AD, et al. Inflammation and cholesterol as predictors of cardiovascular events among patients receiving statin therapy: a collaborative analysis of three randomized trials. *Lancet* 2023; 401: 1293-301.
- 4. IPD Analytics. RX Insights: Cardiovascular Lodoco for Cardiovascular Risk Reduction. Published July 2023.
- 5. Visseren FLJ, Mach F, Smulders YM, et al. 2021 ESC Guidelines on cardiovascular disease prevention in clinical practice. European Heart Journal (2021); 42, 3227-3337.
- 6. Arnett DK, Blumenthal RS, Albert MA, et al. 2019 ACC/AHA Guideline on the Primary Prevention of Cardiovascular Disease. *Circulation*. 2019; 140: e596-e646.

## **Related Policies**

Policy Name	Disease state
Proprotein Convertase Subtilisin/Kexin Type 9 (PCSK9) Inhibitor Policy	Atherosclerotic cardiovascular disease (ASCVD)
Bempedoic acid, bempedoic acid/ezetimibe (Nexletol™, Nexlizet™)	As an adjunct to diet and maximally tolerated statin therapy for the treatment of adults with established atherosclerotic cardiovascular disease who require additional lowering of LDL-C

## **Policy Implementation/Update:**

Action and Summary of Changes	Date
Policy created	09/2023



## concizumab (Alhemo®)



Policy Type: PA/SP Pharmacy Coverage Policy: UMP320

## **Description**

Concinzumab (Alhemo) is a subcutaneous tissue factor pathway inhibitor (TFPI) antagonist.

## **Length of Authorization**

Initial: 12 monthsRenewal: 12 months

## **Quantity Limits**

Product Name	Indication	Dosage Form	Quantity Limit
Routine prophylaxis to prevent or reduce the frequency of bleeding episodes in patients 12 years of age and older with Hemophilia A or Hemophilia B with factor inhibitors		60 mg/1.5 mL (40 mg/mL) prefilled pen	Initial: Loading: 1mg/kg/day (round up to the nearest package size) Maintenance: 0.2mg/kg/day
	150 mg/1.5 mL (100 mg/mL) prefilled pen 300 mg/3 mL (100 mg/mL)	Renewal:  Dose calculated on the basis of plasma level (round up to the nearest package size)  Less than 200 ng/mL: 0.25 mg/kg/day  200 to 4,000 ng/mL: 0.2 mg/kg/day	
		prefilled pen	<ul> <li>Greater than 4,000 ng/mL: 0.15 mg/kg/day</li> </ul>

## **Initial Evaluation**

- I. Concinzumab (Alhemo) may be considered medically necessary when the following criteria are met:
  - A. Member is 12 years of age or older; AND
  - B. Medication is prescribed by, or in consultation with, a hematologist; AND
  - C. Medication will not be used in combination with other agents for <u>routine prophylaxis</u> [e.g., factor replacement (Advate, Eloctate, BeneFIX, etc.), bypassing agent (NovoSeven, FEIBA, Sevenfact), non-factor replacement therapy (emicizumab-kxwh (Hemlibra)), etc.]; **AND**
  - D. Concinzumab (Alhemo) will be used as routine prophylaxis to reduce the frequency of bleeding episodes; **AND**
  - E. Clinical documentation confirming that the member has a history of inhibitors [i.e., documented high-titer inhibitor (>5 BU/mL)]; **AND**
  - F. Documentation of the member's weight; AND
  - G. A diagnosis of one of the following:
    - 1. Hemophilia A; AND



- Member has had two or more documented episodes of spontaneous bleeding; AND
- ii. Clinical documentation of intolerance or contraindication to emicizumabkxwh (Hemlibra); **OR**

## 2. Hemophilia B; AND

- i. Member has had two or more documented episodes of spontaneous bleeding; **OR** 
  - a. Member has had an inadequate response to Immune Tolerance Induction (ITI)
- II. Concizumab (Alhemo) is considered <u>investigational</u> when used for all other conditions, including but not limited to:
  - A. Concizumab (Alhemo) used in combination with other agents for routine prophylaxis [e.g., factor replacement (Advate, Eloctate, BeneFIX, etc.), bypassing agent (NovoSeven, FEIBA, Sevenfact), non-factor replacement therapy (emicizumab-kxwh (Hemlibra)), etc.]
  - B. Pediatric patients <12 years of age with hemophilia A or B
  - C. Hemophilia A without inhibitors
  - D. Hemophilia B without inhibitors
  - E. Von Willebrand disease

## **Renewal Evaluation**

- I. Member has received a previous prior authorization approval for this agent through this health plan or has been established on therapy from a previous health plan; **AND**
- II. Member is not continuing therapy based off being established on therapy through samples, manufacturer coupons, or otherwise. If they have, initial policy criteria must be met for the member to qualify for renewal evaluation through this health plan; **AND**
- III. Member has exhibited improvement or stability of disease symptoms (e.g., decreased incidence of bleeding episodes or stability of bleeding episodes relative to baseline); **AND**
- IV. Medication will not be used in combination with other agents for routine prophylaxis [i.e., factor replacement (Advate, Eloctate, BeneFIX, etc.), bypassing agent (NovoSeven, FEIBA, Sevenfact), non-factor replacement therapy (emicizumab-kxwh (Hemlibra)), etc.]; **AND**
- V. Documentation of member's weight; AND
- VI. Documentation of member's concizumab (Alhemo) plasma concentration; AND
- VII. If the previous plasma concentration was under 200 ng/mL, there is now documentation member's concizumab (Alhemo) plasma concentration is greater than or equal to 200 ng/mL

## **Supporting Evidence**

I. Concizumab (Alhemo) is a tissue factor pathway inhibitor (TFPI) antagonist FDA-approved for routine prophylaxis to prevent or reduce the frequency of bleeding episodes in patients 12 years of age and older with hemophilia A and B with inhibitors. Tissue factor pathway inhibitor (TFPI) is an anticoagulation protein that regulates the extrinsic coagulation cascade by inactivating the protease functions of FXa/FVIIa/TF complex. When TFPI activity is blocked, the extrinsic coagulation cascade continues to work without requiring amplification by FVIII/FIX whose normal plasma levels are reduced in hemophilia.

- II. The efficacy and safety of concizumab (Alhemo) has not been studied in a pediatric population less than 12 years of age. Current FDA approval is limited to those 12 years of age and older.
- III. Hemophilia A (factor VIII deficiency) and hemophilia B (factor IX) are X-linked inherited coagulation factor deficiencies that result in lifelong bleeding disorders. The availability of factor replacement products has dramatically improved care for those with hemophilia A and B. The severity of an individual's hemophilia is determined by the amount of clotting factor present. Plasma levels of FVIII or FIX < 40% are indicative of hemophilia; however, hemophilia A and B are classified moderate when factor levels are 1% to < 5%, and severe when factor levels are < 1%. Joint bleeds are the most frequent bleeding experienced by people with hemophilia of all severities (70-80%) which can lead to deformity, arthropathy, and irreversible joint damage leading to decreased mobility. Given the complexities of diagnosis and treatment of hemophilia A and B, supervision of treatment by a hematologist is required.
- IV. Typical hemophilia therapies include factor replacement with clotting factor concentrates (CFCs). For some patients treated with CFCs, neutralizing antibodies (i.e., inhibitors) develop in response to repeated exposure to exogenous factor products. Inhibitors are most commonly developed in patients with severe hemophilia A (30%). Incidence of inhibitor development in mild and moderate hemophilia A and hemophilia B populations are lower at 5% and 3% respectively. Inhibitors can significantly increase the cost of care and make bleeding episodes more difficult to treat as high doses of CFCs or bypassing agents are needed to circumvent inhibitors.
- ٧. The World Federation of Hemophilia (WFH) guidelines recommend use of agents for both bleeding prophylaxis and control of acute breakthrough bleeds. Therapy recommendations are not sequential but rather cite the need for individualized care considering a patient's bleeding phenotype, joint status, pharmacokinetic profile, and preference. Medications include factor replacement with clotting factor concentrates (CFCs) (i.e., standard half-life (SHLs) for FVIII for hemophilia A and FIX for hemophilia B), long-acting CFCs (i.e., extended half-life (EHLs)), nonfactor, and gene therapies. The frequency of injections varies but overall injection burden is high. The WFH split treatment recommendations for hemophilia A with inhibitors (HAwI) and hemophilia B with inhibitors (HBwI) based on whether the inhibitor is low-responding or highresponding. The WFH recommends FVIII concentrate for hemophilia A patients with lowresponding inhibitors, and a bypassing agent (recombinant factor VIIa [rFVIIa] or activated prothrombin complex concentrate) for those with high-responding inhibitors. Hemophilia B patients with low-responding FIX inhibitors, use of a FIX-containing product to treat acute bleeds is recommended. Whereas for those with high-responding FIX inhibitors, rFVIIa is preferred. Additionally, HAWI and HBWI patients may undergo immune tolerance induction (ITI) to eradicate the inhibitor and, thus, allow the patient to return to ordinary CFC replacement therapies. The basic approach used by ITI is to give large doses of FVIII for FIX, often daily, for months or years. The relative success rate of ITI can be low and is only guideline recommended for HAwl though it can be used in HBwl. For patients with hemophilia A who develop persistent low responding inhibitors, the WFH suggests that immune tolerance induction ITI be considered. Guidelines have not been updated to include concizumab (Alhemo).
- VI. There are varying severities of hemophilia A and B depending on the level of factor produced by the patient, these are divided into the following per the International Society on Thrombosis and Hemostasis (ISTH):
  - Severe: <1% factor activity (<0.01 IU/mL)
  - Moderate: Factor activity level ≥ 1% of normal and ≤ 5% of normal (≥ 0.01 and ≤ 0.05 IU/mL)



- Mild: Factor activity level >5% of normal and < 40% of normal (> 0.05 and < 0.40 IU/mL)</li>
- VII. There is a lack of strong scientific evidence from randomized controlled trials supporting the efficacy and safety of multiple agents for routine prophylaxis used in combination. Therefore, use of concizumab (Alhemo) in combination with other agents for routine prophylaxis [i.e., factor replacement (Advate, Eloctate, BeneFIX, etc.), bypassing agent (NovoSeven, FEIBA, Sevenfact), non-factor replacement therapy (emicizumab-kxwh (Hemlibra)), etc.] is not allowable per policy. There is a lack of head-to-head trials showing superior safety or efficacy comparing concizumab (Alhemo) to other prophylactic agents for the treatment of hemophilia A or B. Given the known safety, established efficacy, and cost-effectiveness of these therapies, prior prophylaxis with emicizumab-kxwh (Hemlibra) remains the preferred specialty agents by this plan due to efficacy, safety, and cost. Concizumab (Alhemo) is specifically more costly than other agents, despite not having any evidence of improved clinical efficacy or safety.
- VIII. Concizumab (Alhemo) was studied in the explorer7 trial a Phase 3, open-label, study of 133 adolescent and adult participants with hemophilia A or B with documented history of inhibitor (≥ 0.6 BU). However, only arms 1 and 2 (N=52) were included in the primary efficacy analysis. Previous use of on-demand (OD) therapy with a bypassing agent was required prior to enrollment and participants continued bypassing agents as OD throughout the trial. The mean age was 29 years (range 12 to 79), 80 (60%) with hemophilia A and 53 (40%) with hemophilia B. The primary outcome was a reduction of treated bleeding episodes between concizumab (Alhemo) prophylaxis (arm 2) and no prophylaxis (arm 1).
- IX. The results of the explorer7 clinical trial showed that concizumab (Alhemo) prophylaxis demonstrated statistical superiority over treatment with placebo as measured by a reduction in the annualized bleeding rate (ABR). The estimated mean ABR was 1.7 for patients receiving concizumab (Alhemo) prophylaxis and 11.8 for patients not on prophylaxis. Patient reported outcomes did not significantly differ between arms 1 and 2 with respect to bodily pain and physical functioning scores on the 36-Item Short-Form Health Survey (SF-36v2). Patients receiving concizumab (Alhemo) prophylaxis reported improved HRQoL after 24 weeks compared with those receiving no prophylaxis as determined by an estimated treatment difference of 22.6 (95% CI, –42.5; –2.7) points in the Haem-A-QoL total score.
- X. While the explorer7 clinical trial was able to show a reduction in bleeding events as compared to placebo there are remaining limitations and unknowns. Specifically, the small sample size of the randomized treatment arms, open-label trial design, insufficient long-term safety data, and lack of comparative efficacy data to other prophylactic hemophilia products. Balancing these concerns there is a need for additional therapies for those with HAwl and HBwl. Inhibitors significantly increase the cost of care and have a negative effect on morbidity and mortality as bleeding episodes become more difficult to treat as compared to those without inhibitors. Therefore, the addition of a once daily, subcutaneous, non-factor therapy could be beneficial to those requiring high doses of factor as well as lessening IV injection burden. Thus, the quality of evidence is considered moderate.
- XI. Concizumab (Alhemo) was not directly compared with prophylaxis with emicizumab-kxwh (Hemlibra) therapy for the treatment of hemophilia A. Balancing long-term safety data, efficacy, and costs of alternative therapies compared to concizumab (Alhemo), treatment with emicizumab-kxwh (Hemlibra), when applicable, is required.
- XII. For individuals who have had more than one bleeding episode (e.g., two or more bleeds into a target joint, evidence of joint disease by physical exam or radiography), prophylaxis may be appropriate to prevent further morbidity, regardless of factor activity level. Use of on demand

- therapy in those with mild-to-moderate disease with less than two instances of spontaneous bleeding is considered clinically appropriate for the management of hemophilia.
- XIII. Per the prescribing information maintenance of concizumab (Alhemo) plasma concentration above 200 ng/mL is important to decrease the risk of bleeding episodes. If concizumab (Alhemo) plasma concentration remains below 200 ng/mL at two consecutive measurements, the benefits of continued Alhemo treatment should be evaluated versus the potential risk of bleeding events, and alternative therapies if available should be considered.
- XIV. The recommended dosing regimen for concizumab (Alhemo) is as follows:
  - Day 1: Loading dose of 1 mg/kg
  - Day 2: Once-daily dose of 0.2 mg/kg until individualization of maintenance dose (see below)
    - i. Four weeks after initiation of treatment: For dose optimization measure concizumab-mtci plasma concentration by Concizumab Enzyme-Linked Immunosorbent Assay (ELISA) prior to administration of next scheduled dose. An FDA-authorized test for the measurement of concizumab-mtci concentration in plasma is not currently available.
  - Once the concizumab-mtci concentration result is available, individualize the maintenance dose of Alhemo. No later than 8 weeks after initiation of treatment, based on the following concizumab-mtci- plasma concentrations:
    - i. Less than 200 ng/mL: adjust to a once-daily dose of 0.25 mg/kg
    - ii. 200 to 4,000 ng/mL: continue once-daily dose of 0.2 mg/kg
    - iii. Greater than 4,000 ng/mL: adjust to a once-daily dose of 0.15 mg/kg
  - The calculated dose is rounded off to the nearest injectable dose as follows:
    - i. 60 mg/1.5 mL (40 mg/mL) in increments of 0.4 mg (brown label)
    - ii. 150 mg/1.5 mL (100 mg/mL) in increments of 1 mg (gold label)
    - iii. 300 mg/3 mL (100 mg/mL) in increments of 1 mg (white label)

## **Investigational or Not Medically Necessary Uses**

- I. Concizumab (Alhemo) has not been FDA-approved, or sufficiently studied for safety and efficacy for the conditions or settings listed below:
  - A. Concizumab (Alhemo) used in combination with other agents for routine prophylaxis [i.e., factor replacement (Advate, Eloctate, BeneFIX, etc.), bypassing agent (NovoSeven, FEIBA, Sevenfact), non-factor replacement therapy (emicizumab-kxwh (Hemlibra)), etc.]
    - i. Use of dual therapies for routine prophylaxis have not been evaluated for safety and efficacy.
  - B. Pediatric patients <12 years of age with hemophilia A or B
    - i. Clinical trial data is currently limited to adult and adolescent patients 12 years of age and older.
  - C. Hemophilia A & B without inhibitors
    - i. The published efficacy data from the explorer7 trial only consisted patients with documented inhibitors. Clinical trials (explorer8) are still ongoing to determine the safety and efficacy of concizumab (Alhemo) in those without inhibitors. A decision on an indication in patients without inhibitors is anticipated July 2025.
  - D. Von Willebrand disease



## **Appendix**

The recommended dosing regimen for concizumab (Alhemo) is as follows:

- Day 1: Loading dose of 1 mg/kg
- Day 2 onward: Once-daily dose of 0.2 mg/kg until individualization of maintenance dose (see below)
  - Four weeks after initiation of treatment: For dose optimization measure concizumabmtci plasma concentration by Concizumab Enzyme-Linked Immunosorbent Assay (ELISA) prior to administration of next scheduled dose. An FDA-authorized test for the measurement of concizumab-mtci concentration in plasma is not currently available.
- Once the concizumab-mtci concentration result is available, individualize the maintenance dose of Alhemo. No later than 8 weeks after initiation of treatment, based on the following concizumab-mtci- plasma concentrations:
  - Less than 200 ng/mL: adjust to a once-daily dose of 0.25 mg/kg
  - 200 to 4,000 ng/mL: continue once-daily dose of 0.2 mg/kg
  - o Greater than 4,000 ng/mL: adjust to a once-daily dose of 0.15 mg/kg
- The calculated dose is rounded off to the nearest injectable dose as follows:
  - o 60 mg/1.5 mL (40 mg/mL) in increments of 0.4 mg (brown label)
  - o 150 mg/1.5 mL (100 mg/mL) in increments of 1 mg (gold label)
  - o 300 mg/3 mL (100 mg/mL) in increments of 1 mg (white label)

## **References**

- 1. Alhemo. Package Insert. Novo Nordisk, Inc; December 2024.
- 2. Overview of the explorer Clinical Development Program for Concizumab. Novo Nordisk. January 13, 2025.
- Matsushita T, Shapiro A, Abraham A, Angchaisuksiri P, Castaman G, Cepo K, d'Oiron R, Frei-Jones M, Goh AS, Haaning J, Hald Jacobsen S, Mahlangu J, Mathias M, Nogami K, Skovgaard Rasmussen J, Stasyshyn O, Tran H, Vilchevska K, Villarreal Martinez L, Windyga J, You CW, Zozulya N, Zulfikar B, Jiménez-Yuste V; explorer7 Investigators. Phase 3 Trial of Concizumab in Hemophilia with Inhibitors. N Engl J Med. 2023 Aug 31;389(9):783-794.
- 4. Tran H, von Mackensen S, Abraham A, Castaman G, Hampton K, Knoebl P, Linari S, Odgaard-Jensen J, Neergaard JS, Stasyshyn O, Thaung Zaw JJ, Zulfikar B, Shapiro A. Concizumab prophylaxis in persons with hemophilia A or B with inhibitors: patient-reported outcome results from the phase 3 explorer7 study. Res Pract Thromb Haemost. 2024 Jun 17;8(4):102476.
- 5. Srivastava A, Santagostino E, Dougall A, et al. WFH Guidelines for the Management of Hemophilia, 3rd edition. Hemophilia. 2020: 26(Suppl 6): 1-158.
- 6. Meeks SL, Batsuli G. Hemophilia and inhibitors: current treatment options and potential new therapeutic approaches. Hematology Am Soc Hematol Educ Program. 2016 Dec 2;2016(1):657-662.
- 7. Novo Nordisk. FDA approves Alhemo® injection as once-daily prophylactic treatment to prevent or reduce the frequency of bleeding episodes for adults and children 12 years of age and older with hemophilia A or B with inhibitors. Novodordisk.com. December 20, 2024. Accessed January 23, 2025. <a href="News detailshttps://www.novonordisk-us.com/media/news-archive/news-details.html?id=915084">News details.html?id=915084</a>

## **Related Policies**

Policies listed below may be related to the current policy. Related policies are identified based on similar indications, similar mechanisms of action, and/or if a drug in this policy is also referenced in the related policy.

Policy Name	Disease state
emicizumab-kxwh (Hemlibra®) –	Routine prophylaxis to prevent or reduce the frequency of bleeding
Hemophilia A	episodes in adult and pediatric patients ages newborn and older with
	hemophilia A with or without factor VIII inhibitors
Standard Half-life Factor VIII Products –	On-demand Treatment
Hemophilia A	Routine Prophylaxis

	Perioperative Management
Standard Half-life Factor IX Products –	Control and prevention of bleeding episodes
	Perioperative management
Hemophilia B	Routine Prophylaxis
	Control and prevention of bleeding – Hemophilia A or B with
	inhibitors
	Routine prophylaxis – Hemophilia A or B with inhibitors
	Perioperative management – Hemophilia A or B with inhibitors
	Control and prevention of bleeding episodes – Acquired hemophilia
Bypassing Agents – Hemophilia A & B	Control and prevention of bleeding episodes – Factor VII deficiency
	Control and prevention of bleeding episodes – Glanzmann's
	Thrombasthenia
	Perioperative management – acquired hemophilia
	Perioperative management – factor VII deficiency
	Perioperative management – Glanzmann's Thrombasthenia
Fixture dead Half life Feeten VIII Breedingto	On-demand Treatment
Extended Half-life Factor VIII Products –	Routine Prophylaxis
Hemophilia A	Perioperative Management
5	On-demand Treatment
Extended Half-life Factor IX Products – Hemophilia B	Routine Prophylaxis
	Perioperative Management
	Routine prophylaxis to prevent or reduce the frequency of bleeding
marstacimab (Hympavzi™)	episodes in patients 12 years of age and older with Hemophilia A or
	Hemophilia B without factor inhibitors
Fitusiran (Qfitlia)	Routine prophylaxis to prevent or reduce the frequency of bleeding
	episodes in adult and adolescent (≥12 years old) patients with
	hemophilia A or B with or without inhibitors

## **Policy Implementation/Update:**

Action and Summary of Changes	Date	
Policy created	05/2025	



# Continuous Glucose Monitoring Systems UMP POLICY



## Policy Type: PA/SP Pharmacy Coverage Policy: UMP107

#### **Description**

Continuous Glucose Monitors (CGMs) are blood glucose monitoring systems used to manage patients with diabetes mellitus that are insulin dependent.

#### **Length of Authorization**

Dexcom and Freestyle Libre CGM products

Initial: Length of benefitRenewal: Length of benefit

• All other CGM products (e.g. Medtronic, Eversense, etc.)

Initial: 12 monthsRenewal: 12 months

#### **Quantity Limits**

Product Name	Indication	Dosage Form	Quantity Limit
Dexcom G6	Diabetes Mellitus	System meter	1 meter per 365 days
		Transmitter	1 transmitter per 90 days
		Sensors	3 sensors (1 kit) per 30 days
Dexcom G7		System meter	1 meter per 365 days
		Sensors	3 sensors (1 kit) per 30 days
Franctula Libra		Reader	1 reader per 365 days
Freestyle Libre		Sensor (14 day)	2 sensors per 28 days
Freestyle Libre 3- Plus Sensor		Sensor (15 day)	2 sensors per 30 days
Medtronic		Transmitter	1 transmitter per 365 days
Guardian CGM		Sensor	5 sensors per 30 days
Eversense CGM		Transmitter	1 transmitter per 365 days
system	system		1 sensor per 90 days

#### **Initial Evaluation**

- I. **Dexcom** and **Freestyle Libre CGM products** may be considered medically necessary when the following criteria are met:
  - A. Member is less than 19 years of age; OR
  - B. Member is 20 years of age or older with diagnosis of one of the following:
    - 1. Type I Diabetes; OR
    - 2. Type II Diabetes; AND
      - i. Unable to achieve A1c goal despite adherence to an appropriate glycemic management plan; **AND** 
        - a. Member is currently on intensive insulin therapy; AND
        - b. Member is testing glucose more than 4 times per day; OR



Washington State Rx Services is administered by

- ii. Experiencing one or more severe (blood glucose < 50 mg/dl or symptomatic) episodes of hypoglycemia despite adherence to an appropriate glycemic management plan (e.g. frequent adjustments in medication regimen; testing blood glucose 4 or more times per day); OR
- iii. Unable to recognize, or communicate, symptoms of hypoglycemia; OR

#### 3. Diabetes in pregnancy; AND

- Type II Diabetes with use of insulin prior to pregnancy; OR
- ii. Type II or gestational diabetes requiring insulin therapy during pregnancy due to uncontrolled blood glucose (e.g HbA1c above target, hyperglycemic or hypoglycemic episodes).
- II. **All other CGM products (e.g. Medtronic, Eversense, etc.)** may be considered medically necessary when the following criteria below are met:
  - A. Criteria I(A)-I(B) are met; AND
  - B. Use of Dexcom AND Freestyle Libre products have been ineffective, not tolerated, or not indicated; **OR**
  - C. Member uses an insulin pump not compatible with preferred Dexcom or Freestyle Libre CGM products (e.g Medtronic MiniMed).

#### **Renewal Evaluation**

- I. Member has received a previous prior authorization approval for this agent through this health plan; **AND**
- II. Member is not continuing therapy based off being established on therapy through samples, manufacturer coupons, or otherwise. Initial policy criteria must be met for the member to qualify for renewal evaluation through this health plan; **AND**
- III. Member has exhibited improvement or stability of disease symptoms [i.e., HbA1c within target, improved hypoglycemic awareness, or decreased hypoglycemic episodes].

#### **Supporting Evidence**

- I. In a study conducted by the Effective Health Care Program of the US Agency for Healthcare Research and Quality, where they conducted comparative effectiveness research assessing glucose monitoring (GM) methods and intensive insulin therapy methods, noted a lower A1c by 0.3% in patients who used CGM compared to conventional blood glucose monitoring (BGM). Although this method of glucose monitoring did not affect patient quality of life overall, the positive outcome of a lowered A1c was consistent in patients <18 years of age, thereby supporting the recommendation for CGM in adolescent patients and children.
- II. The 2016, the American Association of Clinical Endocrinologists and American College of Endocrinology glucose monitoring consensus recommends the use of a CGM in adults with Type 1 diabetes. In adults with type 2 diabetes, the consensus recommends a structured blood glucose management (BGM) in patients receiving insulin, sulfonylureas, or glinides (prandial glucose regulators), the consensus does not have a recommendation for the use of CGM in these patients but note that data for a CGM in patients with type 2 diabetes is limited.
- III. The American Diabetes Associated International Consensus on Use of Continuous Glucose Monitoring recommended a CGM system to patients with type 1 diabetes and patients with

- type 2 diabetes treated with intensive insulin therapy who are not achieving glucose targets, especially if the patient is experiencing problematic hypoglycemia.
- IV. In a randomized controlled trial (CONCEPTT) of CGM systems in addition to standard care on pregnant women with type 1 diabetes, the value of CGM in pregnancy was demonstrated by showing a mild improvement in A1c without an increase in hypoglycemia and reductions in large-for-gestational-age births, length of stay, and neonatal hypoglycemia.
- V. According to Dexcom, the G6 system is compatible with the t:slim X2™ Insulin Pump and Omnipod®.
  Minimed™ offers 2 insulin pump systems that are compatible with select CGMs. The Minimed™ 770G System which can be used with Medtronic products (e.g. reservoir, infusion sets, Guardian™ Link 3 Transmitter, Guardian™ Sensor 3) and Accu-Chek® Guide Link Blood Glucose Meter. On the other hand, the Minimed™ 630G insulin pump is only compatible with the
- VI. The UMP Policy for Continuous Glucose Monitoring systems aligns with the Washington Health Care Authority (HCA) Health Technology Clinical Committee (HTCC) policy. The determinations of the HTCC are required to be followed by state purchased health care programs including Uniform Medical Plan. Glucose monitoring | Washington State Health Care Authority

#### References

Contour® NEXT LINK 2.4 meter.

- 1. Bailey TS, Grunberger G, Bode BW, et al. American Association of Clinical Endocrinologists and American College of Endocrinology 2016 Outpatient Glucose Monitoring Consensus Statement. Endocr Pract. 2016;22(No. 2) 231-261.
- 2. Peters AL, Ahmann AJ, Battelino T, et al. Diabetes Technology—Continuous Subcutaneous Insulin Infusion Therapy and Continuous Glucose Monitoring in Adults: An Endocrine Society Clinical Practice Guideline. J Clin Endocrinol Metab, November 2016, 101(11):3922–3937.
- 3. Danna T, Nimri R, Battelino T, et al. International Consensus on Use of Continuous Glucose Monitoring. Diabetes Care 2017 Dec; 40(12): 1631-1640.
- 4. Dexcom G6 Integrations and Compatability. Dexcom website. Accessed December 4, 2020. <a href="https://www.dexcom.com/g6/integrations-and-compatibility#:~:text=The%20only%20available%20pump%20with,help%20manage%20type%201%20diabetes.">https://www.dexcom.com/g6/integrations-and-compatibility#:~:text=The%20only%20available%20pump%20with,help%20manage%20type%201%20diabetes.</a>
- MiniMed 630G System Support. Medtronic website. Accessed December 7, 2020.
   <a href="https://www.medtronicdiabetes.com/customer-support/minimed-630g-system-support/linking-your-pump-to-a-meter">https://www.medtronicdiabetes.com/customer-support/minimed-630g-system-support/linking-your-pump-to-a-meter</a>.
- Minimed 770G System. Medtronic website. Accessed December 7, 2020. https://www.medtronicdiabetes.com/products/minimed-770g-insulin-pump-system.
- 7. Eversense CGM system website. Accessed June 11, 2021. https://www.eversensediabetes.com/
- 8. Dexcom G7 system. Dexcom website. https://www.dexcom.com/en-us/g7-cgm-system

#### Policy Implementation/Update:

Action and Summary of Changes	Date
Updated length of authorization to length of benefit for Dexcom and Freestyle Libre CGM	01/2025
Added freestyle libre 3 plus sensor	06/2024
Update to Medtronic sensor QL from 5 sensors in 35 days to 5/30	10/2023
Added requirement that member must test 4x/day and have intensive insulin therapy to qualify for CGM	07/2023
use	, -
Added Medtronic Gaurdian 4 to the policy	06/2023
Effective 04/01/2023: Added Dexcom G7 CGM system to policy	03/2023
Updated language to better capture intent; updated non-preferred criteria to be more encompassing to all non-formulary products	08/2022
Added Eversense CGM system to policy under non-preferred status	07/2021

12/2020 Policy created



## crinecerfont (Crenessity™) **#** ArrayRx



**UMP POLICY** 

Policy Type: PA/SP Pharmacy Coverage Policy: UMP322

#### Description

Crinecerfont (Crenessity) is a selective corticotropin-releasing factor (CRF) type 1 receptor antagonist orally administered twice daily.

#### **Length of Authorization**

Initial: Six months Renewal: 12 months

#### **Quantity Limits**

Product Name	Indication	Dosage Form	Quantity Limit
	Adjunct to glucocorticoid	25 mg capsules	
crinecerfont	replacement to control androgens in	50 mg capsules	60 capsules/30 days
(Crenessity)	adults and pediatrics with classic	100 mg capsules	
	congenital adrenal hyperplasia (CAH)	50 mg/mL solution	120 mL/30days

#### **Initial Evaluation**

- Crinecerfont (Crenessity) may be considered medically necessary when the following criteria are met:
  - A. Member is 4 years of age or older; **AND**
  - B. Medication is prescribed by, or in consultation with, an endocrinologist; AND
  - C. A diagnosis of classic 21-hydroxylase deficiency congenital adrenal hyperplasia (CAH) confirmed by one of the following:
    - 1. Positive newborn screening; OR
    - 2. Positive laboratory testing (e.g., Elevated 17-hydroxyprogesterone (17-OHP) level, positive CYP21A2 genotype, cosyntropin stimulation test, etc.); AND
  - D. Member is currently taking long-term (> 6 months), supraphysiological glucocorticoid treatment for congenital adrenal hyperplasia (e.g., hydrocortisone, prednisone, prednisolone, methylprednisolone, dexamethasone); AND
  - E. Provider attestation that medication will be used as adjunctive treatment with glucocorticoid replacement therapy; AND
  - F. Provider attestation that the medication will not be used in combination with a strong CYP3A4 or CYP2B6 inducer(s) (e.g., carbamazepine, phenobarbital, valproic acid, phenytoin, rifampin, ritonavir); OR
    - 1. Provider attestation that the appropriate dose adjustment will be made while using a strong CYP3A4 or CYP2B6 inducer(s)
- II. Crinecerfont (Crenessity) is considered investigational when used for all other conditions, including but not limited to:



- A. Crinecerfont (Crenessity) is used in conditions other than classic CAH that require long-term glucocorticoid therapy.
- B. Non-classic CAH
- C. Crinecerfont (Crenessity) used in classic CAH not due to 21-hydroxylase deficiency

#### **Renewal Evaluation**

- I. Member has received a previous prior authorization approval for this agent through this health plan or has been established on therapy from a previous health plan; **AND**
- II. Member is not continuing therapy based off being established on therapy through samples, manufacturer coupons, or otherwise. If they have, initial policy criteria must be met for the member to qualify for renewal evaluation through this health plan; **AND**
- III. Member has exhibited improvement or stability of disease symptoms [e.g., reduction in glucocorticoid dose, reduction in 17-hydroxyprogesterone (17-OHP) level, reduction in androstenedione level]; **AND**
- IV. Provider attestation that the member will continue to use crinecerfont (Crenessity) in combination with glucocorticoid replacement therapy; **AND**
- V. Provider attestation that the medication will not be used in combination with a strong CYP3A4 or CYP2B6 inducer(s) (e.g., carbamazepine, phenobarbital, valproic acid, phenytoin, rifampin, ritonavir); **OR** 
  - Provider attestation that the appropriate dose adjustment will be made while using a strong CYP3A4 or CYP2B6 inducer(s)

#### **Supporting Evidence**

- I. Crinecerfont (Crenessity) is a selective corticotropin-releasing factor (CRF) type 1 receptor antagonist, FDA-approved as adjunct therapy with glucocorticoid replacement in patients with classic congenital adrenal hyperplasia (CAH) due to a 21-hydroxylase deficiency. The CAHtalyst trial did not enroll any participants under 4 years old; therefore, there is no efficacy and safety data supporting the use of crinecerfont (Crenessity) in this population.
- II. In the United States, all newborns are screened for 21-hydroxylase deficiency CAH between two to four days after birth. According to 2018 guidelines from the Endocrine Society (ES), a referral to a pediatric endocrinologist is recommended if an infant has a positive newborn screening for CAH.
- III. Evaluation of cosyntropin stimulation testing can be done to confirm the diagnosis after positive newborn screening. In symptomatic patients beyond infancy, screening of early-morning baseline serum 17-OHP levels is recommended, and typically done using liquid chromatography-tandem mass spectrometry. For patients with borderline 17-OHP levels, a complete adrenocortical profile is recommended after a cosyntropin stimulation test to differentiate 21-hydroxylase deficiency from other enzyme defects. Genotyping is also a diagnostic tool for patients with CAH if cosyntropin stimulation tests are ambiguous or cannot be accurately performed.
- IV. The 2018 Endocrine Society guidelines recommend hydrocortisone as the preferred first-line maintenance therapy for growing individuals with classic CAH. However, the guidelines recommend against the use of oral hydrocortisone suspension and chronic use of long-acting

- potent glucocorticoids in this population due to the increased risk of growth suppression in children. In adults with classic CAH, daily hydrocortisone and/or long-acting glucocorticoids plus mineralocorticoids are recommended. Clinical practice guidelines from the American Academy of Family Physicians (AAFP) also provide similar recommendations for first-line treatment.
- V. Crinecerfont (Crenessity) was studied in two Phase 3, multicenter, randomized, double-blind, placebo-controlled trials.
  - One trial included adults 18 years and older (CAHtalyst Adult); and the other included individual aged 2 to 17 years (CAHtalyst Pediatric). The CAHtalyst Adult trial included 182 participants, with an average age of 30 years, who received supraphysiological daily glucocorticoid dose >13 mg/m² of HC-equivalent. Participants were randomized 2:1 to receive crinecerfont (Crenessity) or placebo for 24 weeks. During treatment, baseline glucocorticoid regimen was strategically reduced to achieve the lowest glucocorticoid dose possible while still maintaining androstenedione control. The primary endpoint for the CAHtalyst Adult trial was the percentage change in the daily glucocorticoid dose from baseline to week 24 while maintaining androstenedione control. By the end of week 24, the crinecerfont (Crenessity) arm achieved a statistically significant percentage change in glucocorticoid dose compared to placebo (-27.3 vs -10.3; P<0.001).</p>
  - The CAHtalyst Pediatric trial included 103 participants, averaging 12 years of age, who received daily glucocorticoid dose >12 mg/m² of HC-equivalent. Similarly to CAHtalyst Adult trial, the glucocorticoid regimen was reduced but had a target dose of 8-10 mg/m² of HC-equivalent while maintaining androstenedione control by week 28. The primary endpoint in the pediatric trial was the change in androstenedione levels from baseline to week 4. By week 4, CAHtalyst Pediatric trial also achieved a statistically significant primary endpoint (-197 vs 71; P<0.001).
- VI. Crinecerfont (Crenessity) is the first adjunctive agent approved for the management of classic CAH. The current mainstay approach for managing classic CAH is glucocorticoid and/or mineralocorticoid replacement therapy.
- VII. The CAHtalyst trials specifically excluded concomitant therapy use of strong inducers of CYP3A4 or CYP2B6. There is no safety data from clinical trials that demonstrates appropriate concomitant use of crinecerfont (Crenessity) with certain CYP inducers. However, the FDA label includes instructions for dose adjustment with concomitant use of CYP inducers with crinecerfont (Crenessity). A dose increase of up to two times the standard recommended dose is advised when crinecerfont (Crenessity) is used in combination with a strong CYP3A4 inducer, and a dose increase of 1.5 times the standard recommended dose is advised when used in combination with a moderate CYP3A4 inducer (see appendix for examples).

**Investigational or Not Medically Necessary Uses** 

- I. Crinecerfont (Crenessity) has not been FDA-approved, or sufficiently studied for safety and efficacy for the conditions or settings listed below:
  - A. Crinecerfont (Crenessity) is used in any conditions other than classic CAH that require long-term glucocorticoid therapy.
    - i. There are no current data or investigations on the use of crinecerfont (Crenessity) in any conditions other than CAH that requires chronic glucocorticoid replacement therapy. CAHtalyst trials excluded any conditions outside CAH that require glucocorticoid dosing; thus, there is no efficacy and safety evidence to suggest clinical benefit of crinecerfont (Crenessity) in any other conditions.

#### B. Non-classic CAH

- i. Non-classic CAH is considered the mild form of the condition. Patients with non-classic CAH often exhibit mild to no symptoms or clinical presentation. The risks of treatment may outweigh the benefits in this population; thus, this indication is considered experimental and investigational at this time.
- C. Crinecerfont (Crenessity) used in classic CAH not due to 21-hydroxylase deficiency
  - i. Crinecerfont (Crenessity) was only studied in patients who have 21-hydroxylase deficiency classic CAH.
  - ii. There is a lack of evidence to support the use to crinecerfont (Crenessity) in CAH due to other enzyme deficiency.

#### **Appendix**

I. Table 1: CYP3A4 and CYP2B6 inducers

	CYP3A4 inducers	CYP2B6 inducers
Strong	Carbamazepine	Carbamazepine
inducers	Dexamethasone	Fosphenytoin
	Fosphenytoin	Nevirapine
	Lumacaftor	Phenobarbital
	Midostaurin	Phenytoin
	Mitotane	
	Phenobarbital	
	Phenytoin	
	Primidone	
	Rifampin	
	St. John's Wort	
Moderate	Bosentan	Alpelisib
inducers	Dexamethasone	Rifampin
	Efavirenz	
	Etravirine	
	Modafinil	
	Nafcillin	

<sup>\*</sup> This table includes only common examples and is not a comprehensive list.

#### References

- 1. Crenessity product dossier. Neurocrine Biosciences, Inc; August 2024.
- 2. Crenessity. Package Insert. Neurocrine Biosciences, Inc; December 2024.
- 3. Endocrine Society. Congenital Adrenal Hyperplasia Guideline Resources. September 19, 2018. Accessed February 19, 2025. Congenital Adrenal Hyperplasia Guideline Resources | Endocrine Society
- 4. Deaton, M.A, Glorioso, J.E., & Mclean, D.B. Congenital Adrenal Hyperplasia: Not Really a Zebra. *American Family Physician*. 1999;59(5):1190-1196. https://www.aafp.org/pubs/afp/issues/1999/0301/p1190.html.



- 5. Auchus RJ, Hamidi O, Pivonello R, et al. Phase 3 Trial of Crinecerfont in Adult Congenital Adrenal Hyperplasia. N Eng J Med. 2024;391:504-514. DOI: 10.1056/NEJMoa2404656.
- 6. Sarafoglou K, Kim MS, Lodish M, et al. Phase 3 Trial of Crinecerfont in Pediatric Congenital Adrenal Hyperplasia. N Eng J Med. 2024;391:493-503. DOI: 10.1056/NEJMoa2404655.
- 7. Sharma L, Momodu II, & Singh G. Congenital Adrenal Hyperplasia. National Library of Medicine. Update January 27, 2025. Accessed February 20, 2025. Congenital Adrenal Hyperplasia StatPearls NCBI Bookshelf

#### **Related Policies**

Currently there are no related policies.

#### **Policy Implementation/Update:**

Action and Summary of Changes	Date
Policy created	05/2025



# Cushing's Syndrome/Disease



## Policy Type: PA/SP Pharmacy Coverage Policy: UMP268

#### **Description**

Pasireotide diaspartate (Signifor) is a subcutaneous somatostatin analog solution that exerts its activity by binding to somatostatin receptors causing adrenocorticotropic hormone (ACTH) secretion to be inhibited thereby leading to decreased cortisol secretion.

Osilodrostat (Isturisa) is an orally administered cortisol synthesis inhibitor. It inhibits 11beta-hydroxylase (CYP11B1), the enzyme responsible for the final step of cortisol biosynthesis in the adrenal gland.

Levoketoconazole (Recorlev), the 2S,4R enantiomer of ketoconazole, is an orally administered steroidogenesis inhibitor that reduces endogenous cortisol levels.

Mifepristone (Korlym) is a cortisol receptor blocker indicated for hyperglycemia secondary to hypercortisolism in adult patients with endogenous Cushing's syndrome.

#### **Length of Authorization**

Initial: Six monthsRenewal: 12 months

#### **Quantity Limits**

Product Name	Indication	Dosage Form	Quantity Limit	
pasireotide		0.3 mg/mL ampule	60 ampules/30 days	
diaspartate		0.6 mg/mL ampule		
(Signifor®)	Cushing's Disease	0.9 mg/mL ampule		
osilodrostat		1 mg tablets	360 tablets/30 days	
(Isturisa®)		5 mg tablets	360 tablets/30 days	
levoketoconazole (Recorlev®)	Cushing's Syndrome	150 mg tablets	240 tablets/30 days	
	Hyperglycemia			
mifepristone	secondary to	300 mg tablets	120 tablets/30 days (not to exceed 20 mg/kg/day)	
(Korlym®)	hypercortisolism in			
	Cushing's syndrome			
	Provider Ac	Iministered Agents*		
		10 mg vial		
pasireotide pamoate (Signifor LAR®)	Acromegaly, Cushing's disease	20 mg vial		
		30 mg vial	1 vial/28 days	
(Significial LAN)		40 mg vial		
		60 mg vial		

<sup>\*</sup>Medical drug that requires administration by a healthcare professional and is not available for self-administration by the member, considered one of the excluded classes under the prescription benefit

#### **Initial Evaluation**



- I. Pasireotide diaspartate (Signifor) and osilodrostat (Isturisa) may be considered medically necessary when the following criteria are met:
  - A. Member is 18 years of age or older; AND
  - B. Medication is prescribed by, or in consultation with, an endocrinologist; AND
  - C. Will not be used in combination with other agents listed in this policy (e.g., pasireotide diaspartate (Signifor), osilodrostat (Isturisa), levoketoconazole (Recorlev), and/or mifepristone (Korlym)); AND
  - D. A diagnosis of **Cushing's disease** when the following are met:
    - 1. Member had inadequate response to pituitary surgical resection; **OR** 
      - i. Member is not a candidate for pituitary surgery; AND
    - 2. Treatment with TWO of the following has been ineffective, not tolerated, or all are contraindicated (\*Please note: These agents may be subject to prior authorization or step therapy and may require an additional review):
      - Ketoconazole; OR
      - ii. Cabergoline (Dostinex); OR
      - iii. Metyrapone (Metopirone)\*; OR
      - iv. Mitotane (Lysodren); AND
    - 3. The request is for pasireotide diaspartate (Signifor); OR
    - 4. The request is for osilodrostat (Isturisa); AND
      - Treatment with pasireotide diaspartate (Signifor) has been ineffective, contraindicated, or not tolerated
- II. **Levoketoconazole (Recorlev)** may be considered medically necessary when the following criteria are met:
  - A. Member is 18 years of age or older; AND
  - B. Medication is prescribed by, or in consultation with, an endocrinologist; AND
  - C. Levoketoconazole (Recorlev) will not be used in combination with osilodrostat (Isturisa), pasireotide diaspartate (Signifor), and/or mifepristone (Korlym); **AND**
  - D. A diagnosis of **Cushing's syndrome** when the following are met:
    - 1. Member had inadequate response to pituitary surgical resection; OR
      - i. Member is not a candidate for pituitary surgery; AND
    - 2. Documentation cortisol levels remained elevated despite at least a three-month trial of a therapeutic dose of oral ketoconazole; **OR** 
      - Documentation of serious adverse effect or allergy with oral ketoconazole;
         AND
    - 3. Treatment with ALL of the following has been ineffective, not tolerated, or all are contraindicated (\*Please note: These agents may be subject to prior authorization or step therapy and may require an additional review):
      - i. Cabergoline (Dostinex); AND
      - ii. Metyrapone (Metopirone)\*; AND
      - iii. Mitotane (Lysodren); AND
      - iv. Pasireotide diaspartate (Signifor)\*
- III. **Mifepristone (Korlym)** may be considered medically necessary when the following criteria are met:



- A. Member is 18 years of age or older; AND
- B. Medication is prescribed by, or in consultation with, an endocrinologist; AND
- C. Mifepristone (Korlym) will not be used in combination with osilodrostat (Isturisa), pasireotide diaspartate (Signifor), and/or levoketoconazole (Recorlev); **AND**
- D. A diagnosis of hyperglycemia secondary to hypercortisolism in members with endogenous Cushing's syndrome when the following are met:
  - 1. Member had inadequate response to pituitary surgical resection; **OR** 
    - i. Member is not a candidate for pituitary surgery; AND
  - 2. Member has a diagnosis of type 2 diabetes OR glucose intolerance; AND
    - i. Baseline hemoglobin A1c (HbA1c) has been provided in this request; AND
  - 3. Documentation cortisol levels remained elevated despite at least a three-month trial of a therapeutic dose of generic oral mifepristone tablets; **OR** 
    - Documentation of serious adverse effect or allergy with generic oral mifepristone; AND
  - 4. Treatment with ALL of the following has been ineffective, not tolerated, or all are contraindicated (\*Please note: These agents may be subject to prior authorization or step therapy and may require an additional review):
    - i. Ketoconazole; AND
    - ii. Cabergoline (Dostinex); AND
    - iii. Metyrapone (Metopirone)\*; AND
    - iv. Mitotane (Lysodren); AND
    - v. Pasireotide diaspartate (Signifor)\*
- IV. Pasireotide diaspartate (Signifor), osilodrostat (Isturisa), levoketoconazole (Recorlev), mifepristone (Korlym) are considered <u>not medically necessary</u> when criteria above are not met and/or when used for:
  - A. Hypertension associated with Cushing's syndrome
  - B. Termination of pregnancy
  - C. Induction of labor
  - D. Treatment of fungal infections
- V. Pasireotide diaspartate (Signifor), Osilodrostat (Isturisa), levoketoconazole (Recorlev), mifepristone (Korlym) are considered <u>investigational</u> when used for all other conditions, including but not limited to:
  - A. Use in combination with other agents used for Cushing's syndrome
  - B. Exogenous (latrogenic) Cushing's syndrome
  - C. Acromegaly
  - D. Pancreatic fistula, postoperative/prophylaxis
  - E. Carcinoid syndrome
  - F. Neuroendocrine tumor
  - G. VIPoma



H. Hyperglycemia secondary to Type 2 diabetes (not associated with endogenous Cushing's Syndrome)

#### **Renewal Evaluation**

- I. Member has received a previous prior authorization approval for this agent through this health plan or has been established on therapy from a previous health plan; **AND**
- II. Member is not continuing therapy based off being established on therapy through samples, manufacturer coupons, or otherwise. If they have, initial policy criteria must be met for the member to qualify for renewal evaluation through this health plan; **AND**
- III. Medication requested will not be used in combination with other agents listed in this policy (e.g., pasireotide diaspartate (Signifor), osilodrostat (Isturisa), levoketoconazole (Recorlev), and/or mifepristone (Korlym)); AND
- IV. The request is for one of the following:
  - A. Pasireotide diaspartate (Signifor); AND
    - 1. Member has exhibited improvement or stability of disease symptoms (e.g. cortisol level has decreased from baseline); **OR**
  - B. Osilodrostat (Isturisa); AND
    - 1. Member has exhibited improvement or stability of disease symptoms (e.g. cortisol level has decreased from baseline); **OR**
  - C. Levoketoconazole (Recorlev); AND
    - 1. Documentation cortisol levels remained elevated despite at least a three-month trial of a therapeutic dose of oral ketoconazole; **OR** 
      - i. Documentation of serious adverse effect or allergy with oral ketoconazole;
    - 2. Member has exhibited improvement or stability of cortisol levels and disease symptoms (e.g., improvement in cushingoid appearance, acne, hirsutism, psychiatric symptoms, body weight); **OR**
  - D. Mifepristone (Korlym); AND
    - 1. Documentation cortisol levels remained elevated despite at least a three-month trial of a therapeutic dose of generic oral mifepristone tablets; **OR** 
      - Documentation of serious adverse effect or allergy with generic oral mifepristone; AND
    - Member experienced a reduction in HbA1c from baseline; AND
    - 3. Member has exhibited improvement in Cushing's syndrome symptoms (e.g., cushingoid appearance, acne, hirsutism, psychiatric symptoms, and excess total body weight).

#### **Supporting Evidence**

I. Cushing's disease is a disorder that leads to excess cortisol (hypercortisolemia) and is usually due to a corticotropin (ACTH)-producing pituitary (Cushing's disease). In Cushing's syndrome, ACTH levels are not always elevated, and symptoms of high cortisol can be caused by corticosteroid or an adrenal tumor. Diagnosis and management of Cushing's syndrome is

Washington State Rx Services is administered by

- complex and requires confirmatory tests (e.g., urinary free cortisol (UFC), salivary cortisol) as well as close monitoring by, or in consultation with, an endocrinologist.
- II. Cushing's disease and Cushing's syndrome are caused by pathological hypercortisolism that includes demonstrable clinical features. Hallmark symptoms of high levels of cortisol include clinical features such as weight gain, hypertension, high blood glucose, and depression. The goals of treatment are to eliminate its primary cause and achieve remission so as to eliminate the associated signs, symptoms, and comorbidities and to improve quality of life (QOL).
- III. According to the Endocrine Society Clinical Practice Guidelines and Pituitary Society Consensus Guidelines for Cushing's disease, first line treatment for excess cortisol production due to Cushing's syndrome is transsphenoidal surgery (TSS) regardless of the cause. Although surgical treatment is optimal with a success rate of 80-85%, second-line medical therapy is often required when surgery is delayed, contraindicated, or unsuccessful. Repeat TSS is indicated in patients with recurrent Cushing's syndrome symptoms and have evidence of residual visible tumor on MRI. There is low quality evidence recommending systemic therapy to treat Cushing's syndrome in the pre-operative setting. Pre-operative therapy with systemic treatment or targeted radiation may be considered for patients with aggressive Cushing's syndrome, defined as those with life-threatening severe clinical features to rapidly reduce or stabilize cortisol levels.
- IV. Systemic therapy options for Cushing's consist of steroidogenesis inhibitors (i.e., ketoconazole, metyrapone, mitotane, osilodrostat, etomidate), pituitary-directed agents (i.e., cabergoline, pasireotide), and glucocorticoid antagonists (i.e., mifepristone). Only levoketoconazole (Recorlev), osilodrostat (Isturisa), and pasireotide (Signifor) are FDA-approved to treat Cushing's in patients which pituitary surgery is not an option or has not been curative. Ketoconazole, metyrapone, mitotane, etomidate, and cabergoline are used off-label.
- V. Guidelines recommend steroidogenesis inhibitors (i.e., ketoconazole, osilodrostat, metyrapone, etomidate) as first-line pharmacologic therapy following non-curative surgery or in patients for whom surgery was not an option. Among these therapies, ketoconazole is strongly recommended due to ease of dose titration and availability. Efficacy of ketoconazole in Cushing's syndrome is based on several retrospective trials that report UFC normalization in 45-50% of patients. IV anesthetic, etomidate, has a rapid onset of action, but use is limited to acute treatment of severe hypercortisolism due to Cushing's syndrome. Second-line systemic therapies may include any of the remaining agents (i.e., pituitary-directed agents, glucocorticoid antagonists, etc.) as treatment selection is individualized based on severity of disease, clinical manifestations, cost, drug accessibility, and safety profile. As of February 2023, guidelines have not been updated with regard to place in therapy for osilodrostat (Isturisa) or levoketoconazole (Recorlev) for the treatment of Cushing's syndrome.
- VI. Guidelines do not specify a preferred treatment algorithm, nor do they indicate that treatment failure to one agent precludes treatment with another agent in the same class. The Pituitary Society guidelines recommend switching therapies when cortisol levels remain elevated despite treatment on maximum tolerated dose for 2-3 months.
- VII. There is a lack of head-to-head trials showing superior safety or efficacy comparing levoketoconazole to ketoconazole, cabergoline (Dostinex), metyrapone (Metopirone), mitotane (Lysodren), or pasireotide diaspartate (Signifor). Given the known safety, established efficacy, and cost-effectiveness of these therapies, pasireotide diaspartate (Signifor) remains the



- preferred specialty agent by this plan due to efficacy, safety, and cost. Osilodrostat (Isturisa), levoketoconazole (Recorlev), and mifepristone (Korlym) are significantly more costly than pasireotide diaspartate (Signifor), despite not having any evidence of improved clinical efficacy or safety.
- VIII. The safety and efficacy of pasireotide diaspartate (Signifor), osilodrostat (Isturisa), levoketoconazole (Recorlev), and mifepristone (Korlym) has been studied in patients 18 years of age or older, and there is no published data to support its use in pediatric patients.
- IX. The efficacy of pasireotide was demonstrated in a 12-month, randomized, Phase III study. The study looked at 162 patients with Cushing's disease with persistent or recurrent disease despite pituitary surgery or new patients whom surgery was not indicated or who had had refused surgery. Cushing's disease was defined by a mean 24-hour urinary free cortisol (UFC) level of at least 1.5 times the upper limit of the normal range (ULN). Patients enrolled were randomized to receive pasireotide at 0.6 mg twice daily (n = 82) or 0.9 mg twice daily (n = 80). Three months after randomization patients were reassessed for efficacy, which was defined as having a 24-hour UFC ≤2.0 ULN or equal to their baseline values. If they were considered responders they were continued at their randomized dose until month six. If the patient did not fall into those responder parameters the patient and provider were unblinded and their dose was increased by 0.3 mg bid. At month six all the patients were transferred into the open label portion of the study, where their dose of pasireotide could be increased (to a max of 1200 mg bid) to achieve UFC under the upper limit of the normal range. At this time doses could also be decreased if needed for adverse events.
  - The primary outcome was the proportion of patients who achieved normalization of mean 24-hour UFC levels (UFC ≤ULN) after 6 months of treatment without a dose increase of pasireotide. Secondary outcomes included signs and symptoms of Cushing's disease including morning cortisol levels, blood pressure, LDL and weight changes (please review study for others).
  - Results showed after 6 months, 15% (12 patients) and 26% (21 patients) of patients in the 0.6 mg and 0.9 mg groups respectively reached the primary endpoint (normalization of mean 24-hour urinary free cortisol UFC levels). Secondary outcomes also showed statistically significant changes including: diastolic blood pressure: –3.7 mm Hg P=0.03, LDL cholesterol: –15 mg/deciliter P<0.001 and weight: –6.7 kg P<0.001.
  - The open label portion of the study showed continuing benefits with 13% of patients in the 0.6 mg group and 25% of those in the 0.9 mg group had urinary free cortisol levels at or below the upper limit of the normal range at month 12.
- X. The safety and efficacy of osilodrostat (Isturisa) was assessed in one 48-week, prospective, multicenter, open-label, phase III trial with a double-blind, placebo-controlled, randomized withdrawal period in 137 patients with Cushing's disease for whom pituitary surgery is not an option or has not been curative. The trial included patients who were previously treated (87.6% had previous pituitary surgery and 74.5% had previous medical therapy for Cushing's disease, including ketoconazole, metyrapone, cabergoline, and pasireotide (Signifor/Signifor LAR).
  - The primary efficacy outcome was the proportion of patients maintaining complete response a mean urinary free cortisol (mUFC) ≤ upper limit of normal (ULN) without a dose increase during the randomized withdrawal period at week 34. At the time of

- the randomization (Week 26) all (100%) randomized patients were biochemically controlled (mUFC ≤ ULN).
- At the end of the 8-week randomized withdrawal period (Week 34 of study), the complete response rate in the osilodrostat (Isturisa) group dropped to 86.1% but was higher than that in the placebo group (29.4%).
- About 53% of patients met the key secondary endpoint, the proportion of patients with mUFC≤ULN at week 24 (end of open-label osilodrostat treatment period 2) without dose-up titration weeks 13-24.
- Most common adverse reactions (incidence >20%) were adrenal insufficiency, fatigue, nausea, headache, and edema.
- Although osilodrostat (Isturisa) showed a statistically significant improvement in the control of the cortisol levels, clinical significance, durability of response, meaningfulness of these results are unknown and the quality of evidence is low.
- XI. Ketoconazole is a racemic mixture of two enantiomers, one of which is levoketoconazole. Levoketoconazole (Recorlev) is the pure (2S, 4R) enantiomer and is FDA approved for the treatment of endogenous hypercortisolemia in adult patients with Cushing's syndrome for whom pituitary surgery is not an option or has not been curative.
- XII. Levoketoconazole (Recorlev) has not been evaluated against ketoconazole for the treatment of hypercortisolemia in patients with Cushing's syndrome, therefore comparative safety and efficacy remain uncertain. However, the chemical entity in ketoconazole is the same as levoketoconazole (Recorlev); therefore, both products are expected to produce a similar efficacy and safety profile for the treatment of endogenous hypercortisolemia in adult patients with Cushing's syndrome, even in the absence of an FDA-labeled indication for ketoconazole. Furthermore, medical necessity for levoketoconazole (Recorlev) is limited to members that have a documented serious intolerance (e.g., allergy reaction, serious adverse event, life-threatening reaction that required hospitalization) or treatment failure with generic oral ketoconazole. If a member has a contraindication to ketoconazole, it is presumed that treatment with levoketoconazole would also be contraindicated, given similar warnings and side effect profile.
- XIII. Levoketoconazole (Recorlev) has been studied in two phase 3 studies for the treatment of endogenous hypercortisolemia in adult patients with Cushing's syndrome for whom pituitary surgery is not an option or has not been curative.
  - The SONICS trial was a 6-month open-label, single arm, dose-titration study (n=95) with a 21-week run-in period; patients who did not achieve a stable therapeutic dose during this dose titration phase did not continue in the study. The primary efficacy endpoint was the proportion of patients with normalized mean urinary free cortisol (mUFC) response of at the end of a 6-month maintenance phase without a dose increase. About 30% of patients on levoketoconazole achieved a normalized mUFC (95% CI: 21.7%- 41.2%; p=0.0154) at 6 months. Significant mean improvements in comorbidity biomarkers and clinical signs and symptoms were also seen (glucose metabolism, total cholesterol, LDL, HDL, body weight, and hirsutism (women)). Approximately 15% of patients had at least one treatment-related serious adverse event, which include reversible liver-related adverse events, QT prolongation, and adrenal insufficiency. Routine laboratory assessments showed ALT increases above the ULN in 41% of patients at any time. Notably, 51% of study participants discontinued therapy with the most common reasons being adverse events and inefficacy.

- The LOGICS trial was 6-month double-blind, randomized, placebo-controlled withdrawal and rescue/restoration study of patients who completed the SONICS trial (n=12) or were treatment-naïve (n=72). A total of 84 patients were enrolled in the study, of whom 44 entered the randomized withdrawal phase and were assigned 1:1 to placebo or levoketoconazole. The primary outcome was the proportion of patients with loss of mUFC response, which was met with a 40% loss of response in the levoketoconazole group compared to 95% of patients in the placebo group (p=0.0002). A secondary endpoint, mUFC normalization, was met with 50% of patients achieving normalized mUFC in the levoketoconazole group compared to 4.5% of patients on placebo (95% CI: 19.2-67.9; P=0.0015). Approximately 48% of patients discontinued the study before the double-blind phase due to treatment related adverse events. Additionally, 95% of patients required rescue therapy due to high mUFC levels during the randomized withdrawal phase.
- XIV. Long term safety and efficacy of levoketoconazole has not been established; however, an ongoing trial (OPTIC study) is currently evaluating long-term use of levoketoconazole in patients that have completed the SONICS and LOGICS trials.
- XV. The overall quality of evidence for levoketoconazole (Recorlev) is considered low due to openlabel study design, lack of an active or meaningful comparator given high volume of concomitant rescue therapy, and high attrition rate. While UFC is a clinically meaningful, objective endpoint correlated with improvement of hypercortisolism in Cushing's syndrome, concerns listed above limit confidence that medication is providing a clinically meaningful benefit over available treatments for Cushing's syndrome. Additionally, levoketoconazole use was associated with serious safety concerns including hepatotoxicity and QT prolongation.
- XVI. It is known that patients with Cushing's have various lab abnormalities and may develop type 2 diabetes secondary to elevated cortisol levels. The difference between mifepristone (Korlym) and the other agents for Cushing's is that mifepristone (Korlym) was evaluated for treating hyperglycemia secondary to hypercortisolism in patients with CS who have T2DM. Korlym has not been evaluated to lower cortisol levels, however mifepristone has been used off-label for this; no other drugs approved for CS have such an indication.
- XVII. Mifepristone acts as a rapid acting glucocorticoid receptor antagonist. The safety and efficacy of mifepristone (Korlym) for the treatment of endogenous Cushing's syndrome was studied in an uncontrolled, open-label, 24-week, multicenter clinical study that enrolled 50 participants. Those participants exhibited clinical and biochemical evidence of hypercortisolemia despite firstline intervention via surgical treatment and radiotherapy. Per label, the reasons for medical treatment was failed surgery, recurrence of disease, and a poor medical candidate for surgery. The study was split into two cohorts: diabetes and hypertension. The primary efficacy endpoint for the diabetes cohort was a ≥25% reduction from baseline in glucose AUC and was conducted in the modified intent-to-treat population (n=25); 15 of 25 patients (60%) were treatment responders (95% CI: 39%, 78%) and were found to have a mean A1c reduction of 1.1% at 24 weeks. As for the hypertension cohort, there were no changes in mean systolic and diastolic blood pressures at the end of the trial relative to baseline in the modified intent-to-treat population (n=21). Participants in the study showed varying degrees of improvement in Cushing's syndrome manifestations such as cushingoid appearance, acne, hirsutism, striae, psychiatric symptoms, and excess total body weight.
- XVIII. The overall quality of evidence for mifepristone (Korlym) is considered low due to open-label study design, small sample size, lack of an active or meaningful comparator, high attrition rate,

- and absence of a statistically significant different in the hypertension cohort. While reduction in glucose AUC is a clinically meaningful, objective endpoint correlated with improvement of hypercortisolism in Cushing's syndrome, concerns listed above limit confidence that medication is providing a clinically meaningful benefit over available treatments for Cushing's syndrome. In clinical trials for Signifor, Isturisa, and Recorlev, metabolic lab values, including glucose, were evaluated as secondary outcomes with improvements in glucose lowering, blood pressure, and weight. Close monitoring for severe hypokalemia, clinical signs of adrenal insufficiency, and QT prolongation may limit the use of mifepristone in clinical practice.
- XIX. Mifepristone (Korlym) has not been evaluated against generic mifepristone for the treatment of hyperglycemia secondary to hypercortisolism in Cushing's syndrome, therefore comparative safety and efficacy remain uncertain. However, the chemical entity in generic mifepristone tablets is the same as mifepristone (Korlym) therefore, both products are expected to produce a similar efficacy and safety profile for the treatment of endogenous hypercortisolemia in adult patients with Cushing's syndrome, even in the absence of an FDA-labeled indication for mifepristone. Documentation of medical necessity for mifepristone (Korlym) is required, as the recommended dose can be obtained with the generic mifepristone, providing a significant price differential (6 10x difference). Medical necessity for mifepristone (Korlym) is limited to members that have a documented serious intolerance (e.g., allergy reaction, serious adverse event, life-threatening reaction that required hospitalization) or treatment failure with generic oral mifepristone. If a member has a contraindication to mifepristone, it is presumed that treatment with mifepristone (Korlym) would also be contraindicated, given similar warnings and side effect profile.

#### **Investigational or Not Medically Necessary Uses**

- I. The agents referenced in this policy have not been FDA-approved, or sufficiently studied for safety and efficacy for the conditions or settings listed below:
  - A. Exogenous (latrogenic) Cushing's syndrome
    - i. The treatment of Cushing's syndrome due to exogenous therapy is to stop the glucocorticoid. Safety and efficacy of pasireotide diaspartate (Signifor), osilodrostat (Isturisa), levoketoconazole (Recorlev), and mifepristone (Korlym) has only been established for endogenous Cushing's (e.g. ACTH dysregulation caused by tumor, etc), there is currently limited evidence to suggest the use of the agents in this policy in the setting of exogenous (iatrogenic) Cushing's syndrome.
  - B. Agents in the policy used in combination
    - i. Approved treatments are not to be used in combination with other specialty medications listed in this policy used to treat Cushing's given lack of scientific evidence to safely recommend their use as dual therapy. Sufficient data is not currently available to support the safety and efficacy of pasireotide diaspartate (Signifor), osilodrostat (Isturisa), levoketoconazole (Recorlev), and mifepristone (Korlym) use in combination with other agents listed in these criteria. Osilodrostat (Isturisa) and Pasireotide diaspartate (Signifor) have not been studied in combination with one another or with agents used for Cushing's syndrome (levoketoconazole (Recorlev) and/or mifepristone (Korlym), etc.).



- Levoketoconazole (Recorlev) has not been studied in combination with osilodrostat (Isturisa), pasireotide diaspartate (Signifor), or mifepristone (Korlym).
- ii. In practice, ketoconazole has been used in combination with metyrapone or osilodrostat to maximize cortisol level lowering when monotherapy has been ineffective; triple therapy (ketoconazole/pasireotide/cabergoline and ketoconazole/metyrapone/mitotane) has also been used in patients with uncontrolled cortisol levels and presence of visible tumor post-resection. However, quality of evidence supporting combination use is low and there are significant safety concerns due to additive toxicity (QT prolongation, hepatotoxicity).

#### C. Acromegaly

i. Pasireotide diaspartate (Signifor) subcutaneous syringe does not carry an FDA approval in the setting of acromegaly; however, Pasireotide pamoate (Signifor LAR) product is approved in this setting. Notably, coverage of pasireotide pamoate (Signifor LAR) under the pharmacy benefit is excluded due to provider administration exclusion. Other somatostatin agents used in acromegaly include Sandostatin LAR, Sandostatin, and somatuline.

#### D. Pancreatic fistula, postoperative; prophylaxis

 Limited data evaluating pasireotide diaspartate (Signifor) demonstrated reduction in relative risk only, therefore use of pasireotide diaspartate (Signifor) for prophylaxis or postoperative treatment of pancreatic fistula is considered experimental and investigational.

#### E. Carcinoid syndrome

i. Pasireotide diaspartate (Signifor) failed to demonstrate statistically significant benefit for the treatment of carcinoid syndrome. Additionally, use is not recognized by NCCN guidelines, therefore use of pasireotide diaspartate (Signifor) for carcinoid syndrome is considered experimental and investigational.

#### F. Neuroendocrine tumor (NETS)

- i. Pasireotide diaspartate (Signifor) failed to improve symptom control or tumor response in clinical trials evaluating treatment for NETS. Additionally, use is not recognized by NCCN guidelines, therefore use pasireotide diaspartate (Signifor) for NETs is considered experimental and investigational.
- G. Vasoactive intestinal peptide tumors (VIPomas) [pancreatic neuroendocrine (islet cell) tumor, insulinoma, glucagonoma, somatostatinoma, and gastrinoma]
  - i. Pasireotide diaspartate (Signifor) failed to improve symptom control or tumor response in clinical trials evaluating treatment for VIPoma. Additionally, use is not recognized by NCCN guidelines, therefore use pasireotide diaspartate (Signifor) for VIPoma is considered experimental and investigational. Appropriate treatment options may include injectable octreotide (e.g. generic octreotide acetate, Sandostatin, Bynfezia Pen).

#### H. Treatment of fungal infections

 Safety and efficacy of levoketoconazole (Recorlev) has not been established for treating fungal infections and should not be substituted for ketoconazole when used to treat fungal infections. Additionally, drugs or interventions that a treating



licensed health care provider recommends are considered medically necessary if the level of service, intervention, or prescription drug recommended for the condition is cost-effective compared to alternative interventions. Therefore, it is considered not medically necessary.

- I. Type 2 diabetes unrelated to endogenous Cushing's Syndrome
  - Safety and efficacy of mifepristone (Korlym) has only been established for hyperglycemia secondary to hypercortisolism in members with endogenous Cushing's syndrome; therefore, hyperglycemia due to type 2 diabetes alone is considered experimental and investigational.
- J. Hypertension associated with Cushing's syndrome
  - i. In the SEISMIC clinical trial evaluating mifepristone, the hypertension cohort demonstrated no changes in mean systolic and diastolic blood pressures at the end of the trial relative to baseline in the modified intent-to-treat population (n=21). Therefore, use of mifepristone is considered not medically necessary for any symptoms outside of hyperglycemia (e.g. hypertension, weight loss, cortisol induced-psychosis) related symptoms secondary to hypercortisolism.
- K. Termination of pregnancy and induction of labor
  - i. Although the active ingredient, mifepristone, at a lower strength is indicated for both termination of pregnancy and induction of labor, mifepristone (Korylm) has not been approved by the FDA or studied in those indications. Therefore, mifepristone (Korylm) is considered not medically necessary.

#### **Appendix**

- I. Levoketoconazole (Recorlev)
  - A. The recommended initial dosing of levoketoconazole is 150 mg twice daily and dosing is titrated by 150 mg daily every 2-3 weeks until an adequate clinical response is achieved based on cortisol levels and patient tolerability. The maximum recommended dosage is 1,200 mg per day in divided doses.
  - B. Levoketoconazole (Recorlev) carries black box warning for hepatotoxicity and is contraindicated in patients with cirrhosis, elevated LFT defined as baseline AST or ALT > 3 times the upper limit of normal, acute liver disease or poorly controlled chronic liver disease, extensive metastatic liver disease, or recurrent symptomatic cholelithiasis. Cases of serious hepatoxicity were reported in patients taking levoketoconazole (Recorlev) and therefore treatment with levoketoconazole (Recorlev) is contraindicated in patients with a prior history of drug induced liver injury with ketoconazole or any azole antifungal therapy that required treatment discontinuation (serious and fatal hepatotoxicity have been reported in patients taking oral ketoconazole). Baseline liver function tests should be obtained prior to starting therapy and continuously monitored throughout treatment.
  - C. Levoketoconazole (Recorlev) also carries a black box warning for QT prolongation and is contraindicated with other drugs that prolong the QT interval, in patients with a prolonged QTcF interval of greater than 470 msec at baseline, and in patients with a history of torsade's de pointes, ventricular tachycardia, ventricular fibrillation, or long QT



syndrome (including first-degree family history). A baseline electrocardiogram (ECG) function test should be obtained prior to starting therapy.

#### References

- 1. Isturisa [Prescribing Information]. Recordati Rare Disease, Inc. Lebanon, NJ USA 08833. March 2020.
- 2. Signifor injection [Prescribing Information]. East Hanover, NJ: Novartis Pharmaceuticals Corporation; June 2020.
- 3. Recorlev [Prescribing Information]. Xeris Pharmaceuticals, Inc: Chicago, IL. December 2021.
- 4. Korlym [Prescribing Information]. Menlo Park, CA: Corcept Therapeutic, Inc. November 2019.
- 5. Fleseriu M, Auchus R, Bancos I, et al. Consensus on diagnosis and management of Cushing's disease: a guideline update. *Lancet Diabetes Endocrinol*. 2021;9(12):847-875. doi:10.1016/S2213-8587(21)00235-7
- 6. Nieman LK, Biller BM, Findling JW, et al. Treatment of Cushing's syndrome: an endocrine society clinical practice guideline. *J Clin Endocrinol Metab*. 2015;100(8):2807-2831. doi:10.1210/jc.2015-1818
- 7. Nieman LK, Biller BMK, Findling JW, et al. The diagnosis of Cushing's syndrome: an endocrine society clinical practice guideline. *J Clin Endocrinol Metab*. 2008;93(5):1526-1540.
- 8. American Association of Neurological Surgeons. Cushing's Syndrome/Disease. (n.d.). Retrieved February 14, 2022, from https://www.aans.org/en/Patients/Neurosurgical-Conditions-and-Treatments/Cushings-Disease
- 9. Colao A, Petersenn S, Newell-Price J, et al. A 12-month phase 3 study of pasireotide in Cushing's disease [published correction appears in N Engl J Med. 2012 Aug 23;367(8):780]. *N Engl J Med*. 2012;366(10):914-924. doi:10.1056/NEJMoa1105743
- 10. Vitale G, Dicitore A, Sciammarella C, et al. Pasireotide in the treatment of neuroendocrine tumors: a review of the literature. *Endocr Relat Cancer*. 2018;25(6):R351-R364. doi:10.1530/ERC-18-0010
- 11. Lacroix A, Gu F, Schopohl J, et al. Pasireotide treatment significantly reduces tumor volume in patients with Cushing's disease: results from a phase 3 study. *Pituitary*. 2020;23(3):203-211. doi:10.1007/s11102-019-01021-2
- 12. Pivonello R, Fleseriu M, Newell-Price J, et al. Efficacy and safety of osilodrostat in patients with Cushing's disease (LINC 3): a multicentre phase III study with a double-blind, randomised withdrawal phase [published correction appears in Lancet Diabetes Endocrinol. 2020 Aug 5;:]. Lancet Diabetes Endocrinol. 2020;8(9):748-761. doi:10.1016/S2213-8587(20)30240-0
- 13. Gadelha M, Bex M, Feelders RA, et al. Randomized trial of osilodrostat for the treatment of Cushing disease. *J Clin Endocrinol Metab.* 2022;107(7):e2882-e2895. doi:10.1210/clinem/dgac178
- 14. Fleseriu M, Pivonello R, Elenkova A, et al. Efficacy and safety of levoketoconazole in the treatment of endogenous Cushing's syndrome (SONICS): a phase 3, multicentre, open-label, single-arm trial [published correction appears in Lancet Diabetes Endocrinol. 2019 Nov;7(11):e22]. *Lancet Diabetes Endocrinol*. 2019;7(11):855-865. doi:10.1016/S2213-8587(19)30313-4
- 15. Zacharieva SZ, Pivonello R, Elenkova A, et al. Mon-332 safety and efficacy of levoketoconazole in the treatment of endogenous cushing's syndrome (Logics): a double-blind, placebo-controlled, withdrawal study. *Journal of the Endocrine Society*. 2020;4(Supplement\_1):MON-332.
- 16. Scaroni C, Zilio M, Foti M, et al. Glucose metabolism abnormalities in Cushing syndrome: from molecular basis to clinical management. *Endocrine Reviews*, Volume 38, Issue 3, June 2017, Pages 189–219. https://doi.org/10.1210/er.2016-1105.
- 17. Yuen KCJ, Williams G, Kushner H, Nguyen D. Association between mifepristone dose, efficacy, and tolerability in patients with Cushing syndrome. *Endocr Pract*. 2015;21(10):1087-1092.
- 18. Fleseriu M, Biller BMK, Findling JW, Molitch ME, Schteingart DE, Gross C; for SEISMIC Study Investigators. Mifepristone, a glucocorticoid antagonist, produces clinical and metabolic benefits in patients with Cushing's syndrome. *J Clin Endocrinol Metab*. 2012;97(6):2039-2049.
- 19. Neiman, LK. Medical therapy of hypercortisolism (Cushing's syndrome). In: Post TW, ed. UpToDate. UpToDate; August 29, 2022. Accessed January 17, 2023. www.uptodate.com
- 20. Newell-Price J, Pivonello R, Tabarin A, et al. Use of late-night salivary cortisol to monitor response to medical treatment in Cushing's disease. *Eur J Endocrinol*. 2020;182(2):207-217. doi:10.1530/EJE-19-0695

#### **Related Policies**

Policies listed below may be related to the current policy. Related policies are identified based on similar indications, similar mechanisms of action, and/or if a drug in this policy is also referenced in the related policy.

Policy Name	Disease state
	Acromegaly
octreotide (Sandostatin, Bynfezia Pen, Mycapssa)	Metastatic carcinoid tumor
	Vasoactive intestinal peptide tumor (VIPoma)
pegvisomant (Somavert)	Acromegaly

#### Policy Implementation/Update

Action a	ınd Summ	nary of Changes	Date	
Created	new Cush	ning's Syndrome Policy, combining Isturisa, Signifor, Recorlev, and Korlym policies: Added		
criteria t	to avoid c	ombination Cushing's agent use in initial and renewal. Updated E/I (added VIPoma),		
supporti	ing evider	nce, references. Added related policies.		
•	Isturisa	policy		
	<ul> <li>Removed documentation of baseline UFC level.</li> </ul>			
•	Korlym	policy		
	0	Updated from trial of 2 to trial of all generic available agents in Cushing's, including		
		generic mifepristone and trial of Signifor. Require documentation of medical necessity		
		for generic mifepristone in renewal criteria.		
Previous	s reviews			
•		tide diaspartate (Signifor)		
	0	Changed criteria regarding previous therapy to require treatment with two agents to		
		have been ineffective, not tolerated, or contraindicated. Updated the example for improvement or stability of disease symptoms	08/2020	
	0	Removal of UFC 24-hour urinary free cortisol level (UFC). Addition of age requirement and addition of previous trial of ketoconazole, metyrapone, or mitotane.	12/2019	
•	Mifepris	stone (Korlym)		
	0	Changed criteria regarding previous therapy to require treatment with two agents to		
		have been ineffective, not tolerated, or contraindicated. Updated renewal language to	08/2020	
		reflect new standard language. Updated supporting evidence.		
	0	Transitioned criteria to policy with the following updates: defined surgery in the policy,		
		removed pregnancy question, addition of supporting evidence, and addition of	10/2019	
		investigational diagnoses along with supporting evidence.		
Policy cr	eated			
•	Levoket	oconazole (Recorlev)	03/2022	
•	Osilodro	ostat (Isturisa)	07/2020	
•	Pasireot	tide diaspartate (Signifor)	07/2013	
•	Mifepris	stone (Korlym)	09/2012	



# Cyclin-Dependent Kinase (CDK) 4/6 Inhibitors UMP POLICY



Policy Type: PA/SP Pharmacy Coverage Policy: UMP050

### Split Fill Management\* [Applies to abemaciclib (Verzenio) ONLY]

#### **Description**

Abemaciclib (Verzenio), palbociclib (Ibrance), and ribociclib (Kisqali) are orally administered cyclin-dependent kinase 4 and 6 (CDK 4/6) inhibitors, which suppress the activity of CDK 4/6 enzymes in tumor cells leading to the inactivation of certain tumor suppressor genes.

#### **Length of Authorization**

Initial: six monthsRenewal: 12 months

#### **Quantity Limits**

Product Name	Indication	Dosage Form	Quantity Limit
	Breast cancer, HER2-	50 mg tablets	
abemaciclib (Verzenio)	negative, HR-positive,	100 mg tablets	56 tablets/28 days
abelliaciciib (verzeiiio)	advanced or metastatic;	150 mg tablets	30 tablets/20 days
	early-stage breast cancer	200 mg tablets	
	Breast cancer, HER2-	75 mg capsules/tablets	21 capsules or
palbociclib (Ibrance)	negative, HR-positive,	100 mg capsules/tablets	tablets/28 days
	advanced or metastatic	125 mg capsules/tablets	
	Early-stage breast cancer	200 mg tablet dose pack	21 tablets/28 days
ribociclib (Kisqali)	Early-stage breast cancer	400 mg tablet dose pack	42 tablets/28 days
	Breast cancer, HER2-	200 mg tablet dose pack	21 tablets/28 days
	negative, HR-positive,	400 mg tablet dose pack	42 tablets/28 days
	advanced or metastatic	600 mg tablet dose pack	63 tablets/28 days

#### **Initial Evaluation**

- I. **Abemaciclib (Verzenio), palbociclib (Ibrance), or ribociclib (Kisqali)** may be considered medically necessary when the following criteria are met:
  - A. Member is 18 years of age or older; AND
  - B. Medication is prescribed by, or in consultation with, an oncologist; AND
  - C. Member has <u>not</u> previously progressed on, or after, treatment with another cyclindependent kinase 4 and 6 (CDK 4/6) inhibitor[e.g., ribociclib (Kisqali), abemaciclib (Verzenio), palbociclib (Ibrance)]; **AND**
  - D. Member has a diagnosis of hormone receptor-positive (HR+) and human epidermal growth factor-negative (HER2-) breast cancer; **AND**
  - E. The request is for adjuvant therapy of early-stage (stage II-III) breast cancer (EBC); AND
    - The member has undergone definitive surgical resection of the primary tumor;
       AND



- The member has received or completed therapy using <u>one</u> of the following treatment modalities:
  - i. Endocrine-based therapy (e.g., fulvestrant, tamoxifen, letrozole, anastrozole, exemestane, etc.); **OR**
  - ii. Radiotherapy; **OR**
  - iii. Taxane (e.g., docetaxel, paclitaxel) and/or anthracycline (e.g., doxorubicin) based chemotherapy; **AND**
- 3. The request is for abemaciclib (Verzenio); AND
  - i. Abemaciclib (Verzenio) will be used in combination with an aromatase inhibitor (e.g., letrozole, anastrozole, exemestane) or tamoxifen; **AND**
  - ii. Treatment will not be used in combination with any additional oncology therapy; **AND**
  - iii. Provider attests the member has high-risk breast cancer based on <u>one</u> the following:
    - a. Histopathological tests showing four or more (≥ 4) axillary lymph nodes are affected (pALN N2 or N3 disease); **OR**
    - b. Histopathological tests showing one to three axillary lymph nodes are affected (N1 disease), and one of the following:
      - i. Tumor size is  $\geq$  5 cm; **OR**
      - ii. Histopathological grade 3 disease (G3); OR
      - iii. The member has a Ki-67 score ≥ 20% as determined by an FDA-approved test; **OR**
- 4. The request is for ribociclib (Kisqali); AND
  - i. Ribociclib (Kisqali) will be used in combination with an aromatase inhibitor (letrozole, anastrozole, exemestane); **OR**
  - ii. Treatment will not be used in combination with any additional oncology therapy; **AND**
  - iii. Provider attests the member is at high risk of recurrence; AND
  - iv. Member has node-positive disease (N1, N2, N3); OR
  - v. Member has no regional lymph node involvement [i.e., node-negative disease (NO)]; **AND** 
    - a. Tumor size > 5 cm (T3-T4); **OR**
    - b. Tumor size 2 5 cm (T2); AND
      - i. Histopathological grade 3 disease (G3); OR
        - 1. Histopathological grade 2 disease (G2); AND
          - a. Member is determined to be high risk via gene expression assay (e.g., Oncotype DX Breast Recurrence Score ≥ 26; genomic profiling assays (i.e., Prosigna/PAM50, MammaPrint, or EndoPredict EPclin), etc.) or Ki-67 score ≥ 20%; OR
- F. The request is for advanced (stage III) or metastatic breast cancer (stage IV); AND
  - 1. The medication is prescribed as a first line therapy; AND
    - i. Treatment will be used in combination with an aromatase inhibitor (e.g., letrozole, anastrozole, exemestane) or fulvestrant (Faslodex); **AND**

- ii. The member is postmenopausal or receiving hormone suppression (e.g., surgical ablation, suppression with gonadotropin-releasing hormone (GnRH) therapy [e.g., leuprolide], etc.); AND
- iii. The request is for abemaciclib (Verzenio) or ribociclib (Kisqali); AND
  - Medication will not be used in combination with any additional oncology therapy; OR
- iv. The request is for palbociclib (Ibrance); AND
  - Medication will not be used in combination with any additional oncology therapy; AND
    - i. Documentation that treatment with abemaciclib (Verzenio)\* or ribociclib (Kisqali)\* is contraindicated or not tolerated; OR
  - b. The request is for palbociclib (Ibrance) in combination with inavolisib (Itovebi)\* and fulvestrant (Faslodex); **AND** 
    - i. Documentation of PIK3CA mutation; AND
    - ii. Member has not previously progressed on a *PIK3CA* active agent (e.g., alpelisib [Piqray], capivasertib [Truqap]); **AND**
    - iii. Breast cancer is endocrine resistant, defined by disease progression on, or within, 12 months of completing adjuvant therapy (e.g., letrozole, anastrozole, exemestane, tamoxifen); AND
    - iv. Medication will not be used in combination with any other oncology therapy except for fulvestrant (Faslodex) and inavolisib (Itovebi)\*; OR
- 2. The medication is prescribed as second line therapy; AND
  - i. Treatment will be used in combination with fulvestrant (Faslodex); AND
  - ii. Will not be used in combination with any additional oncology therapy; AND
  - iii. The member had disease progression on, or after primary endocrine therapy (as adjuvant or first-line systemic therapy); AND
  - v. The member is postmenopausal or receiving hormone suppression (e.g., surgical ablation, suppression with GnRH therapy [e.g., leuprolide], etc.);

    AND
    - a. The request is for abemaciclib (Verzenio) or ribociclib (Kisqali); OR
    - b. The request is for palbociclib (Ibrance); AND
      - i. Documentation that treatment with abemaciclib (Verzenio)\* or ribociclib (Kisqali)\* is contraindicated or not tolerated; OR
- 3. The medication is prescribed as <u>third line or later therapy in the metastatic (stage IV, M1)</u> setting; **AND** 
  - Member had disease progression on, or after, endocrine therapy <u>and</u> systemic chemotherapy (not containing a cyclin-dependent kinase 4/6 [CDK 4/6] inhibitor) in the metastatic (stage IV) setting; **AND**
  - ii. The request is for abemaciclib (Verzenio) monotherapy



<sup>\*</sup>Please note: medications notated with an asterisk may require additional review.

- II. Abemaciclib (Verzenio), palbociclib (Ibrance) and ribociclib (Kisqali) are considered <u>investigational</u> when used for all other conditions, including but <u>not limited to</u>:
  - A. In combination with, or following progression on or after, another cyclin-dependent kinase 4/6 (CDK 4/6 inhibitor) (e.g., ribociclib [Kisqali], abemaciclib [Verzenio], palbociclib [Ibrance])
  - B. Ribociclib (Kisqali) or abemaciclib (Verzenio) in combination with inavolisib (Itovebi)
  - C. Pancreatic neuroendocrine tumors (pNET)
  - D. Ovarian or endometrial cancer
  - E. Central nervous system cancers (e.g., glioma, astrocytoma, head and neck, etc.)
  - F. Colorectal cancer
  - G. Urothelial or renal cell carcinoma
  - H. Leukemias and lymphomas
  - I. Non-small-cell lung cancer
  - J. Liposarcoma
  - K. Biliary tract carcinoma
  - L. Head and neck cancer

#### **Renewal Evaluation**

- I. Member has received a previous prior authorization approval for this agent through this health plan or has been established on therapy from a previous health plan; **AND**
- II. Member is not continuing therapy based off being established on therapy through samples, manufacturer coupons, or otherwise. If they have, initial policy criteria must be met for the member to qualify for renewal evaluation through this health plan; **AND**
- III. The medication will not be used in combination with any other oncolytic medication with the exception of an aromatase inhibitor (e.g., anastrozole, letrozole) or estrogen receptor antagonist (e.g., tamoxifen, fulvestrant (Faslodex) or palbociclib (Ibrance) in combination with inavolisib (Itovebi)\* and fulvestrant (Faslodex); AND
- IV. Member has exhibited improvement or stability of disease symptoms (e.g., decrease in tumor size, or tumor spread)

#### **Supporting Evidence**

- I. Abemaciclib (Verzenio), palbociclib (Ibrance), and ribociclib (Kisqali) were not studied in patients under 18 years of age; therefore, their efficacy and safety in the pediatric population is unknown.
- II. Many treatment options exist for advanced and metastatic breast cancer. Initial and subsequent therapies in this setting are contingent upon patient specific characteristics. Given the complexities surrounding the diagnosis and treatment options, targeted drug therapies such as cyclin-dependent kinase 4 and 6 (CDK 4/6) inhibitors should be prescribed by, or in consultation with, an oncologist.
- III. **Abemaciclib (Verzenio):** Abemaciclib (Verzenio) was evaluated as an early-stage adjuvant therapy, first-line or subsequent-line systemic chemotherapy in adult, female subjects with HR+,



<sup>\*</sup>Please note: medications notated with an asterisk may require additional review.

HER2-, advanced or metastatic breast cancer. The following studies were pivotal trials for the approved indications:

- a. MONARCH-E: Abemaciclib (Verzenio) was studied in the setting of adjuvant therapy for early-stage breast cancer with high risk of recurrence or metastasis, in an open-label, randomized, phase 3 trial (MONARCH-E) in 5,637 patients. Efficacy and safety of adding abemaciclib (Verzenio) to endocrine therapy (aromatase inhibitor or tamoxifen) was compared with conventional endocrine therapy. Abemaciclib (Verzenio) was administered for 2 years following a definitive tumor reduction surgery and chemotherapy with taxane and/or anthracycline in adjuvant or neoadjuvant setting. High risk was defined based on the following key factors: ≥ 4 pALN disease; or 1 to 3 positive ALN in the setting of a tumor of at least 5 cm or larger, or histologic grade 3 disease. A Ki-67 index ≥ 20% in untreated breast tissue as determined by an FDA approved test was required as a marker for high-risk of recurrence (Ki-67 is a cancer antigen protein and serves as a marker for tumor cell mitosis). Invasive disease-free survival (IDFS) was the primary endpoint. A pre-specified analysis reflecting a median follow-up of 4.5 years was published October 2023. All patients have completed the abemaciclib (Verzenio) treatment course, with more than 80% of patients having been followed for at least two years after completion. In the intent-to-treat (ITT) population, the risk of developing invasive disease was reduced by 32% (HR=0.680, 95% CI (0.599- 0.772); p<0.001). The absolute increase in invasive disease-free survival (IDFS) and distant relapse-free survival (DRFS) continued to deepen in magnitude at five years, to 7.6% and 6.7%, respectively, reflecting improvements from the two-, three-, and four-year rates. With the majority of the IDFS events being DRFS events, the DRFS benefit was also maintained with abemaciclib (Verzenio) reducing the risk of developing distant recurrence or death by 32.5% (HR=0.675, 95% CI (0.588 - 0.774); p<0.001). While overall survival (OS) data remain immature, fewer deaths were observed in the abemaciclib (Verzenio) arm (208 [7.4%] of 2,808 patients) compared to the control arm (234 [8.3%] of 2,829 patients) (HR=0.903, 95% CI (0.749-1.088); p = 0.284). Nearly twice as many patients receiving ET alone (n=269) developed and are living with metastatic disease compared to those receiving Verzenio (n=138).
  - i. As of March 2023, the FDA removed the Ki-67 testing requirement for adjuvant abemaciclib as the benefit of adjuvant use was demonstrated regardless of Ki-67 status, which allows more patients with high-risk, HR+, HER2-negative early breast cancer to be eligible for treatment.
- b. MONARCH 3: Abemaciclib (Verzenio) in combination with an aromatase inhibitor. The trial evaluated postmenopausal women and with no prior systemic therapy, and was a randomized, double-blinded, placebo-controlled trial. Premenopausal women were administered GnRH therapy for at least two weeks prior to initiation of therapy for ovarian suppression and continued throughout the trial. The primary efficacy outcome was Progression-Free Survival (PFS), which favored abemaciclib (Verzenio). A secondary outcome was objective response rate (ORR), which also favored abemaciclib (Verzenio). The final OS analysis (at data cut off September 2023) resulted in longer OS in abemaciclib (Verzenio) compared to aromatase inhibitor however statistical significance was not reached. The observed improvement in median OS was 13.1 months (66.8 for

- abemaciclib + aromatase inhibitor vs. 53.7 placebo + aromatase inhibitor (HR 0.804 (95%CI 0.637 1.015; p=0.0664)).
- c. MONARCH 2: Abemaciclib (Verzenio) in combination with fulvestrant. The trial evaluated subjects with disease progression on or after adjuvant metastatic endocrine therapy, and was a randomized, placebo-controlled trial. The primary and secondary outcomes mirror that of MONARCH 3, in favor of abemaciclib (Verzenio); however, OS data was not mature at time of FDA-approval.
  - i. At the final interim data cut-off reported in 2020, the ITT population (n=446) analysis reported median OS of 46.7 months for abemaciclib (Verzenio) plus fulvestrant and 37.3 months for placebo plus fulvestrant (HR= 0.757; 95% CI, 0.606-0.945; P = 0.01). Improvement in OS was consistent across all stratification factors. Among stratification factors, more pronounced effects were observed in patients with visceral disease (HR 0.675; 95%Cl, 0.511-0.891) and primary resistance to prior ET (HR 0.686; 95%Cl, 0.451-1.043). Time to second disease progression (median, 23.1 months vs 20.6 months) was also statistically significantly improved.
  - ii. MONARCH 1: Abemaciclib (Verzenio) administered as a monotherapy in metastatic breast cancer. The trial, a single-arm, open-label, phase II trial, evaluated women who received prior endocrine therapy and one-to-two lines of chemotherapy in the metastatic setting. The primary outcomes were ORR and median duration of response (DOR). Abemaciclib (Verzenio) induced partial response in 19.7% and demonstrated an ORR of 19.7% (95% CI: 13.3–27.5). Median PFS was 6 months (95% CI: 4.2–7.5). At the final analysis, at 18 months, median OS was 22.3 months (95% CI: 17.7–not reached).
  - iii. postMONARCH: Designed to show the benefit of continued treatment with CDK4/6 inhibitor therapy for patients (N=182) with HR+/HER2- advanced breast cancer that progressed or recurred after previous CDK4/6 inhibitor therapy. In postMONARCH, 182 patients were treated with (abemaciclib) Verzenio plus fulvestrant, and 186 patients were treated with placebo plus fulvestrant. The primary endpoint was investigator-assessed PFS; key secondary endpoints included PFS by blinded independent central review (BICR), OS, and ORR. Results from the primary analysis of postMONARCH with 258 events were presented at ASCO 2024. PFS rates at 6 months were 50% in the Verzenio-plus-fulvestrant arm and 37% in the placebo-plus-fulvestrant arm (HR, 0.73, 95% CI, 0.57-0.95). BICRassessed PFS rates at 6 months were 68% in the Verzenio-plus-fulvestrant arm and 45% in the placebo plus-fulvestrant arm (HR, 0.55; 95% CI, 0.39-0.77). The investigator-assessed ORR was 17% in the Verzenio-plus-fulvestrant arm and 7% in the placebo-plus fulvestrant arm, and the BICR-assessed ORRs were 23% and 8%, respectively. Prespecified subgroup analysis showed a PFS benefit favoring Verzenio plus fulvestrant:
    - 1. Patients on a prior CDK4/6 inhibitor for <12 months: HR, 0.80; 95% CI, 0.50–1.29.
    - 2. Patients on a prior CDK4/6 inhibitor for ≥12 months: HR, 0.70; 95% CI, 0.52–0.94.

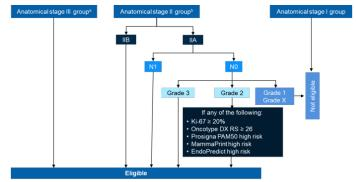


- 3. A consistent effect was seen across major clinical and genomic subgroups, including patients with baseline ESR1 or PIK3CA mutations.
- IV. **Palbociclib (Ibrance):** Palbociclib (Ibrance) was evaluated as a first-line or subsequent-line systemic chemotherapy in adult male and female subjects with HR+, HER2-, advanced or metastatic breast cancer. The following studies were trials have evaluated the safety and efficacy of palbociclib (Ibrance) for the approved indications:
  - a. PALLAS: Prospective, randomized, phase III trial evaluated patients with HR+/HER- early breast cancer were randomly assigned to receive 2 years of palbociclib (Ibrance) with adjuvant endocrine therapy or adjuvant endocrine therapy alone (for at least 5 years). The primary end point of the study was iDFS. The study concluded the addition of adjuvant palbociclib (Ibrance) to standard endocrine therapy did not improve outcomes over endocrine therapy alone in patients with early HR+/HER2- eBC. At a median follow-up of 31 months, IDFS events occurred 8.8% patients who received palbociclib (Ibrance) plus endocrine therapy vs. 9.1% patients who received endocrine therapy alone, with similar results between the two treatment groups (iDFS at 4 years: 84.2% v 84.5%; HR= 0.96; 95% CI 0.81 to 1.14, p=0.65).
  - b. PALOMA-2: Palbociclib (Ibrance) plus aromatase inhibitor (letrozole) vs. placebo and letrozole in postmenopausal women receiving first-line treatment for HR+/HER2- mBC. This was a Phase III, randomized, double-blind, trial where subjects had no prior treatment in the metastatic setting. The results showed that palbociclib (Ibrance) plus letrozole resulted in an improved median PFS of 24.8 months compared to letrozole+placebo at 14.5 months (HR =0.58; 95% CI, 0.46 to 0.72; p <0.0001). The final OS analysis published June 2022 reported no significant survival benefit with palbociclib (Ibrance) plus letrozole over letrozole and placebo. After a median follow-up of 90 months, patients receiving palbociclib (Ibrance) + letrozole had numerically longer OS compared to letrozole monotherapy (median 53.9 months vs median 51.2 months), however the results were not statistically significant (HR=0.96; 95% CI: 0.78-1.18; *P*=0.3378).
  - c. PALOMA-3: Palbociclib (Ibrance) and fulvestrant vs. fulvestrant in pre- or postmenopausal HR+, HER2- advanced breast cancer patients, whose disease progressed on prior endocrine therapy in the adjuvant or metastatic setting. The median PFS was 9.5 months for the combination compared to 4.6 months for fulvestrant (HR= 0.46; 95% CI: 0.36 to 0.59; p< 0.0001). Key secondary endpoints were ORR and OS. ORR was achieved by 24.6% patients on palbociclib (Ibrance) + fulvestrant vs 10.9% on fulvestrant. An OS difference of 6.9 months was seen; median OS was 34.9 months with palbociclib (Ibrance) + fulvestrant vs 28.0 months with fulvestrant (HR=0.81; 95% CI: 0.64-1.03; p=0.09). At the updated non-prespecified OS analysis with a data cut off August 2020, data showed a numerical difference in median OS in favor of palbociclib (Ibrance), but did not reach statistical significance.
  - d. PENELOPE-B: Palbociclib (Ibrance) for 1 year was examined as adjuvant therapy in the metastatic setting in women who still had residual disease after undergoing neoadjuvant chemotherapy versus placebo. The study did not meet the primary endpoint of improved IDFS in women with HR+/HER- eBC.

- e. P-REALITY X: Real-world effectiveness of 1L use of palbociclib (Ibrance) + letrozole vs letrozole monotherapy in HR+/HER2- mBC. This was an observational, retrospective analysis of electronic health records (EHRs) of 2888 postmenopausal women and men. The primary endpoint was OS. After stabilized inverse probability treatment weighting, median OS was 49.1 months among palbociclib (Ibrance) vs. 43.2 months vs letrozole (HR=0.76; 95% CI, 0.65-0.87; p<0.0001). Progression-free survival was 19.3 months vs versus 13.9 months, respectively (HR= 0.70; 95% CI, 0.62-0.78; p<0.0001).
- f. INAVO120: A Phase 3, double-blind, placebo-controlled trial (n=325) studying patients with HR+/HER2-, PIK3CA mutated, endocrine resistant, locally advanced or metastatic breast cancer with progression during, or within, 12 months of completing adjuvant endocrine treatment with an aromatase inhibitor or tamoxifen, and in combination with inavolisib (Itovebi) and fulvestrant. Patients who had progressed with CDK 4/6 inhibitors in the neoadjuvant or adjuvant setting more than 12 months after finishing CDK 4/6 inhibitor therapy were included in the study (n=4). Patients receiving prior systemic therapy for metastatic breast cancer and those with HbA<sub>1c</sub> >6% or diabetes were excluded. The majority of participants were female (98%), White (59%), with three or more organs with metastases (51%), secondary endocrine resistance (66%), and neoadjuvant or adjuvant chemotherapy (83%) and tamoxifen (48%) use. The primary efficacy outcome was median progression free survival (PFS) which was statistically significant and in favor of inavolisib (Itovebi), palbociclib (Ibrance), and fulvestrant (Faslodex) treatment arm (15 months) compared to placebo, palbociclib (Ibrance), and fulvestrant (Faslodex) (7.3 months), HR 0.43 (0.32-0.59), p<0.001. Median overall survival was immature at the time of data cut-off. The overall quality of the data is low due to lack of mature OS data and use of surrogate outcomes (e.g., PFS) which do not have a strong correlation with improvements in OS in metastatic breast cancer space.
- V. **Ribociclib (Kisqali):** Ribociclib (Kisqali) was evaluated in adults with HR-positive, HER2-negative, early, advanced, and metastatic breast cancer.
  - a. NATALEE: Randomized phase III, open label clinical trial comparing ribociclib (Kisqali) + nonsteroidal aromatase inhibitor (AI) as adjuvant treatment in patients with HR+/HER2early breast cancer compared to Al alone. Patients (N=5,101) were randomized 1:1 to receive ribociclib (Kisqali) 400mg per day for 21 days on and 7 days off for 3 years along with an AI (letrozole or anastrozole) for >5 years plus goserelin in males and premenopausal females. NATALEE utilized a lower starting dose (400mg) of ribociclib than the metastatic breast cancer starting dose of 600mg to improve tolerability while maintaining efficacy. The study included patients with stage II or III disease with either lymph node-positive or -negative disease, which is a contrast to [abemaciclib] monarchE trial, which only enrolled patients with lymph node-positive disease. The primary endpoint was investigator-assessed invasive disease—free survival (iDFS) and secondary end points included recurrence-free survival (RFS), distant disease-free survival (DDFS), overall survival (OS), and safety and tolerability. At the time of the prespecified interim analysis, the median follow-up was 44.2 months, the iDFS rate was 90.8% with ribociclib (Kisqali) plus an AI vs 88.1% with an AI alone (HR = 0.715; 95% CI (0.609–0.840), P =0.0001). Findings from subgroup analyses revealed that patients with stage II (HR=0.644; 95% CI, 0.468-0.887) and stage III (HR=0.737; 95% CI, 0.611-0.888) disease

experienced an iDFS benefit with the addition of ribociclib (Kisqali) to AI. An iDFS benefit was also observed with the addition of ribociclib in patients with NO (HR= 0.666; 95% CI, 0.397-1.118) and N1 to N3 (HR=0.731; 95% CI, 0.617-0.866) nodal status. At a median follow-up for OS of 44.3 months, the addition of ribociclib to an AI led to a reduction in the risk of death vs AI therapy alone (HR=0.827; 95% CI, 0.636-1.074; P=0.0766) [follow-up for OS is still ongoing]. The 3-year regimen of ribociclib (Kisqali) at a 400-mg starting dose plus an AI was not associated with any new safety signals. Any-grade adverse effects of special interest occurring in the intervention and control arms included neutropenia (63% vs 5%), liver-related AEs (27% vs 11%), and interstitial lung disease/pneumonitis (2% vs 1%). Other clinically relevant any-grade AEs included arthralgia (39% vs 44%), nausea (24% vs 8%), headache (23% vs 17%), and fatigue (23% vs 14%).

- i. As of November 2024, the NCCN guidelines for early breast cancer list ribociclib and abemaciclib as preferred category 1 recommendations for adjuvant treatment in HR+, HER2- early breast cancer at a high risk of recurrence. The NCCN further breaks down high risk of recurrence for ribociclib that mirrors the population of the NATALEE trial: patients with any lymph node involvement or if no nodal involvement either tumor size >5 cm, or if tumor size 2-5 cm, either Grade 2 (and high genomic risk or Ki-67 ≥20%), or Grade 3.
- ii. While the use of these assays is not required for staging, gene expression assays provide prognostic and therapy-predictive information that complements T,N,M and biomarker information. The NCCN guidelines recommend the following gene expression assays for conversation of adjuvant systemic treatment: Oncotype DX Breast Recurrence Score ≥ 26, Prosigna/PAM50, MammaPrint, or EndoPredict EPclin. The guidelines also recommend testing for Ki-67 if HR+, HER2- and considering a adjuvant CKD4/6 inhibitor.
- iii. Figure 1. NATALEE Enrollment (source supplementary appendix Slamon D, Lipatov O, Nowecki Z, et al 2024)



AJCC, American Joint Committee on Cancer; G, grade; M, metastasis; N0, no nodal involvement; N1mi, nodal micrometastases; N1, 1-3 axillary lymph nodes; N2, 4-9 axillary lymph nodes; N3,  $\geq$  10 axillary lymph nodes or supraclavicular lymph nodes; RS, Recurrence Score; T, tumor; T0, no evidence of primary tumor; T1, tumor is 2cm or less; T2, Tumor is more than 2cm but less than 5cm; T3, tumor is more than 5cm; T4, tumor of any size growing into the chest wall or skin, includes inflammatory breast cancer.

iv

b. MONALEESA-2: Randomized, double-blind, placebo-controlled trial comparing ribociclib (Kisqali) in combination with letrozole versus placebo with letrozole in 1L

Washington State Rx Services is administered by

<sup>&</sup>lt;sup>a</sup> Including stage IIIA (N1/N2), IIIB (N0/N1/N2), or IIIC (N3).

<sup>&</sup>lt;sup>b</sup> Capped at 40% (≈ 2000 patients). Simplified inclusion criteria are used in the illustration.

- postmenopausal patients with HR/HER2- mBC. Subjects were treatment naïve for their disease. The outcomes were PFS and ORR, which were found to be statistically significant in favor of ribociclib (Kisqali) plus letrozole. Median OS data was published March 2022, showed OS 64 months with ribociclib (Kisqali) plus letrozole and 51 months with placebo plus letrozole (HR =0.76; 95% CI, 0.63 to 0.93; P = 0.008).
- c. MONALEESA-7: Ribociclib (Kisqali) in combination with an aromatase inhibitor in 1L premenopausal patients. Randomized, double-blind, placebo-controlled trial of preperimenopausal subjects evaluating ribociclib (Kisqali) plus an aromatase inhibitor or tamoxifen with goserelin versus an aromatase inhibitor or tamoxifen and goserelin. The outcomes included PFS and ORR, which were statistically significant in favor of ribociclib (Kisqali). Overall survival data was reported in June 2019 and showed a hazard ratio (HR) of 0.712 (0.535-0.948; p=0.00973).
- d. MONALEESA-3: Randomized, double-blind, placebo-controlled study of ribociclib (Kisqali) in combination with fulvestrant for 1L/2L treatment of postmenopausal women who had received zero to one line of prior endocrine therapy. This was compared to placebo plus fulvestrant. Efficacy primary outcomes were PFS and ORR which were statistically significant in favor of ribociclib (Kisqali). At 42 months, estimated survival rates among patients who received first-line therapy were 66.9% with ribociclib (Kisqali) plus fulvestrant versus 56.3% with fulvestrant alone. The median OS among patients in the early-relapse and second-line subgroup was 40.2 months with ribociclib (Kisqali) plus fulvestrant and 32.5 months with fulvestrant alone.
- e. MAINTAIN: Randomized phase II trial of fulvestrant or exemestane with or without ribociclib after progression on anti-estrogen therapy plus CKD4/6i in patients with unresectable or metastatic HR+/HER2 breast cancer. The trial enrolled 120 postmenopausal women, but GnRH agonist was allow if premenopausal and/or men and less than one line of chemotherapy for metastatic breast cancer. The trial assessed PFS as the primary endpoint and ORR as a secondary endpoint. At 30 months, PFS was 5.3 vs. 2.8 for ribociclib + ET and placebo + ET, respectively (HR 0.57 (95% CI 0.39 0.95), p=0.006)).
- VI. **Treatment of breast cancer in men:** few men have been included in breast cancer clinical trials. As such natural incidence of breast cancer in men is rare (<1%), which has also reflected in the clinical trials' sample population. Therefore, recommendations regarding management of breast cancer in men are generally extrapolated from the findings of clinical trials in women.
  - a. Abemaciclib (Verzenio), palbociclib (Ibrance), and ribociclib (Kisqali) have received FDA-approval in the setting of treatment of breast cancer in men. For abemaciclib (Verzenio) and ribociclib (Kisqali), this indication also extends in the adjuvant setting for the treatment of early breast cancer with high risk of recurrence.
  - b. Palbociclib (Ibrance) was FDA-approved for breast cancer in men in 2019. The approval was based on data from electronic health records and post marketing reports of realworld use in male patients. The sources of data included the following: IQVIA Insurance database, Flatiron Health Breast Cancer database, and the Pfizer global safety database. NCCN Guidelines recommend that men on an aromatase inhibitor and palbociclib (Ibrance) be administered a GnRH analog concurrently.



- c. In the preoperative/adjuvant therapy setting, chemotherapy with or without HER2-targetted therapy is recommended in the male population. Typical adjuvant endocrine therapy options for men with breast cancer include tamoxifen, or if tamoxifen is contraindicated, an aromatase inhibitor in combination with a GnRH analog. In men, single-agent adjuvant treatment with an aromatase inhibitor has been associated with inferior outcomes compared to tamoxifen monotherapy, likely due to inadequate estradiol suppression.
- d. Similarly, when aromatase inhibitor is used in combination with a CDK 4/6 inhibitor for the treatment of advanced or metastatic breast cancer in men, additional therapy with a GnRH analog (e.g., leuprolide) is recommended by NCCN guidelines for breast cancer. However, few retrospective studies involving treatment of men with metastatic breast cancer using aromatase inhibitors with or without GnRH analog showed that concurrent use of GnRH analog or type of aromatase inhibitor used did not provide statistically significant advantage in outcomes- progression free survival (PFS), and overall survival (OS).
- VII. In early HR+, HER2- breast cancer, adjuvant CDK 4/6 inhibitors have been studied in high-risk patients who mostly received adjuvant/neoadjuvant chemotherapy and there are limited data in those who did not receive chemotherapy. The NATALEE trial evaluating ribociclib (Kisqali) allowed endocrine-based therapy for up to 12 months prior to randomization, being the most inclusive endocrine-based therapy eligibility window of any CDK4/6 inhibitor trial in eBC. Therefore, patients that began endocrine therapy within the last year may still be candidates for treatment with ribociclib (Kisqali). The monarchE for abemaciclib (Verzenio) allowed endocrine-based therapy for ≤12 weeks prior to randomization. In patients with germline BRCA1/2 mutation eligible for adjuvant olaparib, abemaciclib, or ribociclib, the optimal sequence of therapy and benefit is not known. In the adjuvant setting, abemaciclib (Verzenio) duration of therapy is two years, compared to three years for ribociclib (Kisqali). In absence of head-to-head trials, it is unclear whether longer CDK 4/6 inhibitor treatment in EBC may improve long-term survival and safety profiles, and patient adherence will need to be monitored in clinical practice.
- VIII. Clinical trials to date have not included significant numbers of subjects previously treated with other CDK 4/6 inhibitors; thus, safety and efficacy of subsequent administration is unknown at this time. Additionally, CKD 4/6 inhibitors have been evaluated as monotherapy, and sufficient safety and efficacy evidence, in combination with therapies outside of aromatase inhibitors and fulvestrant, remain unknown. The NCCN notes a lack of data to support use of an additional CDK 4/6 inhibitors after progression on a CDK 4/6 regimen. As of November 2024, the NCCN guidelines note "If there is disease progression while on palbociclib, there are limited phase II data to support the use of ribociclib in the second line setting." However, the optimal sequencing of CDK 4/6 inhibitors is still unknown. Benefits of continuing CDK 4/6 inhibitor beyond progression remain controversial and largely unknown at this time, necessitating high quality randomized controlled trials to explore this question. PostMONARCH, a Phase 3 study, and MAINTAIN, a Phase 2 study, evaluated this question, demonstrating improved progression free survival (PFS) when abemaciclib (Verzenio) or ribociclib (Kisqali) was used after progression on CDK 4/6 inhibitors; however, overall survival data remains immature, precluding any conclusions of the impact on overall survival. The PALMIRA trial looked at continuing palbociclib (Ibrance) in the second line setting after previous progression on a palbociclib (Ibrance) based regimen.

Results demonstrated that continuing palbociclib (Ibrance) did not significantly improve PFS compared to second-line endocrine therapy alone. ELAINE 3 and EMBER 3 are other trials evaluating this question, results of which are not available at this time. Currently, there is no high-quality prospective data to suggest that continuation of CDK 4/6 inhibitor beyond initial progression is effective and more high-quality data is required before this approach can be considered standard.

- IX. Endocrine therapies include, but may not be limited to, the following: tamoxifen, anastrozole, letrozole, and exemestane. Of note, the NCCN guidelines state "VTE risk should be considered when combining abemaciclib with tamoxifen." Chemotherapy regimens include, but may not be limited to, the following: doxorubicin, paclitaxel, capecitabine, gemcitabine, cyclophosphamide, carboplatin, docetaxel, cisplatin, and combinations of these therapies.
- X. Postmenopausal status may be reached in women via ovarian suppression through GnRH therapy (pharmacotherapy-induced) for several weeks prior to palbociclib (Ibrance) administration, bilateral oophorectomy (surgically-induced), ovarian irradiation, or natural menopause. Any of these routes is considered acceptable for the aforementioned criteria.
- XI. As of November 2024, the NCCN guidelines do not currently distinguish a preference between currently available CDK4/6 inhibitors (abemaciclib, palbociclib, and ribociclib) and no evidence is currently available indicating that one of these agents is superior to the other. A prospective analysis of the efficacy data of abemaciclib (Verzenio), palbociclib (Ibrance), and ribociclib (Kisqali) as first- or second-line therapies in ER-positive advanced breast cancer noted that these agents had similar efficacy. To date, no large head-to-head comparison is currently available to support or oppose this conclusion.

#### **Investigational or Not Medically Necessary Uses**

- I. Clinical trials to date have not included significant numbers of subjects previously treated with other CDK4/6 inhibitors; thus, safety and efficacy of subsequent administration is unknown at this time. Additionally, CKD4/6 inhibitors have been evaluated as monotherapy, and sufficient safety and efficacy evidence in combination with therapies outside of aromatase inhibitors (e.g. anastrozole) and estrogen receptor antagonists (e.g. tamoxifen, fulvestrant) remain unknown. National Comprehensive Cancer Network (NCCN) acknowledges there are limited data to support use of an additional CKD4/6 inhibitor after progression on a CDK4/6 regimen.
- II. There is currently no evidence supporting the use of CDK4/6 inhibitors for other types of cancer, other than the indications listed in this policy.
- III. Abemaciclib (Verzenio) and ribociclib (Kisqali) received FDA approval in the setting of adjuvant therapy of high-risk early-stage breast cancer (EBC). Palbociclib (Ibrance) failed to show iDFS benefit in patients with HR+/HER2–negative early breast cancer vs. adjuvant endocrine therapy in the PALLAS and PENELOPE-B trials, therefore treatment with palbociclib in EBC is considered not medically necessary.

<sup>\*</sup> The Moda Split Fill program is a physician-centric, patient engagement program intended to provide enhanced patient and physician support while accomplishing the goals of minimizing waste and avoiding incremental healthcare costs due to medication intolerance and unexpected change or termination of therapy regimen. Under the Split Fill program, the identified medications are programmed for fills of up to a 14 or 15-day supply for the duration of the first three months (86 or 90 days) of therapy. This program affords additional interactions with a specialty pharmacist, allowing more frequent assessments of side effects and barriers to adherence. Each fill is administered at half of the member cost-share, thereby reducing the economic burden if they must discontinue therapy mid-month.

#### **Appendix**

- I. The tumor, node, metastasis (TNM) TNM system is the most common method of cancer staging in breast cancer. Numbers or letters after T, N, and M give more details about each characteristic. Higher numbers mean the cancer is more advanced.
  - a. T refers to the size and extent of the main (primary) tumor.
    - i. Tis: non-invasive cancer found only in ducts (carcinoma in situ)
    - ii. TX: Main tumor cannot be measured
    - iii. T0: Main tumor cannot be found
    - iv. T1, T2, T3, T4: Refers to the size and/or extent of the main tumor. The higher the number after the T, the larger the tumor or the more it has grown into nearby tissues. T's may be further divided to provide more detail, such as T3a and T3b.
  - b. The N refers to the number of nearby lymph nodes involved that have cancer
    - NX: Cancer in nearby lymph nodes cannot be measured (e.g., previously removed, etc.)
    - ii. NO: There is no cancer in nearby lymph nodes
    - iii. N1, N2, N3: Refers to the number and location of lymph nodes that contain cancer. The higher the number after the N, the more lymph nodes that contain cancer
  - c. The M refers to whether the cancer has metastasized
    - i. MX: Metastasis cannot be measured
    - ii. M0: Cancer has not spread to other parts of the body
    - iii. M1: Cancer has spread to other parts of the body (distant metastasis)
- II. Breast cancer is often staged before and after surgery. Clinical staging (c) is referred to staging before treatment (cTNM) and pathologic stage (p) is based on the results of tissue samples removed during surgery (pTNM).
- III. Tumor grade is dependent on tumor histology. A low-grade tumor has a lower risk of recurrence. A high-grade tumor tend to grow/spread faster and have a higher risk for recurrence.
  - a. GX: Grade cannot be determined
  - b. G1: Low grade
  - c. G2: Intermediate grade
  - d. G3: High grade
- IV. As of September 2024, ribociclib (Kisqali) package insert notes it should now be refrigerated before dispensing but can be stored at room temperature for up to 2 months by patients.
  - a. Ribociclib (Kisqali) in advanced or metastatic breast cancer is given as 600 mg (3 x 200-mg tablets) orally, once daily (3 weeks on, 1 week off) with either an aromatase inhibitor once daily (continuously); in men and premenopausal women, an LHRH agonist should also be administered according to current clinical practice guidelines; or Fulvestrant 500 mg intramuscularly on Days 1, 15, and 29, and once monthly thereafter; in men and premenopausal women, an LHRH agonist should also be administered according to current clinical practice guidelines.
  - b. In eBC, the adjuvant dosing studied was ribociclib 400-mg for 3 years.

- c. If dose reduction below 200 mg/day is required, discontinue treatment
- V. Abemaciclib (Verzenio) dosing
  - a. Recommended starting dose in combination with fulvestrant, tamoxifen, or an aromatase inhibitor: 150 mg twice daily.
  - b. Recommended starting dose as monotherapy: 200 mg twice daily.
  - c. In eBC, the adjuvant dosing studied was abemaciclib 150-mg for 2 years or until disease recurrence or unacceptable toxicity
  - d. Dosing interruption and/or dose reductions by 50mg may be required based on individual safety and tolerability. Discontinue ribociclib for patients unable to tolerate 50 mg twice daily.
- VI. There is lack of scientific evidence from randomized controlled trials supporting the safety and/or efficacy for increased dosing or frequency of palbociclib (Ibrance). The dosing recommendation is one capsule once daily, with various doses for tolerability and dose adjustments for safety considerations, in 21 out of 28-day cycles. Increasing the dose beyond 125 mg per day or dosing more than 21 out of every 28 days has not been evaluated.

#### **References**

- 1. Verzenio [Prescribing Information]. Indianapolis, IN: Eli Lilly and Company. November 2024.
- 2. Ibrance [Prescribing Information]. New York, NY; Pfizer Laboratories. December 2022.
- 3. Kisqali [Prescribing Information]. East Hanover, NJ: Novartis Pharmaceuticals Corporation; September 2024.
- 4. NCCN Clinical Practice Guideline in Oncology: Invasive Breast Cancer. Version 6.2024. National Comprehensive Cancer Network. Available at https://www.nccn.org. Updated November 11, 2024.
- Giordano SH, Freedman RA, Somerfield MR; Optimal Adjuvant Chemotherapy and Targeted Therapy Guideline Expert Panel. Abemaciclib With Endocrine Therapy in the Treatment of High-Risk Early Breast Cancer: ASCO Optimal Adjuvant Chemotherapy and Targeted Therapy Guideline Rapid Recommendation Update. *J Clin Oncol*. 2022;40(3):307-309. doi:10.1200/JCO.21.02677
- Johnston SRD, Harbeck N, Hegg R, et al. Abemaciclib Combined With Endocrine Therapy for the Adjuvant Treatment of HR+, HER2-, Node-Positive, High-Risk, Early Breast Cancer (monarchE). J Clin Oncol. 2020;38(34):3987-3998. doi:10.1200/JCO.20.02514
- 7. Harbeck N, Rastogi P, Martin M, et al. Adjuvant abemaciclib combined with endocrine therapy for high-risk early breast cancer: updated efficacy and Ki-67 analysis from the monarchE study. *Ann Oncol.* 2021;32(12):1571-1581. doi:10.1016/j.annonc.2021.09.015
- 8. Martin M, Hegg R, Kim SB, et al. Treatment With Adjuvant Abemaciclib Plus Endocrine Therapy in Patients With Highrisk Early Breast Cancer Who Received Neoadjuvant Chemotherapy: A Prespecified Analysis of the monarchE Randomized Clinical Trial. *JAMA Oncol.* 2022;8(8):1190-1194. doi:10.1001/jamaoncol.2022.1488
- 9. Goetz MP, Toi M, Campone M, et al. MONARCH 3: Abemaciclib As Initial Therapy for Advanced Breast Cancer. *J Clin Oncol.* 2017;35(32):3638-3646.
- 10. Dickler MN, Tolaney SM, Rugo HS, et al. MONARCH 1, A Phase II Study of Abemaciclib, a CDK4 and CDK6 Inhibitor, as a Single Agent, in Patients with Refractory HR(+)/HER2(-) Metastatic Breast Cancer. *Clin Cancer Res.* 2017; 5218-5224.
- 11. Sledge GW, Toi M, Neven P, et al. The Effect of Abemaciclib Plus Fulvestrant on Overall Survival in Hormone Receptor-Positive, ERBB2-Negative Breast Cancer That Progressed on Endocrine Therapy-MONARCH 2: A Randomized Clinical Trial. *JAMA Oncol.* 2019.
- 12. Sledge GW, Toi M, Neven P, et al. MONARCH 2: Abemaciclib in Combination With Fulvestrant in Women With HR+/HER2- Advanced Breast Cancer Who Had Progressed While Receiving Endocrine Therapy. *J Clin Oncol*. 2017;35(25):2875-2884.
- 13. Johnston SRD, Toi M, O'Shaughnessy J, et al. Abemaciclib plus endocrine therapy for hormone receptor-positive, HER2-negative, node-positive, high-risk early breast cancer (monarchE): results from a preplanned interim analysis of a randomised, open-label, phase 3 trial [published online ahead of print, 2022 Dec 5]. *Lancet Oncol.* 2022;S1470-2045(22)00694-5. doi:10.1016/S1470-2045(22)00694-5



- 14. Nielsen TO, Leung SCY, Rimm DL, et al. Assessment of ki67 in breast cancer: updated recommendations from the international ki67 in breast cancer working group. JNCI: Journal of the National Cancer Institute. 2021;113(7):808-819.
- 15. Polley, MY., Leung, S., Gao, D. et al. An international study to increase concordance in Ki67 scoring. *Mod Pathol.* 2015; 28, 778–786.
- 16. Ellis MJ, Suman VJ, Hoog J, et al. Ki67 Proliferation Index as a Tool for Chemotherapy Decisions During and After Neoadjuvant Aromatase Inhibitor Treatment of Breast Cancer: Results From the American College of Surgeons Oncology Group Z1031 Trial (Alliance). *J Clin Oncol*. 2017;35(10):1061-1069. doi:10.1200/JCO.2016.69.4406
- 17. Zhang A, Wang X, Fan C, Mao X. The Role of Ki67 in Evaluating Neoadjuvant Endocrine Therapy of Hormone Receptor-Positive Breast Cancer. *Front Endocrinol (Lausanne)*. 2021;12:687244. Published 2021 Nov 3. doi:10.3389/fendo.2021.687244
- 18. Inwald EC, Klinkhammer-Schalke M, Hofstädter F, et al. Ki-67 is a prognostic parameter in breast cancer patients: results of a large population-based cohort of a cancer registry. *Breast Cancer Res Treat*. 2013;139(2):539-552. doi:10.1007/s10549-013-2560-8
- 19. Gil-Gil M, Alba E, Gavilá J, et al. The role of CDK4/6 inhibitors in early breast cancer. *Breast*. 2021;58:160-169. doi:10.1016/j.breast.2021.05.008
- 20. UpToDate. Ma C.X., Sparano J.A. Treatment approach to metastatic hormone receptor-positive, HER2-negative breast cancer: endocrine therapy and targeted agents. Updated Sept 16, 2022. Accessed November 2022.
- 21. UpToDate. Gradishar W.J., Ruddy K.J. Breast cancer in men. In: Post T, ed. UpToDate. Waltham, Mass.: UpToDate; 2022. www.uptodate.com. Accessed December 2, 2022.
- 22. Gnant M, Dueck AC, Frantal S, et al. Adjuvant Palbociclib for Early Breast Cancer: The PALLAS Trial Results (ABCSG-42/AFT-05/BIG-14-03). *J Clin Oncol.* 2022;40(3):282-293. doi:10.1200/JCO.21.02554
- 23. Cristofanilli M, Rugo HS, Im SA, et al. Overall Survival with Palbociclib and Fulvestrant in Women with HR+/HER2- ABC: Updated Exploratory Analyses of PALOMA-3, a Double-blind, Phase III Randomized Study. *Clin Cancer Res*. 2022;28(16):3433-3442. doi:10.1158/1078-0432.CCR-22-0305
- 24. Loibl S, Marmé F, Martin M, et al. Palbociclib for Residual High-Risk Invasive HR-Positive and HER2-Negative Early Breast Cancer-The Penelope-B Trial. *J Clin Oncol*. 2021;39(14):1518-1530. doi:10.1200/JCO.20.03639
- 25. Martín M, Zielinski C, Ruiz-Borrego M, et al. Overall survival with palbociclib plus endocrine therapy versus capecitabine in postmenopausal patients with hormone receptor-positive, HER2-negative metastatic breast cancer in the PEARL study. *Eur J Cancer*. 2022;168:12-24. doi:10.1016/j.ejca.2022.03.006
- 26. Llombart-Cussac A, Pérez-García JM, Bellet M, et al. Fulvestrant-Palbociclib vs Letrozole-Palbociclib as Initial Therapy for Endocrine-Sensitive, Hormone Receptor-Positive, ERBB2-Negative Advanced Breast Cancer: A Randomized Clinical Trial [published correction appears in JAMA Oncol. 2021 Nov 1;7(11):1729]. *JAMA Oncol.* 2021;7(12):1791-1799. doi:10.1001/jamaoncol.2021.4301
- 27. Mayer EL, Fesl C, Hlauschek D, et al. Treatment Exposure and Discontinuation in the PALbociclib CoLlaborative Adjuvant Study of Palbociclib With Adjuvant Endocrine Therapy for Hormone Receptor-Positive/Human Epidermal Growth Factor Receptor 2-Negative Early Breast Cancer (PALLAS/AFT-05/ABCSG-42/BIG-14-03). *J Clin Oncol*. 2022;40(5):449-458. doi:10.1200/JCO.21.01918
- 28. Bidard FC, Hardy-Bessard AC, Dalenc F, et al. Switch to fulvestrant and palbociclib versus no switch in advanced breast cancer with rising ESR1 mutation during aromatase inhibitor and palbociclib therapy (PADA-1): a randomised, openlabel, multicentre, phase 3 trial. *Lancet Oncol*. 2022;23(11):1367-1377. doi:10.1016/S1470-2045(22)00555-1
- 29. Rugo HS, Brufsky A, Liu X, et al. Overall survival with first-line palbociclib plus an aromatase inhibitor (AI) vs AI in metastatic breast cancer: a large real-world database analysis. Poster presented at European Society for Medical Oncology (ESMO) Breast Cancer 2022 Congress; May 3-5, 2022; Berlin, Germany. Poster 169P.
- 30. Iwata H, Im SA, Masuda N, et al. PALOMA-3: Phase III Trial of Fulvestrant With or Without Palbociclib in Premenopausal and Postmenopausal Women with Hormone Receptor-Positive, Human Epidermal Growth Factor Receptor 2-Negative Metastatic Breast Cancer That Progressed on Prior Endocrine Therapy-Safety and Efficacy in Asian Patients. *J Glob Oncol.* 2017;3(4):289-303.
- 31. Kim ES, Scott LJ. Palbociclib: A Review in HR-Positive, HER2-Negative, Advanced or Metastatic Breast Cancer. *Target Oncol.* 2017;12(3):373-383.
- 32. Finn R.S., Martin M., Rugo H.S., et al. Palbociclib and letrozole in advanced breast cancer. *N Engl J Med*. 2016;375(20): 1925-1936.
- 33. Pfizer Press Release. U.S. FDA Approves Ibrance (palbociclib) for the Treatment of Men with HR+, HER2-, Metastatic Breast Cancer. April 4, 2019. Available at: <a href="https://www.pfizer.com/news/press-release/press-release-detail/u s fda approves ibrance palbociclib for the treatment of men with hr her2 metastatic breast cancer. Access May, 2019.">https://www.pfizer.com/news/press-release/press-release-detail/u s fda approves ibrance palbociclib for the treatment of men with hr her2 metastatic breast cancer. Access May, 2019.</a>



- 34. Tripathy D, Im SA, Colleoni M, et al. Ribociclib plus endocrine therapy for premenopausal women with hormone-receptor-positive, advanced breast cancer (MONALEESA-7): a randomized phase 3 trial. *Lancet Oncol.* 2018;19(7):904-915.
- 35. Im SA, Lu YS, Bardia A, et al. Overall Survival with Ribociclib plus Endocrine Therapy in Breast Cancer. *N Engl J Med.* 2019;381(4):307-316.
- 36. O'Shaughnessy J, Petrakova K, Sonke GS, et al. Ribociclib plus letrozole versus letrozole alone in patients with de novo HR+, HER2- advanced breast cancer in the randomized MONALEESA-2 trial. *Breast Cancer Res Treat*. 2018;168(1):127-134
- 37. Slamon DJ, Neven P, Chia S, et al. Phase III Randomized Study of Ribociclib and Fulvestrant in Hormone Receptor-Positive, Human Epidermal Growth Factor Receptor 2-Negative Advanced Breast Cancer: MONALEESA-3. *J Clin Oncol.* 2018;36(24):2465-2472.
- 38. Petrelli F, Ghidini A, Pedersini R, et al. Comparative efficacy of palbociclib, ribociclib and abemaciclib for ER+ metastatic breast cancer: an adjusted indirect analysis of randomized controlled trials. Breast Cancer Research and Treatment (2019) 174:597–604.
- 39. Johnston SRD, Harbeck N, Hegg R, et al. Abemaciclib Combined with Endocrine Therapy for the Adjuvant Treatment of HR+, HER2-, Node-Positive, High-Risk, Early Breast Cancer (monarchE). *J Clin Oncol*. 2020 Dec 1;38(34):3987-3998.
- 40. Bystricky B, Koutek F. et al. Male breast cancer- a single center experience. Oncol. Lett. 2016; 12(2); 16115-1619.
- 41. Zagouri F, Sergentanis TN et al. Aromatase inhibitors with or without gonadotropin-releasing hormone analogue in metastatic male breast cancer: a case series. *Br J Cancer*. 2013 Jun 11;108(11):2259-63.
- 42. Hortobagyi GN, Stemmer SM, Burris HA, et al. Overall survival with ribociclib plus letrozole in advanced breast cancer. N Engl J Med. 2022;386(10):942-950.
- 43. National Cancer Institute. Cancer Staging. Available at: https://www.cancer.gov/about-cancer/diagnosis-staging/staging. Accessed December 2, 2022.
- 44. Ganfornina Andrades A, Fénix Caballero S, Salguero Olid A, Alegre Del-Rey EJ. Abemaciclib as adjuvant treatment for high-risk early breast cancer. [Artículo traducido] Abemaciclib en adyuvancia para el tratamiento del cáncer de mama precoz de alto riesgo. Farm Hosp. 2024;48(2):T75-T78. doi:10.1016/j.farma.2023.10.010
- 45. Kalinsky K, Bianchini G, Hamilton EP, et al. Abemaciclib plus fulvestrant vs fulvestrant alone for HR+, HER2- advanced breast cancer following progression on a prior CDK4/6 inhibitor plus endocrine therapy: Primary outcome of the phase 3 postMONARCH trial. JCO. 2024;42(17\_suppl):LBA1001-LBA1001.
- 46. PR Newswire. Landmark 5-year monarche outcome data demonstrate verzenio (abemaciclib)'s long-term impact on cancer recurrence in high-risk early breast cancer.published October 20, 2023. https://www.prnewswire.com/news-releases/landmark-5-year-monarche-outcome-data-demonstrate-verzenio-abemaciclibs-long-term-impact-on-cancer-recurrence-in-high-risk-early-breast-cancer-301962737.html
- 47. Slamon D, Lipatov O, Nowecki Z, et al. Ribociclib plus endocrine therapy in early breast cancer. *N Engl J Med*. 2024;390(12):1080-1091. doi:10.1056/NEJMoa2305488Title
- 48. Kalinsky K, Accordino MK, Chiuzan C, et al. Randomized phase ii trial of endocrine therapy with or without ribociclib after progression on cyclin-dependent kinase 4/6 inhibition in hormone receptor-positive, human epidermal growth factor receptor 2-negative metastatic breast cancer: maintain trial. *J Clin Oncol*. 2023;41(24):4004-4013. doi:10.1200/JCO.22.02392

#### **Related Policies**

Policies listed below may be related to the current policy. Related policies are identified based on similar indications, similar mechanisms of action, and/or if a drug in this policy is also referenced in the related policy.

Policy Name	Disease state	
olaparib (Lynparza)	Early, high-risk breast cancer	
everolimus (Afinitor)	Advanced breast cancer	
talazoparib (Talzenna)	Locally advanced or metastatic breast cancer	
Gonadotropin-releasing hormone (GnRH)	Advanced prostate cancer	
donadotropin-releasing normone (drikh)	Advanced breast cancer in premenopausal women	
alpelisib (Piqray, Vijoice)	Breast cancer, HR+, HER2-, PIK3CA+, advanced or metastatic	
lapatinib (Tykerb)	Advanced or metastatic breast cancer	
tucatinib (Tukysa)	Metastatic breast cancer	
neratinib (Nerlynx)	Early breast cancer	
Heratilib (Nerlylix)	Advanced, metastatic breast cancer	
elacestrant (Orserdu)	Breast cancer, HR+, HER2-, ESR1+, advanced or metastatic	
capivasertib (Truqap)	Breast cancer, HR+, HER2-, PIK3CA/AKT1/PTEN+, advanced or metastatic	

Action and Summary of Changes	Date
Added a new indication for palbociclib (Ibrance) – first line treatment of metastatic or advanced breast cancer in combination with inavolisib (Itovebi) and fulvestrant (Faslodex).	02/2025
Removed Kisqali/Femara as it has been discontinued by the manufacturer. Reintroduced high-risk criteria for Verzenio in early breast cancer. Expanded criteria for high-risk disease for Kisqali in the setting of early breast cancer per NATALEE trial. Updated supporting evidence. Updated appendix. Updated related policies.	12/2024
Added expanded indication for Kisqali in the setting of early breast cancer. Removed high-risk criteria for Verzenio in early breast cancer. Added endocrine-based therapy as an adjuvant treatment option. Updated supporting evidence for monarchE trial, NATALEE trial, MAINTAIN trial. Updated references.	11/2024
Effective 01/01/2023 - Updated criteria in early breast cancer to allow coverage when Ki-67 <20% to align with definition of high-risk breast cancer NCCN/ASCO guidelines. Updated criteria requiring trial of Verzenio or Kisqali prior to Ibrance in setting of systemic therapy of recurrent, advanced, or metastatic breast cancer due to new OS data from PALOMA-2 trial. Updated criteria formatting. Updated supporting evidence and references. Added related policies and appendix.	12/2022
Updated requirement of palbociclib (Ibrance) <u>and</u> abemaciclib (Verzenio) prior to Kisqali to an <u>or</u> , in setting of systemic therapy of recurrent, advanced, or metastatic breast cancer.	10/2022
Added expanded indication for Abemaciclib (Verzenio) for adjuvant therapy of high-risk early stage breast cancer; added and rearranged relevant supporting information; updated policy to categorize adjuvant therapy for EBC vs systemic chemotherapy for advanced and metastatic breast cancer; aligned use of Verzenio and Ibrance in male population with current FDA approval and recommendations; removed specialist prescribing criteria for renewal; added split fill requirement for Verzenio	11/2021
Addition of wording related to GnRH therapy to induce menopause in order to clarify the FDA approval for Kisqali in pre/perimenopausal setting	03/2021
Transitioned criteria to policy format and merged into one policy and added add step through abemaciclib (Verzenio) and palbociclib (Ibrance) for Kisqali, effective 1/1/2021.	12/2020
Previews reviews	
<ul> <li>Verzenio: Updated to include age, specialist, limit concurrent therapy, with renewal criteria to align with current practice and removal of subgroup analysis exclusions, added criteria to avoid combination use or use after progression on another CDK4/6 inhibitor (2019); added new indication: first-line treatment in combination with an aromatase inhibitor (2018); clarified use of concomitant medication (2017)</li> <li>Kisqali: Updated to include age, specialist, limit concurrent therapy, with renewal criteria to align with current practice (2019); updated product availability with Kisqali-Femara dose pack, added new indication for pre/perimenopausal setting in combination with aromatase inhibitor, as well</li> </ul>	03/2020 10/2019 05/2019 09/2018 08/2018
as postmenopausal setting in combination with fulvestrant as first or second line endocrine therapy, added criteria to avoid combination use or use after progression on another CDK4/6	03/2018
<ul> <li>inhibitor (2018)</li> <li>Ibrance: Updated QL box to inform about transition to tablets (2020), Added new indication and FDA-approval of breast cancer in men, added criteria to avoid combination use or use after progression on another CDK4/6 inhibitor (2019); updated criteria to allow treatment after disease progression on prior endocrine therapy (2016)</li> </ul>	09/2017 01/2016
Criteria created	
<ul><li>Verzenio</li><li>Kisqali</li><li>Ibrance</li></ul>	10/2019 04/2017 02/2015



# cyproheptadine™



Policy Type: PA Pharmacy Coverage Policy: UMP092

#### **Description**

Cyproheptadine is an orally administered antihistamine.

#### **Length of Authorization**

Initial: 12 monthsRenewal: 12 months

#### **Quantity limits**

<b>Product Name</b>	Dosage Form	Indication	Quantity Limit	DDID
cyproheptadine	4 mg tablets	Appetite stimulation;	120 tablets/30 days	005604
cyproheptadine	2 mg/5mL	Migraine prophylaxis	1,200 mL/30 days	005603

- I. Cyproheptadine may be considered medically necessary when the following criteria below are met:
  - A. A diagnosis of one of the following:
    - 1. Loss of appetite; AND
      - i. Member is less than 18 years of age
    - 2. Headache or migraine prophylaxis; AND
      - i. Member is less than 18 years of age; **OR**
      - ii. Member is 18 years of age or older; AND
        - a. Documentation of history of trial and failure of prophylactic therapy with at least one agent listed in each of the following groups (of note, if a group of agents is contraindicated, a trial and failure of at least three agents listed in the remaining groups is required):
          - i. Group 1: propranolol, metoprolol, atenolol, timolol, nadolol
          - ii. Group 2: amitriptyline, venlafaxine
          - iii. Group 3: topiramate, sodium valproate, divalproex sodium;
        - b. Documentation of use of each of the prophylactic therapies at therapeutic doses for at least 3 months



- II. Cyproheptadine is considered <u>not medically necessary</u> when criteria above are not met and/or when used for:
  - A. Use for other indications as there are over the counter alternatives for antihistamine products.
- III. Cyproheptadine is considered <u>investigational</u> when used for all other conditions, including but not limited to:
  - A. Functional abdominal pain
  - B. Weight loss with cancer
  - C. Combination therapy or monotherapy for ADHD
  - D. Fatigue post stroke

#### **Renewal Evaluation**

- I. Confirmed diagnosis of:
  - A. Appetite stimulation; AND
    - 1. Documentation of treatment benefit as indicated by weight stability or gain.
  - B. Migraine prophylaxis; AND
    - 1. Documentation of treatment benefit as indicated by a decrease in the number or severity of migraines.

- I. Plan covers use for appetite stimulation in pediatric population.
- II. Guidelines recommend select beta blockers, antidepressants, anticonvulsants, and onabotulinumtoxinA, as efficacious or probably efficacious (Level A and B, respectively) for the prophylactic treatment of migraine in adults. If onabotulinumtoxinA has been stated, this may be used as one qualifier of the three required agents to meet payment consideration for a quantity exception. Agents not listed here have lower level, or conflicting evidence. This includes, but is not limited to SSRIs, cyproheptadine, clonidine, guanfacine, nebivolol, pindolol, carbamazepine, lisinopril, candesartan, duloxetine, calcium channel blockers, gabapentin, pregabalin, lamotrigine, oxcarbazepine, clomipramine, telmisartan, and benzodiazepines. There is limited evidence for efficacy for any class of agents for pediatric patients. Coupled with safety concerns of many of the convention migraine agents in pediatric patients, trial and failure of other conventional agents prior to coverage of cyproheptadine is not indicated at this time.
- III. Guidelines label a "treatment success" as a 50% reduction in migraine after three months or prophylactic therapy utilization. Additionally, some agents take one-to-three months to begin working. If the prophylactic therapies have not been trialed for three months, this does not constitute an adequate trial of that agent. Of note, adverse effects and contraindications may limit ability to utilize an agent, or class of agents for three months, and this should be taken into consideration when determining if criteria coverage has been met.
- IV. Antihistamines are not covered in adults due to over-the-counter products.



#### **Investigational or Not Medically Necessary Uses**

- I. Clinical trials are ongoing for the following indications:
  - A. Indication of functional abdominal pain
  - B. Indication of weight loss with cancer
  - C. Indication of combination therapy for ADHD
  - D. Indication of fatigue post stroke.

#### References

- 1. Lewis DW, Diamond S, Scott D, Jones V. Prophylactic treatment of pediatric migraine. Headache. 2004;44(3):230-7.
- 2. Worawattanakul M, Rhoads JM, Lichtman SN, Ulshen MH. Abdominal migraine: prophylactic treatment and follow-up. J Pediatr Gastroenterol Nutr. 1999;28(1):37-40.
- 3. Watemberg NM, Roth KS, Alehan FK, Epstein CE. Central anticholinergic syndrome on therapeutic doses of cyproheptadine. Pediatrics. 1999;103(1):158-60.
- 4. Couluris M, Mayer JL, Freyer DR, Sandler E, Xu P, Krischer JP. The effect of cyproheptadine hydrochloride (periactin) and megestrol acetate (megace) on weight in children with cancer/treatment-related cachexia. J Pediatr Hematol Oncol. 2008;30(11):791-7.
- 5. Epifanio M, Marostica PC, Mattiello R, et al. A randomized, double-blind, placebo-controlled trial of cyproheptadine for appetite stimulation in cystic fibrosis. J Pediatr (Rio J). 2012;88(2):155-60.
- 6. Gilmore B, Michael M. Treatment of acute migraine headache. Am Fam Physician. 2011;83(3):271-80.
- 7. Weatherall MW. The diagnosis and treatment of chronic migraine. Ther Adv Chronic Dis. 2015;6(3):115-23.

Date Created	January 2013
Date Effective	January 2013
Last Updated	May 2018
Last Reviewed	05/2018, 06/2019

Action and Summary of Changes	Date
Converted to policy	06/06/2019
Criteria update: Added indication of migraine prophylaxis in pediatric patients, updated document to standard format, and updated questions to yes/no format for systematic implementation into criteria builder for Cover My Meds programming.	05/30/2018
Criteria update: Excluded samples and updated renewal language to general improvement.	1/11/2016



## cysteamine (Cystaran™; Cystadrops®) UMP POLICY



### Policy Type: PA/SP Pharmacy Coverage Policy: UMP119

#### Description

Cysteamine (Cystaran; Cystadrops) is a cystine depleting ophthalmic solution agent indicated for the treatment of corneal cystine crystal accumulation in patients with cystinosis.

#### **Length of Authorization**

Initial: Six monthsRenewal: 12 months

#### **Quantity limits**

Product Name	Dosage Form	Indication	Quantity Limit
cysteamine (Cystaran)	0.44%		60 mL (4 bottles)/28 days
.,,	ophthalmic solution	Corneal cystine crystals	
cysteamine (Cystadrops)	0.37%	Corried Cystille Crystals	20 mL (4 bottles)/28 days
cysteamine (cystadrops)	ophthalmic solution		20 IIIL (4 bottles)/ 28 days

#### **Initial Evaluation**

- I. Cysteamine (Cystaran; Cystadrops) may be considered medically necessary when the following criteria below are met:
  - A. Medication is prescribed by, or in consultation with, an ophthalmologist; AND
  - B. A diagnosis of **cystinosis** when the following are met:
    - 1. Diagnosis has been confirmed with ONE of the following:
      - Presence of corneal cysteine accumulation; OR
      - ii. CTNS gene analysis; OR
      - iii. Elevated intracellular cystine levels (>1nmol cystine/mg protein)
- Cysteamine (Cystaran; Cystadrops) is considered <u>investigational</u> when used for all other conditions.

#### **Renewal Evaluation**

- I. Member has received a previous prior authorization approval for this agent through this health plan; **AND**
- II. Member is not continuing therapy based off being established on therapy through samples, manufacturer coupons, or otherwise. Initial policy criteria must be met for the member to qualify for renewal evaluation through this health plan; **AND**
- III. Member has exhibited improvement or stability of disease symptoms



- Cystinosis is a rare, multisystem genetic disorder characterized by the accumulation of cystine in various bodily organs and tissues leading to the potential for severe organ dysfunction. Cystinosis is further classified into three different forms, known as nephropathic cystinosis, intermediate cystinosis, and non-nephropathic (or ocular) cystinosis. Corneal cystine crystal accumulation may present in all three types.
- II. Topical cysteamine is prescribed to prevent corneal deposits, as the oral formulation does not reach the cornea due to a lack of corneal vascularization.
- III. The diagnosis of cystinosis is confirmed by elevated intraleukocyte cystine content, (i.e. measuring cystine levels in polymorphonuclear leukocytes), detection of CNTS gene mutation, or demonstration of cystine corneal crystals by the slit lamp examination.
- IV. Per the package insert, each bottle of both Cystaran and Cystadrops lasts only 7 days after opening and the remaining contents should be discarded.

#### **Investigational or Not Medically Necessary Uses**

There is no evidence to support the use of cysteamine (Cystaran; Cystadrops) in any other condition.

#### References

- 1. Cystaran [Prescribing Information]. Gaithersburg, MD: Sigma Tau Pharmaceuticals; October 2012.
- 2. Cystadrops [Prescribing Information]. Lebanon, NJ: Recordati Rare Diseases Inc.; August 2020.
- 3. UpToDate, Inc. Cystinosis. UpToDate [database online]. Waltham, MA. Last updated February 27, 2019 Available at: http://www.uptodate.com/home/index.html.
- 4. National Organization for Rare Disorders. Cystinosis. Available at: https://rarediseases.org/rare-diseases/cystinosis/
- 5. Liang H, Labbé A, Le Mouhaër J, Plisson C, Baudouin C. A new viscous cysteamine eye drops treatment for ophthalmic cystinosis: an open-label randomized comparative phase iii pivotal study. Invest Ophthalmol Vis Sci. 2017;58(4):2275-2283.

Action and Summary of Changes	Date
Addition of new formulation, Cystadrops	01/2021
Policy created	11/2019



### Cystic Fibrosis, CFTR Modulators

**UMP POLICY** 



Policy Type: PA/SP Pharmacy Coverage Policy: UMP041

#### **Description**

Ivacaftor (Kalydeco) is an orally administered cystic fibrosis transmembrane conductance regulator (CFTR) potentiator. Ivacaftor/lumacaftor (Orkambi) combines the potentiating mechanism of ivacaftor with lumacaftor which improves the conformational stability of F508del-CFTR. Ivacaftor/tezacaftor (Symdeko) includes tezacaftor, which is a CFTR modulator that acts as a CFTR corrector. Elexacaftor/tezacaftor/ivacaftor (Trikafta), adds an addition CFTR corrector with elexacaftor. Vanzacaftor/tezacaftor/deutivacaftor (Alyftrek), improved upon the prior CFTR potentiators by including deutivacaftor, a once daily potentiator.

#### **Length of Authorization**

• Initial: Length of benefit

#### **Quantity limits**

Product Name	Indication	Dosage Form	Quantity Limit
	Cystic fibrosis, one	150 mg tablet	56 tablets/28 days
		5.8 mg packet oral granules	56 packets/28 days
		13.4 mg packet oral granules	56 packets/28 days
ivacaftor (Kalydeco)	mutation in the CFTR gene <sup>a</sup> that is responsive to ivacaftor <sup>b</sup>	25 mg packet oral granules	56 packets/28 days
	ivacaitoi	50 mg packet oral granules	56 packets/28 days
		75 mg packet oral granules	56 packets/28 days
		125/200 mg tablet	112 tablets/28 days
	Cystic fibrosis, homozygous for F508del mutation	125/100 mg tablet	112 tablets/28 days
		94/75 mg oral granule	28 packets/28 days
ivacaftor/lumacaftor		packet	
(Orkambi)		125/100 mg oral granule packet	56 packets/28 days
		188/150 mg oral granule packet	56 packets/28 days
ivacaftor/tezacaftor	Cystic fibrosis, homozygous F508del mutation or at least one mutation in the CFTR gene <sup>a</sup> that is responsive to ivacaftor/tezacaftor <sup>b</sup>	Kit: (ivacaftor; ivacaftor/tezacaftor) 150mg; 150/100mg	56 tablets/28 days
(Symdeko)		Kit: (ivacaftor; ivacaftor/tezacaftor) 75mg; 75/50 mg	56 tablets/28 days
	Cystic fibrosis, one F508del mutation or at least	Kit (elexacaftor/ tezacaftor/ivacaftor;	84 tablets/28 days



	mutation if the CFTR gene <sup>a</sup> that is responsive <sup>b</sup>	ivacaftor) 100/50/75mg; 150 mg	
		Kit (elexacaftor/	
		tezacaftor/ivacaftor;	84 tablets/28 days
		ivacaftor)	
elexacaftor/		50/37.5/25mg; 75 mg	
tezacaftor/ivacaftor		Kit (elexacaftor/	
(Trikafta)		tezacaftor/ivacaftor;	56 packets/28 days
(TTIKarta)		ivacaftor)	50 packets, 20 days
		100/50/75mg; 75mg	
		Kit (elexacaftor/	
		tezacaftor/ivacaftor;	56 packets/28 days
		ivacaftor)	50 packets, 20 days
		80/40/60mg; 59.5mg	
vanzacaftor/tezacaftor/	Cystic fibrosis, one F508del mutation or at least one	4mg/20mg/50mg tablet	90 tablets/30days
deutivacaftor (Alyftrek)	mutation in the CFTR gene <sup>a</sup> that is responsive <sup>b</sup>	10mg/50mg/125mg tablet	60tablets/30days
	that is responsive	tablet	

<sup>&</sup>lt;sup>a</sup> Specific mutations listed below in policy criteria

- I. **Agents listed in this policy** may be considered medically necessary when the following criteria below are met:
  - A. The medication is prescribed by, or in consultation with, a pulmonologist; AND
  - B. The medication is not used in combination with other agents in this policy (i.e., use of only one of the following at a given time: Kalydeco, Orkambi, Symdeko, Trikafta, Alyftrek) (please note: if a previous approval has been granted for one of these agents, and criteria is met for another, the previous PA approval will be discontinued); AND
  - C. A diagnosis of **Cystic Fibrosis (CF)** when the following are met:
    - 1. For ivacaftor (Kalydeco):
      - The member is one month of age or older; AND
      - Documentation that the member has a mutation that is eligible for treatment with ivacaftor (Kalydeco) as defined in the FDA label; AND
      - iii. Member Gene Mutation supported by Table in Package Insert: KALYDECO® (ivacaftor); OR
    - 2. For ivacaftor/lumacaftor (Orkambi):
      - The member is one <u>year</u> of age or older; **AND**
      - ii. The member is homozygous (two copies) for the F508del mutation in the CFTR gene; **OR**
    - For ivacaftor/tezacaftor (Symdeko):
      - i. The member is six years of age or older; **AND**
      - ii. The member has **ONE** of the following:



<sup>&</sup>lt;sup>b</sup> Based on clinical and/or in vitro assay data

- a. The member is homozygous (two copies) for the F508del mutation (please note: one copy of F508del in the absence of a responsive mutation listed below does not meet criteria); **OR**
- Documentation that the member as a mutation that is eligible for treatment with ivacaftor/tezacaftor (Symdeko) defined in the FDA label; AND
- iii. Member Gene Mutation supported by Table in Package Insert: <u>SYMDEKO®</u> (tezacaftor/ivacaftor and ivacaftor); **OR**
- 4. For elexacaftor/tezacaftor/ivacaftor (Trikafta):
  - i. The member is two years of age or older: AND
  - ii. The member has **ONE** of the following:
    - a. The patient has at least one copy of the F508del mutation; **OR**
    - b. Documentation that the member as a mutation that is eligible for treatment with elexacaftor/tezacaftor/ivacaftor (Trikafta) defined in the FDA label; **AND**
  - iii. Member Gene Mutation supported by Table in Package Insert: <u>TRIKAFTA®</u> (elexacaftor/tezacaftor/ivacaftor and ivacaftor); **OR**
- 5. For vanzacaftor/tezacaftor/deutivacaftor (Alyftrek):
  - i. The member is six years of age or older; AND
  - ii. The member has **ONE** of the following
    - a. The patient has at least one copy of the F508del mutation; OR
    - Documentation that the member has a mutation that is eligible for treatment with vanzacaftor/tezacaftor/deutivacaftor (Alyftrek) defined in the FDA label; AND
  - iii. Member Gene Mutation supported by Table in Package Insert: <u>ALYFTREK™</u> (vanzacaftor/tezacaftor/deutivacaftor)
- II. Medications listed in this policy are considered <u>investigational</u> when used for all other conditions, including but not limited to:
  - A. Cystic fibrosis outside of the specific mutations listed above for each medication.
  - B. Cystic fibrosis outside of ages listed above for each medication
  - C. Chronic obstructive pulmonary disease and/or asthma
  - D. Hyperglycemia or diabetes mellitus
  - E. Premature termination codon mutations

- Cystic fibrosis is an autosomal recessive disease that manifests primarily with pulmonary complications and may often affect several other organ systems. Treatment and management of cystic fibrosis is complex and requires a myriad of treatment modalities. A specialist should direct, or at least be consulted, at every stage of the member's care.
- II. The use of the CFTR agents has not been studied in combination with other CFTR modulators, and due to lack of safety and efficacy data with a combination regimen, these agents should not be used together.
- III. The safety of efficacy of Ivacaftor (Kalydeco) has been evaluated in several clinical trials.



- Originally approved in 2012, two trials evaluated ivacaftor (Kalydeco) in patients with G551D mutation in the CFTR gene. The primary outcome in both studies was absolute change from baseline in percent predicted pre-dose FEV1 through 24 weeks of treatment. Trial one evaluated patients 12 years of age and older (10.6%; p<0.0001), and Trial 2 evaluated patients six to 11 years of age (12.5%; p<0.0001). Additional outcomes included change in body weight, change in sweat chloride, and relative risk of pulmonary exacerbation, all of which were statistically significant.</li>
- In 2014, efficacy and safety of ivacaftor (Kalydeco) was evaluated in patients ages six and older with R117H mutation which showed a statistically significant change from baseline in FEV1 and CFQ-R score.
- Between 2015 and 2018, the efficacy and safety of ivacaftor (Kalydeco) expanded into patients with G1244E, G1349D, G178R, G551S, G970R, S1251N, S1255P, and S549R mutations. Outcomes included absolute change in percent predicted FEV1, change in body weight, and CFQ-R Respiratory Domain Score, all of which had statistically significant outcomes; although, there was much variability among the responses per mutation type. Continued rare mutations were further added in 2020.
- In April 2019, the FDA approved ivacaftor (Kalydeco) as the first CFTR modulator to treat eligible infants from six months of age. This was supported by data from the Phase 3 ARRIVAL study. This was based on 11 patients with cystic fibrosis. Furthermore, in September 2020, the FDA approved ivacaftor (Kalydeco) to treat patients four months of age and older. This was supported by a 24-week open-label cohort of the ARRIVAL trial, showing a similar safety profile to other FDA-approved age groups.
- In May 2023, the FDA approved an age expansion down to one month of age or older. This data was based on Trial 8 (ARRIVAL), a phase 3, 24-week, open-label, 2-part study that included patients one month of age or older. Oral granules were mixed with 5mL of age-appropriate soft food or liquid and administered with syringe or spoon (bottle use not recommended). The primary endpoint was safety, assessed by adverse events and clinical laboratory assessments, with secondary endpoints looking at absolute change from baseline in sweat chloride concentration at week 24. This data showed similar safety profile of those two years and older.
- Ivacaftor (Kalydeco) has not been shown to have efficacy in those with the F508del mutation or any of the following: A46D, G85E, E92K, P205S, R334W, R347P, T338I, S492F, I507del, V520F, A559T, R560S, R560T, A561E, L927P, H1054D, G1061R, L1065P, R1066P, R1066C, R1066H, R1066M, L1077P, H1085R, M1101K, W1282X, N1303K.
- IV. The efficacy and safety of ivacaftor/lumacaftor (Orkambi) has been evaluated in patients homozygous for the F508del mutation in the CFTR gene across several clinical trials.
  - Trials 1 and 2 were 24-week, Phase 3, randomized, double-blind, placebo-controlled studies of patients aged 12 years and older with CF who were homozygous for the F508del-CFTR mutation. The primary endpoint in both trials was an absolute change in percent predicted forced expiratory volume in one second (ppFEV1) from baseline at Week 24 assessed as the average of the treatment effects at Week 16 and at Week 24. The treatment difference between ORKAMBI and placebo for the mean absolute change in ppFEV1 from baseline at Week 24 was 2.6 percentage points [95% CI (1.2, 4.0)] in Trial 1 (P=0.0003) and 3.0 percentage points [95% CI (1.6, 4.4)] in Trial 2 (P<0.0001). Additional key second endpoints were also met for</p>

- relative change in percent predicted FEV1 at week 24, absolute change in BMI at week 24 in trial 2.
- Trials 3 and 4 was an expansion in ages 6 to 12; both open-label studies assessing safety and tolerability of ivacaftor/lumacaftor (Orkambi) in younger patients with stable CF and the homozygous F508del-CFTR mutation. There were no new safety markers and an additional lung function measurement of precent predicted FEV1 at week 24 supported a 2.5% within group improvement.
- Trial 6 was an open-label study evaluating safety, tolerability and pharmacokinetics
  of patients aged 2-5 with stable CF and the homozygous F508 del-CFTR mutation.
  This study reported same similar safety and tolerability in the 24 weeks as the prior
  studies
- Trial 7 was a similar open-label study assessing safety in those aged 1-2 with stable CF and homozygous F508del-CFTR mutations. No new safety signals were found in the studies' 24 weeks.
- V. Ivacaftor/tezacaftor (Symdeko) has been evaluated in several trials.
  - Trial 1 evaluated ivacaftor/tezacaftor (Symdeko) against placebo in patients 12 years of age and older that were homozygous for F508del, with the primary endpoint of change in FEV1 (4% vs 0% [3.1-4.8]; p<0.0001). Notable secondary outcomes included number of pulmonary exacerbations from baseline, absolute change in BMI from baseline, and change in CFQ-R Respiratory Domain Score from baseline. The change in number of pulmonary exacerbations was significantly reduced (0.65 [CI 0.48-0.88; p<0.0054).</li>
  - Trial 2 evaluated patients heterozygous for F508del and a second mutation predicted to be responsive to Ivacaftor/tezacaftor (Skydeko). Outcomes evaluated were similar to Trial 1. The change in FEV1 was 6.8 percentage point (CI 5.7-7.8; p<0.0001), while the change in CF-R Reparatory Domain Score was 11.1 points 9CI 8.7-13.6); p<0.0001).</li>
  - Trial 3 evaluated patients who were heterozygous for F508del mutation and a second mutation not predicted to be responsive to tezacaftor/Ivacaftor (Symdeko). The primary efficacy endpoint, a change in FEV1 compared to baseline, was 1.2 percentage points (CI -0.3-2.6), and was not significant. The study was terminated early.
  - The efficacy of ivacaftor/tezacaftor (Symdeko) for patients aged six to 12 years was supported by data from a 24-week, open-label treatment period of 70 patients. Observations of safety were noted to be similar to that of the data available for ages 12 years and above.
- VI. Elexacaftor/tezacaftor/ivacaftor (Trikafta) safety and efficacy was evaluated in the following clinical trials:
  - Trial 1: 24-week, randomized, double-blind, placebo-controlled trial in patients 12 and older (n=403). Subjects had an F508del mutation and a second mutation that resulted in no CFTR protein or a CFTR protein that was nonresponsive to ivacaftor (Kalydeco) or ivacaftor/tezacaftor (Symdeko). A change of 13.8% ppFEV1 (primary endpoint) compared to placebo was seen in this trial.
  - Trial 2: 4-week, randomized, double-blind, active-controlled trial in 107 patients, homozygous for F508del. A change of 10% ppFEV1 (primary endpoint) compared to Symdeko was seen in this trial.



- i. Statistical and clinical improvement in sweat chloride, body mass index, and reduction in pulmonary exacerbations occurred in both trials 1 and 2.
- Trial 3: a 24-week phase 3 open label, multicenter study, enrolled 66 children ages six to 11 years old with CF who had either two copies of the F508del mutation or one copy of the F508del mutation and one minimal function mutation to evaluate safety, pharmacokinetics, and efficacy. The treatment was generally well tolerated, and safety data was similar to those 12 and older.
- Trial 4: Phase 3, 24-week, open label study which enrolled patients 2-5 years (n=75).
  The primary endpoint was safety and secondary endpoints looked at change in
  sweat chloride concentration and change in lung clearance index. Both of these
  showed clinical improvement and there were no new safety signals that were not
  seen in the rest of the clinical program for Trikafta.
- VII. In a published update from 12/2020, Vertex released that the FDA approved updated CFTR gene mutations that were shown to be responsive from *in vitro* data for ivacaftor (Kalydeco), elexacaftor/tezacaftor/ivacaftor (Trikafta), and ivacaftor/tezacaftor (Symdeko). The package inserts have all been included in each drug policy section.
- VIII. Vanzacaftor/tezacaftor/deutivacaftor (Alyftrek) safety and efficacy was evaluated in the following clinical trials:
  - Trial 1 and 2: two identical randomized, active-controlled, double-blind Phase 3 trials (SKYLINE 102 and 103) in individuals aged 12 years and older. Patients in the SKYLINE program were either homozygous for F508del, or heterozygous for F508del with a minimal function mutation, a gating mutation, a residual function mutation, or one other CFTR mutation identified as responsive to elexacaftor-tezacaftor-ivacaftor (Trikafta). All 971 patients had a four-week run-in period to the trial where they received elexacaftor-tezacaftor-ivacaftor (Trikafta) every 12 hours. Following this run-in period, patients were randomized 1:1 to remain on elexacaftor-tezacaftor-tezacaftor-ivacaftor (Trikafta) every 12 hours or vanzacaftor-tezacaftor-deutivacaftor (Alyftrek) once daily. The primary endpoint was the absolute change in ppFEV1 at week 24.
    - i. Vanzacaftor-tezacaftor-deutivacaftor (Alyftrek) was noninferior to elexacaftor-tezacaftor-ivacaftor (Trikafta) in absolute change from baseline in ppFEV1 at week 24 in both trials (SKYLINE 102: least-squares [LS] mean difference, 0.2 [95% CI, -0.7, 1.1]; P <.0001) and SKYLINE 103: LS mean difference, 0.2 [95% CI, -0.5, 0.9]; P <.0001).</p>
    - ii. Vanzacaftor-tezacaftor-deutivacaftor (Alyftrek) also significantly reduced sweat chloride levels at week 24 compared with elexacaftor-tezacaftorivacaftor (Trikafta) in both trials (SKYLINE 102: LS mean difference, -8.4 [95% CI, -10.5, -6.3]; P <.0001 and SKYLINE 103: LS mean difference, -2.8 [95% CI, -4.7, -0.9]; P =.0034).
  - Trial 3: a single-arm, Phase 3 trial (RIDGELINE cohort) in children aged six through eleven with at least one CFTR mutation, including F508del that was responsive to elexacaftor-tezacaftor-ivacaftor (Trikafta). All patients were stable on elexacaftor-tezacaftor-ivacaftor (Trikafta) for at least 28 days before the study period began or received a four-week run in. All 78 patients received vanzacaftor-tezacaftor-deutivacaftor (Alyftrek) once daily based on weight. The primary endpoint was safety and toxicity at the end of 24 weeks. Key secondary endpoints included change from baseline to week 24 in the ppFEV1, sweat chloride concentration.

- i. Participants maintained normal baseline FEV1 % predicted (LS mean absolute change from baseline through week 24 was 0·0 percentage points [95% CI 2·0 to 1·9] with transition to received vanzacaftor-tezacaftor-deutivacaftor (Alyftrek)
- ii. Participants improved upon baseline sweat chloride concentrations, average 40.4 mmol/L, by 8.6mmol/L (95%CI -11.0 to -6.3mmol/L) with vanzacaftor-tezacaftor-deutivacaftor (Alyftrek)
- IX. Vanzacaftor-tezacaftor-deutivacaftor (Alyftrek) is still being studied in RIDGELINE in two other cohorts down to one year of age.
- X. For ease of policy upkeep, each medication is linked to the manufacturer website for the latest package insert to be found.

#### **Investigational or Not Medically Necessary Uses**

I. The aforementioned indications listed as experimental and investigational in Section II are currently being evaluated in clinical trials and/or have not yet shown efficacy and safety in moderate or high-quality clinical trials.

#### References

- 1. Kalydeco [Prescribing Information]. Vertex Pharmaceuticals. Boston, MA. May 2023.
- 2. Orkambi [Prescribing Information]. Vertex Pharmaceuticals. Boston, MA. May 2023.
- 3. Symdeko [Prescribing Information]. Vertex Pharmaceuticals. Boston, MA. June 2022.
- 4. Trikafta [Prescribing Information]. Vertex Pharmaceuticals. Boston, MA. May 2023.
- 5. Alyftrek [Prescribing Information]. Vertex Pharmaceuticals. Boston, MA. December 2024.
- 6. Taylor-Cousar JL, Munck A, McKone EF, et al. Tezacaftor-Ivacaftor in Patients with Cystic Fibrosis Homozygous for Phe508del. N Engl J Med. 2017. 377(21): 2013-2023. DOI: 10.1056/NEJMoa1709846.
- 7. Rowe SM, Daines C, Ringshausen RC, et al. Tezacaftor-Ivacaftor in Residual-Function Heterozygous with Cystic Fibrosis. 377(21): 2024-2035. DOI: 10.1056/NEJMoa1709847.
- 8. Safety and pharmacokinetic study of lumacaftor/Ivacaftor in subjects aged 2 through 5 years with cystic fibrosis, homozygous for F508del. 2017. ClinicalTrials.gov (Identifier NCT02797132).
- 9. Vertex Pharmaceuticals. Gene Mutations and Their Role in Cystic Fibrosis. Available at: https://www.cfsource.com/the-gene
  - $factor/?DSE+CF source.com + \%25282015\%2529 Gene + Factor + + Unbranded + \%2528DTP\%2529 + 2015cf + genetics \& utm\_source = bing \& utm\_medium = cpc \& utm\_source = bing \& utm\_medium = cpc \& utm\_source = bing \& utm\_medium = cpc \& utm\_source = bing \& utm\_source = bing$
  - $\label{lem:compaign} $$m_campaign=DSE\%2520CF source.com\%2520(2015)\&utm_term=cf\%2520genetics\&gclid=CPj28Zy8ycYCFdK3fgodOtcN8w\&gclsrc=ds Accessed 7/10/2015.$
- 10. Vertex Pharmaceuticals. [Media Release]. FDA Approves Orkambi (lumacaftor/ivacaftor) the First Medicine to Treat the Underlying Cause of Cystic Fibrosis for People Ages 12 and Older with Two Copies of the F508del Mutation Retrieved from: http://investors.vrtx.com/releasedetail.cfm?ReleaseID=920555 Accessed 7/10/2015.
- 11. Vertex Pharmaceuticals. [Media Release]. Vertex Receives U.S. Food and Drug Administration Approval of KALYDECO (ivacaftor) for Children with Cystic Fibrosis Ages 2 to 5 who have Specific Mutations in the CFTR Gene Retrieved from: http://investors.vrtx.com/releasedetail.cfm?ReleaseID=902211 Accessed 7/10/2015.
- 12. A study to evaluate the safety, pharmacokinetics, and pharmacodynamics of Ivacaftor in subjects with cystic fibrosis who are less than 24 months of age and have a CFTR gating mutation. 2017. ClinicalTrials.gov (Identifier NCT02725567).
- 13. Quittner A, Suthoff E, Rendas-baum R, et al. Effect of ivacaftor treatment in patients with cystic fibrosis and the G551D-CFTR mutation: patient-reported outcomes in the STRIVE randomized, controlled trial. Health Qual Life Outcomes. 2015;13:93.
- 14. Ratjen F, Hug C, Marigowda G, et al. Efficacy and safety of lumacaftor and ivacaftor in patients aged 6-11 years with cystic fibrosis homozygous for F508del-CFTR: a randomized, placebo-controlled phase 3 trial. Lancet Respir Med. 2017;5(7):557-567.
- 15. Vertex Press Release, April 30, 2019. Investor Relations News and Events. FDA approved Kalydeco (ivcaftor) as first and only CFTR modulator to treat eligible infants with CF as early as six months of age. Available at:

- https://investors.vrtx.com/news-releases/news-release-details/fda-approves-kalydecor-ivacaftor-first-and-only-cftr-modulator. Accessed on June 7, 2019.
- 16. A phase 3 study of VX-445 combination therapy in cystic fibrosis (CF) subjects heterozygous for F508del and a gating or residual function mutation (F/G and F/FR genotypes). NCT04058353. U.S. National Library of Medicine. clinicaltrials.gov. Available at: https://clinicaltrials.gov/ct2/show/NCT04058353?term=elexacaftor+ivacaftor+tezacaftor&draw=2&rank=6.
- 17. VX-445/TEZ/IVA expanded access program for cystic fibrosis (CF) patients heterozygous for F508del mutation and a minimal function mutation (F/MF genotypes). NCT04058210. US. National Library of Medicine. clinicaltrials.gov. Available at:
  - https://clinicaltrials.gov/ct2/show/NCT04058210?term=elexacaftor+ivacaftor+tezacaftor&draw=2&rank=4
- 18. Vertex Press Release. FDA Approves Kalydeco as First and Only CFTR Modulator to Treat Eligible Infants with CF as Early as Four Months of Age. Accessed October 2020. Available at: <a href="https://investors.vrtx.com/news-releases/news-release-details/fda-approves-kalydecor-ivacaftor-first-and-only-cftr-modulator-0">https://investors.vrtx.com/news-releases/news-releases/news-release-details/fda-approves-kalydecor-ivacaftor-first-and-only-cftr-modulator-0</a>.
- 19. Vertex Press Release. FDA-approved CFTR mutations responsive to TRIKATA (elexacaftor/tezacaftor/ivacaftor and ivacaftor), SYMDEKO (tezacaftor/ivacaftor and ivacaftor), or KALYDECO (ivacaftor). Vertex Pharmaceuticals Incorporated. VXR-US-21-2000196 (v1.0) I 12/2020. Available at: <a href="https://investors.vrtx.com/news-releases/news-release-details/vertex-announces-fda-approvals-trikaftar">https://investors.vrtx.com/news-releases/news-releases/news-release-details/vertex-announces-fda-approvals-trikaftar</a>
- 20. Vertex Press Release: Vertex Press Release: Vertex Announces U.S. FDA Approval for TRIKAFTA® (elexacaftor/tezacaftor/ivacaftor and ivacaftor) in Children With Cystic Fibrosis Ages 6 through 11 With Certain Mutations. June 9, 2021. Available at: <a href="https://investors.vrtx.com/news-releases/news-release-details/vertex-announces-us-fda-approval-trikaftar">https://investors.vrtx.com/news-releases/news-release-details/vertex-announces-us-fda-approval-trikaftar</a>
- 21. Vertex Press Release: Vertex Announces U.S. FDA Approval for ORKAMBI® (lumacaftor/ivacaftor) in Children With Cystic Fibrosis Ages 12 to <24 months. Available at: Vertex Announces U.S. FDA Approval for ORKAMBI® (lumacaftor/ivacaftor) in Children With Cystic Fibrosis Ages 12 to <24 months | Business Wire
- 22. Vertex Announces U.S. FDA Approval for TRIKAFTA® (elexacaftor/tezacaftor/ivacaftor and ivacaftor) in Children With Cystic Fibrosis Ages 2 Through 5 With Certain Mutations. Available at <a href="https://news.vrtx.com/news-releases/news-release-details/vertex-announces-us-fda-approval-trikaftar-0">https://news.vrtx.com/news-releases/news-release-details/vertex-announces-us-fda-approval-trikaftar-0</a>
- 23. Vertex Announces U.S. FDA Approval for KALYDECO® (ivacaftor) to Treat Eligible Infants With CF Ages 1 Month and Older. Available at: <a href="https://www.businesswire.com/news/home/20230503006018/en/Vertex-Announces-U.S.-FDA-Approval-for-KALYDECO%C2%AE-ivacaftor-to-Treat-Eligible-Infants-With-CF-Ages-1-Month-and-Older">https://www.businesswire.com/news/home/20230503006018/en/Vertex-Announces-U.S.-FDA-Approval-for-KALYDECO%C2%AE-ivacaftor-to-Treat-Eligible-Infants-With-CF-Ages-1-Month-and-Older</a>
- 24. Heijerman HGM, McKone EF, Downey DG; VX17-445-103 Trial Group. Efficacy and safety of the elexacaftor plus tezacaftor plus ivacaftor combination regimen in people with cystic fibrosis homozygous for the F508del mutation: a double-blind, randomised, phase 3 trial. Lancet. 2019 Nov 23;394(10212):1940-1948. doi: 10.1016/S0140-6736(19)32597-8. Epub 2019 Oct 31. Erratum in: Lancet. 2020 May 30;395(10238):1694. doi: 10.1016/S0140-6736(20)31021-7. PMID: 31679946; PMCID: PMC7571408.
- 25. Middleton PG, Mall MA, Dřevínek P, et al. Elexacaftor-Tezacaftor-Ivacaftor for Cystic Fibrosis with a Single Phe508del Allele. *N Engl J Med*. 2019;381(19):1809-1819. doi:10.1056/NEJMoa1908639

Action and Summary of Changes	Date
Addition of vanzacaftor/tezacaftor/deutivacaftor (Alyftrek) to the policy. Removal of renewal criteria as the policy is for the length of benefit.	05/2025
Updated approval duration to be for length of approval	05/2024
Updated age expansion for Kalydeco and Trikafta with new approvals. Updated supporting evidence to mirror other age expansions.	06/2023
Updated age expansion for Orkambi with new approval. Updated supporting evidence to mimic other age expansion trial data.	10/2022
Updated age for Trikafta with new FDA approval. Updated links to the PI to reflect a link to each manufacturer page	08/2021
Updated <i>CFTR</i> gene mutation indications with new <i>in vitro data,</i> adding additional attestation and PI for verification to that mutation.	02/2021
Kalydeco age requirement updated to four months of age (previous six) based on updated FDA-approval.	10/2020
New FDA-approved therapy, Trikafta, added to the policy. Grammatical changes and formatting edits.	02/2020
Criteria combined, transitioned to policy format for all medications. Added new indication for Kalydeco for ages 6 months and older. Symdeko now approved down to six years of age.	06/2019

Criteria update: New indication for Orkambi, approved in CF patients two years of age and older. New approval in CF for patients between the ages of 12 and 24 months for Kalydeco, previously approved only for 24 months and older. Criteria added to not allow concomitant use.	09/2018
Updated criteria to new format, removed question assessing liver enzymes levels, added references, added question regarding combination therapy with other CFTR modulating medications.  Symdeko criteria created.	05/2018
Criteria update: Excluded samples and updated renewal language to general improvement.	01/2016
Criteria apaate. Excluded samples and apaated renewal language to general improvement.	- ,
Policy created	02/2012



# Cystine Depleting Agents UMP POLICY



Policy Type: PA/SP Pharmacy Coverage Policy: UMP118

#### **Description**

Cysteamine bitartrate (Cystagon; Procysbi) is a cystine-depleting agent that lowers cystine levels within cells.

#### **Length of Authorization**

Initial: Six monthsRenewal: 12 months

#### **Quantity limits**

Product Name	Dosage Form	Indication	Quantity Limit
custoamino IR (Custagon)	50 mg capsule		60 capsules/30 days
cysteamine IR (Cystagon)	150 mg capsule		1.95 g/m <sup>2</sup> /day
	25 mg DR capsule	Nephropathic	60 capsules/30 days
systematica DD (Dragushi)	75 mg DR capsule	cystinosis	1.95 g/m <sup>2</sup> /day
cysteamine DR (Procysbi)	75 mg DR granule packet		1.95 g/m <sup>2</sup> /day
	300 mg DR granule packet		1.95 g/m <sup>2</sup> /day

#### **Initial Evaluation**

Cysteamine bitartrate IR (Cystagon) is the preferred cystine-depleting agent.

- Patients must have failed, have contraindication to, or intolerance of cysteamine bitartrate IR (Cystagon) prior to the consideration of cysteamine bitartrate DR (Procysbi).
  - There is no prior authorization required for cysteamine bitartrate IR (Cystagon) when used for nephropathic cystinosis unless requesting above the quantity limit noted above.
- I. **Cysteamine bitartrate DR (Procysbi)** may be considered medically necessary when the following criteria below are met:
  - A. A diagnosis of **nephropathic cystinosis** when the following are met:
    - 1. Diagnosis has been confirmed with <u>ONE</u> of the following:
      - i. Presence of corneal cysteine accumulation; **OR**
      - ii. CTNS gene analysis; OR
      - iii. Elevated intracellular cystine levels (>1nmol cystine/mg protein); AND
    - 2. Documentation member has an intolerance or contraindication to cysteamine bitartrate IR (Cystagon); **OR** 
      - i. Documentation of unavoidable non-adherence to cysteamine IR (Cystagon) that prevents the achievement of optimal white blood cell (WBC) cystine levels (<1 nmol ½ cystine per mg protein); AND
    - 3. Dose requested does not exceed 1.95 g per m<sup>2</sup> per day



II. Cysteamine bitartrate (Cystagon, Procysbi) is considered <u>investigational</u> when used for all other conditions.

#### **Renewal Evaluation**

- I. Member has received a previous prior authorization approval for this agent through this health plan or has been established on therapy from a previous health plan; **AND**
- II. Member is not continuing therapy based off being established on therapy through samples, manufacturer coupons, or otherwise. If they have, initial policy criteria must be met for the member to qualify for renewal evaluation through this health plan; **AND**
- III. Member has exhibited improvement or stability of disease symptoms [e.g., reduction in leukocyte cystine concentration]; **AND**
- IV. If request is for a dose increase, the new dose does not exceed 1.95 g per m<sup>2</sup> per day.

- I. Cystinosis is a rare, multisystem genetic disorder caused by mutations within the CTNS gene on chromosome 17p13, which is characterized by the accumulation of cystine in different organs and tissues, increasing the potential for severe organ dysfunction. It is further classified into three forms known as infantile (nephropathic) cystinosis, late-onset (juvenile) cystinosis, and adult (benign or ocular nonnephropathic) cystinosis. Corneal cystine crystal accumulation may be present in all three types of cystinosis. Treatment of cystinosis is comprised of the amelioration of symptoms, the administration of cysteamine, and renal transplantation for those who progress to end-stage renal disease (ESRD). Ophthalmic cysteamine is prescribed to prevent corneal deposits, because the oral formulation does not reach the cornea due to absent corneal vascularization.
- II. Diagnosis of cystinosis is confirmed by elevated intraleukocyte cystine content, (i.e. measuring cystine levels in polymorphonuclear leukocytes), detection of *CTNS* gene mutation, or demonstration of cystine corneal crystals by the slit lamp examination.
- III. The immediate-release preparation of cysteamine bitartrate (Cystagon) is the most used formulation. The dose should be progressively increased from 10 to 50 mg/kg per day (maximum dose of 1.95 gm/m2 per day), given in divided doses every six hours. Cystine levels are measured in white blood cells once a maintenance dose is reached, this is then followed by monitoring monthly for three months, quarterly for one year, and then twice a year. Blood sampling should be obtained six hours after taking a dose of cysteamine. The goal of cysteamine therapy is to lower WBC cystine levels to an optimal target level of less than 1 nmol half-cystine/mg protein.
- IV. The safety and efficacy of cysteamine bitartrate IR (Cystagon) was demonstrated in the National Collaborative Cysteamine Study (NCCS) which treated 94 children with nephropathic cystinosis with increasing doses of cysteamine HCI (mean dose 54 mg/kg/day) to attain white cell cystine levels of <2 nmol ½ cystine per mg protein 5 to 6 hours post-dose in comparison with an historical control group of 17 children who had been in the placebo group of a randomized placebo-controlled trial of ascorbic acid. The average median white cell cystine level attained during treatment in the NCCs was 1.7 ± 0.2 nmol ½ cystine per mg protein. Among cysteamine

- patients, glomerular function was maintained over time despite the longer period of treatment and follow-up (up to 5 years vs. 2 years with placebo).
- V. Cysteamine bitartrate (Procysbi) is a delayed-release formulation of cysteamine bitartrate (Cystagon). The delayed-release (Procysbi) formulation is dosed twice daily, while the immediate release (Cystagon) is dosed four times daily. Currently, there is insufficient evidence to support an additional adherence benefit from taking cysteamine DR (Procysbi) when considered together with the extensive increase in cost (estimated 90x increase). Additionally, in the pivotal trial for cysteamine DR (Procysbi), there was a higher incidence of adverse reactions in patients taking the delayed release product compared to patients taking immediate-release cysteamine (Cystagon).

#### References

- 1. Cystagon [Prescribing Information]. Morgantown, WV: Mylan Pharmaceuticals Inc.; August 2021.
- 2. Procysbi [Prescribing Information]. Novato, CA: Raptor Pharmaceuticals, Inc.; February 2022.
- 3. UpToDate, Inc. Cystinosis. UpToDate [database online]. Waltham, MA. Last updated March 11, 2022. Available at: http://www.uptodate.com/home/index.html.
- 4. National Organization for Rare Disorders. Cystinosis. Available at: https://rarediseases.org/rare-diseases/cystinosis/

Action and Summary of Changes	Date
Removed PA for cysteamine bitartrate (Cystagon) in favor of RDx edit programming. Adjusted policy to reflect programming change. Updated supporting evidence.	02/2024
Addition of Procysbi granule packets	04/2020
Policy created	11/2019



# dalfampridine ER (Ampyra®) UMP POLICY



Policy Type: PA/SP Pharmacy Coverage Policy: UMP103

#### **Description**

Dalfampridine ER (Ampyra) is an orally administered broad-spectrum potassium channel blocker with an unknown mechanism of action for its therapeutic effect.

#### **Length of Authorization**

Initial: Six monthsRenewal: 12 months

#### **Quantity limits**

Product Name	Indication	Dosage Form	Quantity Limit
dalfampridine ER (Ampyra)	Improve walking in patients with multiple sclerosis	10 mg tablets	60 tablets/30 days

- I. **Dalfampridine ER (Ampyra)** may be considered medically necessary when the following criteria below are met:
  - A. Member is 18 years of age or older; AND
  - B. Must be prescribed by, or in consultation with, a neurologist; AND
  - C. A diagnosis of **multiple sclerosis** when the following are met:
    - 1. Member does <u>not</u> have a history of seizures; **AND**
    - 2. Member has a creatinine clearance (CrCl) >50 mL/min; AND
    - Member has difficulty walking or leg weakness; AND
      - i. Member must be able to ambulate (i.e., not wheelchair bound); AND
    - Member is taking concurrent disease modifying therapy for multiple sclerosis (i.e., glatiramer acetate, dimethyl fumarate, interferon beta-1a, etc.) unless contraindicated.; AND
    - 5. If request is for brand Ampyra, documentation of treatment with generic dalfampridine ER has been ineffective, contraindicated, or not tolerated
- II. Dalfampridine ER (Ampyra) is considered <u>investigational</u> when used for all other conditions, including but <u>not limited to</u>:
  - A. Acute spinal cord injury
  - B. Disorder of neuromuscular transmission
  - C. Alzheimer's disease, dementia
  - D. Botulism
  - E. Reversal of neuromuscular blockade
  - F. Toxicity of calcium channel blockers



G. Non-ambulating members with multiple sclerosis

#### **Renewal Evaluation**

- I. Member has received a previous prior authorization approval for this agent through this health plan or has been established on therapy from a previous health plan; **AND**
- II. Member is not continuing therapy based off being established on therapy through samples, manufacturer coupons, or otherwise. If they have, initial policy criteria must be met for the member to qualify for renewal evaluation through this health plan; **AND**
- III. Member is taking concurrent disease modifying therapy for multiple sclerosis (i.e., glatiramer acetate, dimethyl fumarate, interferon beta-1a, etc.) unless contraindicated.; **AND**
- IV. Member has demonstrated disease stability or improvement (e.g improvement in walking distance or speed); **AND**
- V. If request is for brand Ampyra, documentation of treatment with generic dalfampridine ER has been ineffective, contraindicated, or not tolerated

- I. Multiple sclerosis (MS) is a common immune-mediated inflammatory disease of the central nervous system, and is characterized by multifocal areas of demyelination with loss of oligodendrocytes and astroglial scarring. However, because symptoms are non-specific and there are no clinical findings that are unique to MS, evaluation and care of patients with MS should be conducted by a specialist.
- II. Dalfampridine ER (Ampyra) was studied in two randomized controlled trials that evaluated improvement in the timed 25-foot walk using percentage of timed walk responders as the primary outcome. Patients included in the clinical trials were required to be able to ambulate. Dalfampridine ER (Ampyra) had a significantly greater number of responders compared to placebo in both trials. Trial one had 42.9% vs 9.3% responders (p<0.0001) for dalfampridine ER (Ampyra) and placebo respectively. Trial two had 35% vs 8% responders (p<0.0001) for dalfampridine ER (Ampyra) and placebo respectively.
- III. Dalfampridine ER (Ampyra) has only been studied in patients aged 18 years and older; therefore, safety and efficacy of dalfampridine ER (Ampyra) in the pediatric population remains undefined.
- IV. Use of dalfampridine ER (Ampyra) is contraindicated in patients with a prior history of seizure and in those with a CrCl less than 50 mL/min. Seizures have been reported in patients with no history of seizure, and minor renal impairment (CrCl 51 to 80 mL/min) may increase risk of seizures. Permanent discontinuation is advised if seizures occur.
- V. Dalfampridine ER (Ampyra) is typically seen as a complementary therapy to disease modifying therapy (DMT), which remains the standard of care for MS patients to prevent progression of disease. This position is supported by the Guidelines and Best Practices for Appropriate Use of Dalfampridine in Managed Care Populations published in the American Journal of Managed Care. However, multiple clinical trials and meta analyses have identified that the efficacy of dalfampridine is not dependent on DMT or any other medication. The FDA label notes that in the pivotal trials, the majority of patients (63%) were using DMT (interferons, glatiramer acetate, or natalizumab), but the magnitude of improvement in walking speed was independent

of concomitant treatment with these agents. Notably, dalfampridine has the highest utility when initiated in the early stages of MS, and thus initiation soon after diagnosis is imperative to preserve motor function and ambulation. Although there may be instances where monotherapy with dalfampridine ER (Ampyra) may be appropriate based on patient specific characteristics, the use of dalfampridine ER (Ampyra) as complementary therapy to DMT remains appropriate to ensure all facets of MS are addressed.

#### **Investigational or Not Medically Necessary Uses**

- I. Dalfampridine ER (Ampyra) has not been adequately studied for the following conditions and does not have established safety and efficacy in these populations:
  - A. Acute spinal cord injury
  - B. Disorder of neuromuscular transmission
  - C. Alzheimer's disease, dementia
  - D. Botulism
  - E. Reversal of neuromuscular blockade
  - F. Toxicity of calcium channel blockers
- II. Dalfampridine ER (Ampyra) was only studied in patients able to ambulate and is not indicated for non-ambulating members with multiple sclerosis

#### References

- 1. Dalfampridine ER [Prescribing Information]. Basking Ridge, NJ: Micro Labs USA, Inc. March 2019.
- 2. UpToDate, Inc. Symptom management of multiple sclerosis in adults. UpToDate [database online]. Waltham, MA. Updated 09/24/2019. Available at: http://www.uptodate.com/home/index.html. [Accessed 10/08/2019].
- 3. Goodman AD, Brown TR, Krupp LB, et al. Sustained-release oral fampridine in multiple sclerosis: a randomised, double-blind, controlled trial. Lancet. 2009;373(9665):732-8.
- 4. Goodman AD, Brown TR, Edwards KR, et al. A phase 3 trial of extended release oral dalfampridine in multiple sclerosis. Ann Neurol. 2010;68(4):494-502.
- 5. Goodman AD, Betoux F, Brown TR, et al. Long-term safety and efficacy of dalfampridine for walking impairment in patients with multiple sclerosis: Results of open-label extensions of two Phase 3 clinical trials. 2015, Vol. 21(10): 1322-1331.
- 6. Zhang E, Tian X, Li R, et al. Dalfampridine in the treatment of multiple sclerosis: a meta-analysis of randomized controlled trials. *Orphanet J Rare Dis.* (2021) 16:87.
- 7. Miravelle AA. Guidelines and Best Practices for Appropriate Use of Dalfampridine in Managed Care Populations. *Am J Manag Care*. 2011;17:S154-S160.
- 8. Baird JF, Sandroff BM, Motl RW. Therapies for mobility disability in persons with multiple sclerosis. *Expert Rev Neurother*. 2018 June; 18(6): 493-502.

Action and Summary of Changes	Date
Annual review completed. Adjusted length of initial duration to six months. Added requirement that	
member has difficulty walking to initial criteria and member is using in combination with DMT to renewal	03/2023
criteria. Updated supporting evidence.	
Added requirement to trial generic dalfampridine ER prior to branded Ampyra on continuation	05/2022
Transitioned criteria to policy	10/2019
Previous reviews	10/2011;

05/2013;
01/2016;
11/2018;



# dasatinib (SPRYCEL®)



Policy Type: PA/SP Pharmacy Coverage Policy: UMP016

Split Fill Management\*

#### **Description**

Dasatinib (Sprycel) is an orally administered tyrosine kinase inhibitor.

#### **Length of Authorization**

Initial: Six monthsRenewal: 12 months

#### **Quantity limits**

Product Name	Dosage Form	Indication	Quantity Limit
	20 mg tablets	Dhiladalahia shuamasa masitiya	90 tablets/30 days
	50 mg tablets	Philadelphia chromosome-positive	30 tablets/30 days
	70 mg tablets	(Ph+) Chronic myeloid leukemia (CML)/ Ph+ Acute lymphoblastic leukemia	30 tablets/30 days
dasatinib (Sprycel)	80 mg tablets	(ALL)	30 tablets/30 days
	140 mg tablets	(ALL)	30 tablets/30 days
	100 mg tablets	Chronic phase CML	30 tablets/30 days
	70 mg tablets	Gastrointestinal Stromal Tumors (GIST)	60 tablets/30 days
	20 mg tablets	Philadelphia chromosome-positive	90 tablets/30 days
	50 mg tablets	(Ph+) Chronic myeloid leukemia (CML)/	30 tablets/30 days
generic dasatinib	70 mg tablets	Ph+ Acute lymphoblastic leukemia	30 tablets/30 days
	80 mg tablets	(ALL)	30 tablets/30 days
	140 mg tablets		30 tablets/30 days
	100 mg tablets	Chronic phase CML	30 tablets/30 days
	70 mg tablets	Gastrointestinal Stromal Tumors (GIST)	60 tablets/30 days

- I. **Dasatinib (Sprycel)** may be considered medically necessary when the following criteria below are met:
  - A. Prescribed by, or in coordination with, an oncologist; AND
  - B. Request is for generic dasatinib; OR
    - If request is for brand Sprycel, generic dasatinib has been ineffective, not tolerated, or is contraindicated; AND
  - C. A diagnosis of one of the following:
    - 1. Philadelphia chromosome-positive (Ph+) acute lymphoblastic leukemia (ALL); AND
      - Adult member with resistance or intolerance to prior therapy; AND
        - a. If resistance to prior TKI therapy:
          - Member does not have BCR-ABL mutations T315I, V299L, or F317L; OR



- ii. Newly diagnosed pediatric member ≥1 year of age; AND
- iii. Used in combination with chemotherapy; **OR**

#### 2. Ph+ Chronic myeloid leukemia (CML); AND

- i. Adult or pediatric member with newly diagnosed Ph+ CML in chronic phase; OR
- ii. Adult or pediatric member with chronic, accelerated, or myeloid or lymphoid blast phase Ph+ CML with resistance or intolerance to prior therapy; AND
  - a. If resistance to prior TKI therapy:
    - i. Member does not have BCR-ABL mutations T315I, V299L, and F317L; OR

#### 3. Gastrointestinal Stromal Tumors (GIST); AND

- BCR-ABL KD mutational status contains PDGFRA D842V mutation; AND
- ii. Member has tried and failed imatinib (Gleevec) AND sunitinib (Sutent) AND regorafenib (Stivarga) for the treatment of gastrointestinal stromal tumors
- II. Dasatinib (Sprycel) is considered <u>investigational</u> when used for all other conditions, including but not limited to:
  - A. Pancreatic cancer Metastatic

#### **Renewal Evaluation**

I. No increase in the rate of disease progression while on therapy

- Per NCCN guidelines dasatinib (Sprycel) is not active against cells harboring the ABL mutations T315I, V299L, and F317L. Thus for patients with disease resistant to TKI therapy it becomes important to identify potential ABL mutations that may underlie the observed resistance to treatment.
- II. The efficacy of Sprycel was investigated in open label trials in adult patients with Ph+ CML or Ph+ ALL whose disease was resistant to, or were intolerant to, imatinib: 1,158 patients had chronic phase CML, 858 patients had accelerated phase, myeloid blast phase, or lymphoid blast phase CML, and 130 patients had Ph+ ALL. Overall, 80% of patients had imatinib-resistant disease and 20% of patients were intolerant to imatinib. The primary efficacy endpoint of major cytogenetic response (MCyR) in chronic phase CML was met in 63% of patients. The primary efficacy endpoint of major hematologic response (MaHR) in accelerated phase, myeloid blast phase, lymphoid blast phase CML, and Ph+ ALL was met in 44% of Sprycel patients by 7 years.
- III. Prior therapy includes a minimum of 30 to 60 day trial of imatinib 400mg or more per day without a complete hematologic response or discontinuation of imatinib therapy due to toxicity. Dosing may be escalated to 180 mg once daily in patients who do not achieve a hematologic or cytogenic response at the recommended dosage.
- IV. In clinical trials imatinib intolerance was defined as inability to tolerate 400 mg or more of imatinib per day or discontinuation of imatinib because of toxicity.
- V. The approval for Sprycel for pediatric patients with Ph+ ALL was based on findings from a phase II trial (NCT01460160), which demonstrated a 3-year event-free survival (EFS) 64.1% (95% CI,

- 52.4%-74.7%) in 78 pediatric patients with newly diagnosed B-cell precursor Ph+ ALL. This trial compared dasatinib (Sprycel) plus chemotherapy versus chemotherapy alone in the external historical control trial. Another TKI, Gleevec, was approved for this same patient population in 2013. There is no head-to-head study comparing Gleevec to Sprycel for Ph+ ALL in pediatric patients. The NCCN guidelines recommend all tyrosine kinase inhibitors within the same 2a recommendation.
- VI. Dasatinib (Sprycel) in the setting of newly diagnosed chronic phase CML in adults was approved based on the DASISION trial (NCT00481247) an open label, randomized trial comparing Sprycel to imatinib. The primary endpoint of rate of confirmed complete cytogenetic response (CCyR) within 12 months was achieved in 76.8% of Sprycel patients versus 66.2% of imatibib patients. After 60 months follow-up, median time to confirmed complete cytogenetic response was 3.1 months in 215 Sprycel responders and 5.8 months in 204 imatinib responders.
- VII. Treatment of Ph+ CML in chronic phase in pediatric patients ≥1 year of age was evaluated in two pediatric studies: an open-label, non-randomized dose-ranging trial (NCT00306202) and an open label, non-randomized, single-arm trial (NCT00777036). With a median follow-up of 4.5 years in newly diagnosed patients, the median durations of CCyR, MCyR, and major molecular response (MMR) could not be estimated as more than half of the responding patients had not progressed at the time of data cut-off. With a median follow-up of 5.2 years in imatinib-resistant or intolerant patients, the median durations of CCyR, MCyR, and MMR could not be estimated as more than half the responding patients had not progressed at the time of data cut-off.
- VIII. In the setting of GIST, NCCN guidelines recommend following imatinib and sutinib, therapy with regorafenib (Cat 1). Regorafenib may then be followed by dasatinib (Sprycel) (Cat 2a). Dasatinib (Sprycel) is thus recommended as a fourth line agent in the setting of D842V mutation status.
- IX. Dasatinib (Sprycel) has been studied in patients of various ages, ranging all the way down to 1 year old, in the treatment of Philadelphia chromosome-positive acute lymphoblastic leukemia (Ph+ ALL). The COG AALL-0622 trial included patients 1-30 years of age (n=60) with Ph+ ALL that were considered at standard risk (i.e., allogenic hematopoietic stem-cell transplantation was not recommended yet). Patients were treated with an intensive chemotherapy regimen combined with dasatinib 60 mg/m2. Patients received dasatinib 60 mg/m2 continuously if they completed therapy through week 23 without dose-limiting toxicities. Results demonstrated the 3-year event-free survival (EFS) rate was 84.6% + 5.7%. There were no deaths resulting from toxicity and the combination of dasatinib plus intensive chemotherapy was found to be safe. Long term follow-up of dasatinib (Sprycel) in the treatment of Ph+ ALL was completed in various durations and chemotherapy regimens. Those studies demonstrated consistent, positive results compared to AALL-0622 regarding event-free survival (74.6%, median follow-up of 53 months). In addition, various long-term follow-up studies demonstrated similar overall survival rates (e.g., around 40%). Grade 3 and 4 adverse events observed include bleeding, pleural and/or pericardial effusions, diarrhea, infections, and elevated transaminases with none being a concern. Overall, these are lower quality trials (i.e., small population, surrogate markers); however, there is moderate confidence in the data as there are multiple trials that overall porin in the direction of positive results.

#### **Investigational or Not Medically Necessary Uses**

#### I. Pancreatic Cancer Metastatic

A. Sprycel is currently being evaluated for use in metastatic pancreatic cancer and is the subject of ongoing clinical trials. A phase 2 study of dasatinib (Sprycel) added to gemcitabine for subjects with locally-advanced pancreatic cancer (LAPC) was recently completed.

#### References

- 1. Sprycel [package insert]. Princeton, NJ. Bristol-Myers Squibb Company. December 2018
- 2. Trent JC,Wathen K, von Mehren M, et al. A phase Ilstudy of dasatinib for patients with imatinib-resistant gastrointestinal stromal tumor (GIST) [abstract]. J Clin Oncol 2011; 29 (15\_Suppl): Abstract 10006

  Demetri GD, Lo Russo P, MacPherson IR, et al. Phase Idose-escalation and pharmacokinetic study of dasatinib in patients with advanced solid tumors. Clin Cancer Res 2009; 15:6232-6240.
- 3. Dewaele B, Wasag B, Cools J, et al. Activity of dasatinib, a dual SRC/ABL kinase inhibitor, and IPI-504, a heat shock protein 90 inhibitor, against gastrointestinal stromal tumor-associated PDGFRAD842V mutation. Clin Cancer Res. 2008;14(18):5749-58.
- Demetri GD, Reichardt P, Kang YK, et al. Efficacy and safety of regorafenib for advanced gastrointestinal stromal tumours after failure of imatinib and sunitinib (GRID): an international, multicentre, randomized, placebo-controlled, phase 3 trial. Lancet. 2013;381(9863):295-302.
   National Comprehensive Cancer Network. NCCN Clinical Practice Guideline in Oncology. Soft Tissue Sarcoma Version 2.2019. February 7, 2019.

Action and Summary of Changes	Date
Added supporting evidence for dasatinib in the treatment of Ph+ ALL.	02/2025
Added generic dasatinib to the policy and required a t/f of generic dasatinib prior to use of branded product	09/2024
Updated to new format. Added new indication in pediatric patients with newly diagnosed Ph+ ALL. Added patient specific mutation assessment in the relapsed CML and ALL settings.	02/2019
Removed pregnancy question and adult only language as this is now approved for pediatric indications. Added regorafenib as an additional prior agent in GIST indication, as well as assessing patient specific mutation that received benefit in GIST in the salvage setting.	01/2018
Previous Reviews	03/2017

<sup>\*</sup> The Moda Split Fill program is a physician-centric, patient engagement program intended to provide enhanced patient and physician support while accomplishing the goals of minimizing waste and avoiding incremental healthcare costs due to medication intolerance and unexpected change or termination of therapy regimen. Under the Split Fill program, the identified medications are programmed for fills of up to a 14 or 15-day supply for the duration of the first three months (86 or 90 days) of therapy. This program affords additional interactions with a specialty pharmacist, allowing more frequent assessments of side effects and barriers to adherence. Each fill is administered at half of the member cost-share, thereby reducing the economic burden if they must discontinue therapy mid-month.



## decitabine/cedazuridine (Inqovi™) **\*\*** ArrayF **UMP POLICY**



#### Policy Type: PA/SP Pharmacy Coverage Policy: UMP202

#### Description

Decitabine/cedazuridine (Inqovi) is an orally administered combination of DNA methylation inhibitor and cytidine deaminase inhibitor.

#### **Length of Authorization**

Initial: Six months Renewal: 12 months

#### **Quantity Limits**

Product Name	Dosage Form	Indication	Quantity Limit
decitabine/cedazuridine (Inqovi)	35/100 mg tablet	Myelodysplastic Syndrome (MDS); Chronic myelomonocytic leukemia (CMML)	5 tablets/28 days

- Decitabine/cedazuridine (Ingovi) may be considered medically necessary when the following criteria are met:
  - A. Member is 18 years of age or older; AND
  - B. Medication is prescribed by, or in consultation with, an oncologist or hematologist; AND
  - C. Decitabine/cedazuridine (Ingovi) will be used as monotherapy; AND
  - D. Provider attests that member's bone marrow blast count is less than (<) 20%; AND
  - E. Member has a diagnosis of Myelodysplastic syndrome (MDS); AND
    - I. Member has one of the following French-American-British (FAB) subtypes of myelodysplastic syndrome (MDS):
      - a. Refractory anemia; OR
      - b. Refractory anemia with ringed sideroblasts; OR
      - c. Refractory anemia with excess blasts; OR
      - d. Chronic myelomonocytic leukemia (CMML); AND
    - II. Documentation of the members International Prognostic Score (IPSS) denoting whether the member has intermediate or high risk (e.g. IPSS Intermediate-1; Intermediate-2, or high risk); AND
    - III. Treatment with IV azacitidine (Vidaza) OR IV decitabine (Dacogen) has been ineffective, contraindicated, or not tolerated
- Decitabine/cedazuridine (Inqovi) is considered investigational when used for all other conditions, II. including but not limited to:
  - A. Acute myeloid leukemia (AML)



- B. Lower risk myelodysplastic syndrome (e.g. IPSS low; IPSS-R Very low, low; WPSS very low, low)
- C. Refractory anemia with del(5q) abnormality
- D. Chronic myelogenous leukemia (CML)
- E. Acute lymphoblastic leukemia (ALL)
- F. Multiple myeloma (MM)
- G. Ovarian cancer

#### **Renewal Evaluation**

- I. Member has received a previous prior authorization approval for this agent through this health plan; **AND**
- II. Member is not continuing therapy based off being established on therapy through samples, manufacturer coupons, or otherwise. Initial policy criteria must be met for the member to qualify for renewal evaluation through this health plan; AND
- III. Member has exhibited response to treatment defined by complete or partial response to treatment, disease stabilization, or achieving transfusion independence

- Decitabine/cedazuridine (Inqovi) is FDA-approved for use in patients aged 18 years and older.
  Decitabine/cedazuridine (Inqovi) is a combination of DNA methylation inhibitor and cytidine
  deaminase inhibitor, indicated for the treatment of MDS, including previously treated and
  untreated, de novo and secondary MDS, and CMML.
- II. Myelodysplastic syndrome is a heterogeneous disease involving ineffective, dysplastic hematopoiesis leading to cytopenias, bleeding, infections, and in one-third of patients ultimately progressing to acute AML. CMML is a related hematopoietic condition involving peripheral blood monocytosis. MDS may be classified in to seven subtypes as per French-British-American (FAB) system. Decitabine/cedazuridine (Inqovi) received FDA-approved for four of the seven subtypes, namely: refractory anemia; refractory anemia with ringed sideroblasts; refractory anemia with excess blasts; and CMML. Additionally, approval of decitabine/cedazuridine (Inqovi) was limited to intermediate-1 (Int-1), Int-2, and high-risk MDS according to the IPSS classification.
- III. Based on symptoms at presentation (fatigue, bone pain, frequent infections, and bleeding), MDS may be misdiagnosed as other conditions such as anemia, HIV infection, autoimmune disorder or osteomyelitis. Proper diagnosis and treatment of MDS requires histochemical and cytogenetic studies; therefore, decitabine/cedazuridine (Inqovi) must be prescribed by, or in consultation with an oncologist or hematologist.
- IV. The only FDA-approved therapies for Int-1, Int-2, and high-risk MDS and CMML are IV administered hypomethylating agents (HMA): azacitidine (Vidaza) and decitabine (Dacogen). Lenalidomide (Revlimid) oral capsule also has FDA approval for treatment of MDS; however, use of this drug is limited to transfusion-dependent anemia in low-risk MDS with 5q deletion. Decitabine/cedazuridine (Inqovi) tablet is the first oral HMA and provides the advantage of self-

- administration for patients. Decitabine/cedazuridine (Inqovi) may be considered an alternative first-line therapy option for MDS and CMML treatment.
- V. Regimens involving combination of IV administered HMA (azacitidine and decitabine) with other agents such has ruxolitinib (Jakafi), and venetoclax (Venclexta) have been studied and recommended by NCCN guidelines in the settings of MDS, CMML, and AML. Limited low quality clinical data are also available with respect to combinations of IV HMA with lenalidomide (Revlimid), vorinostat (Zolinza), phenylbutyrate or valproic acid. However, efficacy and safety of decitabine/cedazuridine (Inqovi) in combination with other drugs for the treatment of MDS and CMML has not been studied and remains unknown. Additionally, decitabine/cedazuridine (Inqovi) has not received FDA-approval for any other indications (e.g. CLL, AML).
- VI. Decitabine/cedazuridine (Inqovi) was studied in two (Phase 2 ASTX727-1-B trial, and Phase 3 ASCERTAIN), open-label, randomized, crossover trials in 222 patients with Int-1 or Int-2 or high risk MDS or CMML. Patients with de novo or secondary MDS or CMML were included. Additional inclusion criteria consisted of absence of secondary hematological malignancy and a bone marrow blast count of ≤ 20% (of note, a bone marrow blast count of >20% is a parameter used in differential diagnosis of AML versus MDS). One prior cycle of decitabine or azacitidine was allowed, but no other chemotherapy within two weeks before randomization was permitted.
- VII. The primary efficacy outcome was pharmacokinetic (PK) measurement of five-day exposure of oral decitabine/cedazuridine (Inqovi) vs IV decitabine, using area under the curve (AUC) during first two cycles of treatment. Decitabine/cedazuridine (Inqovi) showed comparable PK data to that of IV decitabine during cycles one and two of the treatment. For Phase 3 (ASCERTAIN) study, five-day oral/IV decitabine exposure was 98.9% (90% CI; 92.7, 105.6). Additionally, overall response rates (ORR) were reported in 60% patients across all cohorts during Phase 2 trial, with 21% patients exhibiting complete response (CR) to decitabine/cedazuridine (Inqovi).
- VIII. Safety data was pooled from both studies. Reported treatment emergent adverse events (TEAE) were similar between oral and IV decitabine patient populations with neutropenia, thrombocytopenia, leukopenia, anemia, pneumonia, and sepsis as the most common. Gastro-intestinal (GI) adverse reactions were comparable between oral and IV formulations of decitabine. Thirteen (6.1%) deaths were reported during treatment period, among which, 11 (5.2%) were associated to adverse events. Overall, 30-day mortality rate was 0.5%.
- IX. Decitabine/cedazuridine (Inqovi) has not been compared with IV azacitidine (Vidaza) or IV decitabine (Dacogen) in head-to-head clinical trials. The majority of the safety and efficacy data for hypomethylating agents in the MDS treatment space are rooted in the trials for the IV therapies. Approval of decitabine/cedazuridine (Inqovi) was based off of comparative pharmacokinetic exposure to decitabine between oral and IV formulations. Although this trial showed comparable efficacy and safety, there is lack of data to show superiority of the oral decitabine/cedazuridine (Inqovi) over IV decitabine (Dacogen). Weighing the safety, efficacy, cost, and clinical experience, IV therapies are considered standard and appropriate high-value treatment options for MDS and CMML and are preferred over decitabine/cedazuridine (Inqovi).

#### **Investigational or Not Medically Necessary Uses**

I. Decitabine/cedazuridine (Inqovi) has not been sufficiently studied for safety and efficacy for any other condition to date.



#### References

- Steensma DP, Baer MR, Slack JL, Buckstein R, Godley LA, Garcia-Manero G, et al. Multicenter study of decitabine administered daily for 5 days every 4 weeks to adults with myelodysplastic syndromes: the alternative dosing for outpatient treatment (ADOPT) trial. J Clin Oncol. 2009;27(23):3842–3848.
- 2. Greenberg PL, Tuechler H, Schanz J, Sanz G, Garcia-Manero G, Solé F, et al. Revised international prognostic scoring system for myelodysplastic syndromes. Blood. 2012;120(12):2454–2465.
- 3. Garcia-Manero G. Myelodysplastic syndromes: 2015 update on diagnosis, risk-stratification, and management. Am J Hematol. 2015;90(9):832–841.
- Garcia-Manero G, Griffiths EA, Steensma DP, et al. Oral cedazuridine/decitabine for MDS and CMML: a phase 2 pharmacokinetic/pharmacodynamic randomized crossover study. *Blood*. 2020;136(6):674-683. doi:10.1182/blood.2019004143.
- Garcia-Manero G, McCloskey J, Griffiths EA, Yee KWL, et al. Pharmacokinetic exposure equivalence and preliminary efficacy and safety from a randomized cross over phase 3 study (ASCERTAIN study) of an oral hypomethylating agent ASTX727 (cedazuridine/decitabine) compared to IV decitabine. *Blood.* 2019, 134 (S1), conference abstract.
- 6. Howlader N, Noone AM, Krapcho M, Miller D, Brest A, Yu M, et al (eds.). SEER Cancer Statistics Review, 1975-2016, National Cancer Institute. Bethesda, MD. 05 September 2019.
- 7. Arber DA, Orazi A, Hasserjian R, Thiele J, Borowitz M, Le Beau MM, et al. The 2016 revision to the World Health Organization classification of myeloid neoplasms and acute leukemia. Blood. 2016;127(20):2391–2405.
- 8. Parikh SA and Tefferi A. Chronic myelomonocytic leukemia: 2012 update on diagnosis, risk stratification, and management. Am J Hematol. 2012; 87: 611–619.
- 9. Decitabine and cedazuridine (Inqovi) [Prescribing Information]. Taiho Pharmaceutical Co., Ltd; Princeton NJ. July 2020.
- 10. National Comprehensive Cancer Network (NCCN) guidelines for myelodysplastic syndromes, V 1.2021; 09/2020.

Action and Summary of Changes	Date
Policy created	11/2020



# Diabetic Test Strips and Glucometer UMP POLICY



### Policy Type: PA

### Pharmacy Coverage Policy: UMP165

#### **Description**

Test strips and meters are used to measure the concentration of glucose in the blood through a small blood draw sample from piercing the skin (typically on the finger).

#### **Length of Authorization**

Initial: 12 monthsRenewal: 12 months

#### **Quantity limits**

Product Name	Dosage Form	Indication	Quantity Limit
Test Strips	Test Strips	Type 1 and type 2	300 test strips/30 days
and Glucometers	Glucometers	diabetes mellitus	One meter/365 days

#### **Test Strips**

#### **Initial Evaluation**

FreeStyle, FreeStyle Lite, FreeStyle InsuLinx, FreeStyle Precision Neo, Precision Xtra, Contour, and Contour Next are the preferred diabetic test strips.

- There is no prior authorization required on these preferred agents, unless requesting over the allowed quantity limits noted above.
- I. **Non-preferred test strips** may be considered medically necessary when the following criteria below are met:
  - A. Member is using one of the following quantity limits:
    - 1. 300 test strips per 30-day supply; **OR**
    - Above 300 test strips per 30-day supply and there is documentation of medical necessity submitted for a quantity above 300 test strips per 30-day supply; AND
  - B. Use of ALL of the following preferred test strips have been ineffective:
    - 1. FreeStyle
    - 2. FreeStyle Lite
    - 3. FreeStyle InsuLinx
    - 4. FreeStyle Precision Neo
    - 5. Precision Xtra
    - 6. Contour
    - 7. Contour Next; OR



- C. Member uses test strips with a glucometer built into, or communicates with, an insulin pump and preferred products cannot be utilized; **OR**
- D. Member uses a voice meter due to vision impairment

#### **Glucometers**

#### **Initial Evaluation**

**One** are covered at zero cost share to the member only through the manufacturer Free Meter Program. Members can access their free meter by using any of the options below:

- By Pharmacy:
  - Ascensia:

BIN: 018844PCN: 3F

Group: MGDCAREID: CNMC7246982

Abbott:

BIN: 610020PCN: PDMIGroup: 99992432ID: ERXNAVITUS

- By Telephone:
  - Ascensia: 1-800-401-8440, use offer code BDC-MOD
     Abbott: 1-866-224-8892, use offer code KYDCW4DQ
- By Web:
  - o Ascensia:
    - Contour Next Gen Meter: <u>www.ascensiadiabetes.com/meters-and-</u> strips-savings/free-contour-next-gen-meter/
    - Contour Next EZ Meter: <a href="www.ascensiadiabetes.com/meters-and-strips-savings/free-contour-next-ez-meter/">www.ascensiadiabetes.com/meters-and-strips-savings/free-contour-next-ez-meter/</a>
    - Contour Next One Meter: <u>www.ascensiadiabetes.com/meters-and-strips-savings/free-contour-next-one-meter/</u>
  - Abbott: www.choosefreestyle.com , use offer code KYDCW4DQ
- I. All other meters may be considered medically necessary when the following criteria below are met:
  - A. Documentation that use with FreeStyle Lite, FreeStyle Freedom Lite, Contour Next Gen, Contour Next EZ, and Contour Next One is contraindicated; **OR**
  - B. Member uses an insulin pump that cannot communicate with any of the following meters: FreeStyle Lite, FreeStyle Freedom Lite, Contour Next Gen, Contour Next EZ, and Contour Next One; **OR**
  - C. Member requires the use of a voice meter due to vision impairment



#### Renewal

١. Same as initial criteria

Action and Summary of Changes	Date
Updated to include new meter program information from Ascensia; Updated "Contour Next" name to "Contour Next Gen";	01/2023
Rearranged questions to better capture intent and clarify path to coverage. Updated Glucometer table to more accurate billing information and website information	02/2022
Separated out non-preferred glucometers and test strips criteria. Added in box regarding billing preferred glucometers. Updated Renewal language to run through initial each time.	01/2021
Updated requirements language to be more consistent with plan's standard language. Adjusted order of requirements to enhance clarity.	12/2020
Criteria transitioned into policy with medically not necessary and renewal evaluation sections added.	01/2020
Criteria created	01/2016



### dichlorphenamide (Keveyis®) #ArrayRx **UMP POLICY**



Policy Type: PA/SP Pharmacy Coverage Policy: UMP121

#### Description

Dichlorphenamide (Keveyis) is a carbonic anhydrase inhibitor; however, the mechanism by which it exerts its therapeutic effects in periodic paralysis is unknown.

#### **Length of Authorization**

Initial: Three months Renewal: 12 months

#### **Quantity Limits**

Product Name	Indication	Dosage Form	Quantity Limit
dichlorphenamide (Keveyis)	Driman, pariadia paralysis	CO ma tablata	120 tablets/30 days
Generic dichlorphenamide	Primary periodic paralysis	50 mg tablets	120 tablets/30 days

- Dichlorphenamide (Keveyis) may be considered medically necessary when the following criteria are met:
  - A. Medication is prescribed by, or in consultation with, a neurologist or provider with experience in primary periodic paralysis (e.g., physiatrist); AND
  - B. Member is 18 years of age or older; AND
  - C. If request is for brand dichlorphenamide (Keveyis), treatment with generic dichlorphenamide has been ineffective, contraindicated, or not tolerated; AND
  - D. A diagnosis of primary hypokalemic or hyperkalemic periodic paralysis when the following are met:
    - 1. Provider attestation that lifestyle modifications to reduce attack frequency and severity (e.g., dietary changes, exercise adjustments) have been maximized and have been ineffective or insufficient alone; AND
    - 2. Documentation of baseline attack frequency and average duration (required for renewal evaluation); AND
    - 3. Treatment with acetazolamide has been ineffective, or not tolerated; AND
      - For hypokalemic periodic paralysis: treatment with a potassium-sparing diuretic (e.g., spironolactone, triamterene, eplerenone) in combination with acetazolamide has been ineffective, contraindicated, or not tolerated (Note: if acetazolamide is not tolerated, monotherapy with a potassiumsparing diuretic is required); **OR**
      - For hyperkalemic periodic paralysis: treatment with hydrochlorothiazide ii. has been ineffective, contraindicated, or not tolerated.



- II. Dichlorphenamide (Keveyis) is considered not medically necessary when criteria above are not met and/or when used for:
  - A. Glaucoma
- III. Dichlorphenamide (Keveyis) is considered <u>investigational</u> when used for all other conditions, including but not limited to:
  - A. Periodic paralysis not characterized as hyperkalemic or hypokalemic
  - B. Pediatric periodic paralysis

#### **Renewal Evaluation**

- I. Member has received a previous prior authorization approval for this agent through this health plan or has been established on therapy from a previous health plan; **AND**
- II. Member is not continuing therapy based off being established on therapy through samples, manufacturer coupons, or otherwise. If they have, initial policy criteria must be met for the member to qualify for renewal evaluation through this health plan; **AND**
- III. Provider attestation that lifestyle modifications to reduce attack frequency and severity (e.g., dietary changes, exercise adjustments) continue to be practiced; **AND**
- IV. Documentation showing reduction in attack frequency, duration, or severity compared to baseline; **AND**
- V. If request is for brand dichlorphenamide (Keveyis), treatment with generic dichlorphenamide has been ineffective, contraindicated, or not tolerated

### **Supporting Evidence**

- I. Periodic paralysis (PP) is a rare neuromuscular disorder due to a defect in muscle ion channels, and is characterized by attacks of painless muscle paralysis and generalized weakness. The majority of PP cases are hereditary and not a result of hypo or hyperkalemia. Two types of PP include hypokalemic and hyperkalemic, pertaining to the serum level of potassium at the time of attack. Attacks may last minutes, hours, or days causing increased morbidity and impaired quality-of-life. Nonpharmacologic interventions may reduce frequency or severity of attacks. For hypokalemic PP, effective strategies may include a low sodium and low carbohydrate diet, supplementation with potassium, limiting vigorous exercise, minimizing stress, limiting alcohol intake, and avoidance of fasting. For hyperkalemic PP, effective strategies may include avoidance of potassium-rich foods, avoidance of fasting, minimizing exposure to cold, minimizing stress, and limiting vigorous exercise. When lifestyle modifications are ineffective or insufficient for preventing attacks, medication therapy may be considered (e.g., diuretics, thiazides, carbonic anhydrase inhibitors).
- II. Given the difficulty with diagnosing PP and specialized management and treatment of the condition, prescribing by, or in consultation with, a specialist is required.
- III. Dichlorphenamide (Keveyis) is indicated for the treatment of primary hypokalemic and hyperkalemic PP and related variants; however, it has only been evaluated in hypokalemic and hyperkalemic PP.

- IV. Dichlorphenamide (Keveyis) has been evaluated in Phase 3 clinical trials of adults with hypokalemic and hyperkalemic PP patients. Overall, trials showed that therapy may help reduce 2-4 attacks per week compared to placebo; however, the studies has several limitations: patients transitioning from acetazolamide to dichlorphenamide did not have a washout period before entering the study, hypokalemic patients could supplement with potassium as required for acute attacks, and adverse effects (e.g., dysgeusia, cognitive issues, and paresthesia) were more common in the dichlorphenamide group which may have led to unblinding the trial. Given these considerations, therapeutic effects may not be fully attributable to dichlorphenamide (Keveyis).
- V. Other treatment strategies:
  - Dichlorphenamide (Keveyis) may have an advantage in the level of trials available (Phase 3); however, given trial shortcomings listed above as well as the cost of treatment, trial of acetazolamide and one additional therapy (see below) are required. Empiric treatment with acetazolamide is standard of care, and is significantly less costly (\$2-8 per day vs. \$330-1300 per day). Acetazolamide and dichlorphenamide are in the same medication class and are expected to have similar tolerance. Contraindications to acetazolamide are the same as those to dichlorphenamide (Keveyis). Additionally, it has not been proven that dichlorphenamide (Keveyis) is superior to acetazolamide in safety or efficacy, as there are no comparative studies.
  - For hypokalemic PP prophylaxis, potassium-sparing diuretics (e.g., spironolactone, triamterene, eplerenone) may be effective pharmacotherapy. These may be used in conjunction with carbonic anhydrase inhibitors or as monotherapy in patients that did not tolerate or experienced efficacy with carbonic anhydrase inhibitors. It has not been proven that dichlorphenamide (Keveyis) is superior to potassium-sparing diuretics in safety and efficacy as there are no comparative studies. Additionally, dichlorphenamide (Keveyis) is more costly; thus, trial of a potassium-sparing diuretic is required before coverage consideration of dichlorphenamide (Keveyis). Use in addition to, or as second-line treatment after, acetazolamide may maximize efficacy of these therapies and is required prior to coverage consideration of dichlorphenamide (Keveyis).
  - For hyperkalemic PP, hydrochlorothiazide may be effective pharmacotherapy. It has not been proven that dichlorphenamide (Keveyis) is superior to hydrochlorothiazide in safety or efficacy as there are no comparative studies. Additionally, dichlorphenamide (Keveyis) is more costly; thus, trial of hydrochlorothiazide is required before coverage consideration of dichlorphenamide (Keveyis).
- VI. Efficacy, if realized, should occur by two months of therapy. The prescribing information indicates that response should be evaluated after two months. Given variability of patient response, risk of therapy exacerbating the condition symptoms, and cost, documentation of improvement of attack frequency, severity or duration is required prior continuation of treatment. Of note, withdrawal from the study due to acute and severe worsening of symptoms occurred in two patients in clinical trials for dichlorphenamide (Keveyis). Without reduction in attack frequency, severity, or duration, therapy should not be continued. Three months is allowed for initial approval to allow time for assessment of response and continuity of care.

#### **Investigational or Not Medically Necessary Uses**

- I. Dichlorphenamide (Keveyis) is not FDA-approved, or has not been sufficiently studied for safety and efficacy for the following conditions:
  - A. Glaucoma: dichlorphenamide (Daranide) was FDA-approved for glaucoma in 1958, and it was subsequently thought to be effective, off-label, for periodic paralysis.

    Dichlorphenamide (Daranide) was discontinued in 2002, given lack of use for glaucoma and availability of many effective therapies for glaucoma. Therapy is now available from an alternative manufacturer, as brand Keveyis. Although dichlorphenamide has been utilized in glaucoma historically, at this time it is unproven if dichlorphenamide (Keveyis) is more likely to produce similar therapeutic results or is superior to other agents that could be utilized for glaucoma (i.e., ophthalmic carbonic anhydrase inhibitors). Additionally, it is not generally recognized as an appropriate treatment for this condition. Furthermore, dichlorphenamide (Keveyis) is significantly more costly that other therapies that could be utilized. Given these factors dichlorphenamide (Keveyis) is not medically necessary for treatment of gluacoma.
  - B. PP not characterized as hypokalemic or hyperkalemic (i.e., Thyrotoxic PP, Andersen syndrome, etc.): dichlorphenamide (Keveyis) is indicated for the treatment of primary hyperkalemic PP, primary hypokalemic PP, and related variants; however, has only been evaluated in hypokalemic and hyperkalemic PP. Use for other variations of PP is considered experimental and investigational.
  - C. Pediatric/adolescent PP: Dichlorphenamide (Keveyis) has not been sufficiently evaluated and is not FDA-approved in pediatric or adolescent patients. To date, one study has attempted to evaluate safety and efficacy of dichlorphenamide (Keveyis) in adolescent patients. The study included six adolescents that were exposed to therapy, five of which were evaluable for efficacy. Although median decrease from baseline in weekly attack frequency was numerically greater compared to placebo, the trial had multiple shortcomings. It was not powered to statistically evaluate changes in attack frequency for the adolescent subgroup, the trial duration was only nine weeks long, few patients were evaluated, and the dose varied between patients. Safety concerns included skin rash, dizziness, numbness, lightheadedness, slow thinking, nausea, weakness, and weight loss among adolescent patients. This trial did not sufficiently determine consequences of therapy in adolescents, and safety and efficacy in this population remains unknown; thus, is considered experimental and investigational. Lifestyle modifications and alternative therapies may be considered.

#### References

- 1. Keveyis [Prescribing Information]. Hawthorne, NY: Taro Pharmaceuticals; November 2019.
- 2. Statland JM, Fontaine B, Hanna MG, et al. Review of the Diagnosis and Treatment of Periodic Paralysis. Muscle Nerve. 2018;57(4):522-530.
- 3. Ciafaloni E, Cohen F, Griggs R. Efficacy and safety of dichlorphenamide for primary periodic paralysis in adolescents compared with adults. *Pediatr Neurol.* 2019;101:43-46.
- 4. Sansone VA, Burge J, McDermott MP, et al. Randomized, placebo-controlled trials of dichlorphenamide in periodic paralysis. Neurology. 2016;86(15):1408-1416.



## **Related Policies**

Currently there are no related policies.

## **Policy Implementation/Update:**

Action and Summary of Changes	Date
Added generic dichlorphenamide to QL table; added requirement to t/f generic dichlorphenamide prior to us of branded Keveyis	01/2023
Criteria updated: Changed initial approval from two to three months, addition of age requirement, addition of requirement regarding lifestyle modifications, distinction between hyperkalemic and hypokalemic PP with additional associated medication trial. Updated renewal criteria to standard format and to allow only in the event of improvement in the condition. Update to latest policy format, addition of NMN and E/I indications.	07/2022
Prior authorization criteria transitioned to policy format. Updated initial and renewal durations as response should be seen within two months of therapy. Addition of specialist requirements. Addition of renewal criteria.	12/2019
Policy created	09/2015



## dornase alfa (Pulmozyme®)



Policy Type: PA/SP Pharmacy Coverage Policy: UMP104

## **Description**

Dornase alfa (Pulmozyme®) inhalation solution is highly purified solution of recombinant human deoxyribonuclease I (rhDNase), an enzyme which selectively cleaves DNA. In vitro, dornase alfa (Pulmozyme) hydrolyzes the DNA in sputum of cystic fibrosis (CF) patients and reduces sputum viscoelasticity.

#### **Length of Authorization**

Initial: 12 monthsRenewal: 12 months

## **Quantity limits**

Product Name	Dosage Form	Indication	Quantity Limit
dornase alfa (Pulmozyme)	2.5 mg/2.5 mL single-use ampule	Cystic fibrosis	30 single-use ampule/ 30 days

#### **Initial Evaluation**

- I. Dornase alfa (Pulmozyme) may be considered medically necessary when the following criteria
  - A. Medication is prescribed by or in consultation with a pulmonologist; AND
  - B. A diagnosis of cystic fibrosis (CF); AND
  - C. Medication will be used in conjunction with standard CF therapy [e.g. tobramycin (Bethkis\*; Kitabis Pak\*; Tobi\*; Tobi Podhaler\*), azithromycin (Zithromax\*), aztreonam (Cayston\*), ivacaftor (Kalydeco\*), lumacaftor/ivacaftor (Orkambi\*), inhaled or oral Nacetylcysteine (Acetadote\*, Acys-5\*, Mucomyst\*, Cetylev\*)]
- II. Dornase alfa (Pulmozyme) is considered <u>investigational</u> when used for all other conditions.

#### **Renewal Evaluation**

- I. Member has received a previous prior authorization approval for this agent; AND
- II. Member has exhibited improvement or stability of disease symptoms.



#### **Supporting Evidence**

- I. Dornase alfa (Pulmozyme) has been evaluated in a randomized, placebo-controlled trial of clinically stable CF patients, five years of age and older and receiving standard therapies for CF. Patients were treated with placebo, 2.5 mg of dornase alfa (Pulmozyme) once a day, or 2.5 mg of dornase alfa (Pulmozyme) twice a day for six months.
- II. Administration of dornase alfa (Pulmozyme) reduced the risk of all exacerbations of respiratory symptoms requiring parenteral antibiotic therapy and developing any respiratory tract infection by 27% and 29% for the 2.5 mg daily dose and the 2.5 mg twice daily dose. Data suggests that the effects on respiratory tract infections in older patients (> 21 years) may be lower than in younger patients, and that twice daily dosing may be required in the older patients.
- III. While clinical trial data is limited in pediatric patients younger than five years of age, the use of dornase alfa (Pulmozyme) should be considered for pediatric CF patients who may experience potential benefit in pulmonary function or who may be at risk of respiratory tract infection.
- IV. Dornase alfa (Pulmozyme) is used in treatment of CF; however, due to the complexity of the disease it should be prescribed by, or in consultation with, a pulmonologist experienced in the treatment of CF.
- V. Several methods of newborn screening may be implemented to detect potential CF, such as the immunoreactivity trypsinogen test (IRT), double IRT testing, and pancreatitis-associated protein testing. A positive or equivocal screening test should be followed by CFTR genetic testing and the sweat chloride test.
- VI. Dornase alfa (Pulmozyme) is indicated as an adjunct to standard CF therapies [e.g. tobramycin (Bethkis; Kitabis Pak; Tobi; Tobi Podhaler), azithromycin (Zithromax), aztreonam (Cayston), ivacaftor (Kalydeco), lumacaftor/ivacaftor (Orkambi), inhaled or oral N-acetylcysteine (Acetadote, Acys-5, Mucomyst, Cetylev), ipratropium Bromide (Atrovent HFA)].
- VII. The recommended dosage is one 2.5 mg single-use ampule inhaled once daily using a recommended nebulizer. Some patients may benefit from twice daily administration. Maximum dose upon clinical review is 60 single-use ampule per 30 days.

#### **Investigational or Not Medically Necessary Uses**

There is limited or no evidence to support the use of dornase alfa (Pulmozyme) in conditions other than CF.

#### **References**

- 1. Pulmozyme [package insert]. Genetech, Inc. South San Francisco, CA. December 2014.
- 2. DeSimone, E. (2018, May 18). Cystic Fibrosis: Update on Treatment Guidelines and New Recommendations. Retrieved from <a href="https://www.uspharmacist.com/article/cystic-fibrosis-update-on-treatment-guidelines-and-new-recommendations">https://www.uspharmacist.com/article/cystic-fibrosis-update-on-treatment-guidelines-and-new-recommendations</a>
- Fuchs, H. J., Borowitz, D. S., Christiansen, D. H., Morris, E. M., Nash, M. L., Ramsey, B. W., Wohl, M. E. (1994). Effect of Aerosolized Recombinant Human DNase on Exacerbations of Respiratory Symptoms and on Pulmonary Function in Patients with Cystic Fibrosis. New England Journal of Medicine, 331(10), 637–642. doi: 0.1056/nejm199409083311003
- 4. Mccoy, K., Hamilton, S., & Johnson, C. (1996). Effects of 12-Week Administration of Dornase Alfa in Patients with Advanced Cystic Fibrosis Lung Disease. Chest, 110(4), 889–895. doi: 10.1378/chest.110.4.889



## Policy Implementation/Update:

Date Created	10/6/2017
Date Effective	10/6/2017
Last Updated	11/15/2019
Last Reviewed	11/15/2019

Action and Summary of Changes	Date
Updated criteria to policy format	11/2019



# droxidopa (Northera ®)



Policy Type: PA/SP

Pharmacy Coverage Policy: UMP122

#### **Description**

Droxidopa (Northera®) is an orally administered synthetic amino acid analog that is metabolized to a norepinephrine by the enzyme aromatic L-amino acid decarboxylase (dopa-decarboxylase). Norepinephrine increases blood pressure by inducing peripheral arterial and venous vasoconstriction.

#### **Length of Authorization**

Initial: Three monthsRenewal: 12 months

## **Quantity Limits**

<b>Product Name</b>	Dosage Form	Indication	<b>Quantity Limit</b>
dravidana	100 mg capsules	nouragania arthactatia	90 capsules /30 days
droxidopa (Northora)	200 mg capsules	neurogenic orthostatic hypotension (nOH)	180 capsules /30 days
(Northera)	300 mg capsules	hypotension (non)	180 capsules/30 days

#### **Initial Evaluation**

#### Generic droxidopa is the preferred agent.

- There is no prior authorization required for generic droxidopa, unless requesting above the quantity limit noted above.
- I. Brand droxidopa (Northera) may be considered medically necessary when the following criteria below are met:
  - A. Member is 18 years of age or older; AND
  - B. Medication is prescribed by, or in consultation with, a neurologist or cardiologist; AND
  - C. A diagnosis of **neurogenic orthostatic hypotension (nOH)** when the following are met:
    - 1. Member is experiencing one of the following symptoms:
      - i. orthostatic dizziness
      - ii. light-headedness
      - iii. syncope; AND
    - 2. Member has an additional diagnosis of:
      - i. Primary autonomic failure (Parkinson disease, multiple system atrophy, or pure autonomic failure); **OR**
      - ii. Dopamine beta-hydroxylase deficiency; **OR**
      - iii. Non-diabetic autonomic neuropathy; AND
    - Member has attempted at least one non-pharmacologic intervention (e.g., use of compression stockings/abdominal binder, increasing salt and fluid intake, regular exercise, or discontinuation or reduction of antihypertensive medications); AND



- 4. Treatment with at least one standard therapy (e.g., dihydroergotamine, ephedrine, fludrocortisone, midodrine) for symptomatic nOH has been ineffective, contraindicated, or not tolerated; **AND**
- 5. Documentation of contraindication or intolerance to generic droxidopa oral capsule (e.g., allergy to an excipient).
- II. Droxidopa (Northera) is considered investigational when used for all other conditions.

#### **Renewal Evaluation**

- Member has received a previous prior authorization approval for this agent through this health plan; AND
- II. Member is not continuing therapy based off being established on therapy through samples, manufacturer coupons, or otherwise. If they have, initial policy criteria must be met for the member to qualify for renewal evaluation through this health plan; **AND**
- III. Member has exhibited improvement or stability of disease symptoms (e.g. orthostatic dizziness, light-headedness, or syncope).

#### **Supporting Evidence**

- I. There is a lack of scientific evidence from clinical trials to show safety and efficacy for the use of droxidopa (Northera) in pediatric patients.
- II. Neurogenic orthostatic hypotension (nOH) is a fall in blood pressure upon standing as a result of reduced norepinephrine release from sympathetic nerve terminals. nOH is a feature of several neurological disorders that affect the autonomic nervous system, most notably in Parkinson's disease (PD), multiple system atrophy, pure autonomic failure, and other autonomic neuropathies. Droxidopa (Northera) is a prodrug, which is converted to norepinephrine, increases BP, and improves symptoms of nOH. Due to the complexity and association with progressive neurodegenerative disorders, droxidopa (Northera) needs to be prescribed by, or in consultation with, a neurologist or cardiologist.
- III. Orthostatic hypotension (OH), a fall in blood pressure (BP) upon standing not due to reduced norepinephrine release, is a very common problem, particularly in the frail elderly. It is the result of a variety of medical conditions, such as intravascular volume depletion, severe anemia, use of antihypertensive therapies, and physical deconditioning. It usually resolves after the underlying cause is treated. nOH, in contrast, is a much less common and chronic condition. nOH is the result of a failure to increase sympathetic vasomotor nerve outflow and an inability to raise peripheral vascular resistance on standing. nOH is a feature of several neurological disorders that affect autonomic neurons. These include neurodegenerative diseases associated with the abnormal deposition of the protein  $\alpha$ -synuclein (i.e., synucleinopathies such as Parkinson disease), other peripheral neuropathies, high spinal cord injury, and a handful of rare genetic diseases.
- IV. Droxidopa (Northera) is indicated for the treatment of orthostatic dizziness, lightheadedness, or syncope in adult patients with symptomatic nOH caused by primary autonomic failure

- (Parkinson's disease [PD], multiple system atrophy, and pure autonomic failure), dopamine beta-hydroxylase deficiency, and non-diabetic autonomic neuropathy.
- V. Consensus guidelines for the treatment of nOH are lacking, although there are expert reviews, there are currently no long-term studies showing the impact of treatment on survival, falls, or quality of life. Up to 70% patients with nOH also have supine hypertension, which poses a therapeutic challenge as increasing BP in the upright position can worsen hypertension when supine. Therefore, treatment of nOH requires careful consideration of the potential risks and benefits. The goal of treatment is to reduce symptom burden, prolong standing time, and improve physical capabilities. The steps in management include removing aggravating factors (drug-induced hypotension, anemia, dehydration, prolonged bed rest and physical deconditioning), implementing non-pharmacological measures (physical counter maneuvers, life-style changes, volume expansion, acute drinking of water, sleep with the head of the bed raised, compression stockings, small frequent meals), and pharmacological approaches; while the other methods are effective, many patients with nOH still require pharmacological treatment to raise BP. This is achieved with two strategies: Expanding intravascular volume and increasing peripheral vascular resistance. Medications used for the treatment of nOH consist of the following: dihydroergotamine, ephedrine, fludrocortisone, midodrine, erythropoietin, atomoxetine, pyridostigmine, and droxidopa (Northera).
- VI. No sufficient evidence was found to show superiority of one agent over the other.
- VII. Classic symptoms of nOH include lightheadedness, dizziness or feeling close to fainting, and when the fall in BP is severe enough: loss of consciousness. In contrast to vasovagal (neurally-mediated) syncope, syncope in nOH occurs without signs of autonomic activation such as sweating, tachycardia, nausea or abdominal discomfort. After syncope, patients with nOH recover quickly and may be unaware of the event. Patients report that symptom severity varies day-to-day and fluctuates throughout the day. Mornings tend to be most difficult as symptoms are aggravated by intravascular volume loss overnight. Meals, particularly carbohydrate-rich, produce splanchnic vasodilatation and post-prandial hypotension (i.e., fall in BP within 2 hours of eating). Physical inactivity and cardiovascular deconditioning are common in patients with nOH, and, as a result, worsens the symptom severity creating a vicious cycle.

#### **Investigational or Not Medically Necessary Uses**

There is limited or no evidence to support the use of droxidopa (Northera) in conditions other than nOH.

#### References

- 1. Northera (droxidopa) [prescribing information]. Lundbeck NA Ltd. Deerfield (IL). Updated July 2019. Accessed March 2021.
- droxidopa. In: Lexi-Drugs Online. Hudson (OH):Lexi-Comp; 1978-2014 [cited 2014 October].
   Available from http://online.lexi.com/ with subscription
- 3. Horacio Kaufmann, MD, Lucy Norcliffe-Kaufmann, PhD, and Jose-Alberto Palma, MD PhD (2015). Droxidopa in neurogenic orthostatic hypotension. Expert Review of Cardiovascular Therapy, 13(8), 875–891. Doi: 10.1586/14779072.2015.1057504. PMID: 26092297 https://www.ncbi.nlm.nih.gov/pmc/articles/PMC4509799/



4. Shibao C, Lipsitz LA, Biaggioni I. ASH position paper: evaluation and treatment of orthostatic hypotension. J. Clin. Hypertens. (Greenwich) 2013;15(3):147-153. PMID: 23458585

## **Policy Implementation/Update:**

Action and Summary of Changes	Date
Updated initial and renewal criteria to direct to generic	04/2021
Updated criteria to policy format; Added age limit, added attempted at least one non-pharmacologic intervention criteria	11/2019
Policy created	11/2014



# dupilumab (Dupixent®) UMP POLICY



Policy Type: PA/SP Pharmacy Coverage Policy: UMP019

## **Description**

Dupilumab (Dupixent) is a subcutaneously administered monoclonal antibody (IgG4 Kappa) that antagonizes interleukin-4 (IL-4) and interleukin-13 (IL-13).

## **Length of Authorization**

Initial: 12 monthsRenewal: 12 months

## **Quantity limits**

Product Name	Indication	Dosage Form	Quantity Limit
	Asthma (moderate to severe)	200 mg/1.14mL pen injector or prefilled syringe	Adult: First Month: 4 (200mg OR 300mg) syringes/pens (4.56mL OR 8ml)/42 days Maintenance: 2 (200mg OR 300mg) syringes/pens (2.28mL OR 4ml)/28 days Pediatric (6-11 years of age): No Loading Dose Maintenance:  15 to less than 30 kg: 1 (200mg/1.14mL) syringes (2.28mL)/28 days; OR 1 (300mg/2mL) syringes/pens (2mL)/28days 30 kg or more: 2 (200mg/1.14mL) syringes/pens (2.28mL)/28 days
dupilumab (Dupixent)	Atopic Dermatitis (moderate to severe); Atopic Dermatitis (moderate to severe) and comorbid Asthma (Moderate to severe)	300 mg/2mL pen injector or prefilled syringe	Adult:  First Month: 4 (300mg) syringes/pens (8 mL)/28 days  Maintenance: 2 (300mg) syringes/pens (4 mL)/28 days  Pediatric (6 – 17 years of age):  First Month:  • 15 to less than 30 kg: 2 (300mg) syringes/pens (4 mL)/28 days  • 30 to less than 60 kg: 4 (200mg) syringes/pens (4.56 mL)/28 days  • 60 kg or more: 4 (300mg) syringes/pens (8 mL)/28 days  Maintenance:  • 15 to less than 30 kg: 1 (300mg) syringes/pens (2 mL)/28 days



Chronic rhinosinusitis with nasal polyposis	300 mg/2mL pen injector or prefilled syringe	<ul> <li>30 to less than 60 kg: 2 (200mg) syringes/pens (2.28 mL)/28 days</li> <li>60 kg or more: 2 (300mg) syringes/pens (4 mL)/28 days</li> <li>Pediatric (6 months – 5 years of age):</li> <li>No Loading Dose</li> <li>Maintenance:</li> <li>5 to less than 15kg: 2 (200mg) syringe/pen (2.28mL)/56 days</li> <li>15 to less than 30kg: 2 (300mg) syringes/pens (4mL)/56 days</li> <li>2 (300mg) syringes/pens (4 mL)/28 days</li> </ul>
Prurigo Nodularis	300 mg/2mL pen injector or prefilled syringe	First month: 4 (300mg) syringes/pens (8 mL)/28 days Maintenance: 2 (300mg) syringes/pens (4 mL)/28 days
Eosinophilic esophagitis	200 mg/1.14mL pen injector or prefilled syringe  300 mg/2mL pen injector or prefilled syringe	<ul> <li>15 to less than 30kg: 2 (200mg) syringes/pens (2.28 mL)/28 days</li> <li>30 to less than 40kg: 2 (300mg) syringes/pens (4 mL)/28 days</li> <li>40kg and more: 4 (300mg) syringes/pens (8mL)/28 days</li> </ul>
Chronic obstructive pulmonary disease (moderate to severe)	300 mg/2mL pen injector or prefilled syringe	2 (300mg) syringes/pens (4 mL)/28 days

#### **Initial Evaluation**

- I. Dupilumab (Dupixent) may be considered medically necessary when the following criteria below are met:
  - A. Medication is prescribed by, or in consultation with, a dermatologist or a physician specializing in allergy, pulmonology, gastroenterology, immunology, or ENT (ear, nose, throat); **AND**
  - B. Must <u>not</u> be used in combination with another monoclonal antibody (e.g., benralizumab, mepolizumab, omalizumab, reslizumab, ensifentrine, etc.); **AND**
  - C. A diagnosis of one of the following:



#### Atopic dermatitis (moderate to severe); AND

- i. Member is six months of age or older; AND
  - a. Body surface area (BSA) involvement of at least 10%; **OR** 
    - Involves areas of the face, ears, hands, feet, or genitalia;
       AND
- ii. Treatment with at least <u>two</u> of the following groups has been ineffective or not tolerated, unless ALL are contraindicated:
  - a. Group 1: Topical corticosteroids of at least medium/moderate potency (e.g., clobetasol, betamethasone, halobetasol)
  - b. Group 2: Topical calcineurin inhibitors (e.g. pimecrolimus cream, tacrolimus ointment)
  - c. Group 3: Topical PDE-4 inhibitors (e.g. crisaborole [Eucrisa]); OR

#### 2. Asthma (moderate to severe); AND

- i. Member is 6 years of age or older; **AND**
- ii. Member has **MODERATE** asthma as defined by <u>one</u> of the following:
  - a. Daily symptoms
  - b. Nighttime awakenings > 1x/week but not nightly
  - c. SABA (e.g. albuterol, levalbuterol) use for symptom control occurs daily
  - d. Some limitation to normal activities
  - e. Lung function (percent predicted FEV1) >60%, but <80%
  - f. Exacerbations requiring oral systemic corticosteroids are generally more frequent and intense relative to mild asthma; **OR**
- iii. Member has **SEVERE** asthma as defined by one of the following:
  - a. Symptoms throughout the day
  - b. Nighttime awakenings, often 7x/week
  - c. SABA (e.g. albuterol, levalbuterol) use for symptom control occurs several times per day
  - d. Extremely limited normal activities
  - e. Lung function (percent predicted FEV1) <60%
  - f. Exacerbations requiring oral systemic corticosteroids are generally more frequent and intense relative to moderate asthma; **AND**
- iv. Member must have asthma with an eosinophilic phenotype defined as blood eosinophils ≥150 cells/µL within the last 12 months; AND
  - a. Member must have two or more exacerbations in the previous year requiring daily oral corticosteroids for at least 3 days (in addition to the regular maintenance therapy defined below); OR
- v. Member is dependent on oral corticosteroids for asthma control; AND
- vi. Member is currently being treated with:
  - a. A medium- to high-dose, or maximally tolerated inhaled corticosteroid (ICS) [e.g., budesonide, fluticasone, mometasone];
     AND
    - i. One additional asthma controller medication (e.g., longacting beta-2 agonist [LABA] {e.g., Serevent Diskus}, longacting muscarinic antagonist [LAMA] {e.g., Spiriva

Washington State Rx Services is administered by

Respimat}, leukotriene receptor antagonist [e.g., Singular], or theophylline); **OR** 

- b. A maximally tolerated ICS/LABA combination product (e.g., Advair, Airduo, Breo, Dulera, Symbicort); **AND**
- vii. Background controller medications (e.g., Advair, Airduo, Breo, Dulera, Symbicort) will be continued with the use of dupilumab (Dupixent), unless contraindicated; **OR**

#### 3. Chronic rhinosinusitis with nasal polyposis (CRSwNP); AND

- i. Member is 12 years of age or older; AND
- ii. Provider attests that the member has ALL of the following:
  - Diagnosis of bilateral sinonasal polyposis as evidenced by an endoscopy or computed tomography (CT); AND
  - Member has impaired Health-Related Quality of Life due to ongoing nasal congestion, blockage, or obstruction with moderate to severe symptom severity; AND
  - c. Member has at least one of the following symptoms:
    - i. Nasal discharge
    - ii. Facial pain or pressure
    - iii. Reduction or loss of smell; AND
- iii. Member has current persistent symptomatic nasal polyps despite maximal treatment with an intranasal corticosteroid, unless ineffective, not tolerated, or contraindicated; AND
- iv. Background intranasal corticosteroid (e.g., beclomethasone [Qnasl], budesonide [Rhinocort], ciclesonide [Omnaris; Zetonna], flunisolide, fluticasone [Flonase], mometasone [Nasonex], triamcinolone [Nasacort]) will be continued with the use of dupilumab (Dupixent), unless contraindicated; OR

#### Eosinophilic Esophagitis (EoE); AND

- i. Member is one year of age or older; AND
- ii. Member weighs at least 15kg (33 lbs); AND
- iii. Provider attests that the member has ALL of the following:
  - a. Symptoms consistent with eosinophilic esophagitis (e.g., dysphagia, food impaction, vomiting, central chest and upper abdominal pain, etc.); AND
  - Eosinophil-predominant inflammation, consisting of a peak value of ≥15 eos/hpf or ~60 eosinophils/mm², as confirmed by endoscopic biopsy; AND
  - Underlying cause of the member's condition is NOT considered to be any other allergic condition(s) or other form(s) of esophageal eosinophilia; AND
- iv. Member has experienced persistent EoE symptoms during or following an adequate trial of dietary restriction (e.g., empiric elimination diet); **AND**
- v. Treatment with at least one agent in each of the following classes has been ineffective, contraindicated, or not tolerated:
  - a. Proton pump inhibitors (PPIs) for at least eight weeks; AND

b. Swallowed topical corticosteroids (e.g., fluticasone, budesonide);
 OR

#### 5. Prurigo nodularis (moderate to severe); AND

- Member is 18 years of age or older; AND
- ii. Member has a confirmed diagnosis of moderate to severe prurigo nodularis based on all of the following:
  - a. Presence of nodules for at least 3 months; AND
  - Disease is moderate to severe in severity (e.g., Worst-Itch Numeric Rating Scale (WI-NRS) score of at least 7, Investigator Global Assessment (IGA) score of 3 or 4; presence of at least 20 lesions on the body); AND
  - Provider attests underlying cause of prurigo nodularis is not considered to be drug-induced or caused by other medical conditions, such as dermatillomania; AND
- iii. Treatment with at least one medium to very high potency topical corticosteroid has been ineffective, not tolerated, or contraindicated; AND
- i. Treatment with at least one of the following has been ineffective or not tolerated, unless ALL are contraindicated:
  - a. Topical calcineurin inhibitors (e.g. pimecrolimus cream, tacrolimus ointment)
  - b. Topical vitamin D analogue (e.g., calcipotriene)
  - c. Phototherapy (UVA or PUVB)
  - d. Systemic immunosuppressants (e.g. methotrexate or cyclosporine);
     OR

#### 6. Chronic obstructive pulmonary disease (COPD); AND

- i. Member is 18 years of age or older; AND
- ii. Member has a confirmed diagnosis of moderate to severe COPD with an eosinophilic phenotype defined by all of the following:
  - a. Post-bronchodilator FEV1/FVC ratio of <0.7; AND</li>
  - b. Post-bronchodilator FEV1 % predicted ≥30% and <80%; AND
  - c. Documentation of blood eosinophils ≥300 cells/μL within the last 12 months; AND
- iii. Member is in COPD treatment Group E defined by one of the following:
  - a. ≥2 moderate (e.g., treated with short-acting bronchodilators and oral corticosteroids ± antibiotics); **OR**
  - b. ≥1 severe (e.g., required hospitalization or emergency room visit)
     exacerbation(s) within the last 12 months; AND
- iv. Member is currently being treated with:
  - a. A triple therapy inhaler regimen comprising of a long-acting beta-2 agonist [LABA], a long-acting muscarinic antagonist [LAMA], and an inhaled corticosteroid (ICS), unless ICS is contraindicated, such as:
    - i. LABA/LAMA/ICS combination product (e.g., Trelegy Ellipta, Breztri Aerosphere); OR



- ii. LABA/LAMA combination product (e.g., Anoro Ellipta, Stiolto Respimat, Bevespi Aerosphere); AND
  - ICS has been contraindicated or not tolerated (e.g., beclomethasone (Qvar), budesonide (Pulmicort), ciclesonide (Alvesco), fluticasone (Arnuity, Flovent), mometasone (Asmanex)); AND
- v. Background controller medications (e.g., Trelegy, Anoro, Stiolto, Bevespi) will be continued with the use of dupilumab (Dupixent), unless contraindicated.
- II. Dupilumab (Dupixent) is considered <u>investigational</u> when used for all other conditions, including but not limited to:
  - A. Food and environmental allergies
  - B. Other forms of esophagitis
  - C. Gastrointestinal reflux disorder (GERD)
  - D. Non-EoE eosinophilic gastrointestinal disorders
  - E. Chronic spontaneous urticaria (CSU)
  - F. Bullous pemphigoid/prurigo and related conditions (e.g., pemphigoid nodularis, actinic purigo, lichen planus, multiple keratoacanthomas, epidermolysis bullosa pruriginosa, etc.)
  - G. Emergency treatment of allergic reactions, including anaphylaxis
  - H. Add on therapy for COPD when used in pediatric patients less than 18 years of age

#### **Renewal Evaluation**

- I. Member has received a previous prior authorization approval for this agent through this health plan or has been established on therapy from a previous health plan; **AND**
- II. Member is not continuing therapy based off being established on therapy through samples, manufacturer coupons, or otherwise. If they have, initial policy criteria must be met for the member to qualify for renewal evaluation through this health plan; **AND**
- III. Must <u>not</u> be used in combination with another monoclonal antibody (e.g., benralizumab, mepolizumab, omalizumab, reslizumab, etc.); **AND**
- IV. A diagnosis of one of the following:
  - Atopic dermatitis (moderate to severe); AND
    - Member has exhibited improvement or stability of disease symptoms (e.g., improvement in IGA score from baseline, BSA involvement, pruritis symptoms); OR
  - Asthma (moderate to severe); AND
    - Member has exhibited improvement or stability of disease symptoms (e.g., reduced asthma exacerbations, FEV1, reduced systemic corticosteroid requirements, reduced hospitalizations); AND
    - ii. Background controller medications (e.g., ICS/LABA product listed above)
       will be continued with the use of dupilumab (Dupixent), unless contraindicated; OR
  - Chronic rhinosinusitis with nasal polyposis (CRSwNP); AND



- i. Member has exhibited improvement or stability of disease symptoms (e.g., improvement in nasal congestion/obstruction severity, reduction in nasal polyps); AND
- ii. Background intranasal corticosteroid (e.g., beclomethasone [Qnasl], budesonide [Rhinocort], ciclesonide [Omnaris; Zetonna], flunisolide, fluticasone [Flonase], mometasone [Nasonex], triamcinolone [Nasacort]) will be continued with the use of dupilumab (Dupixent), unless contraindicated; OR

## Eosinophilic esophagitis; AND

i. Member has exhibited improvement or stability of disease (e.g., improvement in dysphagia/vomiting/abdominal pain, reduction in eosinophils); OR

## Prurigo nodularis; AND

i. Member has exhibited improvement or stability of disease symptoms (e.g., reduced itching/pruritis, improved skin appearance, reduction in number of nodules, etc.); OR

## Chronic obstructive pulmonary disease; AND

- i. Member has exhibited improvement or stability of disease symptoms (e.g., reduced COPD exacerbations, reduced hospitalizations, improved FEV1); AND
- ii. Background controller medications (e.g., LAMA/LABA/ICS products (e.g., Trelegy Ellipta, Breztri Aerosphere) or LABA/LAMA products (e.g., Anoro Ellipta, Stiolto Respimat, Bevespi Aerosphere) will be continued with the use of dupilumab (Dupixent), unless contraindicated

#### **Supporting Evidence**

- I. Dupilumab (Dupixent) is FDA approved in the following settings:
  - Moderate to severe asthma with eosinophilic phenotype in members 6 years of age or older
  - Oral corticosteroid dependent asthma in members 6 years of age or older
  - Moderate to severe atopic dermatitis for patients 6 months and older whose disease is not adequately controlled with topical prescription therapies
  - Add-on maintenance treatment for patients 12 years of age or older with inadequately controlled chronic rhinosinusitis with nasal polyposis (CRSwNP)
  - Treatment of adult patients with prurigo nodularis (PN)
  - Add-on maintenance treatment for adult patients with moderate to severe chronic obstructive pulmonary disease (COPD) associated with a history of exacerbations and eosinophilic phenotype.
- II. Dupilumab trials excluded concomitant biologic therapy; moreover, there is lack of evidence supporting treatment with dual use of biologic therapies and a potential for increased risk of side effects.

#### III. Moderate to severe atopic dermatitis

For patients aged 12 years or older, dupilumab (Dupixent) was studied in four randomized, double-blind, placebo-controlled trials. In all four trials, investigators enrolled patients who

Washington State Rx Services is administered by

had previous inadequate responses to a topical medication with a PGA score of at least three (scale of zero to four) and a minimum BSA involvement of  $\geq$ 10%. In all four trials, patients in the dupilumab (Dupixent) arm achieved statistically significant improvement when compared to the placebo arm. See table below for details.

	Trial	1	Trial 2		Trial 3		Trial 4	
	DUPIXENT 300 mg Q2W	PBO	DUPIXENT 300 mg Q2W	PBO	DUPIXENT PBO + 300 mg TCS Q2W + TCS		DUPIXENT 200 mg (<60 kg) or 300 mg (>60 kg) Q2W	PBO
	N=224	N=224 N=233 N=236 N=106 N=315		N=315	N=82	N=85		
% of patients with IGA 0 or 1	38%	10%	36%	9%	39%	12%	24%	2%
WITH IGA O OF I								

For patients aged 6 to 11 years, dupilumab (Dupixent) approval was based on the results from a 16-week, phase III, double-blind, placebo-controlled trial. Investigators enrolled pediatric patients who have had a previous inadequate response to a topical medication with a PGA score of four (scale of zero to four) and a minimum BSA involvement of ≥15%. Patients in both dupilumab arms achieved statistically significant improvements when compared to the placebo arm, see table below for details.

	<30 kg			≥30 kg			
	PBO +	Q4W +	Q2W +	PBO +	Q4W +	Q2W +	
	TCS	TCS	TCS	TCS	TCS	TCS	
	n=61	n=61	n=63	n=62	n=61	n=59	
% of patients with	13.1%	29.5%	20.6%	9.7%	36.1%	39%	
IGA 0 or 1	15.1%	p<0.05	<0.05		p<0.001	p<0.001	
% of patients with	27.9%	75.4%	60.3%	25.8%	63.9%	74.6%	
EASI-75	27.9%	p<0.0001	p<0.001	25.8%	p<0.0001	p<0.0001	

- For patients aged 6 months to 5 years, dupilumab (Dupixent) approval was based on the safety results from a 16-week trial consisting of 161 patients with a diagnosis of moderate-to-severe atopic dermatitis who were using dupilumab (Dupixent) in combination with a topical corticosteroid (AD-1539). Additionally, long-term safety of dupilumab (Dupixent) with or without a concomitant topical corticosteroid was evaluated in a 52-week open-label extension study consisting of 180 pediatric patients with atopic dermatitis (AD-1434); the majority of patients received dupilumab (Dupixent) dosed at 300mg every 4 weeks. The safety profile of dupilumab (Dupixent) with or without concurrent topical corticosteroid was similar between these two studies and consistent with the known safety profile of this medication in the adult and pediatric 6–17-years-old population. Notably, hand-foot-and-mouth disease and skin papilloma were reported in 9 (5%) and 4 (2%) of subjects, respectively. However, none of these cases led to study drug discontinuation during the trial.
- Treatments for mild-to-moderate atopic dermatitis include topical corticosteroids (TCS), topical calcineurin inhibitors (TCI), and/or crisaborole (Eucrisa) a PDE4 inhibitor, and phototherapy. Symptomatic treatments include oral and topical antihistamines and sleep aids for nighttime pruritus. Treatment choice between these products is dependent on severity, location, and other patient specific factors (e.g., allergies, age). According to AAD guidelines, TCIs may be preferable to TCS in patients with recalcitrance to steroids,

- sensitive areas involved, steroid-induced atrophy, and long-term uninterrupted topical steroid use.
- Treatment for moderate to severe disease includes the same topical classes noted above and, for those not amenable to topical, systemic immunosuppressants (e.g., corticosteroids, cyclosporine, methotrexate, azathioprine, mycophenolate mofetil), JAK inhibitors (e.g., abrocitinib, upadacitinib), and dupilumab (Dupixent), a biologic IgG4 that is FDA-approved for pediatrics and adults as a biologic option for moderate-to-severe atopic dermatitis. Currently, there are no head to head trials evaluating safety and/or efficacy differences or superiority between biologic therapies in atopic dermatitis. Dupilumab (Dupixent) has an established safety and efficacy profile for the treatment of atopic dermatitis and is approved down to six years of age. Upadacitinib (Rinvoq) has been evaluated and is FDA approved in patients down to 12 years of age. Abrocitinib (Cibinqo) is FDA approved in adult patients only.
- There may be patient specific scenarios in which the use of additional topical agents following failure of one class of topical agents would be impractical. Insight from dermatology specialists indicate that patients who have at least 15% BSA involvement, or involvement in sensitive areas (e.g., eyelids, axilla, genitals, gluteal cleft), and have severe disease are potential candidates for systemic biologic therapy. Severe disease, as defined by NICE guidelines, includes widespread areas of dry skin, incessant itching, redness (with or without excoriation, extensive skin thickening, bleeding, oozing, cracking, and alteration of pigmentation), and severe limitation of everyday activities and psychosocial functioning, nightly loss of sleep; severe disease can also be classified as physician's global assessment (PGA) score of 4.0. Additionally, administration of topical agents may become impractical for patients with high disease burden (BSA ≥ 20%), considering twice daily administration is necessary for non-steroid topical agents for optimal efficacy.

#### IV. Moderate to severe asthma

- Dupilumab (Dupixent) was studied in three randomized, double-blind, placebo-controlled, multicenter trials. These trials did not require a minimum baseline blood eosinophilic count; mean baseline blood eosinophilic count for all trials were 353 cells/mcL. Trials 2 and 3 excluded patients with a screening blood eosinophil level of >1500 cells/mcL. Trials 1 and 2 required patients to have a history of at least one asthma exacerbation that required systemic corticosteroid treatment, or an emergency department visit or hospitalization for the treatment of asthma in the year prior to trial entry; patients continued background asthma treatment throughout the study. Trial 3 required dependence on daily oral corticosteroids (OCS) in addition to regular use of high-dose ICS plus an additional controller(s).
  - i. <u>Trial 1</u>: Patients enrolled were at least 18 years of age with moderate to severe asthma on a medium or high-dose ICS and a LABA. Patients were randomized to receive either dupilumab (Dupixent) 200 mg or 300 mg every other week (Q2W) or every 4 weeks following an initial dose of 400 mg, 600 mg, or placebo. The <u>primary endpoint</u> was mean change from baseline to Week 12 in FEV1 in patients with baseline blood eosinophil ≥300 cells/mcL receiving 200 mg, 300mg, or placebo, which were 25.9%, 25.8%, and 10.2%,

- respectively. Mean difference compared to placebo for the 200 mg and 300 mg were 0.26 (95% CI 0.11, 0.4) and 0.21 (95% CI 0.06, 0.36), respectively.
- ii. Trial 2: Patients enrolled were at least 12 years of age with moderate to severe asthma on a medium to high-dose ICS and a minimum of one and up to two additional controller medications. Patients were randomized to receive either dupilumab (Dupixent) 200 mg or 300 mg every 2 weeks following initial dose of 400 mg, 600 mg, or placebo. The primary endpoints were the annualized rate of severe exacerbation events during the 52-week placebo-controlled period receiving 200 mg vs placebo or 300 mg vs placebo, which were RR 0.52 (95% CI 0.41, 0.66) and RR 0.54 (95% CI 0.43, 0.68), respectively, and change from baseline in FEV1 at Week 12 receiving 200 mg vs placebo or 300mg vs placebo, which were 29% vs 15.9% and 32.5% vs 14.4%. Mean difference compared to placebo for the 200 mg and 300 mg were 0.21 (95% CI 0.13, 0.29) and 0.24 (95% CI 0.16, 0.32), respectively.
- iii. Trial 3: Patients enrolled were at least 12 years of age with asthma who required daily OCS in addition to regular use of high-dose ICS plus an additional controller. Patients were randomized to receive either dupilumab (Dupixent) 300 mg or placebo every 2 weeks for 24 weeks following an initial dose of 600 mg or placebo. Patients continued existing asthma therapy during the trial; OCS dose was reduced every 4 weeks during the OCS reduction phase (Weeks 4 to 20) as long as asthma control was maintained. The primary endpoint was the percent of reduction from baseline of the final oral corticosteroid dose at week 24 while maintaining asthma control in those receiving either 300 mg or placebo, which was 90% (95% CI 60%, 80%) vs 42% (95% CI 33%, 51%), respectively.
- The Global Initiative for Asthma (GINA) 2020 update recommends the addition of respiratory biologics, with respect to their allergic biologics, after inadequate asthma control despite good adherence and inhaler technique on maximized Step 4 (medium dose ICS-LABA) or Step 5 (high dose ICS-LABA) therapy. Other controller options for Step 4 include high dose ICS-LABA or add-on tiotropium, or add-on LTRA. Other controller options for Step 5 include add-on anti-IL5, or add-on low dose OCS, though guidelines note to consider side effects.

#### V. Chronic rhinosinusitis with nasal polyposis (CRSwNP)

- Dupilumab (Dupixent) approval was based on the results from two phase 3 pivotal trials SINUS-24 and SINUS-52. SINUS-24 was a 24-week study, while SINUS-52 was a 52-week study. Both trials evaluated dupilumab (Dupixent) 300mg administered every two weeks combined with standard-of-care mometasone furoate nasal spray (MFNS) and compared to placebo injection plus MFNS. In both trials, there were two co-primary endpoints, improvement in nasal congestion/obstruction severity and reduction in nasal polyps. At 24 weeks, patients in the dupilumab (Dupixent) arm achieved statistically significant improvements when compared to the placebo arm.
  - Fifty-seven percent and 51% improvement in their nasal congestion/obstruction severity compared to a 19% and 15% improvement with placebo in SINUS-24 and SINUS-52, respectively.

- ii. Thirty-three percent and 27% reduction in their nasal polyps score compared to a 7% and 4% increase with placebo in SINUS-24 and SINUS-52, respectively.
- Dupilumab (Dupixent) is approved as an add-on maintenance treatment for patients aged 12 years of age or older with inadequately controlled CRSwNP. Use of dupilumab (Dupixent) is supported by data from the SINUS-24 and SINUS-52 trials in adults with CRSwNP, that showed dupilumab significantly improved nasal congestion/obstruction severity, nasal polyp size and sense of smell compared with placebo at 24 weeks, while also reducing the need for systemic corticosteroids and surgery. The expanded approval was also supported by current pharmacokinetic and safety data for adolescents using the drug for other approved indications.
- Guidelines and compendia recommend the use of topical saline irrigation and intranasal corticosteroids (INCS) as initial treatment options in CRSwNP. Intranasal corticosteroids (INCS) have a positive impact on the disease and improve symptoms, reduce nasal polyp size, reduce nasal poly recurrence, and improve sense of smell. The guidelines also recommend short-term treatment with oral steroids in patients with CRSwNP to reduce symptoms and decrease nasal poly size. Biologics are considered in patients where their disease remains uncontrolled despite appropriate medical treatment and endoscopic sinus surgery (ESS).
- There are no completed head-to-head studies comparing biologic agents for treatment of CRSwNP. However, dupilumab (Dupixent) has been consistently found to be the most effective in multiple systematic reviews and indirect comparisons. A head-to-head comparison of omalizumab (Xolair) versus dupilumab (Dupixent) for treatment of CRSwNP is underway (NCT04998604) with an estimated completion in early 2025.

### VI. Eosinophilic esophagitis (EoE)

- Dupilumab (Dupixent) was approved for the treatment of eosinophilic esophagitis (EoE) in patients aged 12 years and older weighing at least 40kg based on data from a single Phase 3, randomized, double-blind, placebo-controlled (Liberty EoE TREET) trial consisting of three parts (A, B, and C).
- Results from Parts A and B 24-week treatment periods of the Liberty EoE TREET trial were evaluated for the FDA approval of the EoE indication, as Part C is still ongoing. In both parts, there were two co-primary endpoints: the proportion of subjects achieving histological remission defined as peak esophageal intraepithelial eosinophil count of ≤6 eos/hpf at Week 24 and the absolute change in the subject reported DSQ score from baseline to Week 24. Dupilumab (Dupixent) met the co-primary endpoint in both Parts A and B for the 300mg weekly dose only. The dupilumab (Dupixent) 300mg every two-week dosing failed to meet statistical significance for the absolute change in subject reported DSQ score. Notably, the FDA has chosen to only approve the 300mg weekly dose for treatment of EoE.

	Part	t A	Part B		
	Dupixent 300mg QW N = 42	Placebo N = 39	Dupixent 300mg QW N = 80	Dupixent 300mg Q2W N = 81	Placebo N = 79
Co-primary Endpoints					
Proportion of subjects achieving histological remission (peak esophageal	25* (59.5)	2 (5.1)	47* (58.5)	49* (60.5)	5 (6.3)

intraepithelial eosinophil count ≤6 eos/hpf), n (%)						
Absolute change from baseline in DSQ score, LS mean (SE)	-21.9* (2.5)	-9.6 (2.8)	-23.8* (1.9)	-14.4 (1.86)	-13.9 (1.9)	
*denotes statistically significant difference compared to placebo						

- No new safety concerns emerged during the Liberty EoE TREET trials. Overall, approximately 85% of patients treated with dupilumab (Dupixent) during the clinical trial experienced an adverse event, although most of the treatment emergent adverse events were considered to be mild or moderate. The most common adverse events experienced by patients included injection-site reaction, including erythema, pain and swelling, headache and diarrhea.
- EoE is a chronic, immune/antigen-mediated esophageal disease characterized clinically by symptoms related to esophageal dysfunction and histologically by eosinophil-predominant inflammation. Diagnosis of EoE is made when all of the following are present: symptoms related to esophageal dysfunction (e.g., dysphagia, food impaction, abdominal pain), eosinophil-predominant inflammation on esophageal biopsy, characteristically consisting of a peak value of ≥15 eosinophils per high power field (HPF) (or 60 eosinophils per mm2), and exclusion of other conditions that may be responsible for or contributing to symptoms of esophageal eosinophilia (e.g., eosinophilic gastritis, GERD, hyper-eosinophilic syndrome, Crohn's disease, etc.). Because EoE has a strong association with allergies, patients are recommended to undergo an evaluation by an allergist to rule out allergy-related conditions. Additionally, due to overlap of symptoms with GERD and alimentary tract involvement, evaluation by a gastroenterologist may also be appropriate.
- Dietary restriction is used as a first-line strategy to combat EoE symptoms, including dysphagia and abdominal pain. The most commonly used dietary therapy is an empiric elimination diet based on the concept of avoiding the six foods/food groups that most commonly cause the majority of IgE-mediated food reactions (e..g, milk, egg, soy, wheat, peanuts/tree nuts, fish/shellfish). Other dietary therapies including testing-directed elimination diets, which utilize antigen or allergy testing to eliminate foods that trigger a positive test result, and elemental diet, which utilizes amino acid based (elemental) formula. However, these other methods are less commonly used to due to expense and difficulty to follow.
- Dupilumab (Dupixent) is the first medication to gain FDA approval for the EoE indication, and there are limited pharmacological treatment options used off-label for this indication. AGA guidelines strongly recommend treatment with swallowed topical steroids. Supported therapies in this class include fluticasone and budesonide. Fluticasone is administered as a metered-dose inhaler that is sprayed into the mouth and swallowed, while budesonide is administered as a slurry (nebulizer ampules mixed with sucralose) over the course of five to ten minutes. Guidelines also conditionally recommend the use of proton pump inhibitors (PPIs); however, PPIs have been considered standard of care for EoE and subjects in the LIBERTY EoE TREET trial were required to have failed an 8-week treatment with a high-dose PPI (i.e., twice daily dosing) prior to inclusion in the study population. Therefore, although there is limited guideline support for use of PPIs in EoE,

requiring prior treatment with PPIs is appropriate as efficacy and safety of dupilumab (Dupixent) in patients with EoE and no prior use of PPIs remains unknown.

## VII. Prurigo nodularis (PN)

- Prurigo nodularis (PN) is distinct from other pruritic disorders as its core symptoms
  include presence of multiple firm, nodular lesions distributed symmetrically on the
  trunk, arms, and/or legs with chronic pruritis lasting greater than 6 weeks in
  duration. A history of a persistent scratch-itch cycle is accompanied by burning,
  stinging, pain, and scarring, significantly impacting quality of life. Complete
  resolution of lesions may not occur even if there is remission in pruritic symptoms.
- Literature suggests up to 60% of patients with PN have a history of atopic conditions (atopic dermatitis, allergic rhinitis, asthma, etc.), but drug induced PN (e.g., opioids, ACE inhibitors, etc.) or PN due to other medical conditions such as neuropathy or psychiatric disease (i.e. dermatillomania, obsessive compulsive disorder, etc.) should be considered and ruled out.
- Treatment approaches: Dupilumab (Dupixent) is the first FDA-approved treatment for adults with PN. Efficacy for PN therapies are based on case reports or small observation studies, and all treatments are currently used off-label. Clinical experience and expert consensus guidelines recommend the use of the following treatment modalities with goals to reduce pruritis and reduce/heal PN nodules, often used in combination:
  - i. Similar to atopic dermatitis management, moderate to very high potency topical corticosteroids (TCS) are often used as first line therapy based on clinical experience and expert consensus guideline recommendations for PN. Treatment with intralesional corticosteroids injection(s) (e.g., triamcinolone 5 20mg/mL) may also be an option for thick PN nodules to reduce pruritis and flatten large PN lesions. Trials of calcineurin inhibitors, capsaicin, may be used in recalcitrant disease or when TCS are not appropriate, although their use is based on small observational studies. The efficacy of topical therapies for PN has not been adequately evaluated in randomized trials.
  - ii. Narrowband ultraviolet B (UVB) phototherapy is occasionally used as an adjunct therapy for patients who have not responded to topical pharmacotherapy, based on evidence from small observational studies and one randomized study. In one study, ten patients treated with UVB therapy 2-3 times weekly in combination with TSC reported significant improvement in skin lesions after 16 weekly treatments; however, accessing therapy may prove to be a barrier for many patients.
  - iii. Systemic therapies: oral immunosuppressants, such as low dose methotrexate and cyclosporine, have been used off-label with success in reducing the number and severity of skin lesions. Although safety and efficacy of oral systemic therapies for PN have not been evaluated in randomized trials, expert consensus guidelines conditionally recommend systemic immunologic treatments as reasonable therapy options. Use of systemic therapies with antipruritic activity, including, but not limited to

- gabapentin, pregabalin, amitriptyline, thalidomide, or naltrexone, have been used in clinical practice; however, data in PN is limited and efficacy cannot be determined.
- Prurigo nodularis rarely occurs in pediatric patients and the safety and efficacy of dupilumab (Dupixent) for the treatment of PN in patients younger than 18 years of age has not been established.
- The duration of initial approval at six months is derived from the evidence reported in the dupilumab (Dupixent) trials for PN, whose results were reported at 12 and 24 weeks.
- Safety and efficacy of dupilumab (Dupixent) for adults with PN was evaluated in two Phase III, randomized, double blind, placebo-controlled trials (LIBERTY-PN-PRIME and PRIME2). The trials evaluated a total of 311 participants ages 18 to 80 years of age with a clinical diagnosis of uncontrolled PN for at least 3 months in duration, average worst itch score (WI-NRS) of ≥7, minimum of 20 PN lesions, and a history of failing a 2-week course of medium to very high potency TCS or ineligible for TCS therapy. Background therapy including low to medium potency TCS or topical calcineurin inhibitors were allowed to be used throughout the trial. The trials excluded patients with PN secondary to medications, other medical conditions, or uncontrolled thyroid disease. At baseline, the mean WI-NRS was 8.5 (severe pruritis), 66% of participants had 20 - 100 nodules (moderate), and 34% had greater than 100 nodules (severe). Less than half of the participants (43%) had a history of atopy (medical history of AD, allergic rhinitis, asthma, or food allergy). The primary endpoint assessed improvement in WI-NRS score >4 from baseline at 12-weeks (PRIME2) and 24-weeks (PRIME2). Key secondary outcomes assessed pruritic improvement and reduction in PN lesions (clear skin) as measured by the Investigator's Global Assessment PN-Stage [IGA PN-S] 0-4 scale. Both primary and key secondary endpoints were met as patients on dupilumab (Dupixent) experienced an improvement in itch reduction and skin clearing compared to placebo. No new safety signals were discovered, and adverse effects were consistent with the established safety profile of dupilumab (Dupixent).

	PRIME		PRIME2	
	Dupilumab	Placebo	Dupiluma	Placebo
	(n=75)	(n=76)	b (n=78)	(n=82)
% patients with improvement (reduction) in	44%	16%	37%	22%
WI-NRS* by ≥4 points from baseline at week 12	4470	10%	37/6	22/0
% patients with improvement (reduction) in	60%	18%	58%	20%
WI-NRS* by ≥4 points from baseline at week 24	00%	10/0	38%	2076
% patients with IGA PN-S <sup>†</sup> 0 or 1 at week 24	48%	18%	45%	16%

<sup>\*</sup>Worst itch score (WI-NRS) is a patient-reported outcome comprised of a single item rated on a scale from 0 ("No itch") to 10 ("Worst imaginable itch")

#### VIII. Chronic obstructive pulmonary disease (COPD)

 Dupilumab (Dupixent) was studied in a Phase 3 multicenter, international, doubleblind, randomized, placebo-controlled, parallel groups (2 groups), 52-week trial, known as the BOREAS trial, as add-on maintenance treatment for adults with

<sup>&</sup>lt;sup>†</sup>The Investigator's Global Assessment PN-Stage (IGA PN) is a clinician-reported outcome assess the activity of PN (IGA PN-A) using a 5-point scale from 0 (clear) to 4 (severe)

- chronic obstructive pulmonary disease (COPD) associated with history of exacerbations and eosinophilic phenotype.
- The Global Initiative for Chronic Obstructive Lung Disease (GOLD) 2024 report mentioned the trial and stated the findings are potentially important and clinical practice changing but require confirmation in further studies.

#### BOREAS trial

- i. Patients enrolled were between ages 40-80 with moderate to severe COPD, blood eosinophils ≥300 cells/μL, smoking history of ≥10 pack-years (current smokers capped at 30%), MRC Dyspnea Scale grade ≥2, documented history of high exacerbation risk, background triple therapy (ICS+LAMA+LABA) [ unless ICS was contraindicated] for 3 months, and signs and symptoms of chronic bronchitis for 3 months. Patients were randomized 1:1 to receive either dupilumab (Dupixent) 300 mg every other week (Q2W) or placebo. The primary endpoint was annualized rate of moderate or severe exacerbations of COPD in patients receiving dupilumab or placebo, which was 0.78 (95% CI, 0.64 to 0.93) and 1.10 (95% CI, 0.93 to 1.30), respectively. Rate ratio compared to placebo was 0.70 (95% CI 0.58 to 0.86, p <0.001).</p>
- The BOREAS trial included patients who were 40-80 years of age. The safety and efficacy of dupilumab (Dupixent) has not been studied in pediatric patients less than 18 years of age. There is currently insufficient evidence to support the use of dupilumab (Dupixent) in patients who are less than 18 years of age.
- The BOREAS trial studied dupilumab (Dupixent) in patients with moderate to severe COPD with eosinophilic phenotype, as defined by GOLD guidelines (GOLD 2 or 3).
   There is currently insufficient evidence to support the use of dupilumab (Dupixent) for mild or very severe COPD (GOLD 1 or 4) and COPD without eosinophilic phenotype.
  - i. According to the GOLD 2024 report, the standard grading of severity of COPD is as follows:

Grade	Severity	FEV1 % predicted
GOLD 1	Mild	≥80
GOLD 2	Moderate	50-79
GOLD 3	Severe	30-54
GOLD 4	Very Severe	<30

- Patients in the BOREAS trial were required to have had ≥2 moderate or ≥1 severe
  exacerbation within the last 12 months. This criterion would place patients in COPD
  treatment Group E per GOLD 2024 guidelines. These is currently insufficient
  evidence to support the use of dupilumab (Dupixent) in patients in COPD treatment
  group A or B, defined by 0 or 1 moderate exacerbations.
- The BOREAS trial studied dupilumab (Dupixent) as add-on treatment for patients already established on background triple inhaler therapy (LAMA+LABA+ICS), unless ICS was contraindicated. Background triple inhaler therapy (LAMA+LABA+ICS) is first-line recommended treatment for Group E COPD patients.
- Per the GOLD 2024 report, background triple inhaler therapy (LAMA+LABA+ICS) has been shown to improve lung function, patient reported outcomes, reduce



exacerbations, and improve mortality in patients with COPD. There is currently insufficient evidence to support the use of dupilumab (Dupixent) as monotherapy or with single inhaler therapy.

## **Investigational or Not Medically Necessary Uses**

I. Dupilumab (Dupixent) is and has been studied in a variety of other conditions, there is currently insufficient evidence to support the use of dupilumab (Dupixent) outside of the FDA approved indications.

## **Appendix**

I. Table 1: Topical Corticosteroid Potency Chart<sup>12</sup>

Potency Group	Corticosteroid	Vehicle type/form	Brand names	Available strength(s), percent (except as noted)
	Betamethasone dipropionate, augmented	Gel, lotion, ointment (optimized)	Diprolene	0.05
		Cream, gel, ointment, solution (scalp)	Temovate	0.05
Cupar biab		Cream, emollient base	Temovate E	0.05
Super-high potency	Clobetasol propionate	Lotion, shampoo, spray aerosol	Clobex	0.05
(Group 1)		Foam aerosol	Olux-E, Tovet	0.05
		Solution (scalp)	Cormax	0.05
	Fluocinonide	Cream	Vanos	0.1
	Flurandrenolide	Tape (roll)	Cordran	4 mcg/cm2
	Halobetasol propionate	Cream, lotion, ointment	Ultravate	0.05
	Amcinonide	Ointment	Cyclocort¶, Amcort¶	0.1
		Ointment	Diprosone¶	0.05
	Betamethasone dipropionate	Cream, augmented formulation (AF)	Diprolene AF	0.05
Clobetasol propionate		Cream	Impoyz	0.025
	Description	Cream, ointment, spray	Topicort	0.25
High	Desoximetasone	Gel	Topicort	0.05
potency (Group 2)	Diflorasone diacetate	Ointment	ApexiCon¶, Florone¶	0.05
		Cream, emollient	ApexiCon E	0.05
	Fluocinonide	Cream, gel, ointment, solution	Lidex¶	0.05
	Halcinonide	Cream, ointment, solution	Halog	0.1
	Halobetasol propionate	Lotion	Bryhali	0.01
High potency	Amcinonide	Cream	Cyclocort¶, Amcort¶	0.1
(Group 3)		Lotion	Amcort¶	0.1

	Betamethasone dipropionate	Cream, hydrophilic emollient	Diprosone¶	0.05
	Betamethasone	Ointment	Valisone¶	0.1
	valerate	Foam	Luxiq	0.12
	Desoximetasone	Cream	Topicort LP¶	0.05
	Diflorasone diacetate	Cream	Florone¶	0.05
	Diflucortolone valerate (not available in United States)	Cream, oily cream, ointment	Nerisone (Canada, United Kingdom, others)	0.1
	Fluocinonide	Cream aqueous emollient	Lidex-E¶	0.05
	Fluticasone propionate	Ointment	Cutivate	0.005
	Mometasone furoate	Ointment	Elocon	0.1
	Triamcinolone acetonide	Cream, ointment	Aristocort HP¶, Kenalog¶, Triderm	0.5
	Betamethasone dipropionate	Spray	Sernivo	0.05
	Clocortolone pivalate	Cream	Cloderm	0.1
	Fluocinolone acetonide	Ointment	Synalar¶	0.025
	Flurandrenolide	Ointment	Cordran	0.05
Medium	Hydrocortisone valerate	Ointment	Westcort	0.2
potency (Group 4)	Mometasone furoate	Cream, lotion, ointment, solution	Elocon¶	0.1
	Triamcinolone	Cream	Kenalog¶, Triderm	0.1
		Ointment	Kenalog¶	0.1
		Ointment	Trianex	0.05
	acetonide	Aerosol spray	Kenalog	0.2 mg per 2 second spray
		Dental paste	Oralone	0.1
	Betamethasone dipropionate	Lotion	Diprosone¶	0.05
	Betamethasone valerate	Cream	Beta-Val, Valisone¶	0.1
	Desonide	Ointment	DesOwen, Tridesilon¶	0.05
Lower-mid potency (Group 5)		Gel	Desonate	0.05
	Fluocinolone acetonide	Cream	Synalar¶	0.025
	Flurandrenolide	Cream, lotion	Cordran	0.05
	Fluticasone propionate	Cream, lotion	Cutivate	0.05
	Hydrocortisone butyrate	Cream, lotion, ointment, solution	Locoid, Locoid Lipocream	0.1
	Hydrocortisone probutate	Cream	Pandel	0.1

	Hydrocortisone valerate	Cream	Westcort¶	0.2
	Prednicarbate	Cream (emollient), ointment	Dermatop	0.1
	Triamcinolone	Lotion	Kenalog¶	0.1
	acetonide	Ointment	Kenalog¶	0.025
	Alclometasone dipropionate	Cream, ointment	Aclovate	0.05
	Betamethasone valerate	Lotion	Beta-Val¶, Valisone¶	0.1
		Cream	DesOwen, Tridesilon¶	0.05
Low	Desonide	Lotion	DesOwen, LoKara	0.05
potency		Foam	Verdeso	0.05
(Group 6)		Cream, solution	Synalar¶	0.01
	Elizada de la cons	Shampoo	Capex	0.01
Fluocinolone acetonide  Triamcinolone acetonide		Oil (48% refined peanut oil)	Derma-Smoothe/FS Body, Derma- Smoothe/FS Scalp	0.01
		Cream, lotion	Kenalog¶, Aristocort¶	0.025
		Cream, ointment	Hytone, Nutracort¶	2.5
	Hydrocortisone (base, ≥2%)	Lotion	Hytone, Ala Scalp, Scalacort	2
		Solution	Texacort	2.5
		Ointment	Cortaid, Cortizone 10, Hytone, Nutracort	1
Least potent (Group 7) Hydroco		Cream	Cortaid¶, Cortizone 10, Hytone, Synacort	1
	Hydrocortisone (base,	Gel	Cortizone 10	1
	<2%)	Lotion	Aquanil HC, Sarnol- HC, Cortizone 10	1
		Spray	Cortaid	1
		Solution	Cortaid, Noble, Scalp Relief	1
		Cream, ointment	Cortaid	0.5
	Hydrocortisone	Cream	MiCort-HC	2.5
	acetate	Lotion	Nucort	2

<sup>¶</sup> Inactive United States brand name for specific product; brand may be available outside United States

#### References

- 1. Dupixent [Prescribing Information]. Tarrytown, NY and Bridgewater, NJ: Regeneron Pharmaceuticals, Inc and Sanofi Genzyme. September 2024.
- 2. Sidbury R, et al. Guidelines of care for the management of atopic dermatitis: section 4. Prevention of disease flares and use of adjunctive therapies and approaches. J Am Acad Dermatol 2014;71:1218-1233.
- 3. Wollenberg A, et al. ETFAD/EADV Eczema task force 2015 position paper on diagnosis and treatment of atopic dermatitis in adult and paediatric patients. JEADV 2016;30:729-747.



- 4. UpToDate, Inc. Management of severe refractory atopic dermatitis (eczema). UpToDate [database online]. Waltham, MA. Updated Dec 2016. Accessed January 18, 2017.
- 5. Totri CR, et al. Prescribing practices for systemic agents in the treatment of severe pediatric atopic dermatitis in the US and Canada: the PeDRA TREAT survey. J Am Acad Dermatol. 2017 Feb;76(2):281-285.
- 6. Solomon, CG and Hopkins C. Chronic Rhinosinusitis with Nasal Polyps. N Engl J Med 2019;381:55-63
- Rosenfeld RM, Piccirillo JF, Chandrasekhar SS, et al. Clinical Practice Guideline (Update): Adult Sinusitis. American Academy of Otolaryngology – Head and Neck Surgery 2015, Vol.152(2S) SI-S39.
- 8. Institute for Clinical and Economic Review (ICER): Biologic Therapies for Treatment of Asthma Associated with Type 2 Inflammation: Effectiveness, Value, and Value-Based Price Benchmarks. December 2018. Available at: <a href="https://icer-review.org/wp-content/uploads/2018/04/ICER">https://icer-review.org/wp-content/uploads/2018/04/ICER</a> Asthma Final Report 122018-1.pdf
- 9. Institute for Clinical and Economic Review (ICER): Dupilumab and Crisaborole for Atopic Dermatitis: Effectiveness and Value. June 2017. Available at: <a href="https://icer-review.org/wp-content/uploads/2016/10/MWCEPAC\_ATOPIC\_FINAL\_EVIDENCE\_REPORT\_060717.pdf">https://icer-review.org/wp-content/uploads/2016/10/MWCEPAC\_ATOPIC\_FINAL\_EVIDENCE\_REPORT\_060717.pdf</a>
- 10. Simpson EL, Paller AS, Siegfried EC et al. Efficacy and safety of dupilumab in adolescents with uncontrolled moderate to severe atopic dermatitis a phase 3 randomized clinical trial. JAMA Dermatol 2020;156(1):44-56. Available from: <a href="https://pubmed.ncbi.nlm.nih.gov/31693077/">https://pubmed.ncbi.nlm.nih.gov/31693077/</a>
- Paller AS, Siegfried EC, Thaci D et al. Efficacy and safety of dupilumab with concomitant topical corticosteroids in children 6 to 11 years old with severe atopic dermatitis: a randomized, double blinded, placebo-controlled phase 3 trial. J Am Acad Dermatol 2020; S0190-9622(20)31152-X. Available from: <a href="https://pubmed.ncbi.nlm.nih.gov/32574587/">https://pubmed.ncbi.nlm.nih.gov/32574587/</a>
- 12. UpToDate, Inc. Topical corticosteroids: Use and adverse effects. UpToDate [database online]. Waltham, MA. Updated Feb 2020. Accessed March 12, 2021.
- 13. National Institute for Health and Care Excellence (NICE). Dupilumab for treating moderate to severe atopic dermatitis. NICE. Published August 1, 2018.
- 14. UpToDate, Inc. Clinical manifestations and diagnosis of eosinophilic esophagitis (EoE). UpToDate [database online]. Waltham, MA. Updated Jun 2022. Accessed July 11, 2022.
- 15. UpToDate, Inc. Dietary management of eosinophilic esophagitis. UpToDate [database online]. Waltham, MA. Updated Aug 2020. Accessed July 11, 2022.
- 16. UpToDate, Inc. Treatment of eosinophilic esophagitis. UpToDate [database online]. Waltham, MA. Updated Jun 2022. Accessed July 11, 2022.
- 17. Hirano I, Chan ES, Rank MA, et al. AGA Institute and the Joing Task Force on Allergy-Immunology Practice Parameters Clinical Guidelines for the Management of Eosinophilic Esophagitis. *Gastroenterology*. 2020;158:1776-1786.
- 18. Dellon et al. Updated international consensus diagnostic criteria for eosinophilic esophagitis: Proceedings of the AGREE conference. *Gastroenterology*. 2018 October; 155(4):1022-1033.
- 19. Dellon et al. Dupilumab Improves Clinical and Histologic Aspects of Disease in Adult and Adolescent Patients with Eosinophilic Esophagitis at Week 24: Weekly and Every 2 Weeks' Results from Part B of the 3-Part Liberty EoE TREET Study. Poster. 2021.
- 20. Dellon et al. The Efficacy and Safety of Dupilumab in Adult and Adolescent Patients with Eosinophilic Esophagitis: Results from Part A of a Randomized, Placebo-Controlled Three-Part, Phase 3 Study. Poster presented at the 34<sup>th</sup> Annual Eastern Allergy Conference; Palm Beach, FL; June 2021.
- 21. Study of dupilumab for the treatment of patients with prurigo nodularis, inadequately controlled on topical prescription therapies or when those therapies are not advisable (LIBERTY-PN PRIME). ClinicalTrials.gov identifier: NCT04183335. February 17, 2022. Accessed October 10, 2022. https://clinicaltrials.gov/ct2/show/NCT04183335.
- 22. Study of dupilumab for the treatment of patients with prurigo nodularis, inadequately controlled on topical prescription therapies or when those therapies are not advisable (PRIME2). ClinicalTrials.gov identifier: NCT04202679. September 28, 2022. Accessed October 10, 2022. <a href="https://clinicaltrials.gov/ct2/show/NCT04202679">https://clinicaltrials.gov/ct2/show/NCT04202679</a>
- 23. Elmariah S, Kim B, Berger T, et al. Practical approaches for diagnosis and management of prurigo nodularis: United States expert panel consensus. *J Am Acad Dermatol*. 2021;84(3):747-760. doi:10.1016/j.jaad.2020.07.025
- 24. Ständer HF, Elmariah S, Zeidler C, et al. Diagnostic and treatment algorithm for chronic nodular prurigo. *J Am Acad Dermatol.* 2020;82(2):460-468. doi:10.1016/j.jaad.2019.07.022
- 25. Ständer S, Pereira MP, Berger T, et al. IFSI-guideline on chronic prurigo including prurigo nodularis. *Itch.* 2020;5(4):e42-e42.
- 26. Pereira MP, Steinke S, Zeidler C, et al. European academy of dermatology and venereology European prurigo project: expert consensus on the definition, classification and terminology of chronic prurigo. *J Eur Acad Dermatol Venereol*. 2018;32(7):1059-1065.

- UpToDate, Inc. Prurigo nodularis. UpToDate [database online]. Waltham, MA. Updated May 2022. Accessed October 10, 2022.
- 28. Bhatt SP, Rabe KF, Hanania NA, et al. Dupilumab for COPD with Type 2 Inflammation Indicated by Eosinophil Counts. N Engl J Med. 2023;389(3):205-214. doi:10.1056/NEJMoa2303951
- 29. Agustí A, Celli BR, Criner GJ, Halpin D, Anzueto A, Barnes P, et al. Global Initiative for Chronic Obstructive Lung Disease 2024 Report. Global Initiative for Chronic Obstructive Lung Disease; 2024.
- 30. Rank MA, Chu DK, Bognanni A, et al. The Joint Task Force on Practice Parameters GRADE guidelines for the medical management of chronic rhinosinusitis with nasal polyposis. *Journal of Allergy and Clinical Immunology*. 2023;151(2):386-398.
- 31. Orlandi RR, Kingdom TT, Smith TL, et al. International consensus statement on allergy and rhinology: rhinosinusitis 2021. International Forum of Allergy & Rhinology. 2021;11(3):213-739.
- 32. UpToDate, Inc. Chronic rhinosinusitis with nasal polyposis: Management and prognosis. UpToDate [database online]. Waltham, MA. Updated August 2023. Accessed October 1, 2024.

#### **Related Policies**

Policies listed below may be related to the current policy. Related policies are identified based on similar indications, similar mechanisms of action, and/or if a drug in this policy is also referenced in the related policy.

Policy Name	Disease state
omalizumab (Xolair)	Allergic asthma
Omanzumab (Xolair)	Chronic rhinosinusitis with nasal polyposis (CRSwNP)
Systemic Janus Associated Kinase (JAK) Inhibitors in Chronic Inflammatory Disease	Atopic dermatitis
ruxolitinib (Jakafi, Opzelura)	Atopic dermatitis
tralokinumab (Adbry)	Atopic dermatitis
ensifentrine (Ohtuvayre)	Chronic Obstructive Pulmonary Disease
benralizumab (Fasenra Pen)	Asthma (severe)
tezepelumab (Tezspire)	Asthma (severe)
mepolizumab (Nucala)	Asthma (severe)
meponzumao (Nucaia)	Chronic Rhinosinusitis with Nasal Polyps (CRSwNP)
reslizumab (Cinqair)	Asthma (severe)

### Policy Implementation/Update

Action and Summary of Changes	Date
Removed oral steroid trial from CRSwNP indication. Updated patient weight for EoE.	03/2025
Updated age criteria in CRSwNP to reflect age expansion to patients 12 years of age or older. Updated supporting evidence, references, related policies. Updated definition/examples of moderate to severe disease in prurigo nodularis. Updated initial criteria to 12 months for all policy listed indications.	10/2024
Added new indication and supporting evidence for Dupixent in the setting of <b>COPD</b> (live 10/24/24) Updated references and listed E/I for use in COPD for pediatric patients <18 years of age.	07/2024
Updated age criteria in eosinophilic esophagitis for the newly FDA approved indication in those one year and older. Updated supporting evidence and references.	02/2024
Review conducted. Update to supporting evidence.	02/2023
Added new indication and supporting evidence for Dupixent in the setting of prurigo nodularis. Added related pruritic conditions (urticaria, bullous pemphigoid/prurigo, etc.) to E/I. Updated references. Added related policies section.	10/2022
Added criteria and supporting evidence for new FDA-approved indication for eosinophilic esophagitis; Updated age criteria in atopic dermatitis to reflect FDA-approved age expansion from age 6 years to age 6 months and older	08/2022
Updated age criteria in asthma to reflect FDA extended indication from age 12 now to age 6 and older; updated QL table to include dosing for Atopic Dermatitis and comorbid Atopic Dermatitis and Severe to Moderate Asthma	11/2021
Added 200 mg/1.14mL pen injector; Updated to allow 12-month approval for initial therapy	07/2021

Updated Policy. Atopic dermatitis: combined pediatric and adolescent/adult criteria; updated BSA criterion and Group 1 corticosteroids. Asthma: updated criteria defining moderate or severe asthma; updated eosinophilic phenotype criterion; defined exacerbation criterion; revised maintenance treatment requirements; removed environmental trigger criterion. CRSwNP: revised diagnosis criteria to include provider attestation; updated treatment history to one intranasal corticosteroid and one OCS therapy.	04/2021
Renewal criteria: added standard renewal criteria documenting patient establishing treatment; added criterion excluding concomitant MCA use.	
Updated QL table to include pediatric dosing in AD	01/2021
Criteria update: updated age criteria to reflect newly FDA approved extended indication for atopic dermatitis use from 12 years of age to expanded use in pediatrics aged six to 11 years of age. Removal of PGA score as a requirement option with BSA in atopic dermatitis.	10/2020
Criteria was transitioned to policy format with the addition of supporting evidence and a section for investigation/not medically necessary usage. Addition of newly FDA approved age expansion for atopic dermatitis from 18 years of age to 12 years of age. Also, addition of newly FDA approved indication for chronic rhinosinusitis with nasal polyposis along with criteria for approval based on guidelines and clinical trials review. Lastly, the duration of initial approval has been increased form 3 months to 6 months based on evidence from ICER reports and the study design of the most recent FDA approved indication for chronic rhinosinusitis with nasal polyposis.	08/2019
Criteria update: Incorporated new diagnosis of moderate to severe asthma and appropriate criteria	12/2018
Updated format and added the renewal approval duration	01/2018
Criteria update: excluded samples and updated renewal language to general improvement	04/2017



## duvelisib (Copiktra®)



Policy Type: PA/SP Pharmacy Coverage Policy: UMP222

Split Fill Management\*

#### Description

Duvelisib (Copiktra) is an orally administered inhibitor of phosphoinositide 3-kinase (PI3K) with inhibitory activity predominantly against PI3K- $\delta$  and PI3K- $\gamma$  isoforms expressed in normal and malignant B-cells.

#### **Length of Authorization**

Initial: Three monthsRenewal: 12 months

#### **Quantity Limits**

Product Name	Dosage Form	Indication	Quantity Limit	
duvelisib (Copiktra)	15 mg capsules	Relapsed/refractory chronic lymphocytic leukemia (CLL); Relapsed/refractory small	56 capsules/28 days	
	25 mg capsules	lymphocytic lymphoma (SLL);		

## **Initial Evaluation**

- I. Duvelisib (Copiktra) may be considered medically necessary when the following criteria are met:
  - A. Member is 18 years of age or older; AND
  - B. Medication is prescribed by, or in consultation with, a hematologist or oncologist; AND
  - C. Member does not have a history of histological transformation (HT); AND
  - D. Not used in combination with any other oncology therapy; AND
  - E. Member has not progressed while on therapy with another PI3K inhibitor [e.g. copanlisib (Aliqopa), idelalisib (Zydelig)]; **AND**
  - F. A diagnosis of relapsed/refractory chronic lymphocytic leukemia (CLL) OR relapsed/refractory small lymphocytic lymphoma (SLL) when the following are met:
    - i. Treatment with one of the following has been ineffective or not tolerated or BOTH have been contraindicated:
      - a. Bruton tyrosine kinase (BTK) inhibitor [e.g. ibrutinib (Imbruvica), acalabrutinib (Calquence)] **OR**
      - b. BCL2 inhibitor [e.g. venetoclax (Venclexta)]; AND
    - ii. Treatment with at least **ONE** of the following additional therapies has been ineffective, not tolerated, or ALL are contraindicated:
      - a. fludarabine/cyclophosphamide/rituximab (FCR)
      - b. alkylating agent (e.g., chlorambucil, bendamustine, cyclophosphamide)



- c. monoclonal antibody (e.g., ofatumumab, rituximab, obinutuzumab)
- d. purine analog (e.g., fludarabine, pentostatin, cladribine)
- II. Duvelisib (Copiktra) is considered <u>investigational</u> when used for all other conditions, including but not limited to:
  - A. Relapsed/refractory follicular lymphoma (FL)
  - B. Head and Neck Cancer
  - C. Stage IIB-IVB Mycosis Fungoides and Sezary Syndrome
  - D. Moderate to Severe Rheumatoid Arthritis
  - E. Coronavirus Infection (COVID-19)

#### **Renewal Evaluation**

- I. Member has received a previous prior authorization approval for this agent through this health plan; **AND**
- II. Member is not continuing therapy based off being established on therapy through samples, manufacturer coupons, or otherwise. Initial policy criteria must be met for the member to qualify for renewal evaluation through this health plan; **AND**
- III. Disease response to treatment defined by stabilization of disease or improvement in disease or disease symptoms.

#### **Supporting Evidence**

- I. The safety and efficacy of duvelisib (Copiktra) for the treatment of relapsed and refractory CLL/SLL has been studied in a global, multicenter, randomized, open-label, Phase 3, superiority trial in 319 adult patients.
  - The two treatment arms included the duvelisib (Copiktra) and ofatumumab arm. Treatment groups were balanced, had a median number of prior therapies of two with approximately one-third having received three or more prior lines of therapy. Most patients had previously received an alkylating agent (chlorambucil, bendamustine, cyclophosphamide) 93% in the duvelisib (Copiktra) and 95% in the ofatumumab group, a monoclonal antibody (ofatumumab, rituximab, obinutuzumab) 78% in the duvelisib (Copiktra) and 83% in the ofatumumab group, and purine analog (60% duvelisib (Copiktra); 71% ofatumumab).
  - The primary endpoint of Progression-free Survival (PFS) was significantly longer for the duvelisib (Copiktra) arm compared with the ofatumumab arm (13.3 months vs 9.9 months, HR = 0.52, P < 0.0001).
  - The key secondary endpoint of Overall Response Rate (ORR) was also significantly higher compared with ofatumumab (73.8% vs 45.3%; P < 0.0001), but the OS was not statistically different and the median overall survival (OS) was not reached on either treatment arm with a 12-month probability of survival of 86% (HR = 0.99; 95% CI, 0.65-

- 1.50) for both treatments. This could be due to the availability of multiple CLL therapies to rescue patients on either arm following disease progression, including administration of duvelisib in a separate, optional extension study to 89 patients who had confirmed progressive disease on ofatumumab in the DUO study.
- Almost all patients in the study experienced an AE, 124 duvelisib (Copiktra)-treated
  patients had discontinued treatment, with the most common reasons being AEs (35%),
  disease progression (22%), subject withdrawal (8%), and death (8%).
- Fatal adverse reactions within 30 days of the last dose occurred in 36 patients (8%) treated with duvelisib (Copiktra) 25 mg twice daily. Serious adverse reactions were reported in 289 patients (65%). The most frequent serious adverse reactions that occurred were infection (31%), diarrhea or colitis (18%), pneumonia (17%), rash (5%), and pneumonitis (5%). Adverse reactions resulted in treatment discontinuation in 156 patients (35%), most often due to diarrhea or colitis, infection, and rash. Duvelisib (Copiktra) was dose reduced in 104 patients (24%) due to adverse reactions, most often due to diarrhea or colitis and transaminase elevation. The median time to first dose modification or discontinuation was 4 months (range: 0.1 to 27), with 75% of patients having their first dose modification or discontinuation within 7 months.
- II. Histological transformation (HT) refers to the evolution of a clinically indolent disease (e.g. FL) to a clinically aggressive disease [e.g. diffuse large B-cell lymphoma (DLBCL)] defined as those lymphomas in which survival of the untreated patient is measured in months. The HT that occurs in patients with CLL/SLL has been termed Richter's transformation. When histological transformation is present, these patients are generally treated differently than their primary diagnosis. The goal of therapy for most patients is to eliminate the aggressive component of the disease (i.e. the histologically transformed cells) while minimizing toxicity. The most common treatment regimens for patients with HT include conventional chemotherapy with immunotherapy and high dose therapy followed by hematopoietic cell transplantation. There is no clinical trial data to support the use of duvelisib (Copiktra) in patients with HT.
- III. Per the National Comprehensive Cancer Network (NCCN) Clinical Practice Guidelines in Oncology, CLL/SLL, recognizes duvelisib (Copiktra) as a preferred regimen for r/r CLL/SLL (Category 2A recommendation). Ibrutinib (Imbruvica), acalabrutinib (Calquence), venetoclax (Venclexta) plus rituximab are Category 1 recommendation, based on the results of the Phase 3 randomized studies (ASCEND, RESONATE and MURANO, respectively). Idelalisib (Zydelig) plus rituximab and duvelisib (Copiktra) are also preferred regimens in these populations with a category 2A recommendation due to their toxicity profile (colitis, diarrhea, and increased risk of infections).

### **Investigational or Not Medically Necessary Uses**

- I. Duvelisib (Copiktra) has not been FDA-approved, or sufficiently studied for safety and efficacy for the conditions or settings listed below:
  - A. Relapsed/refractory follicular lymphoma (FL)
    - The safety and efficacy of duvelisib (Copiktra) for the treatment of relapsed and refractory FL has been studied in a single-arm, Phase 2, open-label study in 129 patients.

- Duvelisib (Copiktra) 25 mg twice daily was administered in patients with FL (N = 83) who were refractory to rituximab and to either chemotherapy or radioimmunotherapy. Patients were refractory to rituximab either alone or in combination (127 patients [98%]), 119 patients (92%) had disease refractory to an alkylating agent or purine analog, and 117 patients (91%) had disease refractory to combination therapy with rituximab and an alkylating agent.
- Patients had a median of three prior lines of therapy (range: 1 to 10), and 40% receiving four or more prior regiments, with 94% being refractory to their last therapy and 81% being refractory to 2 or more prior lines of therapy.
- The primary endpoint was met with Overall Response Rate (ORR) being 47% (95% CI, 38% to 56%). The key secondary endpoint of duration of response (DOR was 10 months (95% CI, 6.5 to 10.5 months)
- Due to treatment emergent adverse events (TEAE), forty patients (31%) discontinued duvelisib (Copiktra). In 85 (66%) of patients TEAEs were managed with dose interruption or reduction.
- The most frequent grade 3 or greater TEAEs were neutropenia (24.8%), diarrhea (14.7%), anemia (14.7%), and thrombocytopenia (11.6%). Seventeen deaths (13.2%) occurred on treatment
- ii. Almost all patients in the study assessing the safety and efficacy of duvelisib (Copiktra) were refractory to rituximab (98.4%), alkylating agent/purine analog (92.2%) and alkylating agent (90.7%).
- iii. The NCCN B-cell Lymphomas guideline set duvelisib (Copiktra) as a second-line therapy for FL that is relapsed or refractory to at least two prior therapies, a category 2A recommendation. Anti–CD20 antibody–based chemoimmunotherapy [e.g., obinutuzumab (Gazyva), ofatumumab (Arzerra)] is the standard initial treatment for newly diagnosed and relapsed/refractory FL. Options for treatment at first relapse include alternate non–cross-resistant chemoimmunotherapy regimens or combination lenalidomide + rituximab. Rituximab monotherapy may be appropriate for patients with late relapse as well, particularly if disease burden is low.
- iv. Patients with Grade 3b FL were excluded from the clinical trial. Grade 3b FL is often referred to as follicular large cell lymphoma and patients commonly present with a more clinically aggressive course. It is commonly treated with regimens used for clinically aggressive lymphomas, such as a Diffuse Large B-Cell Lymphoma (DLBCL).
- v. Although, the primary outcome of ORR was met, the quality of evidence is low considering the single arm, Phase 2, open-label trial design. Furthermore, patients included in this trial experienced significant TEAEs and limited efficacy. Given these considerations treatment with duvelisib (Copiktra) in the setting of relapsed/refractory follicular lymphoma (FL) is considered experimental/investigational.
- B. Head and Neck Cancer

- A Phase 1b/2, open label, non-randomized, single group study of duvelisib (Copiktra) in combination with pembrolizumab in subjects with recurrent or metastatic head and neck squamous cell cancer is still recruiting.
- C. Stage IIB-IVB Mycosis Fungoides and Sezary Syndrome
  - A Phase 1 open label, non-randomized, single group study with an expansion cohort of duvelisib (Copiktra) and nivolumab in Mycosis Fungoides (MF) and Sezary Syndrome (SS) is not yet recruiting.
- D. Moderate to Severe Rheumatoid Arthritis
  - i. A Phase 2, double blind, placebo-controlled, randomized study to evaluate multiple dose levels of duvelisib (Copiktra) with background methotrexate in subjects with active rheumatoid arthritis and an inadequate response to methotrexate alone was completed in 2018 but no results have been published.
- E. Coronavirus Infection (COVID-19)
  - ii. A Phase 2, double blind, placebo-controlled, randomized study to evaluate whether a two-week exposure to duvelisib (Copiktra), reduces inflammation in the lungs in patients with severe acute respiratory syndrome coronavirus 2 (SARS-CoV-2) infection and COVID-19 who do not require mechanical ventilation at study initiation. The study is not yet recruiting.

#### References

- 1. Copiktra [prescribing information]. Needham, MA: Verastem; September 2018.
- 2. Flinn, Ian W. et al "The phase 3 DUO trial: duvelisib versus of atumumab in relapsed and refractory CLL/SLL." Blood (2018): blood-2018-05-850461. Web. 16 Oct. 2018.
- 3. Flinn, lan W. et al "Dynamo: A Phase 2 Study Demonstrating the Clinical Activity of Duvelisib in Patients with Relapsed Refractory Indolent Non-Hodgkin Lymphoma." Blood 128.22 (2016): 1218. Web. 16 Oct. 2018
- Wierda WG, Byrd JC, Abramson JS, et al. Chronic Lymphocytic Leukemia/Small Lymphocytic Lymphoma, Version 4.2020, NCCN Clinical Practice Guidelines in Oncology. J Natl Compr Canc Netw. 2020;18(2):185-217. doi:10.6004/jnccn.2020.0006
- 5. Zelenetz AD, Gordon LI, Abramson JS, et al. NCCN Guidelines Insights: B-Cell Lymphomas, Version 3.2019. J Natl Compr Canc Netw. 2019;17(6):650-661. doi:10.6004/jnccn.2019.0029
- 6. Verastem, Inc. A Study of Duvelisib in Combination With Pembrolizumab in Head and Neck Cancer. ClinicalTrials.gov Identifier: NCT04193293
- 7. National Cancer Institute (NCI). Duvelisib and Nivolumab for the Treatment of Stage IIB-IVB Mycosis Fungoides and Sezary Syndrome. ClinicalTrials.gov Identifier: NCT04652960
- 8. Verastem, Inc. A Double-Blind Study Evaluating Duvelisib in Subjects With Moderate to Severe Rheumatoid Arthritis and an Inadequate Response to Methotrexate Alone (ASPIRA). ClinicalTrials.gov Identifier: NCT0185170
- 9. Emory University, Verastem, Inc., University of Pennsylvania. Duvelisib Ameliorates Manifestations of Pneumonia in Established Novel Coronavirus Infection (COVID-19) (DAMPEN-CI). ClinicalTrials.gov Identifier: NCT04487886



<sup>\*</sup> The Moda Split Fill program is a physician-centric, patient engagement program intended to provide enhanced patient and physician support while accomplishing the goals of minimizing waste and avoiding incremental healthcare costs due to medication intolerance and unexpected change or termination of therapy regimen. Under the Split Fill program, the identified medications are programmed for fills of up to a 14 or 15-day supply for the duration of the first three months (86 or 90 days) of therapy. This program affords additional interactions with a specialty pharmacist, allowing more frequent assessments of side effects and barriers to adherence. Each fill is administered at half of the member cost-share, thereby reducing the economic burden if they must discontinue therapy mid-month.

Action and Summary of Changes	Date
Added criteria: age requirement, requirement of monotherapy, requirement of non-progression on a different PI3K inhibitor, requirement of one or more prior therapy if diagnosed with CLL/SLL Removed criteria: requirement for pneumocystis jirovecii pneumonia (PCP) prophylaxis and no history of allogenic stem cell transplant  Moved the follicular lymphoma indication to investigational uses  Criteria updated to policy format	2/2021
Policy created	11/2018



# edaravone (Radicava ORS®)



Policy Type: PA/SP Pharmacy Coverage Policy: UMP263

# **Description**

Edaravone (Radicava ORS) is an orally administered free radical scavenger.

# **Length of Authorization**

Initial: Six monthsRenewal: 12 months

# **Quantity Limits**

<b>Product Name</b>	Indication	Dosage Form	Quantity Limit
edaravone	Amyotrophic Lateral	105mg/ 5mL starter kit	70mL/28 days
(Radicava ORS)	Sclerosis (ALS)	105mg/ 5mL suspension	50mL/28 days

#### **Initial Evaluation**

- I. **Edaravone (Radicava ORS)** may be considered medically necessary when the following criteria are met:
  - A. Member is 18 years of age or older; AND
  - B. Medication is prescribed by, or in consultation with, a neurologist; AND
  - C. A diagnosis of **Amyotrophic Lateral Sclerosis (ALS)** when the following are met:
    - 1. Provider attestation that the member has a diagnosis of ALS (e.g., clinically definite, probable ALS, bulbar ALS, etc.); **AND**
    - Member has a disease duration of 2 years or less since diagnosis; AND
    - 3. Provider attestation that the member does <u>NOT</u> have advanced disease [note: advanced disease may include loss of multiple physical functionalities such as ability to swallow, walk, speak, dress/groom, etc.]; **AND**
    - Member does not require permanent mechanical ventilation by intubation or tracheostomy; AND
    - 5. Edaravone (Radicava ORS) will be used in combination with riluzole (Rilutek); OR
      - i. Treatment with riluzole (Rilutek) has been ineffective, not tolerated, or is contraindicated
- II. Edaravone (Radicava) is considered <u>investigational</u> when used for all other conditions, including but not limited to:
  - A. Acute Ischemic Stroke



#### **Renewal Evaluation**

- I. Member has received a previous prior authorization approval for this agent through this health plan or has been established on therapy from a previous health plan; **OR**
- II. Member is changing from edaravone (Radicava) IV therapy to edaravone (Radicava ORS); AND
- III. Member is not continuing therapy based off being established on therapy through samples, manufacturer coupons, or otherwise. If they have, initial policy criteria must be met for the member to qualify for renewal evaluation through this health plan; **AND**
- IV. Member does not require permanent mechanical ventilation by intubation or tracheostomy plan; **AND**
- V. Provider attestation that edaravone (Radicava ORS) continues to slow or stabilize the progression of disease and treatment provides clinical benefit to the member

# **Supporting Evidence**

- I. Edaravone (Radicava) was only studied in clinical trials in adult patients and efficacy and safety of this drug for the pediatric population is not known. Amyotrophic lateral sclerosis (ALS) is a progressive neurodegenerative disease and does not show up in younger patients, with the average age of onset being 55 years.
- II. ALS is a difficult and complex disease to diagnose and treatment for this disease is specialized and individualized; thus, a specialist provider, or consultation with a specialist (e.g., neurologist), is required.
- III. Edaravone (Radicava) was initially approved for IV administration for the treatment of ALS, in a six-month, randomized, placebo-controlled, double-blind study (study 19) of 137 Japanese patients with ALS, who lived independently and had the following baseline criteria: definite or probable ALS diagnosis based on El Escorial revised criteria; disease diagnosed less than 2 years before; normal respiratory function (defined as %FVC >80%); functionality retained in most activities of daily living (defined as scores of 2 points or better on each item of the ALS function rating scale- revised [ALSFRS-R]) with a specific requirement of a score of 4 on dyspnea, orthopnea, and respiratory insufficiency. The primary endpoint was the change in the treatment arms in the ALSFRS-R total scores at baseline and week 24. Majority (≥ 90%) of patients enrolled in each arm were also taking riluzole (Rilutek).
- IV. The ALSFRS-R is a 12-item questionnaire assessing functional disease progression across four domains including bulbar, fine motor, gross motor, and respiratory. Each item is scored on a five-point ordinal scale from 0 (loss or significant impairment) up to 4 (normal function) with a possible cumulative score of 48. A score of 2 or better on each item would be a minimum ALSFRS-R score of 24. The ALSFRS-R score correlates to preserved function with a higher score meaning function closer to a normal individual without ALS. Patients with a lower total score are those with advanced disease who have lost function over several of these domains (e.g. lost ability to swallow, walk, speak, dress themselves, grip/hold items); these patients are also associated with worst disease outcomes.
- V. The primary efficacy outcome for Study 19 was the change in ALSFRS-R score from baseline to week 24. The change from baseline and at week 24 of the ALSFRS-R score was reported as least-squares mean (LSM) change ± standard error [95 % confidence interval (CI)]. Edaravone

- (Radicava) had a change of  $-5.01 \pm 0.64$  versus  $-7.50 \pm 0.66$  for placebo. This correlated with a treatment difference of 2.49 (SE 0.76, 0.99-3.98, 95% CI; p 0.0013) in favor of edaravone (Radicava).
- VI. Oral edaravone (Radicava ORS) suspension was approved in 2022 in a global, open-label, phase 3 safety study of 185 patients receiving 105mg of edaravone (Radicava) on the same IV dosing schedule. While patients were included in the study with a baseline FVC of 70 or greater, and a disease diagnosis within 3 years, this study did not evaluate efficacy in these parameters and only assessed safety data. Once again in the ORS study, 87% of patients were also using riluzole (Rilutek). The 105mg oral dose was found in the pharmacokinetic phase 1 trial to provide the same drug exposure as the 60mg-IV formulation.
- VII. The IV-edaravone (Radicava) is generally well tolerated with abnormal gait (13%) and bruising (15%) being the most common adverse events, followed by headache (10%), dermatitis/eczema (8/7%), and respiratory concerns (dyspnea, hypoxia, failure 6%). Additionally, Radicava ORS has an incidence of fatigue (7.6%).
- VIII. The American Academy of Neurology (AAN) does not provide specific guidance on the use of edaravone (Radicava) in ALS patients. As of November 2022, the guidelines recommend starting riluzole as a first-line therapy upon diagnosis to slow disease progression, and the majority of the guideline centers around palliative care and support. Available clinical data surrounding the efficacy of edaravone (Radicava) is based on the proposed benefit of slowing the progression of disease symptoms but did not exhibit a clear survival benefit.
- IX. In an outreach to a key opinion leader (KOL), a neurologist, who has experience in treating ALS patients, the expert noted that there is no formal guidance on the use of edaravone (Radicava) outside of how the medication was studied (i.e. over 80% FVC predicted and ALSFRS-R total starting score of 24, etc.) The expert did note that the FDA has expanded approval to all patients with ALS; however, insurers have mainly adopted criteria to match the clinical trials. The reviewer did note in 2021 there was a recommendation to relax this criterion, but it has not been formally accepted by either the AAN or the American Associated of Neuromuscular and Electrodiagnostic Medicine. Additionally, there was no specific part of the ALSFRS-R score, which may be valued as more of an indicator for disease progression besides those with a bulbar dysfunction (often evidenced in swallowing or speech problems) and that once a diagnosis of ALS has been reached, the offer to use edaravone (Radicava) is presented to all patients.
- X. A recent long-term edaravone (Radicava) efficacy in ALS post-hoc analysis of study 19 was published showing edaravone (Radicava) maintained benefits in patients up to one year post the clinical trial versus placebo, as measured by changes (reduction) in the ALSFRS-R scores. However, true long-term benefits of edaravone (Radicava) are still unknown and there is no way to tell if the drug is working individually. In our KOL outreach, the expert noted that once a patient has begun therapy, it is difficult to establish a stopping point. However, it would be rational to stop therapy once the disease has progressed too far along for a benefit, such as the patient being on permanent machinal ventilation.
- XI. Proposed therapy pathway and benefits of edaravone are supported by a review from the American Journal of Managed Care, where specialists in ALS supported both an attestation from a neurologist of continued benefit from the drug as a criterion for continuation of edaravone and stopping therapy once invasive ventilation was required. Additionally, during the confirmatory trial for IV-edaravone, therapy was discontinued if the subject required a



- tracheotomy or all-day respiratory support. The open-label extension trial after study 19 utilized the criterion of discontinuing therapy when the %FVC was < 50% and the  $P_aCO_2$  (blood gas) was  $\geq$  45mm of Hg. Thus, current clinical data does not support continued benefits of edaravone therapy in patients, who progress to advanced disease and require respiratory interventions.
- XII. Edaravone (IV or oral) formulations are expected to serve as an adjunct therapy to first line riluzole and may be utilized by the majority of patients with an initial diagnosis of ALS. Due to the convenience and advantage of oral administration, patients established on IV edaravone may convert to oral edaravone (Radicava ORS) to a higher degree. Additionally, Radicava ORS may also be considered as an initial formulation of choice. For members converting to the oral formulation (Radicava ORS) from the IV- edaravone (Radicava), loading dose is not required (1:1 change based on bioequivalence data).

# **Investigational or Not Medically Necessary Uses**

I. Edaravone (Radicava) is considered investigational for the use of Acute Ischemic Stroke, including when used in combination with dexborneol. At this time, the clinical data is inconclusive and edaravone (Radicava) remains not FDA approved for this indication.

#### References

- 1. Edaravone (Radicava) [Prescribing Information]. Mitsubishi Tanabe Pharma Corporation; Jersey City, NJ. Issued 5/2022.
- Miller, R.G., et al; Practice Parameter update: The care of the patient with amyotrophic lateral sclerosis: Drug, nutritional, and respiratory therapies (an evidence-based review). Subcommittee of the American Academy of Neurology, January 2020.
- Genge, Angela MD, FRCP; Pattee, Gary L. MD; Sbue, Gen MD, PhD.; et al. "24-week Results from the MT-1186-A01 Phase 3, open-Label, Multicenter Safety Study of Oral Edaravone in Subjects with Amyotrophic Lateral Sclerosis" Poster Presentation from the 32nd International Symposium of ALS/MND 12/2021.
- 4. Writing Group; Edaravone (MCI-186) ALS 19 Study Group. Safety and efficacy of edaravone in well-defined patients with amyotrophic lateral sclerosis: a randomised, double-blind, placebo-controlled trial. Lancet Neurol. 2017 Jul;16(7):505-512.
- 5. Xu J, Wang Y, Wang A, Gao Z, et al. Safety and efficacy of Edaravone Dexborneol versus edaravone for patients with acute ischaemic stroke: a phase II, multicentre, randomised, double-blind, multiple-dose, active-controlled clinical trial. Stroke Vasc Neurol. 2019 Apr 22;4(3):109-114. doi: 10.1136/svn-2018-000221. PMID: 31709115; PMCID: PMC6812637.
- 6. Barrington CJ, Burruano M, Carney C; et al. Addressing the role of edaravone in the management of amyotrophic lateral sclerosis and gaps in care and access: expert panel recommendations. Am J Manag Care. 2021 Aug;27(12 Suppl):S231-S237. doi: 10.37765/ajmc.2021.88732. PMID: 34382759.

#### **Related Policies**

Policies listed below may be related to the current policy. Related policies are identified based on similar indications, similar mechanisms of action, and/or if a drug in this policy is also referenced in the related policy.

Policy Name	Disease state
riluzole (Rilutek®, Tiglutik®, Exervan®)	Amyotrophic Lateral sclerosis (ALS)



Action and Summary of Changes	Date
Policy created	11/2022



# eflornithine (Iwilfin™) UMP POLICY



Policy Type: PA/SP Pharmacy Coverage Policy: UMP302

# Description

Eflornithine (Iwilfin) is an ornithine decarboxylase inhibitor.

# **Length of Authorization**

• Initial: 12 months

Renewal: <u>12 months</u>\*; maximum total (lifetime) fills should not exceed #24 30-day fills

# **Quantity Limits**

<b>Product Name</b>	Indication	Dosage Form	Quantity Limit
eflornithine (Iwilfin)	High-risk neuroblastoma (HRNB) who have demonstrated at least a partial response to prior multiagent, multimodality therapy including anti-GD2 immunotherapy	192 mg tablets	See appendix*

<sup>\*</sup>Please note that the dose is based on body surface area (BSA). Please see appendix for dosing limits.

#### **Initial Evaluation**

- I. **Eflornithine (Iwilfin)** may be considered medically necessary when the following criteria are met:
  - A. Medication is prescribed by, or in consultation with, an oncologist; AND
  - B. Medication will not be used in combination with any other oncology therapy; AND
  - C. A diagnosis of **high-risk neuroblastoma (HRNB)** when the following are met:
    - 1. Provider attestation that the member has high-risk disease as defined by International Neuroblastoma Risk Group Classification criteria; **AND**
    - 2. Documentation of member's weight and height within the last three months; OR
      - i. Documentation of the member's body surface area (BSA) within the last three months; **AND**
    - The member has undergone prior therapy with induction therapy (e.g. cisplatin, etoposide, vincristine, cyclophosphamide, doxorubicin, topotecan, surgical resection); AND
    - 4. The member has been previously treated with consolidation therapy [e.g., myeloablative chemotherapy (carboplatin, etoposide, melphalan or busulfan, melphalan) and HSCT]; **AND**
    - 5. The member has been previously treated with post consolidation therapy consisting of <u>all</u> of the following unless contraindicated, or not tolerated:
      - i. Isotretinoin
      - ii. Granulocyte-macrophage colony-stimulating factor (e.g., sargramostim)
      - iii. Anti-GD2 immunotherapy (e.g., dinutuximab)
- II. Eflornithine (Iwilfin) is considered <u>not medically necessary</u> when criteria above are not met and/or when used for:

- A. Reduction of unwanted facial hair
- III. Eflornithine (Iwilfin) is considered <u>investigational</u> when used for all other conditions, including but not limited to:
  - A. Eflornithine (Iwilfin) used in combination with another oncology therapy
  - B. Low-risk neuroblastoma
  - C. Intermediate risk neuroblastoma
  - D. West African trypanosomiasis

#### **Renewal Evaluation**

- I. Member has received a previous prior authorization approval for this agent through this health plan or has been established on therapy from a previous health plan; **AND**
- II. Member is not continuing therapy based off being established on therapy through samples, manufacturer coupons, or otherwise. If they have, initial policy criteria must be met for the member to qualify for renewal evaluation through this health plan; **AND**
- III. Disease response to treatment defined by stabilization of disease or decrease in tumor size or tumor spread; **AND**
- IV. Documentation of member's weight and height within the last three months; **OR** 
  - A. Documentation of the member's body surface area (BSA) within the last three months; AND
- V. The member has not received treatment with eflornithine (Iwilfin) for more than 24 months

#### **Supporting Evidence**

- I. Eflornithine (Iwilfin) is an ornithine decarboxylase inhibitor FDA approved to reduce the risk of relapse in adult and pediatric patients with high-risk neuroblastoma (HRNB) who have demonstrated at least a partial response to prior multiagent, multimodality therapy including anti-GD2 immunotherapy.
- II. Neuroblastomas are the most common extracranial solid tumor in childhood. They can arise anywhere throughout the sympathetic nervous system though the adrenal gland is the most common primary site (40%). Symptoms at presentation vary based on the site of primary disease, the most common symptoms include abdominal masses, bone pain and pancytopenia from bone marrow metastasis, and proptosis and periorbital ecchymosis due to retrobulbar metastases.
- III. Outcomes for patients with HRNB remain poor despite treatment with multiple treatment modalities. Treatment for patients is generally divided into three steps including induction (chemotherapy and surgery), consolidation (tandem cycles of myeloablative therapy and HSCT and radiation therapy to the site of the primary tumor and residual metastatic sites), and post consolidation [immunotherapy with granulocyte-macrophage colony-stimulating factor (GM-CSF), dinutuximab, and isotretinoin therapy). However, after post consolidation treatment options are limited. Eflornithine (Iwilfin) is the first FDA approved maintenance therapy for those with HRNB after multimodal therapy (i.e., induction, consolidation, post consolidation including anti-GD2s).
- IV. The diagnosis of neuroblastoma requires the involvement of pathologists who are familiar with childhood tumors. Some neuroblastomas cannot be differentiated morphologically, via conventional light microscopy. Given the complexities related to diagnosis, treatment, and



- management of HRNB, treatment in this disease space must be initiated by, or in consultation with, an oncologist.
- V. Eflornithine (Iwilfin) is an orally administered tablet given twice per day based on body surface area. Per the FDA label it is recommended to recalculate the BSA every three months.

  Therefore, this policy asks for the member's height and weight within the past three months in order to calculate an appropriate dose.
- VI. Eflornithine (Iwilfin) was studied in a Phase 2, multi-center, open label, non-randomized trial (Study 3b). Study 3b was prospectively designed to compare outcomes to the historical benchmark event free survival (EFS) rate from Study ANBL0032 (clinical trial-derived external control arm). The external control arm was derived from 1,241 patients on the experimental arm of Study ANBL0032, a Phase 3, multi-center, open-label, randomized trial of dinutuximab, GM-CSF, interleukin-2, and cis-retinoic acid compared to cis-retinoic acid alone in pediatric patients with HRNB.
- VII. Patients eligible for Study 3b had a histologically confirmed diagnosis of neuroblastoma with high-risk disease according to the International Neuroblastoma Risk Group Classification. Patients are stratified by several factors that define the risk of relapse, including age, disease stage, and other tumor attributes. Based on these factors, patients are diagnosed with low-, intermediate- or high-risk disease. Current neuroblastoma high-risk stratification criteria include:
  - Stage 2A or 2B disease and MYCN amplification
  - Stage 3 disease and MYCN amplification
  - Stage 3 disease in children aged ≥ 18 months, no MYCN amplification and unfavorable histopathology
  - Stage 4 disease in children younger than 12 months and with MYCN amplification
  - Stage 4 disease in children aged 12–18 months with MYCN amplification and/or diploidy and/or unfavorable histology
  - Stage 4 disease in children aged ≥ 18 months
  - Stage 4S disease and MYCN amplification
- VIII. Trial participants had received upfront therapy defined as chemotherapy (5-7 cycles), surgery as indicated, consolidation therapy as indicated, radiation therapy as indicated, anti-GD2 antibody therapy with retinoic acid up to 6 cycles.
  - While induction chemotherapies are not standardized across institutions, the most common backbone of therapy includes dose-intensive cycles of cisplatin and etoposide alternating with vincristine, cyclophosphamide, and doxorubicin. Topotecan and cyclophosphamide were added to this regimen on the basis of the anti-neuroblastoma activity seen in patients with relapsed disease. After a response to induction chemotherapy, resection of the primary tumor is usually attempted. The consolidation phase of high-risk regimens involves myeloablative chemotherapy and HSCT, which attempts to eradicate minimal residual disease (MRD) using otherwise lethal doses of ablative chemotherapy rescued by autologous stem cells (collected during induction chemotherapy) to repopulate the bone marrow. Most current protocols use tandem chemotherapy and HSCT with carboplatin/etoposide/melphalan or busulfan/melphalan as conditioning for HSCT. Post consolidation therapy is designed to treat potential MRD after HSCT. For high-risk patients in remission after HSCT, dinutuximab combined with GM-CSF given together with isotretinoin demonstrated improved EFS as demonstrated in study



ANBL0032. The end of study ANBL0032 represented the end of immunotherapy and served as the baseline for Study 3b.

- IX. Patients who met the criteria for the comparative analysis of Study 3b and ANBL0032, with complete data for specified clinical covariates (age at high-risk diagnosis, sex, race, stage at HRNB, pre-ASCT response, transplant type, time from ASCT to start of immunotherapy, duration of immunotherapy, overall response at immunotherapy end, time from diagnosis to immunotherapy end, and MYCN category), were matched (1:3) using propensity scores. The efficacy populations for the primary analysis included 90 patients treated with effornithine (Iwilfin) and 270 control patients from Study ANBL0032.
- X. Four-year EFS and OS outcomes were reported in two populations, the propensity score matched (PSM) the group and the overall population. In the PSM population a four-year EFS of 84% was reported in the (Iwilfin) compared to 73% in the external control arm for a treatment difference of 0.48 (95% CI, 0.27 to 0.85; P=.01). The four-year OS was found to be 96% in the eflornithine (Iwilfin) treated group compared to 84% in the external control arm for a treatment difference of 0.32 (95% CI, 0.15 to 0.70; P=.005). Similar results were reported in the overall population with a four-year EFS of 84% vs 72% respectively [HR 0.50 (95% CI, 0.29 to 0.84; P= .008)] and a four-year OS of 96% vs 84% [HR 0.38 (95% CI, 0.19 to 0.76; P=.007)].
- XI. Most adverse effects (AE) were mild to moderate in severity. In a pooled safety population, the most common adverse reactions were hearing loss (11%), otitis media (10%), pyrexia (7%), pneumonia (5%), and diarrhea (5%). There are no specific contraindications to the use of effornithine (Iwilfin).
- XII. The use of effornithine (Iwilfin) has not been studied in combination with other oncolytic therapies. Due to a lack of safety and efficacy data with a combination regimen effornithine (Iwilfin) is to be used as monotherapy.

# **Investigational or Not Medically Necessary Uses**

- I. Reduction of unwanted facial
  - A. Treatment with eflornithine (Iwilfin) for the reduction of unwanted hair falls in the category of medications that are not covered under the prescription benefit. Drugs used for cosmetic purposes are excluded from coverage.
- II. Eflornithine (Iwilfin) has not been FDA-approved, or sufficiently studied for safety and efficacy for the conditions or settings listed below:
  - A. Eflornithine (Iwilfin) used in combination with another oncology therapy
  - B. Low-risk neuroblastoma
  - C. Intermediate risk neuroblastoma
  - D. West African trypanosomiasis
    - Injectable effornithine is donated to the World Health Organization (WHO) by the manufacturer. In the United States, effornithine injection is available through the CDC for treatment of second-stage African trypanosomiasis (caused by Trypanosoma brucei gambiense) with CNS involvement.

#### **Appendix**

I. Table 1: Recommended Dose

Body Surface Area (m²)	Dosage
>1.5	768 mg (four tablets) orally twice a day



0.75 to 1.5	576 mg (three tablets) orally twice a day	
0.5 to < 0.75	384 mg (two tablets) orally twice a day	
0.25 to <0.5	192 mg (one tablet) orally twice a day	

#### References

- 1. Iwilfin. Package Insert. USWorldMeds; December 2023.
- Oesterheld J, Ferguson W, Kraveka JM, et al. Eflornithine as Postimmunotherapy Maintenance in High-Risk Neuroblastoma: Externally Controlled, Propensity Score-Matched Survival Outcome Comparisons. *J Clin Oncol*. 2024;42(1):90-102.
- Sholler GLS, Ferguson W, Bergendahl G, et al. Maintenance DFMO Increases Survival in High Risk Neuroblastoma. Sci Rep. 2018;8(1):14445. Published 2018 Sep 27.
- 4. PDQ® Pediatric Treatment Editorial Board. PDQ Neuroblastoma Treatment. Bethesda, MD: National Cancer Institute. Updated 12/22/2023. Available at: https://www.cancer.gov/types/neuroblastoma/hp/neuroblastoma-treatment-pdq. Accessed 01/18/2024. [PMID: 26389190]
- 5. National Comprehensive Cancer Network. Neuroblastoma (Version 1.2024). NCCN. February 7, 2024. Accessed March 19, 2024. https://www.nccn.org/professionals/physician\_gls/pdf/neuroblastoma.pdf

#### **Related Policies**

The policies listed below may be related to the current policy. Related policies are identified based on similar indications, similar mechanisms of action, and/or if a drug in this policy is also referenced in the related policy.

Policy Name Disease state	
	ALK+ metastatic NSCLC
ALK+ Inhibitors Policy	ROS1+ metastatic NSCLC
	ALK+ R/R inflammatory myofibroblastic tumors

Action and Summary of Changes	Date
Policy created	05/2024



# elacestrant (Orserdu™)



Policy Type: PA/SP Pharmacy Coverage Policy: UMP275

# **Description**

Elacestrant (Orserdu) is an orally administered estrogen receptor antagonist indicated for ER-positive, HER2-negative, ESR1-mutated advanced or metastatic breast cancer.

# **Length of Authorization**

Initial: 6 monthsRenewal: 12 months

## **Quantity Limits**

Product Name	Indication	Dosage Form	Quantity Limit
Elacestrant	Breast cancer, HER2-negative,	345 mg tablet	30 tablets/30 days
(Orserdu)	HR-positive, ESR1-positive advanced or metastatic	86 mg tablet	90 tablets/30 days*

<sup>\*</sup>Quantity Limit Exceptions are not allowed

#### **Initial Evaluation**

- I. Elacestrant (Orserdu) may be considered medically necessary when the following criteria are met:
  - A. Member is 18 years of age or older; AND
  - B. Medication is prescribed by, or in consultation with an oncologist; AND
  - C. Medication will <u>not</u> be used in combination with any other oncolytic therapy; **AND**
  - D. The member is a postmenopausal female, premenopausal or perimenopausal female receiving ovarian suppression/ablation (e.g., surgical ablation, suppression with GnRH therapy [e.g., leuprolide], etc.); **OR** 
    - 1. The member is hormone suppressed male (e.g., GnRH therapy [e.g., leuprolide] used concomitantly); **AND**
  - E. A diagnosis of advanced or metastatic breast cancer when the following are met:
    - 1. The breast cancer is HR-positive, and HER2-negative; AND
    - 2. Documentation that the member has ESR1 mutation as confirmed by an FDA approved test (e.g., Guardant360 CDx assay); AND
    - 3. The member had disease progression on, or after treatment with a CDK4/6 inhibitor (e.g., palbociclib [Ibrance], abemaciclib [Verzenio], ribociclib [Kisqali], etc.); AND
    - **4.** The member has had disease progression on at least <u>one</u> prior endocrine therapy for advanced or metastatic breast cancer (e.g., fulvestrant, letrozole, anastrozole, exemestane, tamoxifen)
- II. Elacestrant (Orserdu) is considered <u>investigational</u> when used for all other conditions, including but <u>not limited to</u>:

- A. Elacestrant (Orserdu) used in combination with another oncolytic therapy
- B. Breast cancer that is not HR+, HER2-, ESR1 mutated
- C. Neoadjuvant or adjuvant therapy for early-stage non-metastatic breast cancer (i.e., not advanced or metastatic)

#### **Renewal Evaluation**

- I. Member has received a previous prior authorization approval for this agent through this health plan or has been established on therapy from a previous health plan; **AND**
- II. Member is not continuing therapy based off being established on therapy through samples, manufacturer coupons, or otherwise. If they have, initial policy criteria must be met for the member to qualify for renewal evaluation through this health plan; **AND**
- III. The medication will <u>not</u> be used in combination with any other oncolytic therapy; **AND**
- IV. Member has exhibited response to the treatment defined by stabilization of disease or decrease in tumor size or tumor spread.

## **Supporting Evidence**

- I. Elacestrant (Orserdu) is the first medication FDA-approved specifically targeting ESR1 mutation. It joins many other agents for the treatment of ER/PR-positive, HER2-negative, advanced, or metastatic breast cancer. Elacestrant (Orserdu) is FDA-approved for the treatment of patients 18 years of age and older. Safety and efficacy of elacestrant (Orserdu) has not been studied in the pediatric population. Additionally, the current clinical data only supports the use of elacestrant (Orserdu) as a monotherapy.
- II. The recommended dosage of elacestrant (Orserdu) is 345 mg taken orally with food once daily until disease progression or unacceptable toxicity occurs. Elacestrant (Orserdu) is also available as an 86 mg formulation, which is only utilized when dose reductions are necessary due to drug toxicity.
- III. Given the complexities involved with the diagnosis and treatment of breast cancer, systemic therapy for advanced or metastatic breast cancer must be initiated and supervised by an oncologist.
- IV. Endocrine therapy (ET), specifically an aromatase inhibitor (AI; e.g., anastrozole, letrozole, or exemestane) or fulvestrant in combination with a cyclin-dependent kinase (CDK) 4/6 inhibitor (e.g., ribociclib, abemaciclib) is the preferred first-line treatment for ER-positive, HER2-negative, metastatic breast cancer. After disease progression, options depend on the type of previous therapy received. These include endocrine monotherapy with fulvestrant, an AI, or tamoxifen, everolimus plus ET, alpelisib in combination with fulvestrant (PIK3CA mutated only), and chemotherapy. Sequential ET is preferred over chemotherapy due to toxicity. Presence of an ESR1 mutation limits sequential ET options as these tumors are typically resistant to both AIs and tamoxifen. However, certain tumors with ESR1 mutation may retain sensitivity to fulvestrant.
- V. The expected place in therapy for elacestrant (Orserdu) is in the second- or third-line setting, after progression on or after endocrine therapy (first or second line), including one line containing a CDK4/6 inhibitor in patients with ESR1 mutation. National Comprehensive Cancer Network guidelines for the treatment of breast cancer have been updated to include elacestrant

- (Orserdu) in other recommended regimens as the subsequent-line therapy for ESR1 mutated recurrent, advanced, or metastatic (stage IV) disease (Category 2A recommendation).
- VI. Elacestrant (Orserdu) was studied in a Phase III, randomized, open-label, multicenter trial (EMERALD) against standard of care (SOC) ET, which included fulvestrant or Als. The clinical trial participants (N= 478) included postmenopausal women and men with ER-positive, HER2-negative advanced or metastatic breast cancer. The median age was 63 years, 228 patients (47.8%) had ESR1 mutation (all female), all had prior CDK4/6 inhibitor therapy (100%), 207 (43.4%) received two prior lines of ET, and 106 (22.2%) received one prior chemotherapy. The primary and secondary outcomes were evaluated in all patients and in those with ESR1 mutation and included progression-free survival (PFS) and overall survival (OS), respectively.
- VII. Elacestrant (Orserdu) reported a statistically significant improvement in PFS compared to SOC in patients with ESR1 mutation (median PFS 3.8 months vs 1.9 months, p=0.0005). Although median OS did not reach statistical significance in the ESR1 mutated subpopulation, OS numerically favored the elacestrant (Orserdu) arm (24.2 months vs 23.5 months). The PFS endpoint was also met in the intention to treat population, however, the US FDA considered these results to be driven by the 48% of patients in the ESR1 mutated subpopulation. In an exploratory analysis of ESR1 non-mutated population, the median PFS was 1.9 months for elacestrant (Orserdu) and 2.0 months for SOC (HR 0.86, 95% CI: 0.63-1.19).
- V. The safety profile of elacestrant (Orserdu) is similar or slightly less favorable when compared to SOC endocrine therapy. Most common adverse events (AE) for elacestrant (Orserdu) versus SOC, respectively, were musculoskeletal pain (41% vs 39%) nausea (35% vs 18.8%), fatigue (19.0% vs 18.8%), vomiting (19.0% vs 8.3%), decreased appetite (14.8% vs 9.2%), arthralgia (14.3% vs 16.2), cholesterol increase (30% vs 17%), and triglycerides increase (27% vs 15%). Treatment-related grade 3/4 AEs and events leading to discontinuation for elacestrant (Orserdu) versus standard of care therapies were 7.2% versus 3.0% and 3.4% versus 0.9%, respectively. The most common grade 3/4 adverse events for elacestrant (Orserdu) were musculoskeletal pain (7%) and nausea (2.5%).
- VI. NCCN panel recommends that patients with HR-positive disease should have adequate ovarian suppression/ablation and that these patients be treated in the same way as post-menopausal patients. Within the EMERALD trial, patients receiving ovarian ablation were included, but patients receiving ongoing hormone suppression were excluded. However, current practice consensus and historical clinical data in advanced breast cancer therapy supports the use of systemic therapies in all female patients, including premenopausal or perimenopausal females, provided these patients achieve a hormone-induced (GnRH analog such as leuprolide (Lupron)) or surgery-induced menopause. It is expected that the response to oncolytic therapies in these patient populations may be clinically comparable to that in naturally postmenopausal patients.

### **Investigational or Not Medically Necessary Uses**

- I. Elacestrant (Orserdu) has not been FDA-approved, or sufficiently studied for safety and efficacy for the conditions or settings listed below:
  - A. Elacestrant (Orserdu) used in combination with another oncolytic therapy
  - B. Breast cancer that is not HR+, HER2-, ESR1 mutated
  - C. Neoadjuvant or adjuvant therapy for early-stage non-metastatic breast cancer (i.e., not advanced or metastatic)



#### References

- 1. Orserdu [Prescribing Information]. Stemline Therapeutics, Inc.; January 2023.
- 2. National Comprehensive Cancer Network. Breast Cancer. NCCN. March 3, 2023. Accessed March 4, 2023. <a href="http://www.nccn.org/professionals/physician\_gls/pdf/breast.pdf">http://www.nccn.org/professionals/physician\_gls/pdf/breast.pdf</a>
- Bidard FC, Kaklamani VG, Neven P, et al. Elacestrant (oral selective estrogen receptor degrader) Versus Standard Endocrine Therapy for Estrogen Receptor-Positive, Human Epidermal Growth Factor Receptor 2-Negative Advanced Breast Cancer: Results From the Randomized Phase III EMERALD Trial. J Clin Oncol. 2022;40(28):3246-3256. doi:10.1200/JCO.22.00338
- 4. Breast Cancer Metastatic: Statistics. Cancer.net. February 2023. Accessed March 7, 2023. https://www.cancer.net/cancer-types/breast-cancer-metastatic/statistics
- 5. Brett, J.O., Spring, L.M., Bardia, A. *et al.* ESR1 mutation as an emerging clinical biomarker in metastatic hormone receptor-positive breast cancer. *Breast Cancer Res* 23, 85 (2021). https://doi.org/10.1186/s13058-021-01462-3
- 6. Ahn, S.G., Bae, S.J., Kim, Y. *et al.* Primary endocrine resistance of ER+ breast cancer with *ESR1* mutations interrogated by droplet digital PCR. *npj Breast Cancer* 8, 58 (2022). https://doi.org/10.1038/s41523-022-00424-y

#### **Related Policies:**

Currently there are no related policies.

Action and Summary of Changes	Date
Policy created	05/2023



# eluxadoline (Viberzi®)



# Policy Type: PA

# Pharmacy Coverage Policy: UMP179

## **Description**

Eluxadoline (Viberzi) is an orally administered mu-opioid receptor agonist that interacts with receptors in the stomach.

# **Length of Authorization**

Initial: Three monthsRenewal: 12 months

## **Quantity Limits**

Product Name	Dosage Form	Indication	Quantity Limit
eluxadoline	75 mg tablets	Irritable bowel syndrome	CO tablets/20 days
(Viberzi)	100 mg tablets	with diarrhea (IBS-D)	60 tablets/30 days

#### **Initial Evaluation**

- I. Eluxadoline (Viberzi) may be considered medically necessary when the following criteria are met:
  - A. A diagnosis of Irritable Bowel Syndrome with Diarrhea (IBS-D); AND
    - 1. The member is 18 year of age or older; AND
    - 2. Prescribed by, or in consultation with, a gastroenterologist; AND
    - 3. Treatment with at least <u>three therapies from three different groups</u> have been ineffective, not tolerated, or **ALL** are contraindicated (please note, if one or more groups is contraindicated, a trial of three agents from the remaining groups will be required):
      - a. Group 1: antidiarrheal (e.g. loperamide, bismuth subsalicylate, diphenoxylate/atropine, or paregoric)
      - b. Group 2: bile acid sequestrant (e.g. cholestyramine and colestipol)
      - c. Group 3: antispasmodic (e.g. dicyclomine and hyoscyamine)
      - d. Group 4: Tricyclic serotonergic agent: (e.g. amitriptyline, nortriptyline, imipramine, or desipramine)
- II. Eluxadoline (Viberzi) is considered <u>investigational</u> when used for all other conditions, including but not limited to:
  - A. Diabetic diarrhea
  - B. Diarrhea associated with fecal incontinence
  - C. Pediatric IBS-D
  - D. Mixed IBS or IBS with constipation



#### **Renewal Evaluation**

- Member has received a previous prior authorization approval for this agent through this health plan; AND
- II. Member is not continuing therapy based off being established on therapy through samples, manufacturer coupons, or otherwise. Initial policy criteria must be met for the member to qualify for renewal evaluation through this health plan; AND
- III. The medication is prescribed by, or in consultation with, a gastroenterologist; AND
- IV. The member has demonstrated a beneficial response to therapy [e.g., symptomatic improvement, improvement in pain associated with IBS-D, a decrease in score for the Bristol Stool Scale (BSS) for stool consistency]

# **Supporting Evidence**

- I. The efficacy and safety of eluxadoline (Viberzi) for IBS-D was evaluated in two randomized, double-blind, placebo-controlled trials. Treatment arms were 75 mg, 100 mg or placebo, all administered twice daily. Patients were 18-80 years of age, and all met ROME III criteria for IBS-D. Patients, on average, had a pain score of 3 (0-10) in abdominal pain due to IBS-D, an average daily stool consistency of 5.5 or greater, and at least five days with a BSS score of 5 or greater (1-7). The BSS for stool consistency is rated on a scale of 1-7, with 1 being hard to pass or lumpy stool, and 7 being entirely liquid stool. Efficacy was assessed via a responder composite endpoint of simultaneous improvement in the daily worse abdominal pain score by 30% or greater compared to baseline AND a reduction in BSS to less than 5 for at least half of the days within a 12-week timeframe.
  - Study 1: A 26-week study of 1281 patients, with an additional 26 weeks for safety evaluation. Eluxadoline (Viberzi) showed a 23-29% response rate compared to 17% for placebo. Composite response rates were statistically significant at 12 weeks for both strengths, and the 26-week endpoint was statistically significant for the 100 mg.
  - Study 2: A 26-week study of 1145 patients. This study also included a 4-week withdrawal period upon completion of the 26-week phase. During the withdrawal period, patients were permitted to take rescue loperamide therapy for uncontrolled diarrhea. Eluxadoline (Viberzi) showed a 29-33% response rate compared to 16-20% for placebo. Composite response rates were statistically significant for both strengths at week 12 and 26.
- II. Conventional treatment options for IBS-D include antidiarrheals, antibiotics, antispasmodics, antidepressants, and bile acid sequestrants; all of which, the American College of Gastroenterology gave moderate or weak recommendations because of poor quality of evidence and applicability to patient groups. However, due to insufficient comparative evidence for efficacy, conventional treatment options still provide a better value over eluxadoline (Viberzi). Notably, Of the antidepressants, tricyclic agents have been shown to slow intestinal transit; however, SSRI/SNRI agents have less published data and the data available is inconsistent in showing benefit in IBS.



## **Investigational or Not Medically Necessary Uses**

- I. Eluxadoline (Viberzi) has not been FDA-approved, or sufficiently studied for safety and efficacy for the conditions or settings listed below:
  - A. Diabetic diarrhea
  - B. Diarrhea associated with fecal incontinence
  - C. Pediatric IBS-D
  - D. Mixed IBS or IBS with constipation

#### References

- 1. Viberzi [Prescribing Information]. Madison, NJ: Allergan USA. April 2018.
- 2. U.S. National Library of Medicine. clinicaltrials.gov. https://clinicaltrials.gov/ct2/results?cond=eluxadoline&term=&cntry=&state=&city=&dist=. Accessed March 2020.
- 3. Lembo AJ, Lacy BE, Zuckerman MJ, et al. Eluxadoline for Irritable Bowel Syndrome with Diarrhea. N Engl J Med. 2016;374(3):242-53.
- 4. Weinberg DS, Smalley W, Heidelbaugh JJ, Sultan S; Amercian Gastroenterological Association. American Gastroenterological Association Institute Guideline on the pharmacological management of irritable bowel syndrome. Gastroenterology. 2014 Nov;147(5):1146-8. doi: 10.1053/j.gastro.2014.09.001. Epub 2014 Sep 16.
- 5. Shah ED, Basseri RJ, Chong K, Pimentel M, Abnormal breath testing in IBS: a meta-analysis. Dig Dis Sci. 2010 Sep;55(9):2441-9. Epub 2010 May 14.
- 6. Clinical Guidelines (Sortable List. American College of Gastroenterology. <a href="http://gi.org/clinical-guidelines/clinical-guidelines/clinical-guidelines-sortable-list/">http://gi.org/clinical-guidelines/clinical-guidelines/clinical-guidelines/clinical-guidelines/clinical-guidelines-sortable-list/</a>. Accessed March 2020.

Action and Summary of Changes	Date
Prior authorization criteria transitioned to policy format. Update to three conventional therapies required	04/2020
prior to coverage. Update to require specialist prescriber.	
Policy Created	02/2019



# emtricitabine/tenofovir alafenamide (Descovy®) UMP POLICY



# Policy Type: PA/SP

# Pharmacy Coverage Policy: UMP188

## Description

Emtricitabine/tenofovir alafenamide (Descovy®) is a two-drug combination of emtricitabine (FTC) 200 mg and tenofovir alafenamide (TAF) 25 mg. Emtricitabine 5' triphosphate inhibits the activity of the HIV-1 reverse transcriptase and tenofovir diphosphate inhibits HIV-1 replication through incorporation into viral DNA.

# **Length of Authorization**

Initial: 12 monthsRenewal: 12 months

## **Quantity Limits**

Product Name	Indication	Dosage Form	Quantity Limit
emtricitabine/tenofovir alafenamide (Descovy)	Pre-Exposure Prophylaxis (PrEP)*	200-25 mg tablets	30 tablets/30 days
	Treatment of HIV-1	200-25 Hig tablets	
	Treatment of HIV-1	120-15 mg tablets	

<sup>\*</sup> Based on guidance from the United States Preventive Services Taskforce (USPSTF) agents for the treatment of PEP or PrEP are covered with no deductible or coinsurance. If prescribed for PEP or PrEP, please submit with one of the following diagnosis codes: Z20.6, Z20.2, Z77.21, Z29.81

# **Initial Evaluation**

- I. **Emtricitabine/tenofovir alafenamide (Descovy)** may be considered medically necessary when the following criteria are met:
  - A. A diagnosis of **Human Immunodeficiency Virus (HIV-1)** and the following are met:
    - Medication is prescribed by, or in consultation with, an infectious disease or HIV specialist; AND
    - 2. Member's bodyweight is 14-16kg; OR
      - Member's bodyweight is 17kg (37.5lbs) or greater; AND
      - ii. Documentation that the member is not a candidate for a generic tenofovir disoproxil fumarate-based regimen due to contraindication or intolerance defined by any one of the following:
        - a. Requires renal hemodialysis; OR
        - b. Stabilized creatinine clearance (CrCl) less than 59 ml/min within the prior 3 months; **OR**
        - Stabilized creatinine clearance (CrCl) between 60-89 mL/min; AND
          - i. Member has hypertension; AND
          - ii. Member has one of the following:
            - 1. Diabetes
            - 2. Hepatitis C
            - 3. Vascular kidney disease (e.g., renal artery stenosis)

moɗa

- 4. Structural abnormalities (e.g., polycystic kidney, dysplastic kidney, renal mass)
- Member is African American with a family history of kidney disease; OR
- d. Member is high risk for bone complications as determined by a history of one of the following:
  - i. Vertebral compression factor
  - ii. Arm or hip fracture with minimal trauma
  - iii. Member has chronic kidney disease with proteinuria, low phosphate, or is grade 3 or worse
  - iv. T score, less than, or equal to, -2.0 (DXA) at the femoral neck or spine
  - v. Chronic, high dose glucocorticoid-therapy defined as more than 5 mg/day of prednisone, or equivalent, daily; **AND** 
    - Member has ongoing use of glucocorticoid therapy; AND
    - 2. Documentation of the member's current glucocorticoid regimen; **AND**
    - 3. The expected duration of glucocorticoid therapy is greater than 2 months
- II. Emtricitabine/tenofovir alafenamide (Descovy) is considered not medically necessary when criteria above are not met and/or when used for:
  - A. Prevention of HIV in adults and adolescents not at risk of HIV-1 infection from sexual acquisition
- III. Emtricitabine/tenofovir alafenamide (Descovy) is considered investigational when used for all other conditions, including but not limited to:
  - A. Use for prevention of other sexually transmitted diseases (STI's)

## **Renewal Evaluation**

- I. Member has received a previous prior authorization approval for this agent through this health plan or has been established on therapy from a previous health plan; **AND**
- II. Member is not continuing therapy based off being established on therapy through samples, manufacturer coupons, or otherwise. If they have, initial policy criteria must be met for the member to qualify for renewal evaluation through this health plan; AND
- III. A diagnosis of one of the following:
  - A. Human Immunodeficiency Virus (HIV-1) AND
    - 1. Member's condition has not worsened while on therapy as evidenced by one of the following:
      - i. A viral load less than 200 copies/mL; **OR**
      - ii. An increasing CD4 cell count



## **Supporting Evidence**

#### HIV-1

- I. Due to the ongoing and complex nature of treating those that are HIV-1 positive, it is important this medication is only prescribed by those that are trained in infectious diseases or specializes in HIV treatment.
- II. Safety and efficacy of emtricitabine/tenofovir alafenamide (Descovy) has been established in seven clinical trials in patients with a diagnosis of HIV-1.
  - From those seven clinical trials two were randomized, double-blind, active-controlled,
     Phase 3 studies in HIV-1 infected treatment naïve adults (Study 104 and Study 111) where
     patients received E/C/F/TAF or E/C/F/TDF or placebo.
    - The primary endpoint was percentage of participants with HIV-1 RNA < 50 Copies/mL.</li>
       E/C/F/TAF was non-inferior to E/C/F/TDF for the combined primary outcome (800 patients [92%] vs 784 patients [90%], adjusted difference 2.0%, 95% CI −0.7% to 4.7%).
    - Secondary endpoint of mean increases from baseline in CD4 cell counts was higher for the E/C/F/TAF through week 48 (E/C/F/TAF 230 (SD 177.3) cells/mL; E/C/F/TDF 211 (170.7) cells/mL) with a difference in LSM 19 cells/mL, 95% CI: 3-36 cells/mL; p=0.024.
  - Study 109 was a randomized, open-label, active-controlled, noninferiority study in HIV-1 infected virologically suppressed adults who received FTC+TAF with elvitegravir, cobicistat, emtricitabine, and TAF E/C/F/TAF (TAF group) or emtricitabine, TDF, atazanavir, and cobicistat (COBI) or ritonavir or FTC+TDF with elvitegravir +COBI (TDF group).
    - The primary endpoint was percentage of participants with HIV-1 RNA < 50 copies/mL. Of patients previously on elvitegravir, cobicistat, emtricitabine, and TDF before randomization, 98% of those who switched to TAF maintained virological control, compared to the 97% who continued their regimen (percentage difference 1.0%; 95% CI −1.9 to 3.9).</p>
    - Secondary endpoint: Mean Bone Mineral Density (BMD) at the hip and spine increased in the TAF group while remaining stable or decreasing in the TDF group (p<0.0001). Hip and spine BMD improved in patients assigned to the TAF group compared with the TDF group, irrespective of previous treatment.
    - T-score BMD for both hip and spine increased in patients assigned to the TAF group, while remaining stable in those who continued their initial TDF based regimen. A greater number of patients in the TAF group than in the TDF group recovered from osteopenia or osteoporosis at either the hip or the spine during the 48 weeks (p<0.0001).
    - Additional secondary endpoint was change from baseline in serum creatinine in those assigned to the TDF group compared with the TAF group (2.9  $\mu$ mol/L [SD 9.29] vs -0.4  $\mu$ mol/L [10.14] in the TAF group; difference in least squares mean for TAF group vs TDF group was -3.33  $\mu$ mol/L [95% CI -4.57 to -2.10  $\mu$ mol/L] (p<0.0001).
  - Study 112 was an open-label trial that looked at HIV-1 infected virologically suppressed adults with renal impairment (estimated creatinine clearance between 30 and 69 mL/min. The study included 242 adults on 150 mg elvitegravir, 150 mg cobicistat, 200 mg FTC, and 10 mg TAF (E/C/F/TAF).



- The primary outcomes were change from baseline in the estimated glomerular filtration rate (eGFR). Through the 48 weeks there was no clinically appreciable change from baseline in estimated creatinine clearance observed, with direction and magnitude varying by filtration marker and equation. Results were similar for patients whether baseline eGFR was <50 or ≥50 mL/min or whether they switched from a TDFbased regimen.
- The prevalence of significant proteinuria (UPCR > 200 mg/g) and albuminuria (UACR ≥ 30 mg/g) decreased from 42% to 11% and from 49% to 21%, respectively.
- BMD significantly increased after switch to E/C/F/TAF for patients on a TDF-containing regimen pre-switch and remained stable after switch to E/C/F/TAF for patients on non-TDF-containing regimen pre-switch. Mean percent changes from baseline to week 48 in hip and spine BMDs significantly increased (+1.47% and +2.29%, respectively), and more patients had significant (≥3%) gains in hip or spine BMD than those who had significant loss.
- III. Emtricitabine/tenofovir alafenamide (Descovy) is not recommended in patients with estimated creatinine clearance below 15 to below 30 mL/min, or in individuals with estimated creatinine clearance below 15 mL/min who are not receiving chronic hemodialysis.
- IV. Stage two CKD is defined by a GFR between 60-89 mL/min for three months or longer along with kidney damage.
- V. Emtricitabine/tenofovir alafenamide (Descovy) is not approved in the treatment of chronic HBV infection as the safety and efficacy has not yet been established in patients who are coinfected with HIV-1 and HBV. As severe acute exacerbations of hepatitis B (e.g., liver decompensation and liver failure) have been reported in patients who are coinfected with HIV-1 and HBV who have discontinued products containing FTC and/or TDF and may occur when emtricitabine/tenofovir alafenamide (Descovy) is discontinued. Due to this, patients who are coinfected with HIV-1 and HBV who have discontinued emtricitabine/tenofovir alafenamide (Descovy) should be closely monitored with both clinical and laboratory follow-up.
- VI. No dosage adjustment of emtricitabine/tenofovir alafenamide (Descovy) is recommended in patients with mild (Child-Pugh Class A) or moderate (Child-Pugh Class B) hepatic impairment as emtricitabine/tenofovir alafenamide (Descovy) has not been studied in patients with severe hepatic impairment (Child-Pugh Class C).
- VII. Estimated creatinine clearance, urine glucose, and urine protein should be assessed before initiating emtricitabine/tenofovir alafenamide (Descovy) therapy and should be monitored during therapy in all patients. Serum phosphorus should be monitored in patients with chronic kidney disease as these patients are at higher risk of developing Fanconi syndrome on tenofovir prodrugs. Emtricitabine/tenofovir alafenamide (Descovy) should be discontinued in patients who develop clinically significant decreases in renal function or evidence of Fanconi syndrome.
- VIII. No safety or efficacy data is available in patients with renal impairment who received emtricitabine/tenofovir disoproxil fumarate (Truvada) using these dosing guidelines, so the potential benefit of emtricitabine/tenofovir disoproxil fumarate (Truvada) therapy should be assessed against the potential risk of renal toxicity. Emtricitabine/tenofovir disoproxil fumarate (Truvada) is not recommended in patients with estimated creatinine clearance below 30 mL/min or patients requiring hemodialysis.



- IX. In clinical trials in HIV-1 infected treatment-naïve adults a significant decline in BMD was observed in 15% of subjects treated with FTC+TAF with EVG+COBI. However, as the long-term clinical significance of these changes has not been established, assessment of BMD should be considered for adults and pediatric patients treated with emtricitabine/tenofovir alafenamide (Descovy) who have a history of pathologic bone fracture or other risk factors for osteoporosis or bone loss. Calcium and vitamin D supplementation may be beneficial for all patients and should be considered. Cases of osteomalacia associated with proximal renal tubulopathy, manifested as bone pain or pain in extremities and which may contribute to fractures, have been reported in association with the use of TDF-containing products. Hypophosphatemia and osteomalacia secondary to PRT have occurred in patients who are at risk of renal dysfunction who present with persistent or worsening bone or muscle symptoms while receiving products containing TDF. However, as this was not studied in clinical studies of emtricitabine/tenofovir alafenamide (Descovy), the risk of osteomalacia with emtricitabine/tenofovir alafenamide (Descovy) is not known.
- X. The efficacy and safety of emtricitabine/tenofovir alafenamide (Descovy), used in combination with other antiretroviral agents for the treatment of HIV-1 infection, was established in pediatric patients 12 years of age and older who had a body weight greater than, or equal to, 35 kg. Use of emtricitabine/tenofovir alafenamide (Descovy) in this age group is supported by adequate and well controlled studies of FTC+TAF with EVG+COBI in adults and by a 24-week open label trial of 23 antiretroviral treatment-naïve HIV-1 infected pediatric subjects, aged 12-18 years old, weighing at least 35 kg, and who were treated with FTC+TAF with EVG+COBI. The safety and efficacy of FTC+TAF with EVG+COBI was similar to that of antiretroviral treatment-naïve HIV-1 infected adults on this same regimen.
- XI. Use of emtricitabine/tenofovir alafenamide (Descovy) in pediatric patients aged two to less than six years of age and weighing at least 14 to less than 25kg is supported by an open-label trial of FTC+TAF with bictegravir (N=22; cohort 3) in virologically suppressed pediatric patients and studies of FTC+TAF with EVG+COBI in adults. The safety and efficacy of FTC+TAF in these pediatric patients were similar to that observed in adults who received FTC+TAF with bictegravir. Emtricitabine/tenofovir disoproxil fumarate (Truvada) has been studied in pediatric patients weighing ≥17kg only. Patients weighing 14kg to less than 17kg are not candidates for emtricitabine/tenofovir disoproxil fumarate (Truvada) as efficacy and safety of emtricitabine/tenofovir disoproxil fumarate (Truvada) has not been established in this population.
- XII. In clinical trials, 80 of the 97 subjects enrolled were 65 years and over and received FTC+TAF and EVG+COBI, with no differences in safety or efficacy being observed between elderly subjects and those between 12 and 65 years of age.

#### **PrEP**

XIII. The efficacy and safety of emtricitabine/tenofovir alafenamide (Descovy) to reduce the risk of acquiring HIV-1 infection were studied in a randomized, double-blind, active-controlled multinational trial (DISCOVER) in HIV-seronegative men (N=5,262) or transgender women (N=73) who have sex with men and are at risk for HIV-1 infection. Subjects were included in the trial if they met criteria for high-risk behavior defined as one of the following: two or more unique condomless anal sex partners in the past 12 weeks or a diagnosis of rectal gonorrhea/chlamydia or syphilis in the past 24 weeks. Clinical trial compared the incidence of

- documented HIV-1 infection per 100 person-years in participants randomized to once daily emtricitabine/tenofovir alafenamide (Descovy) and emtricitabine/tenofovir disoproxil fumarate (Truvada) and found that study drug was non-inferior to comparator at reducing the risk of acquiring HIV-infection with rate ratio of 0.468 [95% CI, 0.19, 1.15].
- XIV. The FDA HIV-1 PrEP indication for emtricitabine/tenofovir alafenamide (Descovy) does not include individuals at risk of HIV-1 from receptive vaginal sex; however, there are preliminary pharmacokinetic data in healthy, non-pregnant, HIV negative, premenopausal (aged 18-50) cisgender women evaluated in a Phase 1 clinical trial (NCT02904369). Results demonstrate that participants had higher tenofovir-diphosphate (TVF-DP) levels in peripheral blood mononuclear cells (PBMCs) with tenofovir alafenamide (TAF) than with tenofovir disoproxil fumarate (TDF), suggesting emtricitabine/tenofovir alafenamide (Descovy) should be just as effective in preventing HIV-infections in this population. No new safety concerns were reported with the TAF formulation. Thus, emtricitabine/tenofovir alafenamide (Descovy) is expected to produce similar results as emtricitabine/tenofovir disoproxil fumarate (Truvada) in this population. Use of emtricitabine/tenofovir disoproxil fumarate (Truvada) in cis-gender women is supported by a randomized, double-blind, placebo-controlled Partners PrEP study.
- XV. Per Center for Disease Control (CDC) guidelines, while on PrEP, a person is advised to also get periodic HIV and STD testing. CDC recommends documenting a negative HIV test result within the week before initiating (or reinitiating) PrEP medications, ideally with an antigen/antibody test conducted by a laboratory. For patient safety, HIV testing should be repeated at least every three months after oral PrEP initiation. If the person acquires HIV while taking PrEP, they must immediately be provided a full antiretroviral therapy (ART) regimen to prevent drug resistance.
- XVI. The safety and efficacy of emtricitabine/tenofovir alafenamide (Descovy) for prevention of HIV-1 infection has not been evaluated in patients weighing <35kg (77lbs). At this time, emtricitabine/tenofovir alafenamide (Descovy) is only indicated in at-risk adults and adolescents weighing at least 35kg for PrEP.
- XVII. Emtricitabine/tenofovir disoproxil fumarate (Truvada) is FDA approved for PrEP in healthy adults and adolescents at risk for acquiring HIV-1 infection and continues to be the most commonly prescribed oral medication for those meeting criteria for PrEP use. There are no clinically meaningful efficacy or safety differences between emtricitabine/tenofovir disoproxil fumarate (Truvada) and emtricitabine/tenofovir alafenamide (Descovy). At this time, generic emtricitabine/tenofovir disoproxil fumarate (Truvada) remains the most cost-effective agent. Contraindications to the use of emtricitabine/tenofovir disoproxil fumarate (Truvada) for HIV-1 PrEP include individuals with estimated creatinine clearance below 60mL/min or those requiring hemodialysis. Relative contraindications additionally include those previously treated with emtricitabine/tenofovir disoproxil fumarate (Truvada) and experiencing adverse reactions related to the drug such that adverse reactions impacted adherence and/or quality of life and led to drug discontinuation.
- XVIII. Clinically significant bone mineral density (BMD) changes have not been observed in clinical trials studying emtricitabine/tenofovir disoproxil fumarate for HIV-1 PrEP. A 3%-4% decline in BMD was seen in HIV-infected persons treated with combination antiretroviral therapy; however, it is unclear whether a similar decline would be seen in HIV-uninfected persons taking fewer antiretroviral medications for PrEP. At this time, clinical guidelines do not recommend DEXA scans or other assessments of bone health before initiation of PrEP or for monitoring of

persons while taking PrEP. Therefore, decreased bone mineral density is not considered a contraindication to treatment with emtricitabine/tenofovir disoproxil fumarate at this time.

# **Investigational or Not Medically Necessary Uses**

- I. Emtricitabine/tenofovir alafenamide (Descovy) has not been FDA-approved, or sufficiently studied for safety and efficacy for the conditions or settings listed below:
  - A. Prevention of HIV in adults and adolescents not at risk of HIV-1 infection from sexual acquisition
  - B. Use as a preventive measure against other STI's

#### References

- 1. Descovy. Package insert. Gilead Sciences, Inc; 2022.
- 2. Center for Disease Control (CDC). HIV Pre-exposure Prophylaxis (PrEP) Care System. CDC.gov. Updated July 1, 2022. Accessed July 20, 2022.
- 3. Sax PE, Wohl D, Yin MT, et al. Tenofovir alafenamide versus tenofovir disoproxil fumarate, formulated with elvitegravir, cobicistat, and emtricitabine, for initial treatment of HIV-1 infection: two randomized, double-blind, phase 3, non-inferiority trials [published correction appears in Lancet. 2016 Apr 30;387(10030):1816]. Lancet. 2015;385(9987):2606-2615. doi:10.1016/S0140-6736(15)60616-X
- 4. Mills A, et al. Switching from tenofovir disoproxil fumarate to tenofovir alafenamide in antiretroviral regimens for virologically suppressed adults with HIV-1 infection: a randomized, active-controlled, multicenter, open-label, phase 3, non-inferiority study. *Lancet Infect Dis.* 2016;16(1):43-52. doi:10.1016/S1473-3099(15)00348-5.
- 5. Pozniak A, et al. Switching to Tenofovir Alafenamide, Coformulated With Elvitegravir, Cobicistat, and Emtricitabine, in HIV-Infected Patients With Renal Impairment: 48-Week Results From a Single-Arm, Multicenter, Open-Label Phase 3 Study. J Acquir Immune Defic Syndr. 2016;71(5):530-537. doi:10.1097/QAI.0000000000000008
- 6. Eron JJ Jr, et al. Safety of elvitegravir, cobicistat, emtricitabine, and tenofovir alafenamide in HIV-1-infected adults with end-stage renal disease on chronic haemodialysis: an open-label, single-arm, multicentre, phase 3b trial [published online ahead of print, 2018 Dec 13]. Lancet HIV. 2018;S2352-3018(18)30296-0. doi:10.1016/S2352-3018(18)30296-0
- 7. Gaur AH, et al. Safety, efficacy, and pharmacokinetics of a single-tablet regimen containing elvitegravir, cobicistat, emtricitabine, and tenofovir alafenamide in treatment-naive, HIV-infected adolescents: a single-arm, open-label trial. Lancet HIV. 2016;3(12):e561-e568. doi:10.1016/S2352-3018(16)30121-7
- 8. Natukunda E, et al. Safety, efficacy, and pharmacokinetics of single-tablet elvitegravir, cobicistat, emtricitabine, and tenofovir alafenamide in virologically suppressed, HIV-infected children: a single-arm, open-label trial. Lancet Child Adolesc Health. 2017;1(1):27-34. doi:10.1016/S2352-4642(17)30009-3
- 9. Mayer KH, et al. Emtricitabine and tenofovir alafenamide vs emtricitabine and tenofovir disoproxil fumarate for HIV pre-exposure prophylaxis (DISCOVER): primary results from a randomised, double-blind, multicentre, active-controlled, phase 3, non-inferiority trial. Lancet. 2020;396(10246):239-254. doi:10.1016/S0140-6736(20)31065-5

Action and Summary of Changes	Date
Updated formatting. Removed PrEP from policy as this indication no longer requires PA per USPSTF	
regulatory requirements. Updated E/I indications and supporting evidence to remove language directing to	01/2025
generic Truvada in the PrEP setting.	
Removed specialist requirement in the setting of PrEP.	06/2023
Updated initial duration to 12 months from 3 months.	12/2022
Updated renewal criteria to allow a path to coverage for those established through a previous health plan.	
Updated PrEP renewal criteria to require use of generic Truvada. Updated supporting evidence section.	08/2022
Included new Descovy strength (120-15mg tablets); updated HIV-1 initial criteria to expand use in pediatric	
patients weighing between 14 and 16kg; updated HIV-1 indication weight criterion from 25kg to 17kg to	05/2022
align with Truvada's label, added/defined additional contraindications to generic Truvada in the setting of	

PrEP, removed criteria requiring use in adults at risk from receptive vaginal sex from PrEP, defined HIV-1	
testing requirement frequency in the renewal section for PrEP, updated supporting evidence sections.	
Policy created	12/2020



# encorafenib (Braftovi®), binimetinib (Mektovi®) UMP POLICY



# Policy Type: PA/SP

# Pharmacy Coverage Policy: UMP091

# Description

Encorafenib (Braftovi) is a kinase inhibitor of in-vitro growth of tumor cell lines expressing BRAF V600 E, D, and K mutations. Binimetinib (Mektovi) is a reversible kinase inhibitor of mitogen-activated extracellular signal regulated kinase 1 (MEK1) and MEK2 activity. These agents are FDA-approved for combination use.

# **Length of Authorization**

Initial: Six monthsRenewal: 12 months

## **Quantity limits**

<b>Product Name</b>	Indication	Dosage Form	Quantity Limit
	Malignant melanoma, unresectable or metastatic, with BRAF V600E or V600K mutation, combination therapy;  Metastatic colorectal cancer, with	50 mg capsule	180 capsules/30 days
encorafenib (Braftovi)	BRAF V600E mutation, combination therapy	75 mg capsule	180 capsules/30 days
	Metastatic non-small cell lung cancer, with BRAF V600E mutation, combination therapy	75 mg capsule	100 capsules/30 days
binimetinib	Malignant melanoma, unresectable or metastatic, with BRAF V600E or V600K mutation, combination therapy	15 mg tablet	180 tablets/30 days
(Mektovi)	Metastatic non-small cell lung cancer, with BRAF V600E mutation, combination therapy	_	

#### **Initial Evaluation**

- I. **Encorafenib (Braftovi) and binimetinib (Mektovi)** may be considered medically necessary when the following criteria below are met:
  - A. Member is 18 years of age or older; AND
  - B. Encorafenib (Braftovi) and binimetinib (Mektovi) will <u>not</u> be used in combination with any other oncolytic agent unless specified below (e.g. encorafenib (Braftovi) and cetuximab (Erbitux) for the treatment of colorectal cancer); **AND**
  - C. The member has <u>not</u> progressed on prior BRAF-inhibitor therapy (e.g., dabrafeinib, vemurafenib); **AND**



- D. A diagnosis of one of the following:
  - 1. Advanced (stage III) or metastatic (stage IV) cutaneous melanoma; AND
    - Medication is prescribed by, or in consultation with, an oncologist or dermatologist; AND
    - ii. Encorafenib (Braftovi) and binimetinib (Mektovi) will be used in combination; AND
    - iii. Confirmation of BRAF V600E or V600K: OR
  - 2. Metastatic (stage IV) colorectal cancer (CRC); AND
    - Medication is prescribed by, or in consultation with, an oncologist or gastroenterologist; AND
    - ii. The request is for encorafenib (Braftovi) in combination with cetuximab (Erbitux); **AND**
    - iii. Confirmation of BRAF V600E mutation; AND
    - iv. The member has previously tried and failed at least <u>one</u> systemic therapy (e.g. FOLFIRI, irinotecan, oxaliplatin)
- II. Encorafenib (Braftovi) is considered <u>not medically necessary</u> when criteria above are not met and/or when used for:
  - A. Colorectal cancer in combination with binimetinib (Mektovi) and cetuximab (Erbitux)
- III. Encorafenib (Braftovi) and binimetinib (Mektovi) are considered <u>investigational</u> when used for all other conditions, including but not limited to:
  - A. KRAS-mutated cancer
  - B. Adolescents with BRAF-mutant melanoma
  - C. Thyroid cancer
  - D. Lung cancer (e.g., non-small cell lung cancer, non-squamous carcinoma of the lung)
  - E. CNS cancers (e.g., glioma, neurofibromas)
  - F. Gastrointestinal cancer (e.g., GIST)
  - G. Pancreatic cancer
  - H. Colorectal cancer in combination with panitumumab (Vectibix)

### **Renewal Evaluation**

- I. Member has received a previous prior authorization approval for this agent through this health plan or has been established on therapy from a previous health plan; **AND**
- II. Member is not continuing therapy based off being established on therapy through samples, manufacturer coupons, or otherwise; **AND**
- III. Member has exhibited response to treatment defined by stabilization of disease or decrease in tumor size or tumor spread; **AND** 
  - A. For treatment of melanoma: encorafenib (Braftovi) and binimetinib (Mektovi) will be used in combination; **OR**
  - B. For treatment of colorectal cancer: encorafenib (Braftovi) and cetuximab (Erbitux) will be used in combination

#### **Supporting Evidence**

- I. Encorafenib (Braftovi) and binimetinib (Mektovi) are kinase inhibitors FDA approved for use in combination for the treatment of participants with unresectable or metastatic melanoma with a BRAF V600E or V600K mutation. Encorafenib (Braftovi) in combination with cetuximab (Erbitux) is FDA approved for use in metastatic colorectal cancer (mCRC) with BRAF V600E mutation. Given the complexity of management of metastatic melanoma, and mCRC, treatment must be initiated by, in or consultation with, an oncologist, dermatologist, or gastroenterologist.
- II. Advanced or Metastatic Melanoma
  - BRAF/MEK inhibitors have been studied in advanced and metastatic melanoma.
     Surgical resection remains the mainstay of therapy prior to stage III and have favorable outcomes for most patients. Participants at stage II have a high risk of progressing to advanced disease and have a high risk of recurrence; however, there is currently no evidence to support safety and efficacy in this population for any BRAF/MEK therapy combination.
  - There is limited evidence regarding the safety and efficacy of BRAF/MEK inhibitor therapy in those that have progressed on a previous or alternative BRAF/MEK therapy combination. Results from a phase I/II study showed that those that had previous BRAF therapy, further treatment with dabrafenib (Tafinlar)/trametinib (Mekinist), had poor response rates, progression free survival (PFS), and overall survival (OS) compared to those that had not been previously treated with these specific mechanisms of action. Most notably, a subset analysis showed that participants who had rapidly progressed on BRAF therapy (less than six months to progression) derived no clinical benefit from second line/subsequent treatment.
  - BRAF V600E and V600K mutations are the most common mutation of BRAF driver mutations; however, several other BRAF mutations exist. NCCN supports the use of BRAF/MEK inhibitors for any V600 mutation; however, there is currently no evidence for safety or efficacy to support the use of encorafenib (Braftovi) and binimetinib (Mektovi) in settings outside of V600E or V600K.
  - Encorafenib (Braftovi), in combination with binimetinib (Mektovi), was evaluated in a randomized, active-controlled, open-label multicenter trial (n=577). Participants had a BRAF V600E or K mutation-positive, unresectable or metastatic melanoma, and were permitted to have prior immunotherapy for advanced or metastatic disease. Prior use of BRAF therapy was not allowed.
    - Participants were randomized to receive encorafenib (Braftovi) in combination with binimetinib (Mektovi), encorafenib (Braftovi) monotherapy, or vemurafenib (Zelboraf) monotherapy. The primary outcome was PFS. Secondary outcomes included OS, objective response rate (ORR), and duration of response (DoR).
    - ii. The combination of Braftovi and Mektovi showed a statistically significant improvement in PFS compared to vemurafenib (Zelboraf) (14.9 months vs 7.3 months, p<0.0001). There were statistically significant improvements in ORR and DoR. OS data was published in 2018, with OS duration of 33.6 months for combination therapy compared to 16.9 months with vemurafenib monotherapy (p<0.0001).
    - iii. The safety and efficacy of combination therapy with Braftovi and Mektovi was evaluated, compared to encorafenib (Braftovi) alone, and results were



more favorable for combination therapy. The current FDA-approval is for dual therapy.

#### III. Metastatic Colorectal Cancer

- Encorafenib (Braftovi), in combination with cetuximab (Erbitux), was studied in one ongoing, randomized, active-controlled, open-label, multicenter, Phase 3 trial with 645 participants with BRAF V600E mutation-positive metastatic CRC. The primary efficacy endpoint was OS. The median OS was 9 months for encorafenib (Braftovi)/binimetinib/(Mektovi)/cetuximab (Erbitux) and 8.4 months for encorafenib (Braftovi)/cetuximab (Erbitux) compared to 5.4 months for irinotecan (Camptosar)/cetuximab (Erbitux) with a HR of 0.52 (95% CI 0.39, 0.70) and 0.60 (95% CI 0.45, 0.79), respectively. The median PFS was 4.3 months for encorafenib (Braftovi)/binimetinib/(Mektovi)/cetuximab (Erbitux) and 4.2 months for encorafenib (Braftovi)/cetuximab (Erbitux) compared to 1.5 months for irinotecan (Camptosar)/cetuximab (Erbitux) with a HR of 0.38 (95% CI 0.29, 0.49) and 0.40 (95% CI 0.31, 0.52), respectively. The estimated six-month survival was 71% in the triple therapy group and 65% in the dual therapy group with a HR of 0.79 (95% CI 0.59, 1.06).
- NCCN guidelines note that triple therapy with encorafenib (Braftovi)/binimetinib (Mektovi)/cetuximab (Erbitux) has evidence for use in metastatic colorectal cancer; however, when listing recommended therapy options, they only note encorafenib (Braftovi) in combination with cetuximab (Erbitux) or panitumumab (Vectibix). The recommendation for encorafenib (Braftovi) in combination with cetuximab (Erbitux) or panitumumab (Vectibix) is Category 2A. Although both cetuximab (Erbitux) and panitumumab (Vectibix) are listed as combination options within NCCN, clinical data available is limited to encorafenib (Braftovi) in combination with cetuximab (Erbitux).

# **Investigational or Not Medically Necessary Uses**

- I. Encorafenib (Braftovi) and binimetinib (Mektovi) have not been sufficiently studied for safety and/or efficacy in the following settings:
  - A. KRAS-mutation cancer
  - B. Adolescents with BRAF-mutant melanoma
  - C. Thyroid cancer
  - D. Lung cancer (e.g., non-small cell lung cancer, non-squamous carcinoma of the lung)
    - i. Encorafenib (Braftovi) and binimetinib (Mektovi) are FDA approved for use in metastatic non-small cell lung cancer (NSCLC) with BRAF V600E mutation. Encorafenib (Braftovi) and binimetinib (Mektovi) combination therapy was evaluated in a Phase II, open label, multicenter, single arm study. The study included 98 participants, 18 years and older with histologically confirmed stage IV or recurrent NSCLC with BRAF V600E mutation. The cohorts were divided into two groups, those that were treatment naïve and those that had one prior line of platinum-based chemotherapy (those with prior PD-1 inhibitors were included). Baseline median age was 70 years old, 88% of the participants were white, 53% women, and 30% never smoked. The ORR was 75% (95% CI, 62 to 85) in the treatment naïve group and 46% (95% CI, 30 to 63) in those previously treated. Median DOR was not estimable (NE) (95% CI, 23.1 to NE) in treatment naïve and 16.7 months (95% CI, 7.4 to NE) in the previously treated group. Disease control

- rate (DCR) after 24 weeks was 64% in treatment naive and 41% in previously treated participants. Median PFS was NE (95% CI, 15.7 to NE) in treatment naive and 9.3 months (95% CI, 6.2 to NE) in previously treated participants.
- ii. NCCN guidelines recommend encorafenib (Braftovi) and binimetinib (Mektovi) or dabrafenib (Tafinlar) and trametinib (Mekinist) combination therapy as first line treatment for NSCLC with BRAF V600E mutation (category 2A, both preferred). After disease progression, systemic therapy, such as immune checkpoint inhibitors or chemotherapy is recommended. There is no data to support safety and efficacy of sequential BRAF/MEK inhibitor therapy in those that have previously progressed on prior BRAF/MEK inhibitors.
- iii. Despite NCCN guideline recommendations, approval of encorafenib (Braftovi) and binimetinib (Mektovi) was based on low quality data (open label, single arm study with a small population). Additionally, there's uncertainty in the clinical meaningfulness of DOR, DCR, and PFS as they are surrogate endpoints which has not been correlated with clinically meaningful outcomes such as morbidity, mortality, HRQoL, functionality, or symptom improvement
- E. CNS cancers (e.g., glioma, neurofibromas)
- F. Gastrointestinal cancer (e.g., GIST)
- G. Pancreatic cancer
- H. Colorectal cancer in combination with panitumumab (Vectibix)
  - i. There have been no large, well-designed studies of encorafenib (Braftovi) or binimetinib (Mektovi) in combination with panitumumab (Vectibix).
- Encorafenib (Braftovi) in combination with binimetinib (Mektovi) and cetuximab (Erbitux) for colorectal cancer
  - i. Encorafenib (Braftovi), in combination with binimetinib (Mektovi), and cetuximab (Erbitux) was studied in one ongoing, randomized, active-controlled, open-label, multicenter, Phase 3 trial with 645 participants with BRAF V600E mutationpositive metastatic colorectal cancer. The efficacy of triple therapy was not significantly superior to dual therapy.

#### References

- Dummer R., Ascierto PA., Gogas HJ., et al. Overall survival in patients with BRAF-mutant melanoma receiving encorafenib plus binimetinib versus vemurafenib or encorafenib (COLUMBUS): a multicenter, open-label, randomized, phase 3 trial. *Lancet Oncol.* 2018. 19(10): 1315-1327.
- 2. Dummer R, Ascierto PA, Gogas HJ, et al. Encorafenib plus binimetinib versus vemurafenib or encorafenib in patients with BRAF-mutant melanoma (COLUMBUS): a multicentre, open-label, randomised phase 3 trial. *Lancet Oncol*. 2018;19(5):603-615.
- 3. Braftovi (encorafenib) [prescribing information]. Boulder, CO: Array BioPharma Inc; October 2023.
- 4. Mektovi (binimetinib) [prescribing information]. Boulder, CO: Array BioPharma Inc; October 2023.
- 5. NCCN Clinical Practice Guidelines in Oncology, Cutaneous Melanoma. V 3.2019. National comprehensive Cancer Network. October 22, 2019. Available at: <a href="https://www.nccn.org/professionals/physician\_gls/default.aspx#melanoma">https://www.nccn.org/professionals/physician\_gls/default.aspx#melanoma</a>.
- 6. NCCN Clinical Practice Guidelines in Oncology, Colon Cancer. V 2.2022. National comprehensive Cancer Network. October 27, 2022. Available at: https://www.nccn.org/professionals/physician\_gls/pdf/colon.pdf.
- 7. García-Foncillas J, Sunakawa Y, Aderka D, et al. Distinguishing Features of Cetuximab and Panitumumab in Colorectal Cancer and Other Solid Tumors. Front Oncol. 2019;9:849. Published 2019 Sep 20. doi:10.3389/fonc.2019.00849.
- 8. Riely GJ, Smit EF, Ahn MJ, et al. Phase II, Open-Label Study of Encorafenib Plus Binimetinib in Patients With BRAFV600-Mutant Metastatic Non-Small-Cell Lung Cancer [published correction appears in J Clin Oncol. 2024 Jan 10;42(2):245]. J Clin Oncol. 2023;41(21):3700-3711.
- 9. The NCCN Non-Small Lung Cancer Clinical Practice Guidelines in Oncology (Versions 3.2024 March 12, 2024). 2024 National Comprehensive Cancer Network. Available at: http://www.nccn.org. Accessed on March 26, 2024.



#### **Related Policies**

Policies listed below may be related to the current policy. Related policies are identified based on similar indications, similar mechanisms of action, and/or if a drug in this policy is also referenced in the related policy.

Policy Name	Disease state	
	Anaplastic thyroid carcinoma, advanced or metastatic, BRAF V600E mutated, combination therapy	
	Melanoma, adjuvant therapy for malignant disease, BRAF V600E or K mutated, combination therapy, or monotherapy in treatment naïve patients	
trametinib (Mekinist®), dabrafenib (Tafinlar®)	Non-small cell lung cancer, metastatic, BRAF V600E mutated, combination therapy	
	Unresectable or metastatic solid tumors with BRAF V600E mutation who have progressed following prior treatment and have no satisfactory alternative treatment options	
	Pediatric low-grade glioma (LGG) with a BRAF V600E mutation, combination therapy	
cobimetinib (Cotellic)	Unresectable or metastatic melanoma with a BRAF V600E or V600K mutation	
	Unresectable or metastatic melanoma with a BRAF V600E mutation	
vemurafenib (Zelboraf)	Erdheim-Chester Disease with a BRAF V600E mutation	

oney imprementation, epaded	
Action and Summary of Changes	Date
Criteria requiring specialist consultation was separated out by indication. Renewal criteria wording was updated to reflect current policies. Updates to E/I section to include encorafenib (Braftovi) and binimetinib (Mektovi) for the treatment of metastatic non-small cell lung cancer (NSCLC) with BRAF V600E mutation. Added table of related policies.	06/2024
Updates to supportive evidence addressing lack of clinical data available for encorafenib (Braftovi) in combination with panitumumab (Vectibix).	11/2022
Updated with new indication for Braftovi for metastatic colorectal cancer in combination with cetuximab.  Updated language to state not for combination use besides agents listed in the criteria. Removed exclusions for colorectal cancer and V600-mutated cancer besides melanoma.	06/2020
Prior authorization criteria transitioned to policy, updated criteria with the following: age edit, allowance of dermatologist prescribing, specialist requirement on renewal.	11/2019
Criteria created	07/2018



# ensifentrine (Ohtuvayre™) UMP POLICY



Policy Type: PA/SP Pharmacy Coverage Policy: UMP306

# **Description**

Ensifentrine (Ohtuvayre) is a nebulized inhibitor of phosphodiesterase (PDE) 3 and PDE4.

# **Length of Authorization**

Initial: 12 monthsRenewal: 12 months

# **Quantity Limits**

Product Name	Indication	Dosage Form	Quantity Limit
ensifentrine	Chronic Obstructive	2 mg/2 5 ml amnula	150 ml /20 days
(Ohtuvayre)	Pulmonary Disease (COPD)	3 mg/2.5 mL ampule	150 mL/30 days

#### **Initial Evaluation**

- I. **Ensifentrine (Ohtuvayre)** may be considered medically necessary when the following criteria are met:
  - A. Member is 18 years of age or older; AND
  - B. A confirmed diagnosis of moderate to severe **Chronic Obstructive Pulmonary Disease** (**COPD**) when all the following are met:
    - 1. FEV<sub>1</sub>/FVC ratio of < 0.7; AND
    - 2. Post-bronchodilator FEV<sub>1</sub> % predicted of  $\geq$  30% and  $\leq$  80%; **AND**
    - 3. Modified Medical Research Council (mMRC) dyspnea score of ≥ 2; AND
  - C. Member is currently on triple therapy with a long-acting agonist [LABA] (e.g., Striverdi Respimat), a long-acting muscarinic antagonist [LAMA] (e.g., Spiriva Respimat), and an inhaled corticosteroid [ICS] (e.g., Asmanex); OR
  - D. Triple therapy with a long-acting agonist [LABA] (e.g., Striverdi Respimat), a long-acting muscarinic antagonist [LAMA] (e.g., Spiriva Respimat), and an inhaled corticosteroid [ICS] (e.g., Asmanex) has been ineffective, not tolerated, or all are contraindicated; **OR**
  - E. Eosinophil level is < 100 cells/ $\mu$ L and member is currently on dual therapy with a long-acting beta-2 agonist [LABA] and a long-acting muscarinic antagonist [LAMA] unless ineffective, not tolerated, or all are contraindicated; **AND**
  - **F.** Dual or triple therapy [a long-acting agonist [LABA] (e.g., Striverdi Respimat), a long-acting muscarinic antagonist [LAMA] (e.g., Spiriva Respimat), ± an inhaled corticosteroid [ICS] (e.g., Asmanex)] will be continued in combination with ensifentrine (Ohtuvayre), unless not tolerated or all are contraindicated.
- II. Ensifentrine (Ohtuvayre) is considered <u>investigational</u> when used for all other conditions, including but not limited to:
  - A. Asthma
  - B. Cystic Fibrosis



# C. Non-Cystic Fibrosis Bronchiectasis

#### **Renewal Evaluation**

- Member has received a previous prior authorization approval for this agent through this health plan or has been established on therapy from a previous health plan; AND
- II. Member is not continuing therapy based off being established on therapy through samples, manufacturer coupons, or otherwise. If they have, initial policy criteria must be met for the member to qualify for renewal evaluation through this health plan; **AND**
- III. Member has exhibited improvement or stability of disease symptoms [e.g., improved dyspnea, improved lung function] **AND**
- IV. Dual or triple therapy [a long-acting agonist [LABA] (e.g., Striverdi Respimat), a long-acting muscarinic antagonist [LAMA] (e.g., Spiriva Respimat), ± an inhaled corticosteroid [ICS] (e.g., Asmanex)] will be continued in combination with ensifentrine (Ohtuvayre), unless not tolerated or all are contraindicated.

# **Supporting Evidence**

- I. Ensifentrine (Ohtuvayre) was studied in multicentered, randomized, double-blind, parallel-group, placebo-controlled duplicative trials, ENHANCE-1 and ENHANCE-2 for 24 weeks. Patients were randomized to receive either ensifentrine (Ohtuvayre) 3mg or placebo. Patients were also allowed to continue their maintenance therapies.
- II. The primary efficacy outcome was the average change from baseline forced expiratory volume (FEV1) area under the curve (AUC)<sub>0-12h</sub> at week 12. Stratified secondary endpoints include peak FEV1 at week 12, E-RS total score at week 24, SGRQ total score at week 24, and morning trough FEV1 at week 12. The primary outcome was met in both trials with an FEV1 change from baseline of 61mL on ensifentrine (Ohtuvayre) and -26mL on placebo (difference of 87mL [95% CI, 55 to 119; p<0.001]) for ENHANCE-1 and 48mL on ensifentrine (Ohtuvayre) and -46mL on placebo (difference of 94mL [95% CI, 64 to 124; p<0.001]) for ENHANCE-2.
- III. The improvement in FEV1 is statistically significant compared to placebo Although it is a modest change from baseline, there were associated improvements in symptoms and exacerbation rates. A pooled data analysis of ENHANCE-1 and ENHANCE-2 completed by the manufacturer and independently verified by the Institute for Clinical and Economic Review (ICER) group saw a 41% reduction in exacerbation rates and a 41% reduction in time to first exacerbation event compared to placebo at week 24. Collectively, there's moderate confidence that ensifentrine (Ohtuvayre) provides a clinically meaningful benefit to patients in the treatment of COPD, providing a similar overall treatment profile to standard of care agents (LAMA/LABA ± ICS).
- IV. Nasopharyngitis and upper respiratory tract infections were the most commonly reported adverse events. The pooled incidence rates for nasopharyngitis were 2.6% vs. 0% and for upper respiratory tract infections, 1.8% vs. 0% for ensifentrine (Ohtuvayre) and placebo, respectively. There was a total of 14 deaths reported that were considered treatment-emergent but occurred across both ensifentrine and placebo arms.
- V. The 2024 Global Initiative for Chronic Obstructive Lung Disease (GOLD) Report defines diagnosis of COPD as any patient with a post-bronchodilator FEV1/FVC ratio of <0.7, along with characteristic symptoms such as dyspnea, cough or sputum production, and/or history of



exposure to risk factors (i.e. tobacco smoke, occupational contact, host factors). Spirometry also provides guidance on severity of airflow obstruction and disease.

Grade	Severity	FEV1 % predicted
GOLD 1	Mild	≥80
GOLD 2	Moderate	50-79
GOLD 3	Severe	30-49
GOLD 4	Very Severe	<30

- VI. The modified Medical Research Council (mMRC) dyspnea scale provides a measure of breathlessness in patients with COPD and relates to other comprehensive health status measures such as the St. George's Respiratory Questionnaire (SGRQ). An mMRC score of ≥ 2 is considered the threshold for less or more breathlessness.
- VII. As of the 2024 GOLD Report, the ABE Assessment Tool is a way to determine current disease severity and how to approach treatment based on symptom scores such as the mMRC, severity of airflow obstruction, and exacerbation history. Depending on the severity category, the recommended initial treatment includes a long-acting beta-adrenoceptor agonist (LABA) and/or long-acting muscarinic agent (LAMA) with, or without, an inhaled corticosteroid (ICS). If control is not achieved despite proper adherence to initial regimen, further recommendations include maximizing LAMA and LABA dual therapy, addition of ICS for triple therapy if needed, addition of a PDE inhibitor for patients experiencing increased exacerbations and maximizing non-pharmacological treatment. Treatment is focused on reducing symptoms and exacerbations and FEV1 change is considered a surrogate marker to assess disease decline rate. Long-acting beta-adrenoceptor agonist (LABA) and LAMA therapies are found to reduce rate of exacerbations alone or in combination.
- VIII. Addition of ICS therapy to an existing regimen was found to have a greater impact on lung function and reduction of exacerbations vs. ICS alone. Inclusion of an ICS is primarily reserved for cases that have higher exacerbation rates per year, history of asthma, hospitalizations due to exacerbations and eosinophilic disease (blood eosinophils > 100 cells/µL). The benefits should outweigh the risks; addition of an ICS may cause increased risk of steroid-related diseases and increased risk of pneumonia.
- IX. In both pivotal trials ensifentrine (Ohtuvayre) was studied as an add on to background therapies, (a mix of LABA or LAMA, with or without an ICS) in the majority of patients. Although background therapies did not reflect the guideline standard of dual LAMA/LABA or triple therapy (LAMA/LABA/ICS), ensifentrine (Ohtuvayre) is likely to be utilized as add-on therapy to LAMA/LABA ± ICS in real-world practice, given the need for additional treatment options in this setting.

# **Investigational Uses**

- I. Ensifentrine (Ohtuvayre) has not been FDA-approved, or sufficiently studied for safety and efficacy for the conditions or settings listed below:
  - a. Asthma
    - i. Ensifentrine (Ohtuvayre) was studied in a phase II, randomized, double-blind, placebo controlled seven-way crossover study (PMID: 31202957; NCT02427165) to assess the effect of a single dose of ensifentrine against placebo and salbutamol (a beta-2 agonist). Co-primary endpoints were peak and average



FEV1 over 12 hours compared to placebo and salbutamol. All active treatments were found superior to placebo with no significant difference between ensifentrine and salbutamol. The safety profile was similar to salbutamol. The treatments were seven separate visits with a 2–14-day washout period in between. Further studies are required to assess the true long-term efficacy and safety as a background asthma controller therapy.

#### b. Cystic Fibrosis

i. A phase IIa, randomized, double blind, placebo controlled, three-way crossover study (NCT02919995) to assess the pharmacokinetics in adult patients with cystic fibrosis (CF). Interventions included two different doses of ensifentrine and placebo with the primary outcome as AUC by dose and maximum plasma concentration after each dose. Secondary outcome measures included FEV1 AUC at different time points. There was a dose-dependent correlation between drug concentration and AUC when comparing the higher to lower dose ensifentrine, while the time to maximum concentration was similar. The mean secondary peak FEV1 between all three treatments were similar. Further studies are needed to compare therapy with patients who are on standard of care CF medications to understand the true benefit as possibly an add-on treatment.

#### c. Non-Cystic Fibrosis Bronchiectasis

i. This is currently in review for treatment of non-cystic fibrosis (non-CF) bronchiectasis. In theory, the dual anti-inflammatory and bronchodilator action can reduce cough and sputum symptoms along with reducing respiratory inflammation and exacerbations related to bronchiectasis. Further RCT studies are required to assess the long-term efficacy and safety versus placebo and/or other standard of care therapies.

#### References

- 1. Ohtuvayre [Prescribing Information]. London, UK and Raleigh, NC: Verona Pharma. June 2024.
- Anzueto A, Barjaktarevic IZ, Siler TM, et al. Ensifentrine, a Novel Phosphodiesterase 3 and 4 Inhibitor for the
  Treatment of Chronic Obstructive Pulmonary Disease: Randomized, Double-Blind, Placebo-controlled, Multicenter
  Phase III Trials (the ENHANCE Trials). Am J Respir Crit Care Med. 2023;208(4):406-416. doi:10.1164/rccm.2023060944OCTitle
- Global Initiative for Chronic Obstructive Lung Disease. 2024 REPORT Global Strategy for the Diagnosis, Management, and Prevention of Chronic Obstructive Pulmonary Disease Global Initiative for Chronic Obstructive Lung Disease Global Strategy for the Diagnosis, Management, and Prevention of Chronic Obstructive Pulmonary Disease.; 2024. https://goldcopd.org/wp-content/uploads/2024/02/GOLD-2024\_v1.2-11Jan24\_WMV.pdf
- 4. Jones PW, Beeh KM, Chapman KR, Decramer M, Mahler DA, Wedzicha JA. Minimal clinically important differences in pharmacological trials. Am J Respir Crit Care Med. 2014 Feb 1;189(3):250-5. doi: 10.1164/rccm.201310-1863PP. PMID: 24383418

#### **Related Policies**

Policies listed below may be related to the current policy. Related policies are identified based on similar indications, similar mechanisms of action, and/or if a drug in this policy is also referenced in the related policy.

Policy Name	Disease state
dupilumab (Dupixent®) Policy	Chronic Obstructive Pulmonary Disease (COPD)



#### Policy Implementation/Update:

Action and Summary of Changes	Date
Policy created	08/2024



## entrectinib (Rozlytrek®)



Policy Type: PA/SP Pharmacy Coverage Policy: UMP082

#### **Description**

Entrectinib (Rozlytrek) is an orally administered selective kinase inhibitor.

#### **Length of Authorization**

Initial: Six monthsRenewal: 12 months

#### **Quantity limits**

Product Name	Indication	Dosage Form	Quantity Limit
	Neurotrophic receptor tyrosine kinase gene fusion positive solid	50 mg pellets	Pediatric: Dosing per body surface area* to the nearest full-size package
entrectinib (Rozlyrek)	tumors	100 mg capsules	30 capsules/30 days
	Non-small cell lung cancer, metastatic, ROS1-positive	200 mg capsules	90 capsules/30 days

<sup>\*</sup>See appendix for body surface area dosing for pediatric patients with NTRK positive solid tumors

#### **Initial Evaluation**

- I. Entrectinib (Rozlytrek) may be considered medically necessary when the following criteria below are met:
  - A. Prescribed by or in consultation with an oncologist; AND
  - B. Medication will not be used in combination with any other oncolytic medication; AND
  - C. A diagnosis of one of the following:
    - Solid tumor with a confirmed NTRK gene fusion; AND
      - i. Member is one month of age or older; AND
      - ii. If member is under the age of 18, the member's body surface area (BSA) is submitted; AND
      - iii. Member has metastatic disease; OR
        - Surgical resection is likely to result in severe morbidity (i.e., tumor is unresectable); AND
      - iv. Member does <u>not</u> have an acquired resistance mutation; **AND**
      - v. Attestation that all alternative therapies for diagnosis and stage of cancer have been exhausted as defined by:
        - a. Progression following all appropriate treatments; OR
        - b. Nonresponse to all available therapies; OR
        - c. All available therapies are contraindicated or not tolerated; **OR**



- d. No standard or satisfactory treatments exist; OR
- 2. ROS1-positive non-small cell lung cancer as detected by an FDA-approved test; AND
  - i. Member is 18 years of age or older; AND
  - ii. Member has not progressed on any previous ROS1 targeted therapy [e.g., crizotinib (Xalkori), ceritinib (Zykadia), lorlatinib (Lorbrena), etc.]
- II. Entrectinib (Rozlytrek) is considered <u>investigational</u> when used for all other conditions, including but not limited to:
  - A. Non-small cell lung cancer without NTRK fusion or ROS1-positive gene rearrangements (e.g., ALK-positive NSCLC)
  - B. Solid tumors that do not harbor NTRK gene fusions

#### **Renewal Evaluation**

- I. Member has received a previous prior authorization approval for this agent through this health plan or has been established on therapy from a previous health plan; **AND**
- II. Member is not continuing therapy based off being established on therapy through samples, manufacturer coupons, or otherwise. If they have, initial policy criteria must be met for the member to qualify for renewal evaluation through this health plan; AND
- III. Medication will not be used in combination with any other oncolytic medication; AND
- IV. Response to therapy as indicated by stabilization of disease or decrease in tumor size or spread.

#### **Supporting Evidence**

- I. Entrectinib (Rozlytrek) is currently FDA approved for adult patients with a ROS1-positive metastatic non-small cell lung cancer (NSCLC) and received an accelerated approval in 2019 for adult and pediatric patients ages 12 and older for neurotrophic tyrosine receptor kinase (NTRK) positive solid tumors, metastatic or where surgical resection is likely to cause severe morbidity. In October 2023, this accelerated approval in NTRK solid tumors was expanded to include age one month and older.
- II. Due to the complexity of treatment and diagnosis, of either indication, it is recommended that patients are seen by, or in consultation with an oncologist.
- III. Neither therapy is approved to be used in combination with another oncolytic medication; therefore, entrectinib (Rozlytrek) should be used as monotherapy.
- IV. Safety and efficacy data for entrectinib (Rozlytrek) is available through the following clinical trials: Phase 2 STARTRK-2, Phase 1 STARTRK-2, Phase 1 ALKA-372-001, and Phase 1/2 STARTRK-NG and TAPISTRY. The last two supporting approval in pediatric subjects.
  - STARTRK2: Basket study of entrectinib (Rozlytrek) for the treatment of patients with solid tumors harboring NTRK1/2/3, ROS1 or ALK gene rearrangements (fusions). This pivotal trial was non-randomized, open-label and analyzed 206 subjects for safety.
     For efficacy, data was captured for 51 NTRK fusion-positive and 37 ROS1-positive subjects.
  - STARTRK1: A Phase I, single-arm, open-label study evaluated the same population parameters as STARTRK2, and included 76 subjects for the safety evaluation. Two

- subjects with NTRK fusion-positive and 7 subjects with ROS1-positive disease were evaluated for efficacy.
- ALKA-372-001: A Phase I, single-arm, open-label study evaluated the same population in STARTRK1 and 2. Safety data was gathered from 57 subjects. One subject had NTRK fusion-positive and 9 subjects had ROS1-positive disease were evaluated for efficacy.
- STARTRK-NG: A Phase I/IIb, single-arm, open-label study evaluated dose escalation
  and expansion in children and adolescents with recurrent or refractory solid tumors
  with or without TRK, ROS1, or ALK fusions. No subjects were included that had NTRK
  fusion-positive or ROS1-positive NSCLC. Twenty-nine subjects were evaluated. In
  2023, this was expanded to include NTRK and ROS1 gene fusions; 15 subjects with
  NTRK 1/2/3 and eight with ROS1 were included in the primary outcomes.
- TAPISTRY: Phase 2, open-label, multi-cohort study in patients with locally advanced, unresectable, or metastatic solid tumors. This trial tests multiple different treatment arms and mutation types. For entrectinib (Rozlytrek), recruitment of 50 subjects for ROS1 arm and 200 patients for the NTRK arm is being projected. The trial does not conclude until 2032.

#### **NTRK Positive Solid Tumors**

- V. Data for NTRK fusion-positive solid tumor FDA-approval for adult patients included a pooled group of 54 subjects across the trials listed above. Patients were mainly white, female with a median age of 58, and 96% of patients had metastatic disease, including 22% with CNS metastases, and 4% had locally advanced, unresectable disease. All patients had received prior treatment for their cancer including surgery (n = 43), radiotherapy (n = 36), or systemic therapy (n = 48). Forty patients (74%) received prior systemic therapy for metastatic disease with one prior systemic regimen and 17% (n = 9) received 3 or more prior systemic regimens. The primary outcome was an objective response rate (ORR) of: 59% (43-71), with 46% achieving partial response (PR) and 13% achieving complete response (CR).
- VI. Data for NTRK fusion positive solid tumor in pediatric patients included 33 patients from the last two trials listed above. Patients were on average four years of age, white with locally advanced disease (71%) or metastatic disease (29%) with 85% of patients having prior therapy for their cancer including surgery (n=20), radiotherapy (n=7) and/or systemic therapy (n=22). The primary endpoint was ORR which was 70% (51-84) with 27% having a partial response (PR) and 42% having a complete response (CR).

#### **ROS1-positive NSCLC**

- VII. Data for ROS1-positive NSCLC FDA-approved included a pooled 92 subjects across the trials listed above with the primary outcome of ORR: 74% (64-83), 59% with PR and 15% CR.
- VIII. NTRK fusions are found in a wide variety of cancers and are generally mutually exclusive from other targetable oncogenic drivers. There is a lack of standard of care and these patients are generally treated according to the histological tumor type and do not have targeted therapy. There is only one other agent, larotrectinib (Vitrakvi), for a similar setting to entrectinib (Rozlytrek). It was FDA-approved less than one year before entrectinib (Rozlytrek) in November 2018. The medication was evaluated in those that had progressed following treatment or had no satisfactory treatment alternative(s). Additionally, subjects that had metastatic disease or surgical resection were likely to result in severe morbidity.

- IX. ROS1-positive NSCLC is a rare subtype of NSCLC, accounting for only 1-2% of all cases. ROS1-positive NSCLC is a progressive disease with the most common site of metastases being the CNS. Currently, the NCCN 1.2024 NSCLC guidelines recommend entrectinib, crizotinib, repotrectinib or ceritinib as preferred therapy for ROS1- positive NSCLC. Crizotinib (Xalkori) is FDA-approved, but has limited data for safety and efficacy and has not been shown to target CNS metastases. Ceritinib (Zykadia) has been used in some instances, which may have more CNS activity; however, safety and efficacy data is very limited and it is not FDA-approved for ROS1-positive NSCLC. Repotrectinib (Augtyro) did allow those with CNS activity in the study as long as stable, responses were shown in seven of the eight patients. Entrectinib (Rozlytrek) has shown some CNS activity, and in clinical trials five of seven subjects with CNS metastases showed CNS response.
- X. In clinical trials dose interruption occurred in 46% of subjects, and dose reduction was required in 28%. Grade 3-4 adverse drug events occurred in 60% of subjects in the trial.
- XI. Insight from oncology specialists indicate that the diagnosis of stage IV metastatic disease can include intra-pulmonary (disease contained within the lungs) and extra-pulmonary (disease spread to organs outside the lungs) metastases. Intra-pulmonary metastases are typically staged as M1a and described as one of the following situations: separate nodule in the other lung, pleural or pericardial nodules, or malignant pleural or pericardial effusions. The treatment approach for those with intra-pulmonary metastases should be individualized and include surgery and, when surgery is not feasible, standard systemic therapy.

#### **Investigational or Not Medically Necessary Uses**

- I. Entrectinib (Rozlytrek) has not been FDA-approved, or sufficiently studied for safety and efficacy for the conditions or settings listed below:
  - A. Non-small cell lung cancer without NTRK fusion or ROS1-positive gene rearrangements (e.g., ALK-positive NSCLC)
    - i. Due to the mechanism of action, investigation in ALK-positive NSCLC is underway; however, safety and efficacy have not been defined.
  - B. Solid tumors that do not harbor NTRK gene fusions
    - i. Efficacy and safety of entrectinib (Rozlytrek) in solid tumors without NTRK fusions has not been sufficiently evaluated.

#### **Appendix**

I. Table 1: Pediatric dosing for NTRK gene fusion positive solid tumors

Body Surface Area (BSA)	Recommended Dosage, Orally, once daily
≤0.5 m <sup>2</sup>	300 mg/m <sup>2</sup>
0.51 to 0.80 m <sup>2</sup>	200 mg
0.81 to 1.10 m <sup>2</sup>	300 mg
1.11 to 1.50 m <sup>2</sup>	400 mg
≥1.51 m <sup>2</sup>	600 mg

• In general, the average BSA for a newborn child is 0.25m<sup>2</sup>; a two- year-old is 0.5m<sup>2</sup>; a five-year-old child is 0.77m<sup>2</sup>; a ten-year-old child is 1.14m<sup>2</sup>.

#### References

- 1. Rozlytrek [Prescribing Information]. Genentech. San Francisco, CA. 2024.
- 2. Farago AF, Le LP, Zheng Z, et al. Durable Clinical Response to Entrectinib in NTRK1-Rearranged Non-Small Cell Lung Cancer. J Thorac Oncol. 2015;10(12):1670-4.
- 3. Sigal D, Tartar M, Xavier M, et al. Activity of Entrectinib in a Patient With the First Reported Fusion in Neuroendocrine Cancer. J Natl Compr Canc Netw. 2017;15(11):1317-1322.
- 4. Gatalica Z, Xiu J, Swensen J, Vranic S. Molecular characterization of cancers with NTRK gene fusions. Mod Pathol. 2019;32(1):147-153.
- 5. Vitrakvi [Prescribing Information]. Loxo Oncology, Inc. Stamford, CT. 2023
- 6. Xalkori [Prescribing Information]. Pfizer Labs. 2023.
- 7. Augtyro [Prescribing Information]. Bristol Myers Squibb. Princeton, NJ. 2023.
- 8. Demetri, G.D., et al., Efficacy and safety of entrectinib in patients with NTRK fusion-positive tumours: Pooled analysis of STARTRK-2, STARTRK-1, and ALKA-372-001. Ann Oncol, 2018. 29(S9).
- 9. National comprehensive Cancer Network. NCCN Guidelines. Soft Tissue Sarcoma: Version 3.2023. Available at: <a href="mailto:sarcoma.pdf">sarcoma.pdf</a> (nccn.org)
- 10. Desai AV, Robinson GW, Gauvain K, et al. Entrectinib in children and young adults with solid or primary CNS tumors harboring NTRK, ROS1, or ALK aberrations (STARTRK-NG). *Neuro Oncol*. 2022;24(10):1776-1789.

#### **Related Policies**

Policies listed below may be related to the current policy. Related policies are identified based on similar indications, similar mechanisms of action, and/or if a drug in this policy is also referenced in the related policy.

Policy Name	Disease state
larotrectinib (VITRAKVI®)	NTRK Gene Fusion Positive Solid Tumors
ALK+ Inhibitors	Non-Small Cell Lung Cancer

#### **Policy Implementation/Update:**

Action and Summary of Changes	
Updated initial approval duration from three months to six months. Updated new age expansion for NTRK positive solid tumors in patients one month and older. Removal of specialist requirement upon renewal, removal of toxicity assessment upon renewal, and addition of standard sample renewal language. Updated supporting evidence across all indications. Updated references and added related policy table.	02/2024
Removed split fill requirement	10/31/22
Added supporting evidence around stage IV metastatic disease and metastases.	
Previous Reviews	09/2019 11/2019



## Epidermal Growth Factor Receptor (EGFR); Tyrosine Kinase Inhibitors (TKI) UMP POLICY



Policy Type: PA/SP Pharmacy Coverage Policy: UMP023

Split Fill Management\* (applies to dacomitinib [Vizimpro], erlotinib [Tarceva], and lazertinib [Lazcluze] only)

#### **Description**

Osimertinib (Tagrisso), dacomitinib (Vizimpro), erlotinib (Tarceva), afatinib (Gilotrif), gefitinib (Iressa), and lazertinib (Lazcluze) are orally administered epidermal growth factor receptor (EGFR) and tyrosine kinase inhibitors (TKIs).

#### **Length of Authorization**

Initial: six monthsRenewal: 12 months

#### **Quantity limits**

Product Name	Indication	Dosage Form	Quantity Limit
osimertinib	Non-Small Cell Lung Cancer (NSCLC), resectable early stage with EGFR exon 19 or 21 L858R mutation; Non-Small Cell Lung Cancer (NSCLC),	40 mg tablets	
(Tagrisso)	unresectable, stage III, with EGFR exon 19 or 21 L858R mutation  Non-Small Cell Lung Cancer (NSCLC), advanced or metastatic with EGFR exon 19 or 21 L858R mutation	80 mg tablets	30 tablets/30 days
dacomitinib (Vizimpro)	Non-Small Cell Lung Cancer (NSCLC), metastatic with EGFR exon 19 or 21 L858R mutation	15 mg tablets 30 mg tablets 45 mg tablets	30 tablets/30 days
	Non-Small Cell Lung Cancer (NSCLC),	25 mg tablets	90 tablets/30 days
generic erlotinib	advanced or metastatic with EGFR exon 19 or 21 L858R mutation;  Pancreatic cancer, advanced or metastatic	100 mg tablets	30 tablets/30 days
	Non-Small Cell Lung Cancer (NSCLC), advanced or metastatic with EGFR exon 19 or 21 L858R mutation;	150 mg tablets	30 tablets/30 days
	Non-Small Cell Lung Cancer (NSCLC),	25 mg tablets	90 tablets/30 days
erlotinib (Tarceva)	advanced or metastatic with EGFR exon 19 or 21 L858R mutation;	100 mg tablets	30 tablets/30 days



	Pancreatic cancer, advanced or metastatic		
	Non-Small Cell Lung Cancer (NSCLC), advanced or metastatic with EGFR exon 19 or 21 L858R mutation;	150 mg tablets	30 tablets/30 days
	Non-Small Cell Lung Cancer (NSCLC),	20 mg tablets	
afatinib (Gilotrif)	metastatic with EGFR exon 19 or 21	30 mg tablets	30 tablets/30 days
	L858R mutation	40 mg tablets	
gefitinib (Iressa)	Non-Small Cell Lung Cancer (NSCLC), metastatic with EGFR exon 19 or 21 L858R mutation	250 mg tablets	30 tablets/30 days
generic gefitinib	Non-Small Cell Lung Cancer (NSCLC), metastatic with EGFR exon 19 or 21 L858R mutation	250 mg tablets	30 tablets/30 days
	Non-Small Cell Lung Cancer (NSCLC),	80 mg tablet	60 tablets/30 days
lazertinib (Lazcluze)	advanced or metastatic with EGFR exon 19 or 21 L858R mutation	240 mg tablet	30 tablets/30 days

#### **Initial Evaluation**

- Osimertinib (Tagrisso), dacomitinib (Vizimpro), erlotinib (Tarceva), afatinib (Gilotrif), gefitinib (generic Iressa), gefitinib (Iressa), and Iazertinib (Lazcluze) may be considered medically necessary when the following criteria below are met:
  - A. The member is 18 years of age or older; AND
  - B. The medication is prescribed by, or in consultation with, an oncologist; AND
  - C. The medication will not be used in combination with any other oncology therapy unless outlined in policy; **AND** 
    - 1. The request if for osimertinib (Tagrisso); AND
      - i. The member has early stage (stage IB-IIIA) non-small cell lung cancer; AND
        - a. Confirmation of epidermal growth factor receptor (EGFR) exon 19 or 21 L858R mutation; AND
        - The member has <u>not</u> had disease progression on prior epidermal growth factor receptor (EGFR) tyrosine kinase (TKI) therapy; AND
        - c. The member has undergone complete tumor resection; AND
        - d. The treatment will be used as adjuvant therapy; AND
        - e. The member has been previously treated with platinum-based chemotherapy (e.g., cisplatin); **OR** 
          - i. Platinum-based chemotherapy (e.g., cisplatin) is contraindicated or not tolerated; OR
      - ii. The member has locally advanced, unresectable (stage III) non-small cell lung cancer; **AND** 
        - a. Confirmation of epidermal growth factor receptor (EGFR) exon 19 or 21 L858R mutation; AND



- The member has <u>not</u> had disease progression on prior epidermal growth factor receptor (EGFR) tyrosine kinase (TKI) therapy; **AND**
- The member has <u>not</u> progressed during or following concurrent or sequential platinum-based chemoradiation; **OR**
- iii. The member has locally advanced or metastatic (stage IV) non-small cell lung cancer; **AND** 
  - a. Treatment will be used in combination with pemetrexed and platinum-based chemotherapy; **OR** 
    - i. Medication will be used as monotherapy; AND
  - b. Confirmation of epidermal growth factor receptor (EGFR) exon 19 or 21 L858R mutation; AND
    - The medication is being prescribed as a first-line systemic therapy in the locally advanced or metastatic setting; AND
      - The member has <u>not</u> had disease progression on prior epidermal growth factor receptor (EGFR) tyrosine kinase inhibitor (TKI) therapy; **OR**
    - ii. Confirmation of epidermal growth factor receptor (EGFR)T790 mutation; AND
      - Documented disease progression on previous epidermal growth factor receptor (EGFR) tyrosine kinase inhibitor (TKI) therapy; AND
- 2. The request is for dacomitinib (Vizimpro); AND
  - The member has locally advanced or metastatic (stage IV) non-small cell lung cancer; AND
  - ii. Confirmation of epidermal growth factor receptor (EGFR) exon 19 or 21 L858R mutation; **AND**
  - iii. The member has <u>not</u> had disease progression on prior epidermal growth factor receptor (EGFR) tyrosine kinase inhibitor (TKI) therapy; **AND**
  - iv. The medication is being prescribed as a first-line systemic therapy in the locally advanced or metastatic setting; **AND**
  - v. The member does not have brain metastases; OR
- 3. The request is for erlotinib (Tarceva); AND
  - i. Generic erlotinib is prescribed; OR
    - The member has tried and failed, has a contraindication to, or intolerance to generic erlotinib; AND
  - ii. The member has locally advanced or metastatic (stage IV) non-small cell lung cancer; **AND** 
    - a. Confirmation of epidermal growth factor receptor (EGFR) exon 19 or 21 L858R mutation; AND
    - b. The member has <u>not</u> had disease progression on prior epidermal growth factor receptor (EGFR) tyrosine kinase inhibitor (TKI) therapy; **AND**
    - The treatment will be used for first-line, maintenance, second-line, or greater-line treatment, and may have progressed after previous chemotherapy; OR

- iii. The member has locally advanced, unresectable or metastatic (stage IV), pancreatic cancer; **AND** 
  - a. The medication is being prescribed as a first-line systemic therapy in the locally advanced or metastatic setting; **AND**
  - b. Treatment will be used in combination with gemcitabine; OR
- 4. The request is for afatinib (Gilotrif); AND
  - The member has locally advanced or metastatic (stage IV) non-small cell lung cancer; AND
    - a. Confirmation of epidermal growth factor receptor (EGFR) exon 19 or 21 L858R mutation, or L861Q, G719X, or S7681 mutation; AND
    - The member has <u>not</u> had disease progression on prior epidermal growth factor receptor (EGFR) tyrosine kinase inhibitor (TKI) therapy; **AND**
    - c. The medication is being prescribed as a first-line systemic therapy in the locally advanced or metastatic setting; **OR** 
      - i. The member had disease progression on platinum-based chemotherapy (e.g., cisplatin, carboplatin, etc.); **OR**
  - Metastatic, squamous non-small cell lung cancer that has progressed on or after treatment with platinum-based chemotherapy (e.g., cisplatin, carboplatin, etc.)
- 5. The request is for gefitinib (generic Iressa) or BRAND gefitinib (Iressa); AND
  - i. Generic gefitinib is prescribed; OR
    - a. The member has tried and failed, has a contraindication to, or intolerance to generic gefitinib; **AND**
  - ii. The member has locally advanced or metastatic (stage IV) non-small cell lung cancer; **AND** 
    - a. Confirmation of epidermal growth factor receptor (EGFR) exon 19 or 21 L858R mutation; AND
    - b. The member has <u>not</u> had disease progression on prior epidermal growth factor receptor (EGFR) tyrosine kinase (TKI) therapy; **AND**
    - c. The medication is being prescribed as a first-line systemic therapy in the locally advanced or metastatic setting; **OR**
- 6. The request is for lazertinib (Lazcluze); AND
  - i. The member has locally advanced or metastatic (stage IV) non-small cell lung cancer; **AND**
  - ii. The medication is being prescribed as a first-line systemic therapy in the locally advanced or metastatic setting; **AND**
  - iii. The member has <u>not</u> had disease progression on prior epidermal growth factor receptor (EGFR) tyrosine kinase inhibitor (TKI) therapy; **AND**
  - iv. Confirmation of epidermal growth factor receptor (EGFR) exon 19 or 21 L858R mutation; AND
  - v. Treatment will be used in combination with amivantamab (Rybrevant)\*; **AND** 
    - a. Provider attestation that prophylactic anticoagulation (e.g., apixaban (Eliquis), rivaroxaban (Xarelto), dabigatran, enoxaparin,



etc.) will be concomitantly administered for the first four months of treatment; **AND** 

- vi. There are no evident central nervous system (CNS) metastases; AND
  - a. Documentation of intolerance or contraindication to osimertinib (Tagrisso)\*, erlotinib (Tarceva)\*, gefitinib (Iressa)\*, afatinib (Gilotrif)\*, and dacomitinib (Vizimpro)\*; OR
- vii. There are central nervous system (CNS) metastases; AND
  - Documentation of intolerance or contraindication to osimertinib (Tagrisso)\*

\*<u>Please note</u>: medications notated with an asterisk may require additional review

- II. Dacomitinib (Vizimpro) is considered <u>not medically necessary</u> when criteria above are not met and/or when used for:
  - A. The treatment of non-small cell lung cancer (NSCLC) in the second line setting
- III. Osimertinib (Tagrisso), dacomitinib (Vizimpro), erlotinib (Tarceva), afatinib (Gilotrif), gefitinib (Iressa), and lazertinib (Lazcluze) are considered <u>investigational</u> when used for all other conditions, including but not limited to:
  - A. Dacomitinib (Vizimpro), erlotinib (Tarceva), afatinib (Gilotrif), gefitinib (Iressa), and lazertinib (Lazcluze) used in combination with any other treatment including chemotherapy or targeted agent
  - B. Early-stage epidermal growth factor receptor (EGFR) non-small cell lung cancer (NSCLC) with agents other than osimertinib (Tagrisso)
  - C. Lazertinib (Lazcluze) monotherapy in non-small cell lung cancer (NSCLC) with T790M mutation
  - D. Lazertinib (Lazcluze) in non-small cell lung cancer (NSCLC) with mesenchymal epithelial transition factor receptor (MET) overexpression
  - E. Pancreatic cancer
  - F. Squamous non-small cell lung cancer (NSCLC)
  - G. Head and neck cancer
  - H. Renal cell carcinoma
  - I. Bone cancer including, but not limited to, chordoma
  - J. Central nervous system cancers without primary tumor source of non-small cell lung cancer (NSCLC)
  - K. Hepatobiliary cancers

#### **Renewal Evaluation**

- I. Member has received a previous prior authorization approval for this agent through this health plan or has been established on therapy from a previous health plan; **AND**
- II. Member is not continuing therapy based off being established on therapy through samples, manufacturer coupons, or otherwise; **AND**
- III. The medication will not be used in combination with any other agent listed in this policy, or another medication for the oncolytic condition being treated; **OR** 
  - The request is for erlotinib (Tarceva) in combination with gemcitabine for the treatment of pancreatic cancer; **OR**



- The request is for osimertinib (Tagrisso) in combination with platinum-based chemotherapy (e.g., cisplatin) for non-small cell lung cancer with EGFR exon 19 or 21 L858R mutation; OR
- The request is for lazertinib (Lazcluze) in combination with amivantamab (Rybrevant)\* for non-small cell lung cancer with epidermal growth factor receptor (EGFR) exon 19 or 21 L858R mutation; AND
- IV. Member has exhibited response to treatment defined by stabilization of disease or decrease in tumor size or tumor spread; **AND**
- V. If the request is for brand erlotinib (Tarceva), generic erlotinib has not been tolerated or is contraindicated; **OR**
- VI. If the request is for brand gefitinib (Iressa), generic gefitinib has not been tolerated or is contraindicated

#### **Supporting Evidence**

- Lung cancer is the second most common cancer diagnosed in the U.S. and is the leading cause of cancer-related death. Non-small cell lung cancer (NSCLC) represents up to 85% of lung cancer diagnoses and EGFR mutations occur in up to one-third of patients with NSCLC. Epidermal growth factor receptor exon 19 deletions or exon 21 L858R substitution mutations make up around 90% of all EGFR mutations.
- II. Given the complexity of management of NSCLC and pancreatic cancer, the treatment of NSCLC and pancreatic cancer must be initiated by, in or consultation with, an oncologist.
- III. The National Comprehensive Cancer Network (NCCN) guidelines for treatment of Non-Small Cell Lung Cancer have been updated to include lazertinib (Lazcluze) in combination with amivantamab (Rybrevant). The National Cancer Center Network (NCCN) recommends osimertinib (Tagrisso) monotherapy (category 1, preferred), osimertinib (Tagrisso) with chemotherapy, and lazertinib (Lazcluze) in combination with amivantamab (Rybrevant) (category 1, other recommendation) as first line therapy in patients who have EGFR exon 19 deletion or exon 21 L858R mutations. The National Cancer Center Network (NCCN) guidelines also note erlotinib (Tarceva), gefitinib (Iressa), afatinib (Gilotrif), and dacomitinib (Vizimpro) monotherapy may be useful in certain circumstances in the first line setting (category 1).

#### Osimertinib (Tagrisso)

- IV. Osimertinib (Tagrisso) is FDA-approved for treatment of early stage (IIB-IIIA) NSCLC with exon 19/21 L858R mutation as adjuvant therapy after complete tumor resection, treatment of stage III, unresectable NSCLC with exon 19/21 mutation after completion of chemoradiation, in the first line setting for metastatic NSCLC with exon 19/21 L858R mutation (with or without platinum-based chemotherapy), and in the second-line setting for metastatic NSCLC with T790M mutation.
  - Osimertinib (Tagrisso) was studied in the FLAURA trial, which included 556 treatment naïve participants with EGFR NSCLC. Osimertinib (Tagrisso) was compared to gefitinib or erlotinib. Osimertinib (Tagrisso) demonstrated improvement in progression free survival (PFS), median PFS 18.9 months vs 10.2 months in the osimertinib (Tagrisso) arm vs gefitinib/erlotinib, hazard ratio (HR) 0.46 (95% CI, 0.37 to 0.57, P<0.001). Mature overall survival (OS) was in favor of osimertinib (Tagrisso) compared to gefitinib/erlotinib, 38.6 months vs 31.8 month, HR 0.8 (95% CI, 0.64 to 1, P=0.046). The safety profile was favorable compared to studied EGFR TKIs. Osimertinib (Tagrisso) showed greater intracranial efficacy and tolerability.</li>

- Tumors that progress on TKIs are found to have a substitution of methionine for threonine at position 790 (T790M) mutation on exon 20. Osimertinib (Tagrisso) has been demonstrated to have efficacy in patients with this mutation. Currently, there is no evidence for safety or efficacy in the second line setting for osimertinib (Tagrisso) in absence of this mutation and the medication shall not be used.
- Osimertinib (Tagrisso) demonstrated disease free survival for patients with stage IB-IIIA disease NSCLC with exon 19-21 mutation in the Phase 3 (ADAURA) trial. Mature OS data was in favor of osimertinib (Tagrisso) compared to placebo, HR 0.17 (95% CI, 0.11 to 0.26); P < 0.001. Patients were excluded from the trial if they had received any prior EGFR-TKI therapy. Safety of osimertinib (Tagrisso) in this population is unknown, and efficacy would not be expected in this setting after progression on another agent within the same class. All patients had the EGFR exon 19 or exon 21 L858R mutation, and all patients had undergone complete (negative margins) surgical resection of NSCLC tumors. The majority of patients (76%) with stage II-IIIA disease had received previous adjuvant platinum-based chemotherapy, as well as 25% of those with stage IB disease (53% had received prior platinum therapy overall). Use of previous platinum-based chemotherapy is not required by the FDA-approved indication; however, NCCN guidelines make a category 1 recommendation for osimertinib (Tagrisso) as adjuvant therapy for treatment of stage IB-IIIA NSCLC with exon 19-21 mutation after receiving previous adjuvant chemotherapy or in patients that are ineligible to receive platinum-based chemotherapy.
- In the Phase 3, double-blind, placebo-controlled trial (LAURA), osimertinib (Tagrisso) demonstrated significantly longer progression-free survival than placebo in patients with unresectable stage III EGFR-mutated NSCLC who had not progressed during or following concurrent or sequential platinum-based chemoradiation, 39.1 vs 5.6 months, PFS HR 0.16 (95% CI, 0.10 to 0.24; P<0.001). Interim OS data (maturity, 20%) showed 36-month overall survival among 84% of patients with osimertinib (95% CI, 75 to 89) and 74% with placebo (95% CI, 57 to 85), with a HR for death of 0.81 (95% CI, 0.42 to 1.56; P=0.53). The most common adverse events, irrespective of cause, were radiation pneumonitis (48% with osimertinib vs. 38% with placebo), diarrhea (36% vs. 14%), and rash (24% vs. 14%). Adverse events of grade 3 or higher were reported in 50 patients (35%) with osimertinib and 9 patients (12%) with placebo. PFS and ORR endpoints are surrogate markers that do not directly measure clinical outcomes that predict morbidity or mortality. OS was not yet matured at PFS read out but no trend towards a detriment was observed. PFS is a surrogate endpoint and TKI studies have not demonstrated a strong positive correlation between PFS and OS in NSCLC with EGFR mutation and the quality of evidence is considered low.
- The Phase 3, open-label, randomized trial (FLAURA2) evaluated efficacy of osimertinib (Tagrisso) plus platinum-based chemotherapy versus osimertinib (Tagrisso) monotherapy, in treatment of patients with advanced or metastatic NSCLC with exon 19-21 L858R mutation who had not previously received treatment for advanced disease. A total of 557 participants were randomized 1:1 (stratified by race) to receive osimertinib (80 mg once daily) with chemotherapy (pemetrexed [500 mg per square meter of body-surface area] plus either cisplatin [75 mg per square meter] or carboplatin [pharmacologically guided dose]) or to receive osimertinib monotherapy (80 mg once daily). Participants were 18 years and older

for the month published. They may have changed from previous months and may change in future months.

and central nervous system (CNS) metastases were permitted if neurologically stable. The median age was 61 years, 61% were female; 64% were Asian and 66% were never smokers. Osimertinib (Tagrisso) plus platinum-based chemotherapy demonstrated a significantly longer PFS compared to osimertinib (Tagrisso) monotherapy HR 0.62 (95% CI, 0.49 to 0.79, p<0.001). OS was not mature at PFS data cutoff but favored the osimertinib (Tagrisso) plus chemotherapy group compared to osimertinib (Tagrisso) monotherapy, 79% (95% CI, 73 to 83) and 73% (95% CI, 67 to 78). Adverse events of grade 3 or higher were reported in 176 patients (64%) in the osimertinib—chemotherapy group and in 75 (27%) in the osimertinib group. The most common adverse events were anemia, diarrhea, nausea, and decreased appetite. There is uncertainty in the clinical meaningfulness of PFS as it is a surrogate endpoint that has not been correlated with clinically meaningful outcomes such as morbidity and mortality in NSCLC with EGFR mutations. The quality of evidence is considered low due to the lack of blinding and use of surrogate endpoints.

#### **Dacomitinib** (Vizimpro)

- V. Dacomitinib (Vizimpro) is FDA-approved for the treatment of adults with metastatic non-small cell lung cancer with EGFR exon 19 or 21 deletion mutation.
- VI. The efficacy and safety of dacomitinib (Vizimpro) was demonstrated in an open-label trial that assessed dacomitinib (Vizimpro) in the first-line, metastatic disease, treatment naïve, monotherapy setting. Patients were excluded if they had previous use of another EGFR TKI and/or presence of brain metastases. Dacomitinib (Vizimpro) was compared against gefitinib (Iressa), and showed an improvement in PFS.
- VII. Dacomitinib (Vizimpro) has been studied in the second-line setting, as well as in non-small cell lung cancer with undetermined mutational status; however, the trials showed no improvement in outcomes compared to erlotinib (Tarceva) or placebo.

#### **Erlotinib** (Tarceva)

- VIII. Erlotinib (Tarceva) was evaluated in the OPTIMAL, EURTAC, and ENSURE trials versus chemotherapy. Objective response rates (ORR) and PFS were favorable for erlotinib (Tarceva).
- IX. Erlotinib (Tarceva) was evaluated in combination with gemcitabine for pancreatic cancer. Results of phase III studies have indicated an increase in survival compared to gemcitabine alone; however, grade I and II adverse events are expected to occur at greater frequency with combination therapy.

#### Afatinib (Gilotrif)

- X. Afatinib (Gilotrif) was evaluated in the LUX clinical trials program versus chemotherapy and showed an increase in PFS as well as time to symptom progression and quality of life. Afatinib (Gilotrif) is also FDA-approved for S761I, L861Q, and G719X mutations.
- XI. Afatinib (Gilotrif) was evaluated in an RCT versus erlotinib (Tarceva) for previously treated, metastatic, squamous NSCLC. The results were favorable for afatinib (Gilotrif) over erlotinib (Tarceva) in PFS and OS.

#### Gefitinib (Iressa)

- XII. Gefitinib (Iressa) showed favorable PFS against chemotherapy in several RCTs.
- XIII. Treatment of EGFR TKI for NSCLC shall be individualized based on provider and patient preferences, and disease characteristics. There have been several trials comparing agents in this policy. Gefitinib (Iressa) has shown comparable efficacy to erlotinib (Tarceva) and afatinib (Gilotrif) and may modestly improve outcomes over gefitinib (Iressa); however, it may increase risk of serious toxicities as well.



XIV. Insight from oncology specialists indicate that the diagnosis of stage IV metastatic disease can include intra-pulmonary (disease contained within the lungs) and extra-pulmonary (disease spread to organs outside the lungs) metastases. Intra-pulmonary metastases are typically staged as M1a and described as one of the following situations: separate nodule in the other lung, pleural or pericardial nodules, or malignant pleural or pericardial effusions. The treatment approach for those with intra-pulmonary metastases should be individualized and include surgery and, when surgery is not feasible, standard systemic therapy.

#### Lazertinib (Lazcluze)

- XV. Lazertinib (Lazcluze) was studied in a Phase 3, randomized study (MARIPOSA). The study included 1,074 participants 18 years and older with confirmed locally advanced or metastatic NSCLC with EGFR exon 19 deletions or exon 21 L858R substitution mutations. Participants were treatment naïve for advanced disease and randomized to receive lazertinib (Lazcluze) 240mg daily plus amivantamab (Rybrevant) 1050mg (if <80kg) or 1400mg (if >80kg) intravenously once weekly for five weeks, then every two weeks, osimertinib (Tagrisso) 80mg daily, or lazertinib (Lazcluze) 240mg daily. The lazertinib (Lazcluze) combination arm was unblinded while the osimertinib (Tagrisso) and lazertinib (Lazcluze) arms were blinded. Baseline characteristics were similar between both groups: median age 63 years, mostly female (60%), 89% Asian, 41% brain metastases, 60% exon 19 deletion, and 40% exon 21 L858R mutation. The primary endpoint of progression free survival (PFS) was statistically significant, favoring the lazertinib (Lazcluze) plus amivantamab (Rybrevant) group compared to osimertinib (Tagrisso), 23.7 months vs 16.6 months, difference of 7.1 months, HR 0.70 (0.58-0.85), p <0.001. Overall survival was not mature at the time of PFS readout. Objective response rate was 86% vs 85% in the lazertinib (Lazcluze) plus amivantamab (Rybrevant) group vs osimertinib (Tagrisso). Recent study updates from May 2024 provided by the FDA demonstrate that OS is trending in favor of lazertinib (Lazcluze) in combination with amivantamab (Rybrevant), HR 0.77 (95% CI, 0.61-0.96) at 82% maturity, compared to osimertinib (Tagrisso). However, interim OS data is considered descriptive. The quality of evidence is considered low due to the lack of blinding and use of surrogate endpoints. It is unknown how lazertinib (Lazcluze) in combination with amivantamab (Rybrevant) compares to other osimertinib (Tagrisso) with chemotherapy or other TKIs.
  - Lazertinib (Lazcluze) demonstrated significantly more adverse events compared to osimertinib (Tagrisso). Grade 3 or higher adverse events were reported in 75% of the patients treated with lazertinib (Lazcluze) plus amivantamab (Rybrevant) and in 43% of those treated with osimertinib (Tagrisso). Paronychia (11% vs <1%) and rash (15% vs 1%) were the most common adverse events. Venous thromboembolism (VTE) adverse events were reported in 37% of the patients in the lazertinib (Lazcluze) plus amivantamab (Rybrevant) arm and in 9% of those in the osimertinib (Tagrisso) arm.</li>
- XVI. The National Comprehensive Cancer Network (NCCN) guidelines recommend osimertinib (Tagrisso) monotherapy as a preferred first-line regimen compared to lazertinib (Lazcluze) plus amivantamab (Rybrevant) (both category 1). The National Comprehensive Cancer Network (NCCN) also makes a category 1 recommendation for erlotinib (Tarceva), gefitinib (Iressa), afatinib (Gilotrif), and dacomitinib (Vizimpro) as first line treatment for NSCLC with exon 19/21 mutation. In the absence of direct comparison data demonstrating inferiority of specific EGFR TKIs, for lazertinib (Lazcluze), requiring treatment with osimertinib (Tagrisso), erlotinib (Tarceva), gefitinib (Iressa), afatinib (Gilotrif), and dacomitinib (Vizimpro) in members with no CNS involvement, is clinically appropriate and cost effective. Guidelines acknowledge that osimertinib (Tagrisso) and lazertinib (Lazcluze) have brain-penetrant properties, as such treatment with osimertinib (Tagrisso) is required for members presenting with CNS metastases.

#### **Investigational or Not Medically Necessary Uses**

- I. Dacomitinib (Vizimpro) was evaluated versus placebo and erlotinib (Tarceva) in the second-line setting; however, the trials showed no improvement in outcomes compared to erlotinib (Tarceva) or placebo.
- II. The agents in this policy have not been sufficiently evaluated in the following settings. Some data may be available or may be recommended by NCCN; however, safety and efficacy have not been established:
  - A. Dacomitinib (Vizimpro), erlotinib (Tarceva), afatinib (Gilotrif), gefitinib (Iressa), and lazertinib (Lazcluze) used in combination with any other treatment including chemotherapy or targeted agent
  - B. Early stage epidermal growth factor receptor (EGFR) non-small cell lung cancer (NSCLC)outside of osimertinib (Tagrisso)
  - C. Lazertinib (Lazcluze) monotherapy in non-small cell lung cancer (NSCLC) with T790M mutation
  - D. Lazertinib (Lazcluze) in non-small cell lung cancer (NSCLC) with mesenchymal epithelial transition factor receptor (MET) overexpression
  - E. Pancreatic cancer
  - F. Squamous non-small cell lung cancer (NSCLC)
  - G. Head and neck cancer
  - H. Renal cell carcinoma
  - I. Bone cancer including, but not limited to, chordoma
  - J. Central nervous system cancers without primary tumor source of non-small cell lung cancer (NSCLC)
  - K. Hepatobiliary cancers

#### References

- 1. Wu YL., Tsuboi M., He J., et al. Osimertinib in resected EGFR-mutated non-small-cell lung cancer. N Engl J Med. 2020;383(18):1711-1723.
- Soria JC, Ohe Y, Vansteenkiste J, et al. Osimertinib in Untreated EGFR-Mutated Advanced Non-Small-Cell Lung Cancer. N Engl J Med. 2018;378(2):113-125.
- 3. Tagrisso [Prescribing Information]. Wilmington, DE: AstraZeneca, December 2020.
- 4. Ramalingam SS, Reungwetwattana T, Chewaskulyong B, et al. Osimertinib versus standard-of-care EGFR-TKI as first-line treatment in patients with EGFRm advanced NSCLC: FLAURA [abstract] [abstract]. Presented at the ESMO Congress; Madrid. Abstract LBA2 PR
- 5. Vizimpro [Prescribing Information]. New York, NY: Pfizer, September 2018.
- Wu YL., Cheng Y., Zhou X., et al. Dacomitinib versus gefitinib as first-line treatment for patients with EGFR-mutationpositive non-small-cell lung cancer (ARCHER 1050): a randomized, open-label, phase 3 trial. Lancet Oncol 2017, published online September 25, 2017.
- 7. Zhou C, Wu YL, Chen G, et al. Erlotinib versus chemotherapy as first-line treatment for patients with advanced EGFR mutation-positive non-small-cell lung cancer (OPTIMAL, CTONG-0802): a multicentre, open-label, randomised, phase 3 study. Lancet Oncol. 2011;12(8):735-42.

<sup>\*</sup> The Moda Split Fill program is a physician-centric, patient engagement program intended to provide enhanced patient and physician support while accomplishing the goals of minimizing waste and avoiding incremental healthcare costs due to medication intolerance and unexpected change or termination of therapy regimen. Under the Split Fill program, the identified medications are programmed for fills of up to a 14 or 15-day supply for the duration of the first three months (86 or 90 days) of therapy. This program affords additional interactions with a specialty pharmacist, allowing more frequent assessments of side effects and barriers to adherence. Each fill is administered at half of the member cost-share, thereby reducing the economic burden if they must discontinue therapy mid-month.

- 8. Zhou C, Wu YL, Chen G, et al. Final overall survival results from a randomised, phase III study of erlotinib versus chemotherapy as first-line treatment of EGFR mutation-positive advanced non-small-cell lung cancer (OPTIMAL, CTONG-0802). Ann Oncol. 2015;26(9):1877-83.
- 9. Urata Y, Katakami N, Morita S, et al. Randomized Phase III Study Comparing Gefitinib With Erlotinib in Patients With Previously Treated Advanced Lung Adenocarcinoma: WJOG 5108L. J Clin Oncol. 2016;34(27):3248-57.
- 10. Miller VA, Hirsh V, Cadranel J, et al. Afatinib versus placebo for patients with advanced, metastatic non-small-cell lung cancer after failure of erlotinib, gefitinib, or both, and one or two lines of chemotherapy (LUX-Lung 1): a phase 2b/3 randomised trial. Lancet Oncol. 2012;13(5):528-38.
- 11. Park K, Tan EH, O'byrne K, et al. Afatinib versus gefitinib as first-line treatment of patients with EGFR mutation-positive non-small-cell lung cancer (LUX-Lung 7): a phase 2B, open-label, randomised controlled trial. Lancet Oncol. 2016;17(5):577-89.
- 12. Mitsudomi T, Morita S, Yatabe Y, et al. Gefitinib versus cisplatin plus docetaxel in patients with non-small-cell lung cancer harbouring mutations of the epidermal growth factor receptor (WJTOG3405): an open label, randomised phase 3 trial. Lancet Oncol. 2010;11(2):121-8.
- 13. Yang JJ, Zhou Q, Yan HH, et al. A phase III randomised controlled trial of erlotinib vs gefitinib in advanced non-small cell lung cancer with EGFR mutations. Br J Cancer. 2017;116(5):568-574.
- 14. Paz-ares L, Tan EH, O'byrne K, et al. Afatinib versus gefitinib in patients with EGFR mutation-positive advanced non-small-cell lung cancer: overall survival data from the phase IIb LUX-Lung 7 trial. Ann Oncol. 2017;28(2):270-277.
- 15. Moore MJ, Goldstein D, Hamm J, et al. Erlotinib plus gemcitabine compared with gemcitabine alone in patients with advanced pancreatic cancer: a phase III trial of the National Cancer Institute of Canada Clinical Trials Group. J Clin Oncol 2007;25:1960-1966. Available at: <a href="http://www.ncbi.nlm.nih.gov/pubmed/17452677">http://www.ncbi.nlm.nih.gov/pubmed/17452677</a>.
- 16. Singhal N, Kotasek D, Parnis FX. Response to erlotinib in a patient with treatment refractory chordoma. Anticancer Drugs 2009;20(10):953-955
- 17. Gordon MS, Hussey M, Nagle RB, et al. Phase II study of erlotinib in patients with locally advanced or metastatic papillary histology renal cell cancer: SWOG S0317. J Clin Oncol 2009;27:5788-5793. Available at: <a href="http://www.ncbi.nlm.nih.gov/pubmed/19884559">http://www.ncbi.nlm.nih.gov/pubmed/19884559</a>
- 18. Machiels JP, Haddad RI, Fayette J, et al. Afatinib versus methotrexate as second-line treatment in patients with recurrent or metastatic squamous-cell carcinoma of the head and neck progressing on or after platinum-based therapy (LUX-Head & Neck 1): an open-label, randomised phase 3 trial. Lancet Oncol 2015;16:5
- 19. Planchard D, Jänne PA, Cheng Y, et al. Osimertinib with or without Chemotherapy in EGFR-Mutated Advanced NSCLC. N Engl J Med. 2023;389(21):1935-1948.
- 20. Lazcluze (lazertinib) [prescribing information]. Horsham, PA: Janssen Biotech Inc; August 2024.
- 21. National Comprehensive Cancer Network. Non-Small Cell Lung Cancer. NCCN. January 14, 2025. Accessed January 14, 2025. <a href="http://www.nccn.org/professionals/physician\_gls/pdf/nscl.pdf">http://www.nccn.org/professionals/physician\_gls/pdf/nscl.pdf</a>
- 22. Cho BC, Lu S, Felip E, et al. Amivantamab plus Lazertinib in Previously Untreated EGFR-Mutated Advanced NSCLC. N Engl J Med. 2024;391(16):1486-1498.
- 23. Lu S, Ramalingam SS. Osimertinib after Chemoradiotherapy in Stage III EGFR-Mutated NSCLC. Reply. N Engl J Med. 2024;391(16):1555-1556.

#### **Policy Implementation/Update:**

Action and Summary of Changes	Date
Added lazertinib (Lazcluze) to policy and updated QL table to detail specific indications. Included a path to	
coverage for osimertinib (Tagrisso) in combination with platinum-based chemotherapy for first line	02/2025
treatment of NSCLC with exon 19/21 L858R. Added criteria for osimertinib (Tagrisso) in stage III,	02,2020
unresectable, NSCLC with EGFR exon 19/21 mutation, after chemoradiation. Updated format of criteria.	
Added generic erlotinib to QL table	01/2024
Added gefitinib (generic Iressa) to the policy; required step through generic gefitinib prior to use of	07/2023
branded Iressa; updated to match current policy formatting	07/2020
Added supporting evidence around stage IV metastatic disease and metastases.	10/2021
Policy updated to include osimertinib (Tagrisso) indication of early stage, adjuvant treatment to surgical	
resection in NSCLC.	01/2021
Criteria update and policy creation: All EGFR TKI agents combined into one policy, streamline quantity	
limits, renewal criteria, duration or approval upon initial and renewal request. Update Tagrisso criteria to	07/2019
allow for use in the first line setting. Addition of age requirement and prescriber requirement for all agents.	
Gilotrif criteria update: updated criteria to include L861Q, G719X, or S768I mutations and metastatic,	
squamous NSCLC that has progressed after treatment with platinum-based chemotherapy. Due to the	03/2018
statement that afatinib is not recommended as second-line therapy for squamous cell carcinoma from	

National Comprehensive Cancer Network (NCCN), a clinical note has been added to address the request for	
afatinib in members who are diagnosed with squamous NSCLC that has progressed on platinum-based	
chemotherapy.	
Tagrisso criteria update: Include clinical note regarding the Flaura trial and recent NCCN NSCLC Guidelines.	
Also, a route for approval if patient has a contraindication to erlotinib, afatinib and gefitinib.	
Gilotrif criteria update: updated criteria to new format, deleted renal and hepatic function questions, and deleted female contraception questions as this is properly managed by providers	01/2018
	12/2015,
	01/2015,
	09/2013,
	05/2013,
Previous reviews	11/2012,
	03/2012,
	03/2012,
	10/2008,
	04/2007
Criteria created	09/2005



## eplontersen (Wainua™) UMP POLICY



Policy Type: PA/SP Pharmacy Coverage Policy: UMP303

#### Description

Eplontersen (Wainua) is a subcutaneously administered antisense oligonucleotide inhibitor.

#### **Length of Authorization**

Initial: Six monthsRenewal: 12 months

#### **Quantity Limits**

Product Name	Indication	Dosage Form	Quantity Limit
eplontersen	Hereditary transthyretin amyloidosis	45 mg/0.8 mL	0.8mL/28 days
(Wainua)	(hATTR) with polyneuropathy	auto-injector	U.OIIIL/ 28 Udys

#### **Initial Evaluation**

- I. Eplontersen (Wainua) may be considered medically necessary when the following criteria are met:
  - A. Medication is prescribed by, or in consultation with, a neurologist or cardiologist; AND
  - B. Member is 18 years of age or older; AND
  - C. Medication is not used in combination with any other TTR silencer therapy (i.e., inotersen (Tegsedi), patisiran (Onpattro), tafamidis meglumine (Vyndaqel)); **AND**
  - D. A diagnosis of hereditary transthyretin amyloidosis (hATTR) with polyneuropathy confirmed by:
    - 1. Documentation of amyloid deposit via biopsy; AND
    - Documentation of transthyretin variant (TTR mutation) by genotyping (e.g., V30M); AND;
    - 3. Confirmation of one of the following baseline measures:
      - i. A baseline polyneuropathy disability (PND) score less than, or equal to, IIIb; OR
      - ii. A baseline Coutinho stage score less than, or equal to, two; AND
  - E. Presence of clinical signs and symptoms of the disease (e.g., peripheral sensorimotor polyneuropathy, autonomic neuropathy, motor disability, etc.); **AND**
  - F. Member has not received or is not anticipating a liver transplant; AND
  - G. Member does <u>not</u> have New York Heart Association (NYHA) functional class ≥ III heart failure
- II. Eplontersen (Wainua) is considered <u>investigational</u> when used for all other conditions, including but <u>not limited to</u>:
  - A. Cardiac amyloidosis due to wild-type or mutant TTR.
  - B. Transthyretin amyloidosis of the wild-type origin (ATTRwt)
  - C. Pediatrics and adolescents under the age of 18 years old



D. When used in combination with other TTR silencer therapy (i.e., inotersen (Tegsedi), patisiran (Onpattro), tafamidis meglumine (Vyndaqel)).

#### **Renewal Evaluation**

- I. Member has received a previous prior authorization approval for this agent through this health plan or has been established on therapy from a previous health plan; **AND**
- II. Member is not continuing therapy based off being established on therapy through samples, manufacturer coupons, or otherwise. If they have, initial policy criteria must be met for the member to qualify for renewal evaluation through this health plan; **AND**
- III. Documentation that the patient has experienced a positive clinical response to eplontersen (Wainua) (e.g., improved neurologic impairment, motor function, quality of life, slowing of disease progression, etc.); AND
- IV. Continued confirmation of one of the following:
  - A. Polyneuropathy disability (PND) score less than or equal to stage IIIb; OR
  - B. Coutinho stage score less than or equal to two; AND
- V. Eplontersen (Wainua) will not be used in combination with other with other therapies for hATTR (i.e., patisiran (Onpattro) or tafamidis meglumine (Vyndaqel); AND
- VI. Member has not received or is not anticipating a liver transplant; AND
- VII. Member does <u>not</u> have New York Heart Association (NYHA) functional class ≥ III heart failure

#### **Supporting Evidence**

- I. Hereditary transthyretin amyloidosis (hATTR) with polyneuropathy is a rare, inherited disease that occurs due to mutations in the gene encoding transthyretin (TTR). Inherited mutations of the TRR gene are categorized into two main phenotypes: ATTRv with polyneuropathy (ATTRv-PN) and ATTRv with cardiomyopathy (ATTRv-CM). Eplontersen (Wainua) is currently approved for ATTRv-PN only.
- II. Hereditary transthyretin amyloidosis is a systemic, progressively debilitating, and fatal disease caused by the misfolding, deposition, and accumulation of transthyretin (TTR) amyloid fibrils in multiple organs. Clinical course is variable and typically includes increased multiorgan involvement with progression of disease. Median survival is about ten years from disease onset. The goals of treatment include preventing disease progression, treating multiorgan involvement, reducing function loss, and preserving quality of life.
- III. Eplontersen (Wainua) was studied in a Phase 3, multicenter, open-label, randomized, 6:1, historical placebo-controlled trial consisting of 144 subjects (NEURO-TTRansform study). Subjects included in the interim analysis had stage one or two ATTRv-PN (defined by either Coutinho staging or polyneuropathy disability [PND] score). Participants were excluded if they had received previous treatment with TRR silencers or had previously undergone a liver transplant. The mean subject age was 53 years, the majority being male, with V30M genetic mutation, stage one ATTRv-PN, less severe mobility at baseline, of non-US geographical region, and of the mixed cardiomyopathy phenotype.
- IV. There are currently no official evidence-based guidelines specifically for the diagnosis of ATTRv-PN in the U.S. The American College of Cardiology (ACC) 2023 guidelines recommend diagnosis of ATTRv with a cardiologist as the designated primary clinician. The American Heart Association



- (AHA) 2020 guidelines also recommend diagnosis and treatment under either a neurologist or cardiologist.
- V. Safety and efficacy of eplontersen (Wainua) use in patients under the age of 18 has not been well-established. There is currently a lack of sufficient evidence or additional scientific literature to support the use of eplontersen (Wainua) in members under 18 years of age.
- VI. Safety and efficacy of using eplontersen (Wainua) in combination with other TTR silencer therapies for hATTR (i.e., patisiran (Onpattro) or tafamidis meglumine (Vyndaqel) has not been studied. There is currently a lack of sufficient evidence or additional scientific literature to support the use of eplontersen (Wainua) in combination with other TTR silencer therapy.
- VII. The American Heart Association (AHA) and American College of Cardiology (ACC) guideline recommendations for the diagnosis of amyloidosis are specific for the cardiomyopathy phenotype. The Journal of Neurology (2020) offers expert consensus recommendations specifically for the diagnosis of ATTRv-PN. Diagnosis of the hereditary form of ATTR requires deoxyribonucleic acid (DNA) sequencing and a biopsy. Deoxyribonucleic acid sequencing reveals the TTR gene mutation indicative of hereditary versus wild-type forms of ATTR. A biopsy is required to detect the presence of amyloid fibrils. Deoxyribonucleic acid sequencing and biopsy results are definitive for confirmation of hATTR. Eplontersen (Wainua) is not FDA-indicated for use in wild-type amyloidosis.
- VIII. The Journal of Neurology recommends staging of ATTRv-PN with either the Coutinho staging score or the polyneuropathy disability (PND) staging score to assess for mobility, ambulation, and neuropathy severity. The NEURO-TTRansform study only included subjects that had earlier, less severe forms of ATTRv-PN (defined by either Coutinho staging 1 or 2, or polyneuropathy disability [PND] score ≤IIIb). Patients with more severe staging of ATTRv-PN were excluded. There is currently lack of sufficient evidence to support the safety and efficacy of eplontersen (Wainua) in patients with more severe forms of disease.
- IX. Symptoms of ATTRv-PN commonly start with lower limb impairment, orthostatic hypotension, and gastrointestinal disturbances, but later lead to progressive muscle wasting, central nervous system dysfunction, renal impairment, and increasingly substantial functional impairment.
- X. Studies suggest that orthotopic liver transplantation causes prompt replacement of variant transthyretin by the donor wild type in the plasma. The NEURO-TTRansform study excluded patients who had previously received a liver transplant or are anticipating liver transplant within one year of screening. There is currently insufficient evidence to evaluate the efficacy of eplontersen (Wainua) in treatment of patients who are refractory to or anticipating liver transplant. Phase 3 trials studying the safety and efficacy of TTR silencer therapy in this disease space also exclude patients with prior or anticipated liver transplant.
- XI. The NEURO-TTRansform study excluded patients who had a New York Hearth Association (NYHA) functional classification score of ≥ III heart failure. There is currently insufficient evidence to support the efficacy and safety of eplontersen (Wainua) in the treatment of patients who have more severe cardiovascular disease. According to ACC 2023 guidelines, "...patients with advanced [cardiac disease], treatment aimed at TTR stabilization is unlikely to be of significant benefit.".

#### **Investigational or Not Medically Necessary Uses**

- I. Eplontersen (Wainua) has not been FDA-approved, or sufficiently studied for safety and efficacy for the conditions or settings listed below:
  - A. Cardiac amyloidosis due to wild-type or mutant TTR



- i. Eplontersen (Wainua) in the cardiac amyloidosis setting (sans polyneuropathy involvement) is currently under investigation in a Phase 3, multicenter, double-blinded study (CARDIO-TTRansform trial). It is currently in the active study phase, estimated to be completed in June of 2025.
- B. Transthyretin amyloidosis of the wild-type origin (ATTRwt)
  - i. Pivotal trials leading to FDA approval of eplontersen (Wainua) were specifically in the hereditary transthyretin-mediated amyloidosis setting. Wild-type TTR is not considered hereditary. There are currently no ongoing or active trials to study the use of eplontersen (Wainua) in the non-hereditary disease space. There is currently a lack of sufficient evidence or additional scientific literature to support the use of eplontersen (Wainua) for ATTRwt.
- C. Pediatrics and adolescents under the age of 18 years old
  - i. There are currently no ongoing or active trials to study the use of eplontersen (Wainua) in pediatric patients less than 18 years of age. There is currently a lack of sufficient evidence or additional scientific literature to support the use of eplontersen (Wainua) in members less than 18 years of age.
- D. Use of eplontersen (Wainua) in combination with other TTR silencer therapy (i.e., inotersen (Tegsedi), patisiran (Onpattro), tafamidis meglumine (Vyndagel)).
  - There are currently no ongoing or active trials to study the use of eplontersen (Wainua) in combination with other TTR silencer therapy. There is currently a lack of additional scientific literature to support the use of eplontersen (Wainua) in combination with other TTR silencers.

#### References

- 1. Approved eplontersen (Wainua) Dossier. AstraZeneca. December, 2023.
- 2. WAINUA. Prescribing information. Astrazeneca Pharmaceuticals LP; 2023
- 3. Coelho, Teresa et al. "Eplontersen for Hereditary Transthyretin Amyloidosis With Polyneuropathy." JAMA vol. 330,15 (2023): 1448-1458.
- 4. Writing Committee et al. "2023 ACC Expert Consensus Decision Pathway on Comprehensive Multidisciplinary Care for the Patient With Cardiac Amyloidosis: A Report of the American College of Cardiology Solution Set Oversight Committee." Journal of the American College of Cardiology vol. 81,11 (2023): 1076-1126. doi:10.1016/j.jacc.2022.11.022
- 5. Kittleson, Michelle M et al. "Cardiac Amyloidosis: Evolving Diagnosis and Management: A Scientific Statement From the American Heart Association." Circulation vol. 142,1 (2020): e7-e22.
- 6. Adams, David et al. "Expert consensus recommendations to improve diagnosis of ATTR amyloidosis with polyneuropathy." Journal of neurology vol. 268,6 (2021): 2109-2122. doi:10.1007/s00415-019-09688-0
- Luigetti, Marco et al. "Diagnosis and Treatment of Hereditary Transthyretin Amyloidosis (hATTR)
   Polyneuropathy: Current Perspectives on Improving Patient Care." Therapeutics and clinical risk management vol. 16 109-123. 21 Feb. 2020
- Vélez-Santamaría, Valentina et al. "Hereditary Transthyretin Amyloidosis with Polyneuropathy: Monitoring and Management." International journal of general medicine vol. 15 8677-8684. 20 Dec. 2022, doi:10.2147/IJGM.S338430

#### **Related Policies**

Policies listed below may be related to the current policy. Related policies are identified based on similar indications, similar mechanisms of action, and/or if a drug in this policy is also referenced in the related policy.

Policy Name	Disease state
inotersen (TEGSEDI®)	Hereditary transthyretin-mediated amyloidosis with polyneuropathy



tafamidis meglumine (Vyndaqel®);	Cardiomyopathy of wide type (ATTRwt-CM);
tafamidis (Vyndamax™)	Hereditary transthyretin-mediated amyloidosis (hATTR-CM)

#### Policy Implementation/Update:

Action and Summary of Changes	Date
Policy created	05/2024



## erdafitinib (Balversa™) UMP POLICY



Policy Type: PA/SP Pharmacy Coverage Policy: UMP031

Split Fill Management\*

#### Description

Erdafitinib (Balversa) is an oral kinase inhibitor that inhibits enzymatic activity of FGFR 1-4.

#### **Length of Authorization**

Initial: Three months, split fill

Renewal: 12 months

#### **Quantity limits**

Product Name	Dosage Form	Indication	Quantity Limit*	DDID
	3 mg tablets	Advanced or metastatic urothelial carcinoma FGFR3 or FGFR2 genetic alteration, second-line after platinum therapy progression	Maintenance: 90 tablets/30 days	206400
erdafitinib (Balversa)	4 mg tablets		Initial: 28 tablets per 14-day supply for one fill Maintenance: 60 tablets/30 days	206401
	5 mg tablets		Maintenance: 30 tablets/30 days	206402

<sup>\*</sup>Total daily dose should not exceed 9 mg per day. This may be achieved by 5 mg plus 4 mg, or by three 3mg tablets.

#### **Initial Evaluation**

- I. Erdafitinib (Balversa) may be considered medically necessary when the following criteria are met:
  - A. Member is 18 years of age or older; AND
  - B. The medication is prescribed by or in consultation with an oncologist or urologist; AND
  - C. Not to be used in combination with other oncolytic medications (i.e., must be used as a monotherapy for the conditions listed below); **AND**
  - D. The provider attests that the member will be treated with a maximum of 8 mg per day for at least two weeks to assess for tolerability before considering a total daily dose of 9 mg per day; **AND**
  - E. A diagnosis of urothelial carcinoma when the following are met:
    - 1. Disease is considered advanced or metastatic; AND
    - 2. Genetic alteration is FGFR3 point mutation or fusion as detected by an FDA-approved test; AND (one of i or ii)
      - i. The member has previously progressed during or following at least one line of prior platinum-containing chemotherapy (e.g., cisplatin, carboplatin); **OR**



- ii. The member previously progressed during or following neoadjuvant or adjuvant platinum-containing chemotherapy (e.g., cisplatin, carboplatin);

  AND
  - a. The platinum-containing chemotherapy was administered within the last 12 months
- II. Erdafitinib (Balversa) is considered <u>not medically necessary</u> when criteria above are not met and/or when used for:
  - A. Urothelial carcinoma that has FGFR2 genetic alteration (e.g., fusion or point mutation)
- III. Erdafitinib (Balversa) is considered <u>investigational</u> when used for all other conditions, including, but not limited to:
  - A. Urothelial carcinoma prior to the advanced or metastatic setting
  - B. Urothelial carcinoma without FGFR mutation, or without previous treatment with platinum-based chemotherapy
  - C. For urothelial carcinoma, or otherwise, treatment with a dose greater than 9 mg per day
  - D. Conditions outside of urothelial carcinoma (e.g., Non-Hodgkin Lymphoma, gliomas, osteosarcoma, histiocytosis, soft tissue sarcoma, etc.)

#### **Renewal Evaluation**

- I. The medication is prescribed by, or in consultation with, an oncologist or urologist; AND
- II. The medication is not used in combination with other oncolytic medications (i.e., erdafitinib [Balversa] is used as monotherapy); **AND**
- III. Tumor response is documented with stabilization of disease or decrease in size of tumor or tumor spread; **AND**
- IV. The member has an absence of unacceptable toxicity from the drug (e.g., ophthalmic disturbances, hyperphosphatemia).

#### **Supporting Evidence**

- I. Erdafitinib (Balversa) was evaluated in one, single-arm, open-label trial. Eighty-seven subjects (n=87) had advanced or metastatic urothelial carcinoma with FGFR2 or FGFR3 genetic alterations. Additionally, subjects must have progressed on or after at least one line of prior platinum-containing chemotherapy. This included those that had received neoadjuvant or adjuvant platinum-containing chemotherapy in the past 12 months.
- II. No pediatric patients were included in the trial. Subjects assessed were between the ages of 36 and 87. Ninety-seven percent of subjects had received prior cisplatin or carboplatin, and 10% had received both. Twenty-four percent of subjects had received prior anti-PD-L1/PD-1 therapy (immunotherapy). No concomitant oncolytic medications were allowed during the trial.
- III. The study assessed for objective response rate (ORR), including both partial and complete response (PR and CR), and duration of response (DoR). Thirty-two percent of subjects met the ORR (2 patients showed CR), and the median duration of response was 5.4 months.
- IV. High rates of dose-reduction and dose-interruption were observed, at 53% and 68% respectively. Serious adverse events including, but not limited to, ophthalmic disturbances, hyperphosphatemia, and fatal myocardial infarction, occurred during the trial (1-20%).

#### **Investigational or Not Medically Necessary Uses**

- I. The pivotal trial evaluated for the FDA-approved indication of urothelial carcinoma included six patients with a FGFR**2** fusion genetic alteration, and no patients that had FGFR**2** point mutation. None of these six patients showed an ORR on or after treatment with erdafitinib (Balversa). As of April 2019, there is no evidence that this population has responded to therapy.
- II. Currently, the available outcomes data for erdafitinib (Balversa) was based on a maximum dose of 9 mg per day. No subjects were on concurrent oncolytic therapies. All subjects were verified to be with FGFR-mutation, and with advanced or metastatic urothelial carcinoma. Safety and efficacy outcomes in patients not previously progressed on or after platinum-containing chemotherapy is unknown at the time of this writing.
- III. Erdafitinib (Balversa) is currently in clinical trials for a variety of other conditions (e.g, Non-Hodgkin Lymphoma, gliomas, osteosarcoma, histiocytosis, soft tissue sarcoma, etc.).

\*The Moda Split Fill program is a physician-centric, patient engagement program intended to provide enhanced patient and physician support while accomplishing the goals of minimizing waste and avoiding incremental healthcare costs due to medication intolerance and unexpected change or termination of therapy regimen. Under the Split Fill program, the identified medications are programmed for fills of up to a 14 or 15-day supply for the duration of the first three months (86 or 90 days) of therapy. This program affords additional interactions with a specialty pharmacist, allowing more frequent assessments of side effects and barriers to adherence. Each fill is administered at half of the member cost-share, thereby reducing the economic burden if they must discontinue therapy mid-month.

#### References

- 1. Balversa {Prescribing Information]. Janssen Pharmaceutical Companies: Horsham, PA. April 2019.
- National Comprehensive Cancer Network. NCCN Guidelines: Bladder Cancer V3.2019. Available at <a href="https://www.nccn.org/professionals/physician\_gls/default.aspx">https://www.nccn.org/professionals/physician\_gls/default.aspx</a>. Updated April 23, 2019. Accessed April 29, 2019.
- UpToDate. Overview of the initial approach and management of urothelial bladder cancer. Lerner S.P., Raghavan D. March 2019. Available at: <a href="https://www.uptodate.com/contents/overview-of-the-initial-approach-and-management-of-urothelial-bladder-cancer?search-urothelial-bladder-cancer?search-urothelial-20carcinoma&source-search result&selectedTitle=1~82&usage type=default&displa</a>
- 4. FDA News Release. FDA approved first targeted therapy for metastatic bladder cancer. April 12, 2019. Available at: <a href="https://www.fda.gov/news-events/press-announcements/fda-approves-first-targeted-therapy-metastatic-bladder-cancer">https://www.fda.gov/news-events/press-announcements/fda-approves-first-targeted-therapy-metastatic-bladder-cancer</a>. Accessed on April 29, 2019.
- U.S. National Library of Medicine Clinical Trials. An efficacy and safety study of JNJ-42756493 in participants with urothelial cancer. Clinicaltrials.gov. Last updated March 29, 2019. Available at: <a href="https://clinicaltrials.gov/ct2/show/NCT02365597">https://clinicaltrials.gov/ct2/show/NCT02365597</a>. Accessed on April 29, 2019.

#### Policy Implementation/Update:

y rank=1. Accessed April 29, 2019.

Date Created	April 2019
Date Effective	August 2019
Last Updated	
Last Reviewed	

Action and Summary of Changes	Date



# Erythropoiesis Stimulating Agents (Procrit®, Epogen®, Retacrit™, Aranesp®) UMP POLICY



Policy Type: PA/SP Pharmacy Coverage Policy: UMP124

#### **Description**

Epoetin alfa (Retacrit, Procrit, Epogen) is a glycoprotein that stimulates red blood cell production, whereas, darbepoetin alfa (Aranesp) stimulates erythropoiesis by the same mechanism as endogenous erythropoietin.

#### **Length of Authorization**

#### Initial and Renewal:

Epoetin alfa (Procrit, Epogen):

- Chronic kidney disease with or without dialysis Three months
- Cancer chemotherapy 12 months
- Anemia due to zidovudine therapy 12 months
- Allogeneic blood transfusion in surgery patients 14-days

#### **Quantity Limits**

Product Name	Dosage Form	Indication	Quantity Limit
	25 mcg/mL vial		
	40 mcg/mL vial		
	60 mcg/mL vial		
	100 mcg/mL vial		
	150 mcg/mL vial		
	200 mcg/0.75 mL vial		
darbepoetin alfa	10 mcg/0.4 mL syringe	Chronic Kidney Disease	4 vials/syringes per 30
(Aranesp)	25 mcg/0.42 mL syringe	With or Without Dialysis;	days
(Aranesp)	40 mcg/0.4 mL syringe	Cancer chemotherapy	uays
	60 mcg/0.3 mL syringe		
	100 mcg/0.5 syringe		
	150 mcg/0.3 syringe		
	200 mcg/0.4 mL syringe		
	300 mcg/0.6 mL syringe		
	500 mcg/mL syringe		
	2000 units/mL vial	Chronic Kidney Disease	
	3000 units/mL vial	With or Without Dialysis;	2,000U, 3,000U, 4,000U
epoetin alfa	4000 units/mL vial	Cancer chemotherapy;	and 10,000U vials: 12
(Retacrit)	10000 units/mL vial	Anemia due to	vials per 30 days
		zidovudine therapy;	20,000U and 40,000U
	40000 units/mL vial	Allogeneic blood	vials: 4 vials per 30 days
		transfusion	
epoetin alfa	2000 units/mL vial	Chronic Kidney Disease	2,000U, 3,000U, 4,000U
(Procrit)	3000 units/mL vial	With or Without Dialysis;	and 10,000U vials: 12
(	4000 units/mL vial	111111 01 1111110 010 2101 (010)	vials per 30 days



	10000 units/mL vial	Cancer chemotherapy;	20,000U and 40,000U
20000 units/mL vial		Anemia due to	vials: 4 vials per 30 days
	20000 units/2 mL vial	zidovudine therapy;	
	40000 units/mL vial	Allogeneic blood	
		transfusion	
	2000 units/mL vial	Chronic Kidney Disease	
epoetin alfa (Epogen)	3000 units/mL vial	With or Without Dialysis;	2,000U, 3,000U, 4,000U
	4000 units/mL vial	Cancer chemotherapy;	and 10,000U vials: 12
	10000 units/mL vial	Anemia due to	vials per 30 days
	20000 units/mL vial	zidovudine therapy;	20,000U and 40,000U
	20000 units/2 mL vial	Allogeneic blood	vials: 4 vials per 30 days
		transfusion	

#### **Initial Evaluation**

Epoetin alfa (Retacrit) and darbepoetin alfa (Aranesp) are both preferred erythropoiesisstimulating agent (ESA) products.

- There is no prior authorization required for epoetin alfa (Retacrit) or darbepoetin alfa (Aranesp) unless requesting above the quantity limit noted above.
- I. **Epoetin alfa (Procrit, Epogen)** may be considered medically necessary when the following criteria below are met:
  - A. Lab values are obtained within 30 days of administration (unless otherwise indicated); AND
  - B. Prior to initiation of therapy, member should have adequate iron stores as demonstrated by serum ferritin  $\geq$  100 ng/mL (mcg/L) and transferrin saturation (TSAT)  $\geq$  20%; **AND**
  - C. Upon initiation of therapy Hemoglobin (Hb) is < 10 g/dL and/or Hematocrit (Hct) < 30% (unless otherwise specified); **AND**
  - D. A diagnosis of one of the following when the request is for **epoetin alfa (Procrit, Epogen)**:
    - 1. Anemia secondary to myelodysplastic syndrome (MDS); AND
      - i. Member has an endogenous serum erythropoietin level of ≤ 500 mUnits/mL; AND
      - ii. Member has lower risk disease [i.e. defined as IPSS-R (Very Low, Low, Intermediate), IPSS (Low/Intermediate-1), WPSS (Very Low, Low, Intermediate)]; AND
        - a. Used for treatment of symptomatic anemia, as an alternative to lenalidomide, in members with del(5g); **OR**
        - Used for treatment of symptomatic anemia in members <u>without</u> del(5q); AND
          - i. Member has ring sideroblasts < 15% and used as a single agent OR in combination with lenalidomide in members who have failed single agent therapy; OR
          - ii. Member has ring sideroblasts ≥ 15% and used in combination with a granulocyte-colony stimulating factor (G-CSF); AND



- iii. Treatment with epoetin alfa (Retacrit) or darbepoetin alfa (Aranesp) has been ineffective, not tolerated, or is contraindicated; **OR**
- 2. Anemia secondary to Myeloproliferative Neoplasms (MPN) Myelofibrosis; AND
  - Member has an endogenous serum erythropoietin level of < 500 mUnits/mL; AND</li>
  - ii. Treatment with epoetin alfa (Retacrit) or darbepoetin alfa (Aranesp) has been ineffective, not tolerated, or is contraindicated; **OR**
- 3. Anemia secondary to chemotherapy treatment; AND
  - i. Member is receiving concomitant myelosuppressive chemotherapy; AND
  - ii. Chemotherapy treatment plan is <u>not</u> intended to cure the disease (i.e. palliative chemotherapy); **AND**
  - iii. There are a minimum of <u>two additional</u> months of planned chemotherapy; **AND**
  - iv. Treatment with epoetin alfa (Retacrit) or darbepoetin alfa (Aranesp) has been ineffective, not tolerated, or is contraindicated; **OR**
- 4. Anemia secondary to chronic kidney disease; AND
  - i. Member is at least one month of age or older; AND
  - ii. Treatment with epoetin alfa (Retacrit) or darbepoetin alfa (Aranesp) has been ineffective, not tolerated, or is contraindicated; **OR**
- 5. Anemia secondary to rheumatoid arthritis; AND
  - i. Treatment with epoetin alfa (Retacrit) has been ineffective, not tolerated, or is contraindicated; **OR**
- 6. Anemia secondary to zidovudine treated, HIV-infected members; AND
  - i. Member has an endogenous serum erythropoietin level of < 500 mUnits/mL; AND</li>
  - ii. Member is receiving zidovudine administered at ≤ 4200 mg/week; AND
  - iii. Treatment with epoetin alfa (Retacrit) has been ineffective, not tolerated, or is contraindicated; **OR**
- 7. Reduction of allogenic blood transfusions in elective, non-cardiac, non-vascular surgery; AND
  - i. Hemoglobin (Hb) between 10 g/dL and 13 g/dL and/or Hematocrit (Hct) between 30% and 39%; AND
  - ii. Member is at high-risk of blood-loss from surgery that is elective, non-cardiac and non-vascular; **AND**
  - iii. Member is unwilling or unable to participate in an autologous blood donation program prior to surgery; **AND**
  - iv. Treatment with epoetin alfa (Retacrit) has been ineffective, not tolerated, or is contraindicated
- II. Darbepoetin alfa (Aranesp), epoetin alfa (Procrit, Epogen) are considered <u>investigational</u> when used for all other conditions.

#### **Renewal Evaluation**

- I. Lab values are obtained within <u>30 days</u> of the date of administration (unless otherwise indicated); **AND**
- II. Adequate iron stores as demonstrated by serum ferritin  $\geq$  100 ng/mL (mcg/L) and transferrin saturation (TSAT)  $\geq$  20% measured within the previous 3 months; **AND**
- III. Documentation of continued need for therapy indicated by Hemoglobin (Hb) and/or Hematocrit (Hct) as follows:

Indication	Hb and/or Hct Response
Anemia secondary to myelodysplastic	Hemoglobin (Hb) <12 g/dL and/or Hematocrit
syndrome (MDS)	(Hct) <36%
Anemia secondary to myeloproliferative	Hemoglobin (Hb) <10 g/dL and/or Hematocrit
neoplasms (MF, post-PV myelofibrosis, post-	(Hct) <30%
ET myelofibrosis)	
Reduction of allogeneic blood transfusions in	Hemoglobin(Hb) between 10 g/dL and 13
elective, non-cardiac, non-vascular surgery	g/dL and/or Hematocrit(Hct) between 30%
	and 39%
Anemia secondary to chemotherapy	Hemoglobin (Hb) <10 g/dL and/or Hematocrit
treatment	(Hct) < 30%
Anemia secondary to zidovudine treated,	Hemoglobin (Hb)< 12 g/dL and/or Hematocrit
HIV-infected patients	(Hct) < 36%;
Anemia secondary to chronic kidney disease	Pediatric patients: Hemoglobin (Hb) < 12 g/dL
	and/or Hematocrit (Hct) < 36%
	Adults: Hemoglobin (Hb) < 11 g/dL and/or
	Hematocrit (Hct) < 33%
All other indications	Hemoglobin (Hb) < 11 g/dL and/or
	Hematocrit (Hct) < 33%

#### References

- 1. Procrit [package insert]. Horsham, PA; Janssen, LP; July 2018.
- 2. Epogen [package insert]. Thousand Oaks, CA; Amgen, Inc; July 2018.
- 3. Aranesp [package insert] Thousand Oaks, CA; Amgen Inc; January 2019
- Younossi ZM, Nader FH, Bai C, et al. A phase II dose finding study of darbepoetin alpha and filgrastim for the management of anaemia and neutropenia in chronic hepatitis C treatment. Journal of Viral Hepatitis 2008; 15(5):370-8
- 5. Cervantes F, Alvarez-Laran A, Hernandez-Boluda JC, et al. Darbepoetin-alpha for the anaemia of myelofibrosis with myeloid metaplasia. British Journal of Haematology, 134: 184–186. doi:10.1111/j.1365-2141.2006.06142.x
- 6. Peeters, HR, Jongen-Lavrencic, M, Vreugdenhil, G, Swaak, AJ. Effect of recombinant human erythropoietin on anaemia and disease activity in patients with rheumatoid arthritis and anaemia of chronic disease: a randomized placebo controlled double blind 52 weeks clinical trial. Ann Rhem Dis 1996; 55:739
- 7. Pincus T, Olsen NJ, Russell IJ, et al. Multicenter study of recombinant human erythropoietin in correction of anemia in rheumatoid arthritis. Am J Med 1990; 89:161-8.
- 8. Saag, MS, Bowers, P, Leitz, GJ, Levine, AM. Once-weekly epoetin alfa improves quality of life and increases hemoglobin in anemic HIV+ patients. AIDS Res Hum Retroviruses 2004; 20:1037.
- 9. Grossman, HA, Goon, B, Bowers, P, Leitz, G. Once-weekly epoetin alfa dosing is as effective as three times-weekly dosing in increasing hemoglobin levels and is associated with improved quality of life in anemic HIV-infected patients. J Acquir Immune Defic Syndr 2003; 34:368.

- 10. Cervantes F, Alvarez-Laran A, Hernandez-Boluda JC, et al. Erythropoietin treatment of the anaemia of myelofibrosis with myeloid metaplasia: results in 20 patients and review of the literature. British Journal of Haematology, 127: 399–403. doi:10.1111/j.1365-2141.2004.05229.x
- 11. Shaffer CL, Ransom JL. Current and theoretical considerations of erythropoietin use in anemia of bronchopulmonary dysplasia. J of Pediatric Pharmacy Practice 1996; 1:23-29
- 12. Reiter PD, Rosenberg AA, Valuck RJ. Factors associated with successful epoetin alfa therapy in premature infants. Ann Pharmacother 2000; 34:433-439.

#### Policy Implementation/Update:

Action and Summary of Changes	Date
Removed 300mcg vial from QL table	
Added Aranesp as a preferred product not requiring prior authorization; Updated formatting to align with current process;	08/2022
Updated renewal section criteria point III to read as "Documentation of continued need for therapy indicated by Hemoglobin (Hb) and/or Hematocrit (Hct) as follows:".	
<ul> <li>Transitioned to policy format</li> <li>Added language regarding preferred product, Retacrit and removal of PA requirement</li> <li>Aligned criteria with medical benefit for consistency across benefits, which included clarifying initial requirements (e.g. labs obtained within 30 days, adequate iron stores, Hg/Hct levels)</li> <li>Added coverage criteria for anemia associated with rheumatoid arthritis, anemia secondary to MDS, and anemia secondary to myelofibrosis</li> <li>Added specific renewal criteria</li> </ul>	12/2019
Previous reviews	10/2018, 11/2012, 08/2012
Policy created	



### esketamine (Spravato™) UMP POLICY



### Policy Type: PA/SP Pharmacy Coverage Policy: UMP026

#### **Description**

Esketamine (Spravato) is an intranasal N-methyl-D-aspartate (NMDA) receptor antagonist. The mechanism by which esketamine (Spravato) exerts its antidepressant effect is unknown.

#### **Length of Authorization**

Treatment resistant depression (TRD)

Initial: Six monthsRenewal: 12 months

 Depressive symptoms in adults with major depressive disorder (MDD) with acute suicidal ideation or behavior

Initial: Four weeks

Renewal: Cannot be renewed

#### **Quantity limits**

<b>Product Name</b>	Indication	Dosage Form	Quantity Limit*
	Treatment resistant	56 mg dose kit	<ul> <li>Initial:</li> <li>PA #1: 24 devices per 28 days</li> <li>PA #2 (maintenance dosing): 12</li> </ul>
	depression (TRD), in conjunction with an oral antidepressant	84 mg dose kit	devices per 28 days* for the remaining five months  Renewal: 12 devices per 28 days*
esketamine (Spravato)	Depressive symptoms in adults with major depressive disorder (MDD) with	56 mg dose kit	
	acute suicidal ideation or behavior, in conjunction with an oral antidepressant	84 mg dose kit	24 devices per 28 days

<sup>\*</sup>Allows for 56mg or 84mg at weekly or every other week dosing.

#### **Initial Evaluation**

- Esketamine (Spravato) may be considered medically necessary when the following criteria below are met:
  - A. Member is between 18 and 64 years of age; AND
  - B. Medication is prescribed by, or in consultation with, a psychiatrist; AND
  - C. Member does **not** have a current or prior Diagnostic and Statistical Manual of Mental Disorders (DSM-5) diagnosis of:



- 1. Concomitant psychotic disorder; OR
- 2. Major depressive disorder (MDD) with psychosis; OR
- 3. Bipolar or related disorders (confirmed by the MINI); OR
- 4. Obsessive compulsive disorder (current episode only); **OR**
- 5. Intellectual disability; OR
- 6. Personality disorder; AND
- The member does <u>not</u> have a contraindication to and has <u>not</u> previously failed ketamine;
   AND
- E. Documentation of ongoing use of an antidepressant to be used concurrently with esketamine (Spravato); **AND**
- F. A diagnosis of **Treatment Resistant Depression (TRD)** when the following are met:
  - Diagnosis of Major Depressive Disorder (MDD) was made following Diagnostic and Statistical Manual of Mental Disorders (DSM-5) diagnostic criteria; AND
    - i. Member is experiencing a persistent MDD episode, the duration of which must be greater than, or equal to, two years; **OR**
    - ii. Member is experiencing recurrent MDD (an interval of at least two consecutive months between separate episodes during which criteria are not met for a major depressive episode); AND
  - 2. Documentation of baseline assessment [e.g. Montgomery-Åsberg Depression Rating Scale (MADRS), Hamilton Rating Scale for Depression (HAM-D), Nine-Item Patient Health Questionnaire (PHQ-9), Sheehan Disability Scale (SDS)]; **AND**
  - 3. Treatment with <u>ALL</u> of the following has been ineffective, contraindicated, or not tolerated in the treatment of the current episode:
    - i. Psychotherapy in conjunction with antidepressant treatment [e.g. cognitive-behavioral therapy (CBT), interpersonal psychotherapy (IPT), problem-solving therapy (PST) etc.]; AND
    - ii. At least four antidepressants from two or more different classes (i.e. SSRI, SNRI, TCA, MAO) at an optimized dose for at least 8 weeks; AND
    - iii. Augmentation with an atypical antipsychotic (i.e. olanzapine, aripiprazole) or lithium; **AND**
  - 4. Treatment with electroconvulsive therapy (ECT) <u>or</u> repetitive transcranial magnetic stimulation (rTMS) has been ineffective, contraindicated, or not tolerated; **OR** 
    - i. Member has documentation of contraindication to BOTH; OR
- G. A diagnosis of depressive symptoms with major depressive disorder (MDD) with acute suicidal ideation or behavior when the following are met:
  - Member has a severe depressive episode (cannot care for self, participate in life, has persistent thoughts of hopelessness, persistent sad, anxious or "empty" mood, thoughts of suicide); AND
  - 2. Provider attests that without esketamine (Spravato), member may require an emergency department (ED) visit or an inpatient psychiatric hospitalization in the next 24-48 hours.
- II. Esketamine (Spravato) is considered <u>not medically necessary</u> when criteria above are not met and/or when used for treatment resistant depression in members 65 years of age or older.

- III. Esketamine (Spravato) is considered <u>investigational</u> when used for all other conditions, including but not limited to:
  - A. Pain management
  - B. Anesthesia

#### **Renewal Evaluation**

- I. Member has received a previous prior authorization approval for this agent through this health plan; **AND**
- II. Member is not continuing therapy based off being established on therapy through samples, manufacturer coupons, or otherwise. Initial policy criteria must be met for the member to qualify for renewal evaluation through this health plan; AND
- III. Documentation of improvement from baseline assessment (e.g., PHQ-9, Clinically Useful Depression Outcome Scale, Quick Inventory of Depressive Symptomatology-Self Report 16 Item, MADRS, HAM-D) by 50% or more, indicating clinical benefit for treatment resistant depression;
  OR
  - A. Documentation attesting member is in remission (MADRS total score ≤12, HRSD or HAM-D score less than 10, PHQ-9 score less than 5 or SDS score of less than 6 at day 28,); AND
- IV. Documentation of ongoing use of an oral antidepressant; AND
- V. Provider attests that member is utilizing the least frequent dosing to maintain disease response and/or remission

#### **Supporting Evidence**

- I. Clinical trials showing statistical significance in clinical outcomes had a population aged between 18-64 years of age. TRANSFORM-3 evaluated patients 65 years and older and outcomes were found to be not statistically significant. There are current ongoing clinical trials to further evaluate this population.
- II. TRANSFORM-1 evaluated a similar population to pivotal trial TRANSFORM-2 but found a lack of statistical significance in clinical outcomes in patients aged 18-64 years.
- III. Considering the severity and complexity of the disease state and the safety profile of esketamine (Spravato), this therapy needs to be prescribed by, or in consultation with, a psychiatrist.
- IV. Patients with DSM-5 diagnosis of concomitant psychotic disorder, MDD with psychosis, bipolar or related disorders, obsessive compulsive disorder (OCD), and personality disorder were excluded from the esketamine (Spravato) landmark studies (NCT02418585 and NCT02493868) and are not currently being studied for treatment with esketamine (Spravato). The known adverse events include dissociative or perceptual changes (including distortion of time, space, and illusions) and derealization and depersonalization (61% to 75% of SPRAVATO-treated patients developed dissociative or perceptual changes based on the Clinician Administered Dissociative Symptoms Scale). There is no safety and efficacy clinical trial data to support the use of esketamine (Spravato) in this patient population. Considering the symptomology of the



- disease states, known adverse events and unknown long-term safety profile, it is unknown how esketamine (Spravato) would affect this patient population.
- V. There is no clinical trial data to show efficacy of esketamine (Spravato) in patients who have not responded to ketamine infusions that have been used in treatment of MDD off label. There is no clinical trial safety data to support the use of esketamine (Spravato) if ketamine has been contraindicated or not tolerated. Participants who have previously demonstrated nonresponse of depressive symptoms to ketamine were excluded from the clinical trial.
- VI. Clinical trials were conducted as dual therapy in conjunction with oral antidepressants and esketamine (Spravato) is indicated, in conjunction with an oral antidepressant, for the treatment of treatment-resistant depression (TRD) in adults and depressive symptoms in adults with major depressive disorder (MDD) with acute suicidal ideation or behavior.
- VII. Esketamine (Spravato) is indicated, in conjunction with an oral antidepressant, for the treatment of treatment-resistant depression (TRD) in adults. In clinical trials, TRD was defined as a DSM-5 diagnosis of major depressive disorder (MDD) [recurrent or single-episode (duration ≥2 years) without psychotic features or recurrent MDD (an interval of at least two consecutive months between separate episodes during which criteria are not met for a major depressive episode);] in patients who have not responded adequately to at least two different antidepressants of adequate dose and duration in the current depressive episode.
- VIII. There are no current American Psychiatric Association (APA) guidelines specific to TRD. In the 2019 APA guidelines for treatment of depression in the general adult population, initial treatment of MDD was recommended to include a second-generation oral antidepressant and psychotherapy, either as monotherapy or in combination with each other.
  - Recommended psychotherapies include:
    - Behavioral therapy
    - Cognitive-behavioral therapy (CBT) evaluates, challenges, and modifies dysfunctional thoughts that maintain depression. Behavioral strategies are also used to increase pleasant activities to treat anhedonia.
    - o Interpersonal psychotherapy (IPT) is a structured and brief intervention addressing social issues that maintain depression.
    - Problem-solving therapy (PST) teaches to define personal problems, develop multiple solutions, identify the best one and implement it, then assess its effectiveness.
    - Supportive therapy
  - Meta-analyses that compare the effectiveness of CBT, IPT, and PST indicate no large differences in effectiveness between these treatments.
- IX. Standard practice for treatment resistant depression, supported by the American Psychiatric Association (APA), include:
  - Use of monotherapy antidepressants
  - Trial of more than one antidepressant
  - Augmentation with additional antidepressant therapy
  - Augmentation with other therapies including antipsychotics or lithium.
- X. The National Institute for Health and Care Excellence (NICE) guideline for treatment of depression defines treatment resistant depression (TRD) as 'people with major depressive



disorder who fail to respond to two different oral antidepressants'. Within the recommended treatment pathway, treatment options for TRD include:

- Oral antidepressants
- Augmentation with lithium or an antipsychotic treatment, or combined with another oral antidepressant
- Electroconvulsive therapy (ECT)
- XI. Electroconvulsive therapy (ECT) has the highest rates of response and remission of any form of antidepressant treatment, with 70%–90% of those treated showing improvement. According to APA, ECT should be considered for patients with severe major depressive disorder that is not responsive to psychotherapeutic and/or pharmacological interventions, particularly those with significant functional impairment who have not responded to numerous medication trials. Contraindications to ECT according to FDA labeling includes:
  - Severe and unstable cardiovascular conditions (e.g., recent myocardial infarction, unstable angina, congestive heart failure, critical aortic stenosis, uncontrolled hypertension/hypotension)
  - Cerebrovascular conditions (e.g., aneurysm, arteriovenous malformation)
  - Increased intracranial pressure
  - Space-occupying cerebral lesions (e.g., tumors)
  - Recent hemorrhagic or ischemic stroke
  - Severe and unstable pulmonary conditions (e.g., chronic obstructive pulmonary disease, asthma, pneumonia)
- XII. Transcranial magnetic stimulation (TMS) uses a specifically designed magnetic coil that is placed in contact with the head to generate rapidly alternating magnetic-resonance imaging-strength magnetic fields and produce electrical stimulation of superficial cortical neurons. Based on the results of a multisite randomized sham-controlled clinical trial of high-frequency TMS over the left dorsolateral prefrontal cortex, TMS was cleared by the FDA in 2008 for use in individuals with major depressive disorder who have not had a satisfactory response to at least one antidepressant trial in the current episode of illness. Clinical guidelines recommend reserving use of rTMS to patients who have failed at least three antidepressant therapies. Contraindications to rTMS according to FDA labeling includes metallic objects and implanted stimulator devices in or near the head.
- XIII. Brain stimulation therapies, including ECT and rTMS, require multiple sessions per week for up to 6-12 weeks to be effective. Ability to coordinate work and childcare schedules, as well as access to care should be taken into consideration when determining if these therapies are appropriate for a patient.
- XIV. For the treatment of depressive symptoms with major depressive disorder (MDD) with acute suicidal ideation or behavior, esketamine (Spravato) was studied in 456 patients in two phase III, double-blind, randomized, multicenter studies (ASPIRE I and ASPIRE II). Esketamine was compared to placebo with standard-of-care (SOC).
  - The first dose of study drug was administered in an emergency department or in an
    inpatient psychiatric unit. Patients were to remain hospitalized for a recommended 5 days
    (14 days in 7 countries in European Union based on health authority request during the
    clinical trial approval). Shorter or longer periods of hospitalization were permitted, if
    clinically necessary, per local standard practice.

- The primary outcome: Change in the Montgomery-Asberg Depression Rating Scale (MADRS) total score from baseline (day 1, pre-dose) to 24 hours post–first dose
  - ASPIRE I: esketamine + SOC (mean [SD]: −16.4 [11.95]) and placebo + SOC (−12.8 [10.73]), with significantly greater improvement with esketamine (least-squares mean difference [SE]: −3.8 [1.39]; 95% CI, −6.56 to −1.09; 2-sided P = 0.006)
  - ASPIRE II: esketamine + SOC (mean [SD]: -15.7 [11.56]) and the placebo + SOC (-12.4 [10.43]), with significantly greater improvement in depressive symptoms with esketamine ([SE]: -3.9 [1.39], 95% CI: -6.60, -1.11; 2-sided p=0.006).
- The secondary: Change in the Clinical Global Impression Severity of Suicidality Revised (CGI-SS-R) score from baseline to 24 hours after the first dose
  - ASPIRE I and ASPIRE II: Both treatment groups demonstrated improvements in severity of suicidality scores; however, the treatment difference was not significant (P=0.379)
  - The efficacy of esketamine (Spravato) regarding suicidality has not been established in the clinical trial.
- XV. Suicidal ideation is defined as thoughts of serving as the agent of one's own death and may vary in seriousness depending on the specificity of suicide plans and the degree of suicidal intent.
  - Suicidal intent is the subjective expectation and desire for a self-destructive act to end in death.
  - Lethality of suicidal behavior is the objective danger to life associated with a suicide method or action. Lethality is distinct from and may not always coincide with an individual's expectation of what is medically dangerous.
- XVI. Symptoms for MDD, according to Anxiety and Depression Association of America (ADAA), are persistent sad, anxious or "empty" mood, feelings of hopelessness, pessimism, feelings of guilt, worthlessness, helplessness, loss of interest or pleasure in hobbies and activities, including sex, decreased energy, fatigue, feeling "slowed down", difficulty concentrating, remembering, making decisions, insomnia, early-morning awakening, or oversleeping, low appetite and weight loss or overeating and weight gain, thoughts of death or suicide, suicide attempts, restlessness, irritability, and persistent physical symptoms that do not respond to treatment, such as headaches, digestive disorders and pain for which no other cause can be diagnosed.
- XVII. In ASPIRE I and ASPIRE II clinical trial the safety and efficacy of esketamine (Spravato) has been evaluated in the treatment of patients for whom acute psychiatric hospitalization (within 24 to 48 hours) is clinically warranted due to their imminent risk of suicide.
- XVIII. The MADRS is a clinician-rated scale designed to measure depression severity and to detect changes due to antidepressant treatment. The scale consists of 10 items (to evaluates apparent sadness, reported sadness, inner tension, sleep, appetite, concentration, lassitude, inability to feel [interest level], pessimistic thoughts, and suicidal thoughts), each of which is scored from 0 (item not present or normal) to 6 (severe or continuous presence of the symptoms), summed for a total possible score range of 0-60. Higher scores represent a more severe condition. Negative change in score indicates improvement. MADRS measures severity of depression in individuals 18 years and older. Each item is rated on a 7-point scale. The scale is an adaptation of the Hamilton Depression Rating Scale and has a greater sensitivity to change over time. The scale can be completed in 20 to 30 minutes.



- XIX. The Patient Health Questionnaire (PHQ) is a self-report measure designed to screen depressive symptoms. It takes one to five minutes to complete and roughly the same amount of time for a clinician to review the responses. The PHQ-9 is available in multiple languages. The diagnostic validity of the PHQ has recently been established in 2 studies involving 3,000 patients in 8 primary care clinics and 3,000 patients in 7 obstetrics-gynecology clinics. At 9 items, the PHQ depression scale (which we call the PHQ-9) is half the length of many other depression measures, has comparable sensitivity and specificity, and consists of the actual 9 criteria upon which the diagnosis of DSM-IV depressive disorders is based.
- XX. The Hamilton Rating Scale for Depression, abbreviated HDRS, HRSD, or HAM-D, measures depression in individuals before, during, and after treatment. The scale is administered by a health care professional and contains 21 items, but is scored based on the first 17 items, which are measured either on 5-point or 3-point scales. It takes 15 to 20 minutes to complete and score. Results of a meta-analysis over a period of 49 years suggest that HRSD provides a reliable assessment of depression.
- XXI. The SDS is a brief, 5-item self-report tool that assesses functional impairment in work/school, social life, and family life. Total score ranges from 0-30 (0 unimpaired, 30 highly impaired) and segments [work/school (0-10), social life (0-10), family life/home responsibilities (0-10] get scored. Scores of ≥5 on any of the 3 scales, with high scores associated with significant functional impairment, and sensitivity is 83% and specificity 69%.
- XXII. Remission for MADRS is defined with a total score ≤12, HRSD or HAM-D score less than 10, PHQ-9 score less than 5 or SDS score of less than 6 at day 28.
- XXIII. Data from SUSTAIN-2, a phase 3, open-label, long term (up to one year) clinical trial to evaluate long-term safety and efficacy of esketamine nasal spray plus oral antidepressant therapy, showed that reduction in dosing frequency from weekly to every-other-week regimens was achieved in 38.1% of patients. This indicates that for a considerable majority of patients, dose reduction to every-other-week regimens may not be clinically appropriate. Provider evaluation of the member's likelihood to maintain clinical stability or remission of depressive symptoms on weekly vs. every-other-week dosing can be reliably trusted with minimal risk for overutilization.

#### **Investigational or Not Medically Necessary Uses**

- I. Pain management
  - A. Not FDA approved. Safety and efficacy for use of esketamine (Spravato) for pain management or anesthesia has not been established.

#### **Appendix**

	QL	Dosing Schedule		Cumulative Spravato Doses/Devices
		Week 1 (twice Day 1, dose 1		56 mg (2 devices)
Induction Phase:		weekly dosing)	57 5666114 4656 56 118 ( 1 4641665) 61 6 1 1	56 mg (4 devices) or 84 mg (5 devices)
Week 1 - 4	24 devices/28 days*	Week 2 (twice w	weekly dosing)	56 mg (8 devices) or 84 mg (11 devices)
		Week 3 (twice weekly dosing)		56 mg (12 devices) or 84 mg (17 devices)
		Week 4 (twice weekly dosing)		56 mg (16 devices) or 84 mg (23 devices)
		Week 5 (once	a week dosing)	56 mg (2 devices) or 84 mg (3 devices)

Maintenance		Week 6 (once a week dosing)	56 mg (4 devices) or 84 mg (6 devices)		
Phase: Week 5 - 8	12 devices/28 days	Week 7 (once a week dosing)	56 mg (6 devices) or 84 mg (9 devices)		
		Week 8 (once a week dosing)	56 mg (8 devices) or 84 mg (12 devices)		
Maintenance:		Week 9 - ∞ (every two weeks	56 mg (4-8 devices/28)		
Week 9 and after	12 devices/28 days	dosing or once weekly dosing)	or		
week 5 and after		dosing of office weekly dosing)	84 mg (6 – 12 devices/28)		

<sup>\*</sup>Max allowance: 24 devices/28 days: This includes the 2 devices from the 56mg dose done on day one. Although we technically expect patients to use a maximum of 23 devices, a maximum of 24 devices in the first month would allow all weeks to pay below the max dose loaded.

- I. Table 1: Quantity limits on per week level for the treatment of treatment resistant depression (TRD)
- II. Table 2: Antidepressant Example (please note list below is not comprehensive)

Selecti	Selective Serotonin Reuptake Inhibitors (SSRI)					
•	Paroxetine (Paxil)	•	Sertraline (Zoloft)			
•	Fluvoxamine (Luvox)	•	Fluoxetine (Prozac)			
•	Escitalopram (Lexapro)	•	Citalopram (Celexa)			
Seroto	nin and Norepinephrine Reupta	ke Inh	nibitors (SNRI)			
•	Duloxetine (Cymbalta)	•	Milnacipran (Savella)			
•	Venlafaxine (Effexor)	•	Levomilnacipran (Fetzima)			
•	Desvenlafaxine (Pristiq)					
Tricycl	ic antidepressant (TCA)					
•	Amitriptyline (Elavil)					
•	Clomipramine (Anafranil)					
•	Nortriptyline (Pamelor)					
Other						
•	Bupropion (Wellbutrin)	•	Vilazodone (Viibryd)			
•	Mirtazapine (Remeron)	•	Vortioxetine (Trintellix)			
		•	Nefazodone (Serzone)			

III. Table 3: Quantity limits for the treatment of depressive symptoms in adults with major depressive disorder (MDD) with acute suicidal ideation or behavior

Week	Cumulative Spravato Doses/Devices
Week 1 (twice weekly)	84mg (6 devices)
Week 2 (twice weekly)	56mg (4 devices) or 84mg (12 devices)
Week 3 (twice weekly)	56mg (8 devices) or 84mg (18 devices)
Week 4 (twice weekly)	56mg (10 devices) or 84mg (24 devices)

#### IV. Table 4: Medical billing units

Stage:	Total Units Approved:	Length of Approval:
Initial	7056	6 months
Continuation/Renewal	12096	12 months

	Quantity Limit	Dosing Schedule		Cumulative Spravato Doses/ Devices	Billing Units
		D	Day 1, dose 1	56 mg (2 devices)	



Induction Phase:	24 devices/28 days*	Week 1 (twice weekly dosing)	Second dose	56 mg (4 devices) or 84 mg (5 devices)	2016 units (to allow for 56mg and 84mg)
Week 1 - 4		Week 2 (twice weekly dosing)		56 mg (8 devices) or 84 mg (11 devices)	
		Week 3 (twice w	eekly dosing)	56 mg (12 devices) or 84 mg (17 devices)	
		Week 4 (twice w	eekly dosing)	56 mg (16 devices) or 84 mg (23 devices)	
Maintenance Phase:	12 devices/28 days	Week 5 (once a v	veek dosing)	56 mg (2 devices) or 84 mg (3 devices)	1008 units (to allow for 56mg or 84mg units)
Week 5 - 8		Week 6 (once a week dosing)		56 mg (4 devices) or 84 mg (6 devices)	
		Week 7 (once a week dosing)		56 mg (6 devices) or 84 mg (9 devices)	
		Week 8 (once a v	veek dosing)	56 mg (8 devices) or 84 mg (12 devices)	
Maintenance:	12 devices/28	Week 9 - ∞ (eve	ry two weeks	56 mg (4-8 devices/28)	1008 units (to allow for
Week 9 and days dosing or once weekly dosing)		eekly dosing)	or 84 mg (6 – 12 devices/28)	56mg or 84mg units)	
Units: 1:1 conversion (1 unit = 1mg)					

For further guidance, please reference Spravato's billing guide at: <a href="https://www.spravatohcp.com/sites/www.spravatohcp.com/sites/www.spravatohcp.com/sites/www.spravatohcp.com/sites/www.spravatohcp.com/sites/www.spravatohcp.com/sites/www.spravatohcp.v1.com/files/spravato access reimbursement guideline.pdf?v=14878</a>

#### References

- 1. Spravato [Prescribing Information]. Janssen Pharmaceuticals Inc.: Titusville, NJ. July 2020.
- 2. Rush AJ, Trivedi MH, Wisniewski SR, et al. Acute and longer-term outcomes in depressed outpatients requiring one or several treatment steps; a STAR\*D report. Am J Psychiatry. 2006;163:1905-1917.
- 3. Popova V, Daly EJ, Trivedi M, Cooper K, et al. Efficacy and Safety of Flexibly Dosed Esketamine Nasal Spray Combined With a Newly Initiated Oral Antidepressant in Treatment-Resistant Depression: A Randomized Double-Blind Active-Controlled Study. Am J Psychiatry. 2019 Jun 1;176(6):428-438. doi: 10.1176/appi.ajp.2019.19020172. Epub 2019 May 21.
- 4. Daly EJ, Trivedi MH, Janik A, Li H, et al. Efficacy of Esketamine Nasal Spray Plus Oral Antidepressant Treatment for Relapse Prevention in Patients With Treatment-Resistant Depression: A Randomized Clinical Trial. JAMA Psychiatry. 2019 Jun 5. doi:10.1001/jamapsychiatry.2019.1189.
- Alan J. Gelenberg, M.D., Marlene P. Freeman, M.D., et al. PRACTICE GUIDELINE FOR THE Treatment of Patients With Major Depressive Disorder. AMERICAN PSYCHIATRIC ASSOCIATION. 2010. Third edition
- 6. Thase M, Connolly KR. Unipolar treatment resistant depression in adults: Epidemiology, risk factors, assessment, and prognosis. In: UpToDate. Roy-Byrne P, Solomon D (Ed). Waltham, MA 2019.
- Crowell AL, Riva-Posse, Holtzheimer PE, et al. Long-term outcomes of subcallosal cingulate deep brain stimulation for treatment-resistant depression [published online Oct 4, 2019]. Am J Psychiatry. doi:10.1176/appi.ajp.2019.18121427
- O'Reardon JP, Solvason HB, Janicak PG, et al. Efficacy and safety of transcranial magnetic stimulation in the acute treatment of major depression: a multisite randomized controlled trial. Biol Psychiatry 2007; 62:1208–1216
- Qaseem, A., Barry, M. J., & Kansagara, D. Nonpharmacologic Versus Pharmacologic Treatment of Adult Patients With Major Depressive Disorder: A Clinical Practice Guideline From the American College of Physicians. 2016, March 1. Retrieved from <a href="https://annals.org/aim/fullarticle/2490527/nonpharmacologic-versus-pharmacologic-treatment-adult-patients-major-depressive-disorder-clinical">https://annals.org/aim/fullarticle/2490527/nonpharmacologic-versus-pharmacologic-treatment-adult-patients-major-depressive-disorder-clinical</a>
- Fu DJ, Ionescu DF, Li X, et al. Esketamine Nasal Spray for Rapid Reduction of Major Depressive Disorder Symptoms in Patients Who Have Active Suicidal Ideation With Intent: Double-Blind, Randomized Study (ASPIRE I). J Clin Psychiatry. 2020;81(3):19m13191. Published 2020 May 12. doi:10.4088/JCP.19m13191



- 11. Ionescu DF, Fu DJ, Qiu X, et al. Esketamine Nasal Spray for Rapid Reduction of Depressive Symptoms in Patients with Major Depressive Disorder Who Have Active Suicide Ideation with Intent: Results of a Phase 3, Double-Blind, Randomized Study (ASPIRE II) [published online ahead of print, 2020 Aug 29]. Int J Neuropsychopharmacol. 2020;pyaa068. doi:10.1093/ijnp/pyaa068
- 12. American Psychiatric Association: Practice Guideline for the Assessment and Treatment of Patients With Suicidal Behaviors. Am J Psychiatry 2003; 160(Nov suppl):1–60 [G]
- Anxiety and Depression Association of America (ADAA). Symptoms. Retrieved from https://adaa.org/understanding-anxiety/depression/symptoms
- Fantino, B., & Moore, N. (2009). The self-reported Montgomery-Asberg Depression Rating Scale is a useful evaluative tool in Major Depressive Disorder. BMC psychiatry, 9, 26. https://doi.org/10.1186/1471-244X-9-26
- 15. Kroenke, K., Spitzer, R. L., & Williams, J. B. (2001). The PHQ-9: validity of a brief depression severity measure. Journal of general internal medicine, 16(9), 606–613. <a href="https://doi.org/10.1046/j.1525-1497.2001.016009606.x">https://doi.org/10.1046/j.1525-1497.2001.016009606.x</a>
- Martin, A., Rief, W., Klaiberg, A., & Braehler, E. (2006). Validity of the brief patient health questionnaire mood scale (PHQ-9) in the general population. General Hospital Psychiatry, 28(1), 71-77. https://doi.org/10.1016/j.genhosppsych.2005.07.003
- 17. Trajković, G., Starčević, V., Latas, M., Leštarević, M., Ille, T., Bukumirić, Z., & Marinković, J. (2011). Reliability of the Hamilton Rating Scale for Depression: A meta-analysis over a period of 49 years. Psychiatry Research, 189(1), 1-9. <a href="http://dx.doi.org/10.1016/j.psychres.2010.12.007">http://dx.doi.org/10.1016/j.psychres.2010.12.007</a>
- 18. Rush JA, et al. Handbook of Psychiatric Measures, 2000 American Psychiatric Association, 113-115
- 19. Canuso CM, Singh JB, Fedgchin M, Alphs L, Lane R, Lim P, Pinter C, Hough D, Sanacora G, Manji H, Drevets WC. Efficacy and Safety of Intranasal Esketamine for the Rapid Reduction of Symptoms of Depression and Suicidality in Patients at Imminent Risk for Suicide: Results of a Double-Blind, Randomized, Placebo-Controlled Study. Am J Psychiatry. 2018 Jul 1;175(7):620-630. doi: 10.1176/appi.ajp.2018.17060720. Epub 2018 Apr 16.
- Wajs E, Aluisio L, Holder R, et al. Esketamine nasal spray plus oral antidepressant in patients with treatmentresistant depression: assessment of long-term safety in a Phase 3, open-label study (SUSTAIN-2). J Clin Psychiatry 2020;81(3):19m12891.
- 21. Bennabi D, Charpeaud T, Yrondi A, et al. Clinical guidelsin for the management of treatment-resistant depression: French recommendations from experts, the French Association for Biologic Psychiatry and Neuropsychopharmacology and the foundation FondaMental. BMC Psychiatry. 2019; 19:262.
- 22. American Psychological Association. (2019). Clinical practice guideline for the treatment of depression across three age cohorts. Retrieved from <a href="https://www.apa.org/depression-guideline">https://www.apa.org/depression-guideline</a>.
- 23. National Institute of Health and Care. Depression in adults: recognition and management Clinical Guideline. 2009.
- 24. U.S. Food and Drug Administration. Repetitive Trascranial Magentic Stimulation (rTMS) Systems Class II Special Controls Guidance for Industry and FDA Staff. Updated as of 3/23/2018. Accessed from: <a href="https://www.fda.gov/medical-devices/guidance-documents-medical-devices-and-radiation-emitting-products/repetitive-transcranial-magnetic-stimulation-rtms-systems-class-ii-special-controls-guidance#11.">https://www.fda.gov/medical-devices/guidance-documents-medical-devices-and-radiation-emitting-products/repetitive-transcranial-magnetic-stimulation-rtms-systems-class-ii-special-controls-guidance#11.</a>
- 25. U.S. Food and Drug Administration. Electroconvulsive Therapy (ECT) Devices for Class II Intended Uses Draft Guidance for Industry, Clinicians and Drug Administration Staff. Issued 12/29/2015. Accessed from: https://www.fdanews.com/ext/resources/files/2016/01/01-16-FDA-ECT.pdf?1451949526

#### Policy Implementation/Update:

Action and Summary of Changes	Date
Extended initial duration approval timeframe from two months to six months	08/2023
Added medical billing unit conversion	06/2023
Updated QL table/PAC instructions, appendix tables, and references	04/2023
Removed requirement of augmentation with an additional antidepressant	
Updated renewal requirement for weekly dosing to require provider attestation that member is using	
least frequent dosing possible to maintain symptom control/remission	05/2022
Updated quantity limit to 12 devices per month to align with allowance of weekly administration;	03/2022
noted quantity exceptions will not be allowed in the maintenance phase	
Updated supporting evidence	

•		new indication of depressive symptoms in adults with major depressive disorder (MDD) with iicidal ideation or behavior and appropriate criteria	
•	Updated	d criteria for TRD to reflect that prior treatment failures must be associated with the current ive episode and changed the number of prior antidepressants to four from two different	10/2020
•	Added n	najor depressive disorder (MDD) symptoms, including suicidal ideation in patients who are at	
	imminer	nt risk for suicide as an investigational indication	
•	Added c	riteria:	
	0 0	Documentation of improvement from baseline assessment by 50% or more, indicating clinical benefit for treatment resistant depression or documentation attesting member is in remission (MADRS total score ≤12, HRSD or HAM-D score less than 10, PHQ-9 score less than 5 or SDS score of less than 6 at day 28,);  The member does not have a contraindication to and has not previously failed ketamine Treatment has been ineffective, contraindicated, or not tolerated with psychotherapy in conjunction with antidepressant treatment [e.g. cognitive-behavioral therapy (CBT), interpersonal psychotherapy (IPT), problem-solving therapy (PST) etc.] and ECT (Electroconvulsive therapy) or repetitive transcranial magnetic stimulation (rTMS) unless all are contraindicated has been ineffective, contraindicated, or not tolerated Diagnoses of major depressive disorder (MDD) was made following Diagnostic and Statistical Manual of Mental Disorders (DSM-5) diagnostic criteria and member is experiencing a persistent MDD episode (duration greater than or equal to two years) or member is experiencing recurrent MDD (an interval of at least two consecutive months between separate episodes during which criteria are not met for a major depressive episode) Member doesn't have a current or prior Diagnostic and Statistical Manual of Mental Disorders (DSM-5) diagnosis of concomitant psychotic disorder or major depressive disorder (MDD) with psychosis or bipolar or related disorders (confirmed by the MINI) or obsessive-	03/2020
	0	compulsive disorder (current episode only) or intellectual disability or personality disorder Medication is prescribed by, or in consultation with a psychiatrist	
		I quantity limit to better align with dosing regimen	
Pol	icy effecti		05/2019
	icy create		03/2019
	, create	ν	00/2010



### **UMP POLICY**



Policy Type: Step Pharmacy Coverage Policy: UMP319

#### **Description**

Estradiol and progesterone (Bijuva) is an orally administered estrogen/progestin hormone replacement combination.

#### **Length of Authorization**

Initial/Renewal: 12 months

#### **Coverage Criteria**

- Estradiol and progesterone (Bijuva) may be considered medically necessary when the following criteria below are met:
  - A. Treatment with two of the following: Amabelz, estradiol/norrthindone acet, Fyavolv, Jinteli, Lopreeza, Mimvey, Mimivey Lo, or norethindrone ac-eth estradiol has been ineffective, contraindicated, or not tolerated.





## everolimus (Afinitor®, Afinitor Disperz®) UMP POLICY



Policy Type: PA/SP Pharmacy Coverage Policy: UMP125

Split Fill Management\*

#### **Description**

Everolimus (Afinitor, Afinitor Disperz) is an orally administered mammalian target of rapamycin (mTOR) inhibitor to reduce cell proliferation, angiogenesis, and glucose uptake.

#### **Length of Authorization**

Initial: Three monthsRenewal: 12 months

#### **Quantity Limits**

Product Name	Dosage Form	Indication	Quantity Limit
	2.5 mg tablet	Angiomyolipoma of the kidney, tuberous sclerosis syndrome;	20 to block /20
everolimus	5 mg tablet		28 tablets/28 days
(generic Afinitor)	7.5 mg tablet	Breast cancer, advanced, HR+, HER2 -, in combination with exemestane after failure	,
	10 mg tablet	with letrozole or anastrozole;	For
	2.5 mg tablet	Neuroendocrine tumor, gastrointestinal, lung or pancreatic, unresectable locally advanced	subependymal giant cell
everolimus (Afinitor)	5 mg tablet	or metastatic;	astrocytoma: quantity
	7.5 mg tablet	Renal cell carcinoma, advanced disease;	associated with 4.5 mg/m <sup>2</sup> daily
	10 mg tablet	Subependymal giant cell astrocytoma	
everolimus	2 mg tablet		Quantity
(Afinitor	3 mg tablet		associated with 5 mg/m <sup>2</sup> daily for
Disperz)	5 mg tablet	Partial seizure, adjunct, tuberous sclerosis syndrome;	partial seizure, 4.5 mg/m <sup>2</sup> daily
everolimus	2 mg tablet	Subependymal giant cell astrocytoma	for
(generic Afinitor	3 mg tablet		subependymal giant cell
Disperz)	5 mg tablet		astrocytoma.



#### **Initial Evaluation**

- I. Everolimus (Afinitor Disperz) may be considered medically necessary when the following criteria below are met:
  - A. Medication is prescribed by, or in consultation with, an oncologist, hematologist, or neurologist; **AND**
  - B. Generic everolimus (generic for Afinitor Disperz) is prescribed, unless member has a contraindication to generic product; **AND**
  - C. A diagnosis of one of the following:
    - 1. Subependymal giant cell astrocytoma; AND
      - Everolimus will not be used in combination with any other oncolytic medication; OR
    - 2. Partial seizure, associated with tuberous sclerosis syndrome; AND
      - Everolimus will not be used in combination with any other oncolytic medication; AND
      - ii. The member is refractory to at least <u>two</u> other antiepileptic therapies (e.g., carbamazepine, gabapentin, lamotrigine, levetiracetam, oxcarbazepine); **AND**
      - iii. The member will continue therapy with at least <u>one</u> other antiepileptic medication (e.g., carbamazepine, gabapentin, lamotrigine, levetiracetam, oxcarbazepine)
- II. **Everolimus (Afinitor)** may be considered medically necessary when the following criteria below are met:
  - A. Member is 18 years of age or older; AND
  - B. Medication is prescribed by, or in consultation with, an oncologist, hematologist, or neurologist; **AND**
  - C. Generic everolimus (generic for Afinitor) is prescribed, unless member has a contraindication to generic product; **AND**
  - D. A diagnosis of one of the following:
    - 1. Angiomyolipoma of the kidney, associated with tuberous sclerosis; AND
      - i. The member does <u>not</u> require immediate surgery; **AND**
      - ii. Everolimus will not be used in combination with any other oncolytic medication; **AND**
    - 2. Breast cancer; AND
      - i. The member is a post-menopausal woman; AND
      - ii. The member has advanced or metastatic disease (Stage III or IV); AND
      - iii. Disease is confirmed as hormone receptor positive (HR+) and HER2-negative; **AND**
      - iv. The member has failed a non-steroidal aromatase inhibitor [e.g., letrozole (Femara), anastrozole (Arimidex)]; **AND**
      - v. Everolimus will be used in combination with exemestane (Aromasin); **OR**
    - 3. Neuroendocrine tumor; AND
      - i. Everolimus will not be used in combination with any other oncolytic medication; **AND**

Washington State Rx Services is administered by

- ii. The disease is progressive; AND
  - a. Is of pancreatic origin; OR
  - Is of gastrointestinal or lung origin and disease is welldifferentiated, non-functional, unresectable and locally advanced, or metastatic; OR
- 4. Renal cell carcinoma; AND
  - i. The member has advanced or metastatic (Stage III or IV) disease; AND
  - ii. The member has tried and failed <u>one</u> anti-angiogenic therapy (e.g. pazopanib [Votrient], bevacizumab [Avastin], sunitinib [Sutent], axitinib [Inlyta]); AND
  - iii. Everolimus will be used as monotherapy **OR** in combination with lenvatinib (Lenvima); **OR**
- 5. Subependymal giant cell astrocytoma; AND
  - Everolimus will not be used in combination with any other oncolytic medication
- III. Everolimus (Afinitor) is considered <u>not medically necessary</u> when criteria above are not met and/or when used for:
  - A. Carcinoid tumor
- IV. Everolimus (Afinitor, Afinitor Disperz) is considered <u>investigational</u> when used for all other conditions, including but not limited to:
  - A. Graft-versus-host disease
  - B. Ependymoma
  - C. Hodgkin Lymphoma or Non-Hodgkin Lymphoma
  - D. Central nervous system cancers
  - E. Kaposi's sarcoma
  - F. Thymoma and thymic carcinoma
  - G. Endometrial, ovarian, uterine cancers
  - H. Prostate cancer
  - Gastroesophageal carcinomas
  - J. Waldenstrom macroglobulinemia

#### **Renewal Evaluation**

- I. Member has received a previous prior authorization approval for this agent through this health plan; **AND**
- II. Member is not continuing therapy based off being established on therapy through samples, manufacturer coupons, or otherwise. If they have, initial policy criteria must be met for the member to qualify for renewal evaluation through this health plan; **AND**
- III. Request is for everolimus (Afinitor Disperz); AND
  - A. Generic everolimus (generic for Afinitor Disperz) is prescribed, unless member has a contraindication to generic product; **AND**
  - B. A diagnosis of one of the following:



#### 1. Subependymal giant cell astrocytoma; AND

- Everolimus will not be used in combination with any other oncolytic medication; AND
- ii. Disease response to treatment defined by stabilization of disease or decrease in tumor size or tumor spread; **OR**

#### 2. Partial seizure, associated with tuberous sclerosis syndrome; AND

- Everolimus will not be used in combination with any other oncolytic medication; AND
- ii. Member has exhibited improvement or stability of disease symptoms [e.g., reduction in seizure frequency]; **AND**
- iii. The member will continue therapy with at least one other antiepileptic medication (e.g., carbamazepine, gabapentin, lamotrigine, levetiracetam, oxcarbazepine); **OR**

#### IV. Request is for everolimus (Afinitor); AND

- A. Generic everolimus (generic for Afinitor) is prescribed, unless member has a contraindication to generic product; **AND**
- B. A diagnosis of one of the following:

#### 1. Angiomyolipoma of the kidney, associated with tuberous sclerosis; AND

- i. Everolimus will not be used in combination with any other oncolytic medication; **AND**
- ii. Member has exhibited improvement or stability of disease symptoms [e.g., reduction in angiomyolipoma volume, absence of new angiomyolipoma lesion]; OR

#### 2. Breast cancer; AND

- i. Everolimus will be used in combination with exemestane (Aromasin);
   AND
- Disease response to treatment defined by stabilization of disease or decrease in tumor size or tumor spread; OR

#### 3. Neuroendocrine tumor; AND

- Everolimus will not be used in combination with any other oncolytic medication; AND
- ii. Disease response to treatment defined by stabilization of disease or decrease in tumor size or tumor spread; **OR**

#### 4. Renal cell carcinoma; AND

- i. Everolimus will be used as monotherapy; **OR** in combination with lenvatinib (Lenvima); **OR**
- Disease response to treatment defined by stabilization of disease or decrease in tumor size or tumor spread; OR

#### 5. Subependymal giant cell astrocytoma; AND

- i. Everolimus will not be used in combination with any other oncolytic medication; **AND**
- Disease response to treatment defined by stabilization of disease or decrease in tumor size



#### **Supporting Evidence**

- I. Everolimus (Afinitor, Afinitor Disperz) has been evaluated in many clinical studies for various indications; however, they were focused on oncological indications (and not for transplantation management and rejection prophylaxis). Of note, everolimus (Zortress) does not have a prior authorization and is indicated for transplantation management and rejection prophylaxis. Everolimus products (Afinitor, Afinitor Disperz, Zortress) are not interchangeable, and it is recommended that utilization stay within the products' FDA-approved indication(s). Given the much lower cost as well as timely need for transplant medication access, prior authorization for everolimus (Zortress) is not commonly utilized.
- II. Everolimus (Afinitor Disperz) received FDA-approval for subependymal giant cell astrocytoma related to tuberous sclerosis complex (TSC), and TSC associated partial onset seizures for adult as well as pediatric patients. On the contrary, everolimus (Afinitor) has FDA-approval only for adult patients (18 years and older) for all approved indications.
- III. Everolimus (Afinitor) has been evaluated in combination with exemestane for HR+, HER2-, advanced or metastatic breast cancer. In clinical trials, subjects had previously progressed on or after an aromatase inhibitor, such as, anastrozole or letrozole. Additionally, subjects may have received one or more previous lines of chemotherapy. The major efficacy outcome was progression-free survival (PFS) which was statistically significant versus placebo; however, an overall survival (OS) benefit was not shown.
- IV. Everolimus (Afinitor) was evaluated for safety and efficacy in neuroendocrine tumors, including those of pancreatic, lung, and gastrointestinal origin. Subjects were allowed previous somatostatin analog use, and the major efficacy outcome, PFS, was statistically significant regardless of previous somatostatin use in comparison to placebo. Overall survival was not statistically different between the treatment arms.
- V. Everolimus (Afinitor) has been evaluated for safety and efficacy in renal cell carcinoma in patients who have previously received sunitinib (Sutent), sorafenib (Nexavar), or both sequentially. Subjects may also have had bevacizumab (Avastin), interleukin 2, or interferon alpha. Progression-free survival was shown to be statistically significant in favor of everolimus (Afinitor); however, OS was not statistically different compared to placebo. Results may have been confounded by high rates of crossover from placebo to active therapy (80%).
- VI. A phase two, randomized trial to study efficacy and safety of lenvatinib (Lenvima) in renal cell carcinoma included everolimus (Afinitor) as active comparator. Lenvatinib (Lenvima) was administered in combination with everolimus (Afinitor) to the participants in treatment arm. Subjects in treatment arm had progressed on previous anti-angiogenesis therapy (VEGF-targeted therapy) such as pazopanib [Votrient], bevacizumab [Avastin], sunitinib [Sutent], or axitinib [Inlyta]. Primary outcome of progression-free survival (PFS) was shown to be statistically significant in favor of combination of lenvatinib (Lenvima) with everolimus (Afinitor) as compared to everolimus (Afinitor) monotherapy comparator. NCCN guidelines recommend everolimus (Afinitor) in combination with lenvatinib (Lenvima) and everolimus (Afinitor) monotherapy as category 1 and category 2A recommendations, respectively.
- VII. Everolimus (Afinitor) was evaluated for safety and efficacy in tuberous sclerosis complex associated renal angiomyolipomas. Response rate was statistically significant in favor of everolimus (Afinitor), as well as the time to progression compared to placebo.



- VIII. Everolimus (Afinitor, Afinitor Disperz) was evaluated in tuberous sclerosis completed-associated subependymal giant cell astrocytomas. Subjects included were of pediatric and adult populations. The primary outcome was SEGA response rate, which was statistically significant in favor of everolimus (Afinitor, Afinitor Disperz).
- IX. Everolimus (Afinitor Disperz) was evaluated as an adjunct therapy for partial onset seizures associate with tuberous sclerosis complex (TSC). Subjects included were refractory to at least two conventional antiepileptic medications.
- X. All strengths of Afinitor and Afinitor Disperz now have an AB-rated generic available. Medical necessity for brand Afinitor or Afinitor Disperz will be indicated by a contraindication to generic as intolerance to the generic is an indicator of intolerance to brand, given their therapeutic equivalence.

#### **Investigational or Not Medically Necessary Uses**

- I. Carcinoid tumor
  - A. Everolimus (Afinitor) was evaluated in a clinical trial for safety and efficacy for carcinoid tumor. The primary efficacy outcome was not reached, and overall survival outcomes favored placebo. At this time efficacy of everolimus (Afinitor) in this setting is not known to be clinically beneficial.
- II. Everolimus (Afinitor, Afintor Disperz) has not been sufficiently evaluated for safety and/or efficacy, and/or is in clinical trials for the following indications:
  - A. Graft-versus-host disease
  - B. Ependymoma
  - C. Hodgkin Lymphoma or Non-Hodgkin Lymphoma
  - D. Central nervous system cancers
  - E. Kaposi's sarcoma
  - F. Thymoma and thymic carcinoma
  - G. Endometrial, ovarian, uterine cancers
  - H. Prostate cancer
  - I. Gastroesophageal carcinomas
  - J. Waldenstrom macroglbulinemia

<sup>\*</sup> The Moda Split Fill program is a physician-centric, patient engagement program intended to provide enhanced patient and physician support while accomplishing the goals of minimizing waste and avoiding incremental healthcare costs due to medication intolerance and unexpected change or termination of therapy regimen. Under the Split Fill program, the identified medications are programmed for fills of up to a 14 or 15-day supply for the duration of the first three months (86 or 90 days) of therapy. This program affords additional interactions with a specialty pharmacist, allowing more frequent assessments of side effects and barriers to adherence. Each fill is administered at half of the member cost-share, thereby reducing the economic burden if they must discontinue therapy mid-month.

#### References

- 1. Afinitor, Afinitor Disperz [Prescribing Information]. Novartis Pharmaceuticals Corporation. East Hanover, NJ. April 2018
- 2. Baselga, K., Campone M., Piccart M., et al. Everolimus in postmenopausal hormone-receptor-positive advanced breast cancer. *N Engl J Med.* 2012: 366(6): 520-529.
- 3. French JA., Lawson JA, Yapici Z., et al. Adjunctive everolimus therapy for treatment-resistant focal-onset seizures associagted with tuberous sclerosis: a Phase 3, randomized, double-blind, placebo-controlled study. *Lancet*. 2016: 388(10056):2153-2163.
- 4. Motzer RJ, Escudier B, Oudard S, et al. Efficacy of everolimus in advanced renal cell carcinoma: a double-blind, randomised, placebo-controlled phase III trial. *Lancet*. 2008;372(9637):449-56.
- 5. Yao JC, Fazio N, Singh S, et al. Everolimus for the treatment of advanced, non-functional neuroendocrine tumours of the lung or gastrointestinal tract (RADIANT-4): a randomised, placebo-controlled, phase 3 study. *Lancet*. 2016;387(10022):968-977.
- 6. Yao JC, Shah MH, Ito T, et al. Everolimus for advanced pancreatic neuroendocrine tumors. *N Engl J Med.* 2011;364(6):514-23.
- Franz DN, Belousova E, Sparagana S, et al. Efficacy and safety of everolimus for subependymal giant cell astrocytomas associated with tuberous sclerosis complex (EXIST-1): a multicentre, randomised, placebo-controlled phase 3 trial. *Lancet*. 2013;381(9861):125-32.
- 8. Motzer RJ, et al. Lenvatinib, everolimus, and the combination in patients with metastatic renal cell carcinoma: a randomised, phase 2, open-label, multicentre trial. Lancet Oncol. 2015 Nov;16(15):1473-1482.
- 9. U.S. Food&Drug Administration. Orange Book: Approved Drug Products with Therapeutic Equivalence Evaluations. Available at: https://www.accessdata.fda.gov/scripts/cder/ob/index.cfm. Accessed December 30, 2019.
- 10. NCCN guidelines for kidney cancer, version 01.2021; 07/15/2020. Accessed 10/08/2020.

#### **Policy Implementation/Update:**

Action and Summary of Changes	Date
Updated policy to add in generic Afinitor Disperz and new generic Afinitor 10mg, updated all indications to	
allow brand coverage only if medical necessity established for brand over generic. Updated renewal section	10/2021
to carry over regimen requirements from initial (e.g., monotherapy use).	
Updated policy for renal cell carcinoma to allow after trial and failure of one prior anti-angiogenic therapy	
rather than only sorafenib (Nexavar) or sunitinib (Sutent); and combination of everolimus (Afinitor) with	10/2020
lenvatinib (Lenvima); Updated supporting evidence to include clinical data; Added supporting evidence for	10/2020
FDA-approvals based on age for everolimus (Afinitor) and everolimus (Afinitor Disperz)	
Generic everolimus 2.5 mg, 5 mg, and 7.5 mg added to the policy, with brand coverage only if medical	01/2020
necessity established for brand over generic.	01/2020
Prior authorization criteria transitioned to policy format, specialist providers updated to include	
neurologist, Addition of trial of conventional antiepileptic therapies prior to payment consideration for	12/2019
everolimus (Afinitor Disperz), addition of age requirement for everolimus (Afinitor), updated QLL for	12/2019
everolimus (Afinitor Disperz) to be calculated upon clinical review.	
Afinitor Disperz with indications added to criteria, formatting update and quantity limits changed to mirror	05/2018
available package sizes.	03/2010
Criteria created	05/2012



## fecal microbiota spores, live-brpk (Vowst™) UMP POLICY



### Policy Type: PA/SP Pharmacy Coverage Policy: UMP280

#### Description

Fecal microbiota spores, live-brpk (Vowst™) is an orally administered microbiome therapy composed of purified Firmicutes spores.

#### **Length of Authorization**

Initial: One-time fillRenewal: None

#### **Quantity Limits**

<b>Product Name</b>	roduct Name Indication		Quantity Limit
fecal microbiota	Reduction of recurrence risk		
spores, live-brpk	of Clostridioides difficile (C.	Capsule	12 capsules/30 days
(Vowst)	difficile) infection		

#### **Initial Evaluation**

- I. **Fecal microbiota spores, live-brpk (Vowst)** may be considered medically necessary when the following criteria are met:
  - A. Member is 18 years of age or older; AND
  - B. Medication is prescribed by, or in consultation with, a gastroenterologist or infectious disease specialist; **AND**
  - C. A diagnosis of **recurrent Clostridioides difficile infection** when the following are met:
    - 1. Provider attestation that the member has had two or more prior *recurrent C. difficile* episodes in the past 12 months; **AND**
    - 2. Member had complete remission of the most recent *C. difficile* infection episode with oral antibiotics (e.g., vancomycin, fidaxomicin); **AND**
    - 3. Provider attestation that the member does not have active *C. difficile* infection (defined as ≤3 unformed stools for 2 or more consecutive days); **AND**
    - 4. Member has <u>not</u> received a *C. difficile* prophylaxis therapy (e.g., fecal microbiota transplantation (FMT), fecal microbiota, live-jslm (Rebyota), bezlotoxumab (Zinplava)) within the previous 3 months
- II. Fecal microbiota spores, live-brpk (Vowst) is considered <u>investigational</u> when used for all other conditions, including but not limited to:
  - A. Treatment of active Clostridioides difficile infection
  - B. Non-recurrent Clostridioides difficile infection
  - C. In combination with other Clostridioides difficile prophylaxis regimens (e.g. FMT, bezolotoxumab, Rebyota)
  - D. When used for more than one treatment course per 6 months



#### **Renewal Evaluation**

I. N/A

#### **Supporting Evidence**

- I. Fecal microbiota spores, live-brpk (Vowst) was studied in clinical trials in adult patients. Safety and efficacy of Vowst has not been established in the pediatric population.
- II. Diagnosis and management of recurrent C. difficile infection require detailed clinical examination in combination with advanced testing (e.g., stool toxin assay). C. difficile has a high rate of recurrence and is highly contagious if not adequately contained and treated. Given the complexities of diagnosis and treatment of the condition, supervision of treatment by an infectious disease specialist or gastroenterologist (GI) is required.
- III. Recurrent C. difficile infection can be defined as the reappearance of C. difficile symptoms within a few days, to up to 12 weeks, after symptom resolution. While there is not a definite definition and time frame for C. difficile recurrence across clinical practice and scientific literature, reappearance of symptoms within 8-12 weeks of symptom resolution is often used within clinical trials assessing C. difficile treatment and recurrence prevention. The majority of clinical trials included in the American College of Gastroenterology (ACG) and the C. Difficile Clinical Guidelines and Infectious Diseases Society of America and Society for Healthcare Epidemiology of America (IDSA/SHEA) C. Difficile Clinical Practice Guidelines, used a window between 8 and 12 weeks; however, sustained clinical response and rate of recurrence have been measured out to 24 weeks (6 months) in some trials. Risk factors for recurrent C. difficile infections are antibiotic exposure, older age, recent hospitalization, weakened immune system, and history of C. diff infection. Roughly 1/6 patients will experience a recurrence after an initial infection.
- IV. Vowst is an oral microbiome therapy studied in ECOSPOR III, a Phase III, double-blind, randomized placebo-controlled trial with 182 adult patients (18 years and older) with recurrent C. difficile infection that had symptom resolution following standard of care antibiotic treatment with vancomycin or fidaxomicin.
- V. Within the ECOSPOR III trial, a qualifying episode of C. difficile was defined as: ≥ 3 unformed stools per day for 2 consecutive days, a positive C. difficile stool toxin assay, C. difficile standard of care (SOC) antibiotic therapy (defined as 10 to 21 days of treatment with vancomycin [125 mg QID] or fidaxomicin [200 mg BID], and an adequate clinical response following SOC antibiotic therapy, defined as < 3 unformed stools in 24 hours for 2 or more consecutive days. Recurrence was defined as ≥ 3 episodes of C. difficile infection within the previous 12 months inclusive of the current episode. The primary efficacy endpoint was the superiority of Vowst versus placebo in reducing the risk of C. difficile recurrence up to 8 weeks after dosing. Rate of C. difficile recurrence at 8 weeks for Vowst treatment group was 12% (n=11) and that for placebo was 40% (n=37), with relative risk reduction of 0.32 (95% CI, 0.18 to 0.58; p<0.001).

- VI. Patients that received human monoclonal antibody C. difficile toxin (e.g., Zinplava) or fecal microbiota transplantation (FMT) within previous 3 months prior to the study were excluded from the ECOSPOR III trial. The efficacy and safety of concurrent use of Vowst and other C. difficile prophylaxis therapies (e.g., FMT or bezlotoxumab (Zinplava), fecal microbiota, live-jslm (Rebyota) has not been evaluated and remains unknown at this time.
- VII. While toxin assay diagnostic testing was used within ECOSPOR III, NAAT, which includes PCR testing, is commonly used in clinical practice within a multistep algorithm and is supported by both ACG Clinical Guidelines and IDSA/SHEA C. Difficile Clinical Practice Guidelines.
- VIII. In the ECOSPOR III trial population, the overall adverse events (AE) reported for Vowst were similar to those for placebo. Most common AE for Vowst were gastrointestinal disorders (88%), fatigue (59%), chills (21%), decreased appetite (29%), and infection (20%).
- IX. Vowst is an alternative to fecal microbiota, live-jslm (Rebyota), bezlotoxumab (Zinplava), or FMT with expected favorability due to oral administration and purported safety advantage compared to FMT. Rebyota is administered via rectal enema, and bezlotoxumab is administered intravenously. FMT may be administered through colonoscopy, capsule, or enema. Head-to-head trials have not been conducted between different C. difficile prophylaxis treatment options, however indirect comparison between trials suggests similar efficacy of recurrence prevention between agents.

#### **Investigational or Not Medically Necessary Uses**

- I. Vowst has not been FDA-approved, or sufficiently studied for safety and efficacy for the conditions or settings listed below:
  - A. Treatment of Clostridioides difficile infection
    - i. ECOSPOR III did not review Vowst for safety and efficacy in the setting of treatment of C. difficile infection. Vowst is a microbiome therapy and would not have efficacy in treating an active infection without the use of standard of care antibiotics (e.g., vancomycin and fidaxomicin).
  - B. Non-recurrent Clostridioides difficile infection
    - Safety and efficacy have not been established for Vowst for non-recurrent C. difficile. ACG C. difficile guidelines and IDSA/SHEA C. difficile guidelines recommends FMT and Zinplava only for recurrent C. difficile infection, and not for primary prevention of C. difficile infection.
  - C. In combination with other Clostridioides difficile regimens (e.g., FMT, bezlotoxumab, Rebyota)
    - i. There is lack of safety and efficacy data when C. difficile prophylaxis regimens are used concurrently. Clinical trials evaluating C. difficile prophylaxis treatments (PUNCH CD3 for Rebyota, Modify I and II for bezlotoxumab (Zinplava), ECOSPOR III and IV for Vowst) excluded patients that had been previously treated (within 3 months of study enrollment), or planned to concurrently use other C. difficile prophylaxis treatment options, including fecal microbiota transplant. The safety profile of combination therapy is unknown at this time with potential safety



concerns. Additionally, efficacy of combination has not been established in any clinical trials to date or real-world data.

- D. When used for more than one treatment course per 6 months
  - i. Repeat dosing of Vowst was not studied in ECOSPOR III. In the open-label extension trial, ECOSPOR IV, there were only 4 patients that had repeat dosing of Vowst after having C. difficile recurrence within 8 weeks that were previously enrolled in ECOSPOR III. Additionally, rates of recurrence beyond six months or safety and efficacy of retreatment with Vowst has not been established. Due to lack of adequate safety and efficacy data to establish an appropriate timeline for retreatment, retreatment with Vowst within 6 months will not be allowed.

#### References

- 1) Feuerstadt P, Louie TJ, Lashner B, et al. SER-109, an Oral Microbiome Therapy for Recurrent *Clostridioides difficile* Infection. *N Engl J Med*. 2022; 386(3):220-229.
- McGovern BH, Ford CB, Henn MR, et al. SER-109, an Investigational Microbiome Drug to Reduce Recurrence After Clostridioides difficile Infection: Lessons Learned From a Phase 2 Trial. Clin Infect Dis. 2021;72(12):2132-2140.
- 3) Clinical Practice Guideline by the Infectious Diseases Society of America (IDSA) and Society for Healthcare Epidemiology of America (SHEA): 2021 Focused Update Guidelines on Management of *Clostridioides difficile* Infection in Adults, *Clin Infect Dis*. 2021; 73(5): e1029–e1044.
- 4) Prevention, Diagnosis, and Treatment of *Clostridioides difficile* Infections. Am. J. Gastroenterol. 2021; 116 (6): 1124-1147.
  - Seres Therapeutics, Inc. ECOSPOR IV: An Open-Label Extension of Study SERES-012 and Open-Label Program for Evaluating SER-109 in Subjects With Recurrent Clostridioides Difficile Infection (RCDI). clinicaltrials.gov. Published May 24, 2022. Accessed December 5, 2022. https://clinicaltrials.gov/ct2/show/NCT03183141.

#### **Related Policies**

Currently there are no related policies.

#### Policy Implementation/Update:

Action and Summary of Changes	Date
Policy created	2/2023



## fedratinib (Inrebic®)



Policy Type: PA/SP Pharmacy Coverage Policy: UMP083

Split Fill Management\*

#### **Description**

Fedratinib (Inrebic) is an orally administered kinase inhibitor with activity against both wild-type and mutated Janus-associated kinase 2 (JAK2) and FMS-like tyrosine kinase 3 (FLT3).

#### **Length of Authorization**

Initial: Six monthsRenewal: 12 months

#### **Quantity limits**

Product Name	Indication	Dosage Form	Quantity Limit
fedratinib (Inrebic)	Intermediate- or high- risk myelofibrosis	100 mg capsules	120 capsules/30 days

#### **Initial Evaluation**

- I. Fedratinib (Inrebic) may be considered medically necessary when the following criteria are met:
  - A. Member is 18 years of age or older; AND
  - B. Medication is prescribed by, or in consultation with, a hematologist or oncologist; AND
  - C. A diagnosis of intermediate- or high-risk myelofibrosis (MF) when the following are met:
    - 1. Splenomegaly is present and baseline spleen volume is documented; AND
    - 2. Documentation of disease-related symptoms (e.g., fatigue, shortness of breath, bruising, bleeding, fever, bone pain); **AND**
    - 3. Platelet count, measured within the past 30 days, is greater than or equal to, 50 x  $10^9$ /L; **AND**
    - 4. Treatment with ruxolitinib (Jakafi) has been ineffective or not tolerated.
- II. Fedratinib (Inrebic) is considered <u>investigational</u> when used for all other conditions, including but <u>not limited to</u>:
  - A. Low risk myelofibrosis
  - B. Polycythemia vera
  - C. Graft versus host disease
  - D. Lymphoproliferative neoplasms
  - E. Solid tumors (e.g., prostate, colorectal, lung)
  - F. Acute myeloid leukemia (AML)
  - G. Chronic lymphocytic leukemia, small lymphocytic lymphoma
  - H. COVID-19



#### **Renewal Evaluation**

- Member has received a previous prior authorization approval for this agent through this health plan or has been established on therapy from a previous health plan; AND
- II. Member is not continuing therapy based off being established on therapy through samples, manufacturer coupons, or otherwise. If they have, initial policy criteria must be met for the member to qualify for renewal evaluation through this health plan; **AND**
- III. A diagnosis of intermediate- or high-risk myelofibrosis (has not transformed to AML); AND
- IV. Member has exhibited improvement in or stability of disease-related symptoms (e.g., fatigue, shortness of breath, bruising, bleeding, fever, bone pain).

#### **Supporting Evidence**

- I. Myelofibrosis (MF) is a cancer of the bone marrow. Symptoms are non-specific (e.g., fatigue, shortness of breath, bleeding) and splenomegaly is common. Over time MF may progress to acute myeloid leukemia (AML). There are five risk levels of disease that correlate with prognosis, and treatment is based on risk. When patients are not eligible for allogeneic stem cell transplant, symptom targeted therapy may be used in those with intermediate or higher risk MF. Symptomatic therapies include hydroxyurea and JAK inhibitors: ruxolitinib (Jakafi), fedratinib (Inrebic), and pacritinib (Vonjo). JAK inhibitors have only been sufficiently evaluated in patients with at least intermediate-risk MF and have unknown clinical value for lower risk disease. JAK inhibitors do not reverse fibrosis or prolong survival but may reduce spleen size and improve disease-related symptoms. In absence of splenomegaly and symptoms, these medications have unknown application. Given the specialized diagnosis, treatment, and monitoring, prescribing by, or in consultation with, a specialist is required.
- II. Fedratinib (Inrebic) and ruxolitinib (Jakafi) are approved for MF when platelet count is ≥ 50 x 10°/L. These medications cause thrombocytopenia and are recommended to be discontinued if the platelet count drops below 50 x 10°/L. Pacritinib (Vonjo), has a unique approval, and was approved under the accelerated approval pathway based on spleen volume reduction (SVR) when platelet count is under 50 x 10°/L (severe thrombocytopenia). These therapies have only been evaluated in adults; use in pediatrics or adolescents has unknown value or consequences. Outside of a clinical trial setting, therapy should only be utilized in adults.
- III. Fedratinib (Inrebic) was evaluated as an initial treatment in patients with intermediate-2 or high-risk MF (JAKARTA) and as a second-line treatment in patients who are ruxolitinib (Jakafi) resistant or intolerant (JAKARTA-2).
  - JAKARTA: Phase 3, double-blind, randomized, placebo-controlled trial with 289 total patients. The primary and secondary endpoints were superior to placebo: spleen volume reduction of 35% and at least a 50% reduction in total symptom score.
  - JAKARTA-2: Single-arm, open-label, non-randomized, Phase 2 trial in ruxolitinib (Jakafi) resistant or intolerant patients, which showed patients were able to achieve spleen volume reduction of 35% as well as a 50% or greater reduction in TSS.
  - Dose interruptions due to adverse events occurred in 21% of patients, dose reductions in 19%, and permanent discontinuation in 14%. Split-fill is applied.

- IV. As of February 2022, NCCN guidelines recommend treatment with fedratinib (Inrebic) or ruxolitinib (Jakafi) in higher risk MF when platelet count is greater than  $50 \times 10^9$ /L (Category 1).
- V. Fedratinib (Inrebic) has shown to reduce spleen size and improve disease-related symptoms; however, reduction of spleen volume alone without associated improvement in symptoms has unknown clinical value. Therapy should be initiated in presence of disease-related symptoms in those that are not candidates for transplant, and it is appropriate to continue treatment when therapy has stabilized or improved symptoms.
- VI. Fedratinib (Inrebic) uniquely carries a black box warning for encephalopathy including Wernicke's, due to seven cases of Wernicke's encephalopathy during clinical trials. Providers should monitor patients for risk prior to starting fedratinib (Inrebic) and during therapy. In patients that have elevated risk or develop encephalopathy on treatment, alternative JAK inhibitors may be considered for use.
- VII. There is no evidence of superiority for any of the three JAK inhibitors for MF; however, when balancing safety and cost effectiveness, use of ruxolitinib (Jakafi) prior to coverage consideration of fedratinib (Inrebic) is required.

#### **Investigational or Not Medically Necessary Uses**

- I. Fedratinib (Inrebic) has not been FDA-approved, or sufficiently studied for safety and efficacy for the conditions or settings listed below:
  - A. Low risk myelofibrosis
  - B. Polycythemia vera
  - C. Graft versus host disease
  - D. Lymphoproliferative neoplasms
  - E. Solid tumors (e.g., prostate, colorectal, lung)
  - F. Acute myeloid leukemia (AML)
  - G. Chronic lymphocytic leukemia, small lymphocytic lymphoma
  - H. COVID-19

#### References

- 1. Inrebic [Prescribing Information]. Celgene Corporation: Summit, NJ. August 2019. Revised 12/2021
- 2. National Comprehensive Cancer Network. NCCN Guidelines: Myeloproliferative Neoplasms Version 1.2022. Available at: https://www.nccn.org/professionals/physician\_gls/pdf/mpn.pdf Updated February 28, 2022
- 3. UpToDate, Inc Management of primary myelofibrosis. UpToDate [database online]. Waltham, MA. Last updated Dec 06, 2021.Available at: http://www.uptodate.com/home/index.html.



<sup>\*</sup> The Moda Split Fill program is a physician-centric, patient engagement program intended to provide enhanced patient and physician support while accomplishing the goals of minimizing waste and avoiding incremental healthcare costs due to medication intolerance and unexpected change or termination of therapy regimen. Under the Split Fill program, the identified medications are programmed for fills of up to a 14 or 15-day supply for the duration of the first three months (86 or 90 days) of therapy. This program affords additional interactions with a specialty pharmacist, allowing more frequent assessments of side effects and barriers to adherence. Each fill is administered at half of the member cost-share, thereby reducing the economic burden if they must discontinue therapy mid-month.

- 4. Celgene Corporation [online press release]. U.S. FDA Approves INREBIC® (Fedratinib) as First New Treatment in Nearly a Decade for Patients with Myelofibrosis. Available at: https://ir.celgene.com/press-releases/press-releasedetails/2019/US-FDA-Approves-INREBIC-Fedratinib-as-First-New-Treatment-in-Nearly-a-Decade-for-Patients-With-Myelofibrosis/default.aspx. Updated August 16, 2019.
- 5. Jakafi [Prescribing Information]. Incyte Corporation: Wilmington, DE. May 2019, Revised 9/2021.
- 6. Pardanani A, Harrison C, Cortes JE, et al. Safety and Efficacy of Fedratinib in Patients with Primary or Secondary Myelofibrosis: A Randomized Clinical Trial. JAMA Oncol. 2015;1(5):643-51.
- 7. Harrison CN, Schaap N, Vannucchi AM, et al. Janus kinase-2 inhibitor fedratinib in patients with myelofibrosis previously treated with ruxolitinib (JAKARTA-2): a single-arm, open-label, non-randomised, phase 2, multicentre study. Lancet Haematol. 2017;4(7):e317-e324.
- 8. Verstovsek S, Mesa RA, Gotlib J, et al. A double-blind, placebo-controlled trial of ruxolitinib for myelofibrosis. N Engl J Med. 2012;366(9):799-807.
- 9. Harrison CN, Schaap N, Vannucchi AM, et al. Fedratinib in patients with myelofibrosis previously treated with ruxolitinib: An updated analysis of the JAKARTA2 study using stringent criteria for ruxolitinib failure. Am J Hematol. 2020 Jun;95(6):594-603. doi: 10.1002/ajh.25777. Epub 2020 Apr 17. PMID: 32129512; PMCID: PMC7317815.
- 10. Vonjo [Prescribing Information]. CTI Biopharma Corp. Seattle, WA. February 2022.

#### **Related Policies**

Policies listed below may be related to the current policy. Related policies are identified based on similar indications, similar mechanisms of action, and/or if a drug in this policy is also referenced in the related policy

Policy Name	Disease state	
	Intermediate- or high-risk myelofibrosis	
ruxolitinib (Jakafi)	Polycythemia vera	
	Graft versus-host disease (acute or chronic)	
pacritinib (Vonjo)	Intermediate- or high-risk myelofibrosis	

#### **Policy Implementation/Update:**

Action and Summary of Changes	Date
Updated policy to new formatting changes including addition of related policy. Reviewed for new indications and appropriateness of policy criteria. Updated supporting evidence. Simplified required diagnosis, to "Int. or high risk MF". Added an age edit to align with the labeled indication/age and known safety profile (i.e., adults). Added requirement of both: splenomegaly AND disease related symptoms. Added requirement of prior ruxolitinib (Jakafi) treatment. Updated renewal criteria to remove requirement of SVR reduction.	5/2022
Criteria created	9/2019



## fenfluramine (Fintepla®)



### Policy Type: PA/SP Pharmacy Coverage Policy: UMP203

#### **Description**

Fenfluramine (Fintepla) is an orally administered amphetamine derivative serotonin 5HT-2 receptor agonist.

#### **Length of Authorization**

Initial: Six monthsRenewal: 12 months

#### **Quantity Limits**

Product Name	Indication	Dosage Form	Quantity Limit*
fenfluramine	Dravet Syndrome	2.2 mg/ml colution	360 ml/30 days Monthly quantity (in
(Fintepla)	Lennox-Gastaut Syndrome	2.2 mg/ml solution	mL) to allow for a maximum of 26 mg (12 mL) per day

<sup>\*</sup>The maximum daily dose differs with concomitant stiripentol and clobazam with a maximum daily dose of 17 mg (7.7mL) per day.

#### **Initial Evaluation**

- Fenfluramine (Fintepla) may be considered medically necessary when the following criteria are met:
  - A. Member is two years of age or older; AND
  - B. Medication is prescribed by, or in consultation with, a neurologist; AND
  - C. Documentation of baseline seizure frequency and severity; AND
  - D. Documentation of the member's weight that has been measured in the past three months (necessary for dose calculation); **AND**
  - E. Provider attestation fenfluramine (Fintepla) will not be used in combination with cannabidiol (Epidiolex); **AND**
  - F. A diagnosis of one of the following:
    - 1. Dravet syndrome; AND:
      - <u>All</u> of the following have been ineffective, not tolerated or are contraindicated († Please note: These agents may be subject to prior authorization and may require an additional review):
        - a. valproate
        - b. clobazam
        - c. cannabidiol (Epidiolex)<sup>‡</sup>
        - d. stiripentol (Diacomit)<sup>‡</sup>; **OR**



#### 2. Lennox-Gastaut Syndrome; AND

- i. Two of the following have been ineffective, not tolerated or all are contraindicated († Please note: These agents may be subject to prior authorization or step therapy and may require an additional review):
  - a. valproate
  - b. lamotrigine
  - c. rufinamide<sup>‡</sup>
  - d. clobazam
  - e. felbamate
  - f. topiramate; AND
- ii. Treatment with cannabidiol (Epidiolex)<sup>‡</sup> has been ineffective, not tolerated or contraindicated
- II. Fenfluramine (Fintepla) is considered <u>investigational</u> when used for all other conditions, including but not limited to:
  - A. Epileptic encephalopathies associated with SCN1A mutations
  - B. Seizure disorders other than Dravet syndrome and Lennox-Gastaut syndrome
  - C. Use in combination with cannabidiol (Epidiolex)

#### **Renewal Evaluation**

- I. Member has received a previous prior authorization approval for this agent through this health plan or has been established on therapy from a previous health plan; **AND**
- II. Member is not continuing therapy based off being established on therapy through samples, manufacturer coupons, or otherwise. If they have, initial policy criteria must be met for the member to qualify for renewal evaluation through this health plan; **AND**
- III. Provider attestation fenfluramine (Fintepla) will not be used in combination with cannabidiol (Epidiolex); **AND**
- IV. Documentation of the member's weight that has been measured in the past three months (necessary for dose calculation); **AND**
- V. Provider attests member has exhibited improvement or stability of disease symptoms (e.g., reduction in seizure frequency).

#### **Supporting Evidence**

I. Fenfluramine (Fintepla) is FDA-approved for use in Dravet syndrome (DS) and Lennox-Gastaut syndrome (LGS) for patients aged two years and older. Fenfluramine was originally introduced as a weight-loss agent at higher doses and was pulled from the market due to reports of cardiovascular adverse events (i.e., valvular heart disease and pulmonary arterial hypertension). Given the serious adverse safety profile of fenfluramine (Fintepla), and lack of evaluation in patients under two years of age, use outside of the FDA-approved two years of age and older is not recommended.



- II. Both Dravet syndrome (DS) and Lennox-Gastaut syndrome (LGS) are associated with treatment-resistant seizures of multiple types, neurodevelopmental delay, and profound cognitive impairment. Despite the use of numerous antiseizure medications (ASMs) in these conditions, ASMs tend to have limited efficacy. Due to these conditions being treatment refractory, high-touch care and monitoring required, fenfluramine (Fintepla) must be prescribed by, or in consultation with a neurologist.
- III. Fenfluramine (Fintepla) may be used as monotherapy, concomitantly with stiripentol (Diacomit), or concomitantly as triple-therapy with stiripentol (Diacomit) and clobazam (in DS). However, concomitant use with cannabidiol (Epidiolex) has not been studied in DS nor LGS. The efficacy and safety of fenfluramine (Fintepla) used in combination with cannabidiol (Epidiolex) remains unknown.

#### IV. Dravet syndrome:

- Dravet syndrome is a rare pediatric genetic epilepsy syndrome characterized by refractory epilepsy and neurodevelopmental problems starting in infancy. Dravet syndrome is commonly misdiagnosed as other conditions such as cerebral palsy, Lennox-Gastaut syndrome, or vaccine encephalopathy.
- Fenfluramine (Fintepla) was studied in two randomized, double-blind, placebocontrolled Phase 3 trials in 206 patients aged two to 18 years with Dravet syndrome, where convulsive seizures were not completely controlled by current AED therapy.
- Trial one (Lagae L, et al. 2019) was a Phase 3, randomized, double-blind, placebocontrolled, multicohort, multi-country trial that studied 119 patients ages two to 18 years, who had at least four convulsive seizures in a four-week period for the past 12 weeks prior to screening and were stable for at least four weeks prior to screening and throughout the trial on valproate, clobazam, topiramate, or levetiracetam. This trial excluded patients who were on concomitant stiripentol (Diacomit) therapy. Patients were randomized 1:1:1 to either fenfluramine (Fintepla) 0.7 mg/kg/day, fenfluramine (Fintepla) 0.2 mg/kg/day, or matching placebo twice daily. Patients in the trial had a mean baseline convulsive seizure frequency of 40.3 per 28 days and a mean baseline of 2.4 concomitant AEDs. The primary efficacy outcome was the reduction in mean monthly convulsive seizure frequency (MCSF) over the 14-week treatment period with fenfluramine (Fintepla) 0.7 mg/kg/day versus placebo. A key secondary endpoint was the reduction in MCSF over the 14-week treatment period with fenfluramine 0.2 mg/kg/day versus placebo. The primary end point result was a 62.3% (95% Cl -47.7 to -72.8) greater reduction in mean MCSF over the 14-week treatment period with fenfluramine 0.7 mg/kg/day versus placebo (p<0.0001). The key secondary endpoint result was a 32.4% (95% CI -6.2 to -51.3) greater reduction in mean MCSF over the 14-week treatment period with fenfluramine (Fintepla) 0.2 mg/kg/day versus placebo (p=0.0209).
- Trial two (Nabbout R, et al. 2019) was a Phase 3, randomized, double-blind, placebo-controlled, multi-country trial that studied 87 patients ages two to 18 years, who were receiving concomitant stiripentol (Diacomit), valproate, clobazam, levetiracetam, or topiramate, and who had a stable baseline with six or more convulsive seizures during the six-week baseline, with two or more seizures in the first three weeks and two or more seizures in the second three weeks. Less than 10% of the subjects were reported to have received one of the following

concomitant AED's: acetazolamide, clonazepam, diazepam, ethosuximide, felbamate, gamma-aminobutyric acid, lorazepam, phenobarbital, pregabalin, or zonisamide. Patients were randomized 1:1 to either fenfluramine (Fintepla) 0.4 mg/kg/day or matching placebo twice daily. Patients in the trial had a mean baseline convulsive seizure frequency of 14 versus 10.7 in the fenfluramine (Fintepla) versus placebo arm. The primary efficacy outcome was the difference between fenfluramine (Fintepla) and placebo on the change in mean MCSF from baseline to the 15-week combined titration and maintenance (T+M) periods. A key secondary endpoint was the proportion achieving 50% or greater reduction from baseline levels in MCSF. The primary endpoint was 54% (95% CI, 35.6%-67.2%) achieved greater reduction in mean MCSF between the baseline and T + M periods with fenfluramine versus placebo (p<0.001). Results of the key secondary endpoint of reduction in mean MCSF in the fenfluramine group, 23 of 43 (54%) versus the placebo group, two of 44 (5%) (p <0.001).

- The NICE guidelines for Dravet syndrome, recommend valproate as first-line therapy, then clobazam, cannabidiol (Epidiolex), and stiripentol (Diacomit) as second-line therapy. These guidelines have not been updated to include fenfluramine (Fintepla). In addition to these guidelines, the international consensus on diagnosis and treatment of Dravet syndrome recommend first-line treatment with valproate, second-line with stiripentol (Diacomit), clobazam, or fenfluramine (Fintepla), and third-line with cannabidiol (Epidiolex).
- Based on the established safety, efficacy, and cost effectiveness of valproate, clobazam, cannabidiol (Epidiolex), and stiripentol (Diacomit) relative to fenfluramine (Fintepla), trial of two generics, cannabidiol (Epidiolex), and stiripentol (Diacomit) is required before approval of fenfluramine (Fintepla).

#### V. Lennox-Gastaut syndrome:

- Lennox-Gastaut syndrome is associated with severe seizures in childhood that typically present before eight years of age. There are a variety of causes including cortical malformations, tumors, neurocutaneous syndromes (i.e., tuberous sclerosis complex), encephalopathies, meningitis, and head injuries.
- Fenfluramine (Fintepla) was studied in a Phase 3 randomized, double-blind, placebo-controlled trial in 263 patients aged two to 35 years with Lennox-Gastaut syndrome who were using stable antiseizure regimens. Patients were eligible to enroll if they had: onset of seizures at age 11 years or younger, multiple seizure types including tonic or atonic, stable 4-week seizure baseline with 2 or more drop seizures per week, abnormal cognitive development, and medication history showing electroencephalogram evidence of abnormal background activity with slow spike-and-wave pattern. The trial excluded patients with degenerative neurological disease, history of hemiclonic seizures in the first year of life, only drop seizure clusters, and previous or current cardiovascular abnormalities. Patients were randomized 1:1:1 into fenfluramine (Fintepla) 0.7 mg/kg/day, 0.2 mg/kg/day or placebo stratified by weight less than 37.5 kg or greater than 37.5. The population characteristics included: median age of 13 years (range 2-35 years), median drop seizure frequency per 28 days 85 in 0.7 mg/kg/day, 83 in 0.2 mg/kg/day, and 53 in placebo. A mean previous antiseizure medication use of 7-8 medications. Concomitant seizure medications >20% included valproate, clobazam, lamotrigine,

rufinamide and levetiracetam. The primary efficacy outcome was the percentage change from baseline in drop seizure frequency for patients in the 0.7 mg/kg/day compared to placebo. The secondary efficacy endpoints were percentage change from baseline in frequency of drop seizures in the 0.2 mg/kg/day group, a 50% or greater response rate, and the proportion of patients who achieved improvement on the Clinical Global Impressions-Improvement (CGI-I) scale. The study met the primary efficacy endpoint, patients who received 0.7 mg/kg/day achieved a statistically significant median difference in drop seizure frequency of -19.9% (95% CI, -31 to -8.7, P=.001) compared to placebo. The study achieved statistically significant results in the secondary endpoint of 50% or greater reduction in drop seizure frequency, with 25% (P=.02) achieving greater than 50% reduction in the 0.7 mg/kg/day and 28% (P=.005) in the 0.2 mg/kg/day groups compared to 10% in placebo. Additionally, 26% (P=.001) of patients in 0.7 mg/kg/day group had a clinically meaningful improvement in CGI-I of much improved or very much improved compared to 20% in the 0.2 mg/kg/day group and 6% in placebo.

- The American Epilepsy Society guidelines for Lennox-Gastaut syndrome, recommend use of lamotrigine, topiramate, felbamate with clobazam, and rufinamide as add-on therapy, they do not make recommendations for sequential therapy. The NICE guidelines for LGS recommend use of valproate as well as lamotrigine, cannabidiol (Epidiolex), clobazam, rufinamide, topiramate, and felbamate (though not licensed for use in the UK).
- Based on the established safety, efficacy, and cost effectiveness of valproate, lamotrigine, rufinamide, clobazam, felbamate, topiramate, and cannabidiol (Epidiolex) relative to fenfluramine (Fintepla), trial of two generic agents and cannabidiol (Epidiolex) is required before approval of fenfluramine (Fintepla).
- VI. Fenfluramine (Fintepla) is a Schedule IV controlled substance that is only available through a restricted program called the Fintepla REMS. Fenfluramine (Fintepla) carries a black-box warning for valvular heart disease (VHD) and pulmonary arterial hypertension (PAH). Echocardiogram assessments are required before, during, and after treatment with fenfluramine (Fintepla).

#### **Investigational or Not Medically Necessary Uses**

- I. Fenfluramine (Fintepla) has not been FDA-approved, or sufficiently studied for safety and efficacy for the conditions or settings listed below:
  - A. Epileptic encephalopathies associated with SCN1A mutations
  - B. Seizure disorders other than Dravet syndrome and Lennox-Gastaut syndrome

#### **Appendix**

I. Table 1: fenfluramine (Fintepla) Recommended Titration Schedule

	Without concomita	Without concomitant stiripentol		entol and clobazam
	Weight-based Dosage	Maximum Total	Weight-based Dosage	<b>Maximum Total</b>
		Daily Dosage		Daily Dosage



Initial	0.1 mg/kg twice daily	26 mg	0.1 mg/kg twice daily	17 mg
Dosage				
Day 7	0.2 mg/kg twice daily	26 mg	0.15 mg/kg twice daily	17 mg
Day 14	0.35 mg/kg twice daily	26 mg	0.2 mg/kg twice daily	17 mg

#### References

- 1. Fintepla [Prescribing Information]. Zogenix, Inc: Emeryville, CA. March 2022.
- 2. Andrade DM, Nascimento FA, Nordli DR et al. (2020). Dravet syndrome: management and prognosis. UpToDate. Retrieved July 20, 2020, from: https://www-uptodate-com.liboff.ohsu.edu/contents/dravet-syndrome-management-and-prognosis
- 3. Sullivan J, Knupp K, Wirrell E et al. (2018). Dravet syndrome. National Organization for Rare Disorders. Retrieved July 22, 2020, from: https://rarediseases.org/rare-diseases/dravet-syndrome-spectrum/
- 4. (2014). Dravet syndrome. Orphanet. Retrieved July 22, 2020, from: https://www.orpha.net/consor/cgi-bin/OC Exp.php?Expert=33069&Ing=EN
- 5. Shafer PO, Kiriakopoulos E, Wirrell E (2019). Dravet syndrome. Epilepsy Foundation. Retrieved July 22, 2020, from: https://www.epilepsy.com/learn/types-epilepsy-syndromes/dravet-syndrome
- 6. Wirrel EC, Laux L, Donner E et al. Optimizing the diagnosis and management of Dravet syndrome: recommendations from a North American Consensus Panel. Pediatric Neurology 2017;68:18-34. Available from: https://www.pedneur.com/article/S0887-8994(16)31037-2/pdf
- 7. Lagae L, Sullivan J, Knupp K et al. Fenfluramine hydrochloride for the treatment of seizures in Dravet syndrome: a randomised, double-blind, placebo-controlled trial. Lancet 2020;394(10216):2243-2254. Available from: https://pubmed-ncbi-nlm-nih-gov.liboff.ohsu.edu/31862249/
- 8. Nabbout R, Mistry A, Zuberi S et al. Fenfluramine for treatment-resistant seizures in patients with Dravet syndrome receiving stiripentol-inclusive regimens: a randomized clinical trial. JAMA Neurol 2019;77(3):300-308. Available from: https://pubmed-ncbi-nlm-nih-gov.liboff.ohsu.edu/31790543/
- 9. Wilfong A, Nordli DR et al. (2022). Epilepsy syndrome in children. UpToDate. Retrieved June 17,2022, from: https://www.uptodate.com/contents/epilepsy-syndromes-in-children
- 10. Lennox-gastaut syndrome. NORD (National Organization for Rare Disorders).
- 11. Knupp KG, Scheffer IE, Ceulemans B, et al. Efficacy and safety of fenfluramine for the treatment of seizures associated with lennox-gastaut syndrome: a randomized clinical trial. JAMA Neurol. Published online May 2, 2022.
- 12. Arzimanoglou A, French J, Blume WT, et al. Lennox-Gastaut syndrome: a consensus approach on diagnosis, assessment, management, and trial methodology. Lancet Neurol. 2009;8(1):82-93.
- 13. Wirrell EC, Hood V, Knupp KG, et al. International consensus on diagnosis and management of Dravet syndrome. Epilepsia. Published online May 12, 2022:epi.17274.
- 14. Chin RF, Mingorance A, Ruban-Fell B, et al. Treatment guidelines for rare, early-onset, treatment-resistant epileptic conditions: a literature review on dravet syndrome, lennox-gastaut syndrome and cdkl5 deficiency disorder. Front Neurol. 2021;0.
- 15. Kanner AM, Ashman E, Gloss D, et al. Practice guideline update summary: efficacy and tolerability of the new antiepileptic drugs: treatment-resistant epilepsy: report of the guideline development, dissemination, and implementation subcommittee of the american academy of neurology and the american epilepsy society. Neurology. 2018;91(2):82-90.
- 16. National Institute for Health and Care Excellence. Fenfluramine for treating seizures associated with dravet syndrome. Nice.org.uk. July 8, 2022. Accessed July 25, 2022. https://www.nice.org.uk/guidance/ta808

#### **Related Policies**

Policies listed below may be related to the current policy. Related policies are identified based on similar indications, similar mechanisms of action, and/or if a drug in this policy is also referenced in the related policy

Policy Name	Disease state	
	Lennox-Gastaut syndrome	
cannabidiol (Epidiolex)	Dravet syndrome	
	Tuberous Sclerosis Complex	



stiripentol (Diacomit)	Dravet syndrome
vigabatrin (Sabril, Vigadrone)	Refractory complex partial epileptic seizure, adjunct therapy West syndrome (infantile spasms)

#### Policy Implementation/Update:

Action and Summary of Changes	Date
Added new indication (Lennox-Gastaut syndrome), added weight-based dosing to QL for Dravet	
syndrome, updated initial and renewal evaluation criteria (Dravet syndrome), updated supporting	08/2022
evidence, added related policies table.	
Policy created	11/2020



# Fentanyl Citrate (Abstral®, Actiq®, Fentora®, Lazanda®, Subsys®) UMP POLICY



### Policy Type: PA Pharmacy Coverage Policy: UMP185

#### **Description**

Fentanyl Citrate (Abstral®, Actiq®, Fentora®, Lazanda®, Subsys®) is an opioid agonist FDA approved for the treatment of breakthrough cancer pain in those who are tolerant to, or already receiving, constant opioid treatment for continual cancer pain.

#### **Length of Authorization**

Initial: Up to 12 monthsRenewal: Up to 12 months

#### **Quantity Limits**

Product Name	Dosage Form	Indication	Quantity Limit
	100 mcg sublingual tablet		120 tablets/30 days
	200 mcg sublingual tablet		120 tablets/30 days
fentanyl citrate	300 mcg sublingual tablet	Chronic pain	120 tablets/30 days
(Abstral)	400 mcg sublingual tablet	associated with cancer	120 tablets/30 days
	600 mcg sublingual tablet		120 tablets/30 days
	800 mcg sublingual tablet		120 tablets/30 days
	200 mcg lozenge handle		120 lozenges/30 days
	400 mcg lozenge handle		120 lozenges/30 days
fentanyl citrate	600 mcg lozenge handle	Chronic pain	120 lozenges/30 days
(Actiq)	800 mcg lozenge handle	associated with cancer	120 lozenges/30 days
	1200 mcg lozenge handle		120 lozenges/30 days
	1600 mcg lozenge handle		120 lozenges/30 days
	100 mcg buccal tablet		120 tablets/30 days
fentanyl citrate	200 mcg buccal tablet	Chronic pain associated with cancer	120 tablets/30 days
(Fentora)	400 mcg buccal tablet		120 tablets/30 days
(i entora)	600 mcg buccal tablet		120 tablets/30 days
	800 mcg buccal tablet		120 tablets/30 days
fentanyl citrate	100 mcg nasal spray	Chronic pain	15 bottles/30 days
(Lazanda)	400 mcg nasal spray	associated with cancer	15 bottles/30 days
	100 mcg sublingual spray		4 cartons/30 days
	200 mcg sublingual spray		4 cartons/30 days
fentanyl citrate	400 mcg sublingual spray	Chronic pain	4 cartons/30 days
(Subsys)	600 mcg sublingual spray	associated with cancer	4 cartons/30 days
(Subsys)	800 mcg sublingual spray	associated with cancer	4 cartons/30 days
	1200 mcg sublingual spray		4 cartons/30 days
	1600 mcg sublingual spray		4 cartons/30 days
fentanyl citrate	200 mcg lozenge handle	Chronic pain	120 lozenges/30 days
(fentanyl citrate)	400 mcg lozenge handle	associated with cancer	120 lozenges/30 days
(Territarry) citrate)	600 mcg lozenge handle	associated with taller	120 lozenges/30 days



800 mcg lozenge handle	120 lozenges/30 days
1200 mcg lozenge handle	120 lozenges/30 days
1600 mcg lozenge handle	120 lozenges/30 days

#### **Initial Evaluation**

- I. Fentanyl Citrate (Abstral®, Actiq®, Fentora®, Lazanda®, Subsys®, fentanyl citrate) may be considered medically necessary when the following criteria are met:
  - A. Member has a diagnosis of chronic pain associated with cancer; AND
  - B. Member is enrolled into the Transmucosal Immediate Release Fentanyl (TIRF) Risk Evaluation and Mitigation Strategy (REMS) program; **AND**
  - C. Member is 18 years of age or older; OR
    - 1. If request is for fentanyl citrate (Actiq), member is 16 years of age or older; AND
  - D. Medication is prescribed by, or in consultation with, an oncologist or pain specialist; AND
  - E. Member is opioid tolerant; AND
  - F. Member is <u>currently experiencing</u> breakthrough cancer pain, for which fentanyl citrate is being prescribed to treat; **AND**
  - G. The provider has recorded baseline and ongoing assessments of measurable, objective pain scores and function scores. These should be tracked serially in order to demonstrate clinically meaningful improvements in pain and function; **AND**
  - H. The patient has been screened for mental health disorders, substance use disorder, naloxone use; **AND**
  - I. The provider has checked the Prescription Drug Monitoring Program (PDMP) for any other opioid use and concurrent use of benzodiazepines and other sedatives
- II. Fentanyl Citrate (Abstral®, Actiq®, Fentora®, Lazanda®, Subsys®, fentanyl citrate) is considered not medically necessary when criteria above are not met and/or when used for:
  - A. Non-tolerant opioid members
  - B. Any indication that is not for treatment of breakthrough pain in patients experiencing chronic pain associated with cancer

#### **Renewal Evaluation**

I. See initial evaluation section.

#### **Supporting Evidence**

I. Based off clinical trials, there is currently no evidence to support the use of fentanyl citrate (Abstral®, Fentora®, Lazanda®, Subsys®) in any age group below 18 years of age, with the exception of fentanyl citrate (Actiq®, fentanyl citrate) which was studied in those aged 16 years and older.



- II. Due to the FDA indication, Transmucosal Immediate Release Fentanyl (TIRF) Risk Evaluation and Mitigation Strategy (REMS), and strict dosing guidelines, these agents are not to be prescribed without the consultation or direct supervision of a pain specialist or oncologist.
- III. All fentanyl citrate products, and the parties involved in their use (i.e., outpatients, healthcare professionals who prescribe to outpatients, pharmacies, and distributors) are required to be enrolled into the TIRF REMS program, in accordance with FDA guidelines.
- IV. The policy aligns with recommendations of the Centers for Disease Control, the Washington State Agency Medical Directors Group, and the Bree Collaborative around safe and appropriate opioid prescribing.
- V. This policy is in full compliance with UMP's regulations and mandates regarding the chronic use of opioids.
- VI. This policy applies to all groups under UMP, including Public Employees Benefit Board (PEBB) and School Employees Benefits Board (SEBB).

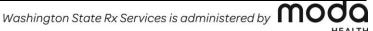
#### **Investigational or Not Medically Necessary Uses**

- I. Fentanyl citrate (Abstral) has not been FDA-approved, or sufficiently studied for safety and efficacy for the conditions or settings listed below:
  - A. Opioid non-tolerant patients
  - B. Management of acute or postoperative pain including headache/migraines dental pain, or use in the emergency department
- II. Fentanyl citrate (Actiq)
  - A. Opioid non-tolerant patients
  - B. Management of acute or postoperative pain including headache/migraines and dental pain
- III. Fentanyl citrate (Fentora)
  - A. Opioid non-tolerant patients
  - B. Management of acute or postoperative pain, including headache/migraine and dental pain
- IV. fentanyl citrate (Lazanda)
  - A. Opioid non-tolerant patients
  - B. Management of acute or postoperative pain including headache/migraine and dental pain, or in emergency department
- V. fentanyl citrate (Subsys)
  - A. Opioid non-tolerant patients
  - B. Management of acute or postoperative pain including headache/migraine and dental pain, or in emergency department

#### **Appendix**

I. Table 1: Product dosing schedule and conversion from lozenge (Actiq) to other formulation

<b>Product Name</b>	Titration Dosing Schedule
fentanyl citrate	Start: 100mcg, if adequate pain control is seen with this dose within 30 minutes
(Abstral)	continue with this dose. If not seen, try administering another dose of 100mcg a half



for the month published. They may have changed from previous months and may change in future months.

	hour after first dose, and if pain control is still not seen discontinue any additional doses for at least four hours and consider titrating higher.				
	*Please see chart belov	v for conversion when switching from Actiq to Abstral			
	200mcg	2x 100mcg, <i>or</i> 1x 200mg tab			
		3x 100mcg, <i>or</i>			
	300mcg	1x 300mg tab			
		4x 100mcg, <i>or</i>			
	400mcg 600mcg	2x 200mcg, <i>or</i>			
		1x 400mg tab			
		3x 200mcg, <i>or</i>			
		1x 600mg tab			
	200	4x 200mcg, <i>or</i>			
	800 mcg	1x 800mg tab			
Initial Dosing Recommendations for Patients on ACTIQ					
Current	ACTIQ Dose (mcg)	Initial Abstral Dose (mcg)			
	200	100 mcg			
400		200 mcg			
600		200 mcg			
800		200 mcg			
1200		200 mcg			
1600		400			
	1000	400 mcg			
Pr	oduct Name	Titration Dosing Schedule			
Pr	Start: 200mcg taken over 15 within 30 minutes continue w of 200mcg a half hour after fany additional doses for				
fentanyl citrate (Actiq)	Start: 200mcg taken over 15 within 30 minutes continue w of 200mcg a half hour after fany additional doses for	Titration Dosing Schedule  minutes, if adequate pain control is seen with this dose with this dose. If not seen, try administering another dose first dose, and if pain control is still not seen discontinue for at least four hours and consider titrating higher.  allowed to be dispensed at one time until maintenance dose is			
fentanyl citrate	Start: 200mcg taken over 15 within 30 minutes continue w of 200mcg a half hour after fany additional doses fo *Note: No more than six units is	Titration Dosing Schedule  minutes, if adequate pain control is seen with this dose with this dose. If not seen, try administering another dose it is to dose, and if pain control is still not seen discontinue or at least four hours and consider titrating higher.  allowed to be dispensed at one time until maintenance dose is found.  Same instructions as above  *Note: No more then six units is allowed to be dispensed at			
fentanyl citrate	Start: 200mcg taken over 15 within 30 minutes continue w of 200mcg a half hour after f any additional doses fo *Note: No more than six units is  400 mcg lozenge handle	Titration Dosing Schedule  minutes, if adequate pain control is seen with this dose with this dose. If not seen, try administering another dose with this dose, and if pain control is still not seen discontinue for at least four hours and consider titrating higher.  allowed to be dispensed at one time until maintenance dose is found.  Same instructions as above  *Note: No more then six units is allowed to be dispensed at one time until maintenance dose is found.  Same instructions as above  *Note: No more then six units is allowed to be dispensed at			
fentanyl citrate	Start: 200mcg taken over 15 within 30 minutes continue w of 200mcg a half hour after fany additional doses for *Note: No more than six units is  400 mcg lozenge handle	minutes, if adequate pain control is seen with this dose with this dose. If not seen, try administering another dose with this dose, and if pain control is still not seen discontinue or at least four hours and consider titrating higher. Allowed to be dispensed at one time until maintenance dose is found.  Same instructions as above  *Note: No more then six units is allowed to be dispensed at one time until maintenance dose is found.  Same instructions as above  *Note: No more then six units is allowed to be dispensed at one time until maintenance dose is found.  Same instructions as above  *Note: No more then six units is allowed to be dispensed at one time until maintenance dose is found.  Same instructions as above  *Note: No more then six units is allowed to be dispensed at one time until maintenance dose is found.  Same instructions as above			
fentanyl citrate (Actiq)	Start: 200mcg taken over 15 within 30 minutes continue w of 200mcg a half hour after f any additional doses fo *Note: No more than six units is  400 mcg lozenge handle  600 mcg lozenge handle	minutes, if adequate pain control is seen with this dose with this dose. If not seen, try administering another dose with this dose, and if pain control is still not seen discontinue or at least four hours and consider titrating higher. Allowed to be dispensed at one time until maintenance dose is found.  Same instructions as above  *Note: No more then six units is allowed to be dispensed at one time until maintenance dose is found.  Same instructions as above  *Note: No more then six units is allowed to be dispensed at one time until maintenance dose is found.  Same instructions as above  *Note: No more then six units is allowed to be dispensed at one time until maintenance dose is found.  Same instructions as above  *Note: No more then six units is allowed to be dispensed at one time until maintenance dose is found.  Same instructions as above			

fentanyl citrate (Fentora)	Start: 100mcg, if adequate pain control is seen with this dose within 30 minutes continue with this dose. If not seen, try administering another dose of 100mcg a half hour after first dose, and if pain control is still not seen discontinue any additional doses for at least four hours and consider titrating higher.  *Please see chart below for conversion when switching from Actiq to Fentora.		
	200 mcg buccal tablet 2x 100mcg, or	1x 200mg tab	
	400 mcg buccal tablet	4x 100mcg, <i>or</i>	
		2x 200mg tab, <i>or</i>	
		1x 400mg tab	
	600 mcg buccal tablet	3x 200mcg, <i>or</i>	
		1x 600mg tab	
	800 mcg buccal tablet	4x 200mcg <i>, or</i>	
		1x 800mg tab	
	Initial Dosing Recommen	dations for Patients on ACTIQ	
Current ACTIQ Dose (mcg)		Initial Fentora Dose (mcg)	
200		100 mcg	
400		100 mcg	
600		200 mcg	
800		200 mcg	
1200		2x 200 mcg	
1600		2x 200 mcg	

For patients converting from ACTIQ doses equal to or greater than 600 mcg, titration should be initiated with the 200 mcg FENTORA tablet and should proceed using multiples of this tablet strength

Product Name		Titration Dosing Schedule	
	Start: 100mcg (one spray in each nostril) if adequate pain control is seen with this dose within 30 minutes continue with this dose. If not seen, try administering another dose of 100mcg a half hour after first dose, and if pain control is still not seen discontinue any additional doses for at least four hours and consider titrating higher.  *Due to differences in pharmacokinetic properties and individual variability, do not switch patients on a mcg per mcg basis from any other fentanyl product to Lazanda as Lazanda is not equivalent with any other fentanyl product, nor is Lazanda a generic version of any other fentanyl product.		
fentanyl citrate (Lazanda)	200 mcg nasal spray Note: Only comes in a 100mcg and 400mcg bottle, these strengths are achieved by intervals of 100mcg or 400mcg	2 x 100 mcg spray (1 in each nostril)	
	400 mcg nasal spray	1 x 400 mcg	
	800 mcg nasal spray Note: Only comes in a 100mcg and 400mcg bottle, these strengths are achieved by intervals of 100mcg or 400mcg	2 x 400mcg (1 in each nostril)	
Product Name		Titration Dosing Schedule	



	Start: 100mcg, if adequate pain control is seen with this dose within 30 minutes continue with this dose. If not seen, try administering another dose of 100mcg a half hour after first dose, and if pain control is still not seen discontinue any additional doses for at least four hours and consider titrating higher.  *Please see chart below for conversion when switching from Actiq to Subsys.		
fentanyl citrate	100 mcg sublingual spray	1 × 100 mcg unit	
(Subsys)	200 mcg sublingual spray	1 × 200 mcg unit	
	400 mcg sublingual spray	1 × 400 mcg unit	
	600 mcg sublingual spray	1 × 600 mcg unit	
	800 mcg sublingual spray	1 × 800 mcg unit	
	1200 mcg sublingual spray	2 × 600 mcg unit	
	1600 mcg sublingual spray	2 × 800 mcg unit	
	Initial Dosing Recommend	dations for Patients on ACTIQ	
Current ACTIQ Dose (mcg)		Latitud College Branch (1994)	
Current	ACTIQ Dose (mcg)	Initial Subsys Dose (mcg)	
Current	200	100 mcg	
Current			
Current	200	100 mcg	
Current	200 400	100 mcg 100 mcg	
Current	200 400 600	100 mcg 100 mcg 200 mcg	

- a. For patients converting from Actiq doses 400 mcg and below, titration should be initiated with 100 mcg SUBSYS and should proceed using multiples of this strength.
- b. For patients converting from Actiq doses of 600 and 800 mcg, titration should be initiated with 200 mcg SUBSYS and should proceed using multiples of this strength.
- c. For patients converting from Actiq doses of 1200 and 1600 mcg, titration should be initiated with 400 mcg SUBSYS and should proceed using multiples of this strength

Product Name		Titration Dosing Schedule		
fentanyl citrate	Start: 200mcg taken over 15 minutes, if adequate pain control is seen with this d within 30 minutes continue with this dose. If not seen, try administering another of 200mcg a half hour after first dose, and if pain control is still not seen disconti any additional doses for at least four hours and consider titrating higher.  *Note: No more than six units is allowed to be dispensed at one time until maintenance do			
(fentanyl citrate)				
	400 mcg lozenge handle 1 × 400 mcg unit			
	600 mcg lozenge handle 1 × 600 mcg unit			
	800 mcg lozenge handle 1 × 800 mcg unit			
	1200 mcg lozenge handle	1 × 1200 mcg unit		
	1600 mcg lozenge handle	2 × 1600 mcg unit		

## References

- 1. Abstral® [Prescribing Information]. Solana Beach, CA: Sentynl Therapeutics, Inc. October 2019.
- 2. Actiq® [Prescribing Information]. North Wales, PA: Teva Pharmaceuticals USA, Inc. October 2019.
- 3. Fentora® [Prescribing Information]. North Wales, PA: Teva Pharmaceuticals USA, Inc. October 2019.
- 4. Lazanda® [Prescribing Information]. Northbrook, IL: West Therapeutic Development, LLC October 2019.



- 5. Subsys® [Prescribing Information]. Chandler, AZ: Insys Therapeutics, Inc. October 2019.
- 6. Washington State Agency Medical Directors Group. Interagency Guideline on Prescribing Opioids for Pain. 3rd Edition, June 2015. Available: <a href="https://www.agencymeddirectors.wa.gov/Files/2015AMDGOpioidGuideline.pdf">www.agencymeddirectors.wa.gov/Files/2015AMDGOpioidGuideline.pdf</a>

Action and Summary of Changes	Date
Removed attestation criteria following UMP guidance, as cancer is exempt diagnosis for the attestation requirement. Per UMP guidance, left in baseline and ongoing pain assessments, mental health and substance abuse screening, and provider check of Prescription Drug Monitoring Program (PDMP) for any other opioid use and concurrent use of benzodiazepines and other sedatives.	06/2020
Converted to policy, added in REMS question, age limitation question, and clarified prescribing provider specialty needed for approval.	04/2020
Previous reviews	11/15/13, 12/28/17
Criteria created	12/2011



# fitusiran (Qfitlia™) UMP POLICY



Policy Type: PA/SP Pharmacy Coverage Policy: UMP321

## **Description**

Fitusiran (Qfitlia) is a subcutaneous small interfering RNA.

## **Length of Authorization**

Initial: 12 monthsRenewal: 12 months

## **Quantity Limits**

<b>Product Name</b>	Indication	Dosage Form	Quantity Limit
	Routine prophylaxis to prevent or	50mg/0.5mL	Initial: 0.5mL/56 days
	reduce the frequency of bleeding	prefilled pen	Renewal: See appendix
fitusiran (Qfitlia)	episodes in adult and adolescent (≥12	20mg/0.2ml	
	years old) patients with hemophilia A	20mg/0.2mL vial	See appendix
	or B with or without inhibitors	Viai	

#### **Initial Evaluation**

- I. Fitusiran (Qfitlia) may be considered medically necessary when the following criteria are met:
  - A. Member is 12 years of age or older; AND
  - B. Medication is prescribed by, or in consultation with, a hematologist; AND
  - C. Medication will not be used in combination with other agents for <u>routine prophylaxis</u> [e.g., factor replacement (Advate, Eloctate, BeneFIX, etc.), bypassing agent (NovoSeven, FEIBA, Sevenfact), non-factor replacement therapy (emicizumab-kxwh (Hemlibra)), etc.]; **AND**
  - D. Fitusiran (Qfitlia) will be used as routine prophylaxis to reduce the frequency of bleeding episodes; **AND**
  - E. A diagnosis of one of the following:
    - 1. Hemophilia A with inhibitors; AND
      - i. Clinical documentation confirming of a history of inhibitors [i.e. high anti-FVIII titer (≥ 5 Bethesda units)]; AND
      - ii. Member has had two or more documented episodes of spontaneous bleeding; **AND**
      - iii. Clinical documentation of intolerance or contraindication to emicizumabkxwh (Hemlibra); **OR**
    - 2. Hemophilia A without inhibitors; AND
      - i. Clinical documentation confirming that the member does not have a history of inhibitors [i.e. high anti-FVIII titer (≥ 5 Bethesda units); AND
      - ii. Member has severe hemophilia A (defined as factor VIII level of <1%); OR
        - a. Member has had two or more documented episodes of spontaneous bleeding; **AND**



- Clinical documentation that <u>prior prophylaxis</u> with factor VIII (e.g., Advate, Eloctate, Nuwiq, etc.) was ineffective for prevention of bleeding episodes;
   AND
- iv. Clinical documentation of intolerance or contraindication to emicizumabkxwh (Hemlibra); **OR**

## 3. Hemophilia B with inhibitors; AND

- i. Clinical documentation confirming of a history of inhibitors [i.e. high anti-FVIII titer (≥ 5 Bethesda units)]; **AND**
- ii. Member has had two or more documented episodes of spontaneous bleeding; **OR** 
  - a. Member has had an inadequate response to Immune Tolerance Induction (ITI); **OR**

## 4. Hemophilia B without inhibitors; AND

- i. Clinical documentation confirming that the member does not have a history of inhibitors [i.e. high anti-FVIII titer (≥ 5 Bethesda units); AND
- ii. Member has moderate to severe hemophilia B (defined as factor IX level of less than or equal to 5%); **OR** 
  - a. Member has had two or more documented episode of spontaneous bleeding; **AND**
- iii. Clinical documentation that prior prophylaxis with factor IX (e.g., BeneFIX, Idelvion, etc.) was ineffective for the prevention of bleeding episodes
- II. Fitusiran (Brand) is considered <u>investigational</u> when used for all other conditions, including but not limited to:
  - A. Fitusiran (Qfitlia) used in combination with other agents for routine prophylaxis [e.g., factor replacement (Advate, Eloctate, BeneFIX, etc.), bypassing agent (NovoSeven, FEIBA, Sevenfact), non-factor replacement therapy (emicizumab-kxwh (Hemlibra)), etc.]
  - B. Pediatric patients <12 years of age with hemophilia A or B
  - C. Von Willebrand disease

## **Renewal Evaluation**

- I. Member has received a previous prior authorization approval for this agent through this health plan or has been established on therapy from a previous health plan; **AND**
- II. Member is not continuing therapy based off being established on therapy through samples, manufacturer coupons, or otherwise. If they have, initial policy criteria must be met for the member to qualify for renewal evaluation through this health plan; AND
- III. Member has exhibited improvement or stability of disease symptoms (e.g., decreased incidence of bleeding episodes or stability of bleeding episodes relative to baseline); **AND**
- IV. Medication will not be used in combination with other agents for routine prophylaxis [i.e., factor replacement (Advate, Eloctate, BeneFIX, etc.), bypassing agent (NovoSeven, FEIBA, Sevenfact), non-factor replacement therapy (emicizumab-kxwh (Hemlibra)), etc.]; **AND**
- V. Documentation of antithrombin (AT) lab value within the past three months; AND
  - A. If member has been established on a dose of 10mg administered once every two months, most recent antithrombin (AT) is above 15%

## **Supporting Evidence**

- I. Fitusiran (Qfitlia) is a novel synthetic small interfering RNA (siRNA) FDA-approved for routine prophylaxis to prevent or reduce the frequency of bleeding episodes in adult and adolescent (≥12 years old) patients with hemophilia A or B with or without inhibitors. Fitusiran (Qfitlia) is a subcutaneous injection dosed monthly or every other month. Fitusiran (Qfitlia) targets the production of antithrombin (AT) which serves as up to 80% of the inhibitory component to thrombin formation. When antithrombin levels are reduced, the clotting cascade can continue to function leading to hemostasis.
- II. The efficacy and safety of fitusiran (Qfitlia) has not been studied in a pediatric population less than 12 years of age. Current FDA approval is limited to those 12 years of age and older.
- III. Hemophilia A (factor VIII deficiency) and hemophilia B (factor IX) are X-linked inherited coagulation factor deficiencies that result in lifelong bleeding disorders. The availability of factor replacement products has dramatically improved care for those with hemophilia A and B. The severity of an individual's hemophilia is determined by the amount of clotting factor present. Plasma levels of FVIII or FIX < 40% are indicative of hemophilia; however, hemophilia A and B are classified moderate when factor levels are 1% to < 5%, and severe when factor levels are < 1%. Joint bleeds are the most frequent bleeding experienced by people with hemophilia of all severities (70-80%) which can lead to deformity, arthropathy, and irreversible joint damage leading to decreased mobility. Given the complexities of diagnosis and treatment of hemophilia A and B, supervision of treatment by a hematologist is required.
- IV. Typical hemophilia therapies include factor replacement with clotting factor concentrates (CFCs). For some patients treated with CFCs, neutralizing antibodies (i.e., inhibitors) develop in response to repeated exposure to exogenous factor products. Inhibitors are most commonly developed in patients with severe hemophilia A (30%). Incidence of inhibitor development in mild and moderate hemophilia A and hemophilia B populations are lower at 5% and 3% respectively. Inhibitors can significantly increase the cost of care and make bleeding episodes more difficult to treat as high doses of CFCs or bypassing agents are needed to circumvent inhibitors.
- V. The World Federation of Hemophilia (WFH) guidelines recommend use of agents for both bleeding prophylaxis and control of acute breakthrough bleeds. Therapy recommendations are not sequential but rather cite the need for individualized care considering a patient's bleeding phenotype, joint status, pharmacokinetic profile, and preference. Medications include factor replacement with clotting factor concentrates (CFCs) (i.e., standard half-life (SHLs) for FVIII for hemophilia A and FIX for hemophilia B), long-acting CFCs (i.e., extended half-life (EHLs)), nonfactor, and gene therapies. The frequency of injections varies but overall injection burden is high. The WFH split treatment recommendations for hemophilia A with inhibitors (HAwI) and hemophilia B with inhibitors (HBwI) based on whether the inhibitor is low-responding or highresponding. The WFH recommends FVIII concentrate for hemophilia A patients with lowresponding inhibitors, and a bypassing agent (recombinant factor VIIa [rFVIIa] or activated prothrombin complex concentrate) for those with high-responding inhibitors. Hemophilia B patients with low-responding FIX inhibitors, use of a FIX-containing product to treat acute bleeds is recommended. Whereas for those with high-responding FIX inhibitors, rFVIIa is preferred. Additionally, HAWI and HBWI patients may undergo immune tolerance induction (ITI) to eradicate the inhibitor and, thus, allow the patient to return to ordinary CFC replacement therapies. The basic approach used by ITI is to give large doses of FVIII for FIX, often daily, for months or years. The relative success rate of ITI can be low and is only guideline recommended for HAwI though it can be used in HBwI. For patients with hemophilia A who develop persistent

- low responding inhibitors, the WFH suggests that immune tolerance induction ITI be considered. Guidelines have not been updated to include fitusiran (Qfitlia).
- VI. There are varying severities of hemophilia A and B depending on the level of factor produced by the patient, these are divided into the following per the International Society on Thrombosis and Hemostasis (ISTH):
  - Severe: <1% factor activity (<0.01 IU/mL)
  - Moderate: Factor activity level  $\geq$  1% of normal and  $\leq$  5% of normal ( $\geq$  0.01 and  $\leq$ 0.05 IU/mL)
  - Mild: Factor activity level >5% of normal and < 40% of normal (> 0.05 and < 0.40
- VII. There is a lack of strong scientific evidence from randomized controlled trials supporting the efficacy and safety of multiple agents for routine prophylaxis used in combination. Therefore, use of fitusiran (Qfitlia) in combination with other agents for routine prophylaxis [i.e., factor replacement (Advate, Eloctate, BeneFIX, etc.), bypassing agent (NovoSeven, FEIBA, Sevenfact), non-factor replacement therapy (emicizumab-kxwh (Hemlibra)), etc.] is not allowable per policy. There is a lack of head-to-head trials showing superior safety or efficacy comparing fitusiran (Qfitlia) to other prophylactic agents for the treatment of hemophilia A or B. Given the known safety, established efficacy, and cost-effectiveness of these therapies, prior prophylaxis with emicizumab-kxwh (Hemlibra) remains the preferred specialty agents by this plan due to efficacy, safety, and cost. Fitusiran (Qfitlia) is specifically more costly than other agents, despite not having any evidence of improved clinical efficacy or safety.
- VIII. Fitusiran (Qfitlia) was studied in three Phase 3 trials under the ATLAS clinical trial program (ATLAS-INH, ATLAS-A/B, and ATLAS-PPX) with a dose of 80mg administered monthly. After the completion of these parent studies, patients were rolled over into the long-term extension study (ATLAS-OLE) whose revised AT-based dosing regimen (AT-DR) (50mg Q2M) is to inform the labeled indication. ATLAS-OLE consisted of 227 PwHA/B with and without inhibitors. Participants averaged 30.7 years of age (range 13-72), hemophilia A (76.7%), hemophilia B (23.3%) and 12% were from North America. The primary efficacy outcome was long-term safety and efficacy as measured by an estimated mean ABR. An integrated analysis was completed to compare the fitusiran (Qfitlia) revised AT-DR as compared to comparative therapy arms in the parent trials.
- IX. Results of ATLAS-OLE showed fitusiran (Qfitlia) was able to significantly reduce the estimated ABR as compared to bypassing agents (BPA) on-demand, CFC on-demand, and BPA prophylaxis therapies. When compared to CFC prophylaxis however, fitusiran (Qfitlia) was non-inferior to CFC prophylaxis (p=0.61). The observed median ABR (IQR) among all patients within the ATLAS-OLE primary efficacy period was 3.7 (0.0 to 7.5), 1.9 (0.0 to 5.6) in patients with inhibitors, and 3.8 (0.0 to 11.2) in patients without inhibitors. Lastly, 31.5% of patients were able to achieve zero bleeds while 47.2% were able to achieve one bleed event or less on prophylaxis therapy with fitusiran (Qfitlia). A total of 78% participants were maintained on Q2M regimens, of which 38% required zero dose adjustments and 56% required one dose adjustment to achieve AT 15-
- Χ. Secondary endpoints, including those measuring patient reported outcomes, were not assessed as a part of the ATLAS-OLE trial. Data from the parent trials demonstrated reductions in the Haem-A-QoL transformed total and physical scores though results meeting minimal clinically important differences were mixed. There are remaining limitations and unknowns specifically in regard to the small sample size of the trial, open-label trial design, lack of long term safety data with the AT-DR, lack of statistically significant QoL measures in certain treatment populations (Fitusiran versus prophylaxis (BPA/CFC) for the treatment of hemophilia A or B) and lack of comparative efficacy data to other hemophilia products of special interest (Hemlibra). Given the

- combination of data and reduction in mean ABR across trial populations the level of evidence is considered moderate.
- XI. Fitusiran (Qfitlia) was not directly compared with prophylaxis with emicizumab-kxwh (Hemlibra) therapy for the treatment of hemophilia A. Balancing long-term safety data, efficacy, and costs of alternative therapies compared to fitusiran (Qfitlia), treatment with emicizumab-kxwh (Hemlibra), when applicable, is required.
- XII. When antithrombin levels are reduced, the clotting cascade can continue to function leading to hemostasis. It is hypothesized that an antithrombin level of less than 25% may lead to a desirable reduction in annualized bleed rate. The mechanism of fitusiran (Qfitlia) blocks the production of antithrombin to rebalance hemostasis. In clinical trials vascular thrombotic events did occur in five individuals. Individuals with thrombotic events had lower levels of AT (<10%). Therefore, under amended protocol for ATDR it's recommended to discontinue fitusiran (Qfitlia) if AT is measured at <15% on two repeated measurements.
- XIII. Per the FDA label, AT activity is to be measured using an FDA-cleared test at Weeks 4 (Month 1), 12 (Month 3), 20 (Month 5), and 24 (Month 6) following the starting dose and after any dose modification. If any AT activity is 35% after 6 months, or if the patient has not achieved satisfactory bleed control, dose escalation should be considered. AT measurements should be restarted after a dose escalation.

## **Investigational or Not Medically Necessary Uses**

- I. Fitusiran (Qfitlia) has not been FDA-approved, or sufficiently studied for safety and efficacy for the conditions or settings listed below:
  - A. Fitusiran (Qfitlia) used in combination with other agents for routine prophylaxis [e.g., factor replacement (Advate, Eloctate, BeneFIX, etc.), bypassing agent (NovoSeven, FEIBA, Sevenfact), non-factor replacement therapy (emicizumab-kxwh (Hemlibra)), etc.]
  - B. Pediatric patients <12 years of age with hemophilia A or B
  - C. Von Willebrand disease

### **Appendix**

## **Dose Modification Based on Antithrombin Activity Levels**

Last Dosage Administered	Antithrombin Activity Level	Dose Modification	Quantity Limit
E0mg over 2	Less than 15%	20mg every 2 months	0.2mL/56 days
50mg every 2 months	15% to 35%	Continue current dosage	0.5mL/56 days
IIIOIILIIS	Greater than 35% after 6 months	50mg every month	0.5mL/28 days
20mg ouen, 2	Less than 15%	10mg every 2 months	0.2mL/56 days
20mg every 2 months	15% to 35%	Continue current dosage	0.2mL/56 days
	Greater than 35% after 6 months	20mg every month	0.2mL/28 days
10mg every 2 months	Less than 15%	Discontinue fitusiran (Qfitlia)	N/A
	15% to 35%	Continue current dosage	0.2mL/56 days
months	Greater than 35% after 6 months	10mg every month	0.2mL/28 days

#### References

1. Srivastava A, Santagostino E, Dougall A, et al. WFH Guidelines for the Management of Hemophilia, 3rd edition. Hemophilia. 2020: 26(Suppl 6): 1-158.



- Young G, Srivastava A, Kavakli K, Ross C, Sathar J, You CW, Tran H, Sun J, Wu R, Poloskey S, Qiu Z, Kichou S, Andersson S, Mei B, Rangarajan S. Efficacy and safety of fitusiran prophylaxis in people with hemophilia A or hemophilia B with inhibitors (ATLAS-INH): a multicentre, open-label, randomised phase 3 trial. Lancet. 2023 Apr 29;401(10386):1427-1437.
- 3. Kenet G, Nolan B, Zulfikar B, Antmen B, Kampmann P, Matsushita T, You CW, Vilchevska K, Bagot CN, Sharif A, Peyvandi F, Young G, Negrier C, Chi J, Kittner B, Sussebach C, Shammas F, Mei B, Andersson S, Kavakli K. Fitusiran prophylaxis in people with hemophilia A or B who switched from prior BPA/CFC prophylaxis: the ATLAS-PPX trial. Blood. 2024 May 30;143(22):2256-2269.
- 4. Srivastava A, Rangarajan S, Kavakli K, Klamroth R, Kenet G, Khoo L, You CW, Xu W, Malan N, Frenzel L, Bagot CN, Stasyshyn O, Chang CY, Poloskey S, Qiu Z, Andersson S, Mei B, Pipe SW. Fitusiran prophylaxis in people with severe hemophilia A or hemophilia B without inhibitors (ATLAS-A/B): a multicentre, open-label, randomised, phase 3 trial. Lancet Haematol. 2023 May;10(5):e322-e332.
- 5. Fitusiran unapproved product dossier. Sanofi. March 18, 2024.

### **Related Policies**

Policies listed below may be related to the current policy. Related policies are identified based on similar indications, similar mechanisms of action, and/or if a drug in this policy is also referenced in the related policy.

Policy Name	Disease state	
emicizumab-kxwh (Hemlibra®) – Hemophilia A	Routine prophylaxis to prevent or reduce the frequency of bleeding episodes in adult and pediatric patients ages newborn and older with hemophilia A with or without factor VIII inhibitors	
Standard Half-life Factor VIII Products –	On-demand Treatment	
Hemophilia A	Routine Prophylaxis	
Temophilia A	Perioperative Management	
Standard Half-life Factor IX Products –	Control and prevention of bleeding episodes	
Hemophilia B	Perioperative management	
Петторина в	Routine Prophylaxis	
	Control and prevention of bleeding – Hemophilia A or B with	
	inhibitors	
	Routine prophylaxis – Hemophilia A or B with inhibitors	
	Perioperative management – Hemophilia A or B with inhibitors	
	Control and prevention of bleeding episodes – Acquired hemophilia	
Bypassing Agents – Hemophilia A & B	Control and prevention of bleeding episodes – Factor VII deficiency	
	Control and prevention of bleeding episodes – Glanzmann's	
	Thrombasthenia	
	Perioperative management – acquired hemophilia	
	Perioperative management – factor VII deficiency	
	Perioperative management – Glanzmann's Thrombasthenia	
Extended Half-life Factor VIII Products –	On-demand Treatment	
Hemophilia A	Routine Prophylaxis	
Петторина А	Perioperative Management	
Extended Half-life Factor IX Products –	On-demand Treatment	
Hemophilia B	Routine Prophylaxis	
петюрина в	Perioperative Management	
	Routine prophylaxis to prevent or reduce the frequency of bleeding	
marstacimab (Hympavzi™)	episodes in patients 12 years of age and older with Hemophilia A or	
	Hemophilia B without factor inhibitors	
	Routine prophylaxis to prevent or reduce the frequency of bleeding	
Concizumab (Alhemo®)	episodes in patients 12 years of age and older with Hemophilia A or	
	Hemophilia B with factor inhibitors	

Action and Summary of Changes	Date
Policy created	05/2025



# foscarbidopa/foslevodopa (Vyalev™) **\*\*** ArrayRx **UMP POLICY**



## Policy Type: PA/SP

## Pharmacy Coverage Policy: UMP314

## **Description**

Foscarbidopa/foslevodopa (Vyalev) is a prodrug combination of foscarbidopa (carbidopa-4'monophosphate) and foslevodopa (levodopa-4'-monophosphate), which are converted in vivo to carbidopa and levodopa.

## **Length of Authorization**

Initial: Six months Renewal: 12 months

## **Quantity Limits**

Product Name	Indication	Dosage Form	Quantity Limit
	Treatment of motor	120 mg foscarbidopa	
Foscarbidopa/foslevodopa	fluctuations in adults	and 1,200 mg	42 vials/28 days*
(Vyalev)	with advanced	foslevodopa per 10 mL	42 Vidis/28 days
	Parkinson's disease	subcutaneous solution	

<sup>\*</sup>Quantity limits may be required if requesting over 42 vials/28 days. May request up to the maximum dose per label

#### **Initial Evaluation**

- Foscarbidopa/foslevodopa (Vyalev) may be considered medically necessary when the following criteria are met:
  - A. Member is 18 years of age or older; AND
  - B. Medication is prescribed by, or in consultation with, a neurologist; AND
  - C. A diagnosis of Parkinson's Disease (PD) when the following are met:
    - 1. Documentation that the member has advanced Parkinson's disease symptoms; AND
    - 2. Member is experiencing "off" episodes such as muscle stiffness, slow movements, or difficulty starting movements; AND
    - 3. Member's disease is responsive to treatment with levodopa with clearly defined "on" periods; AND
    - 4. The member is currently being treated with at least 400mg of levodopa per day; AND
  - D. Provider attests to at least one of the following:
    - 1. Member is experiencing severe, troublesome motor fluctuations despite optimal oral or transdermal levodopa or adjunctive therapies; OR
    - 2. Member is experiencing inconsistent response to levodopa treatment; **OR**
    - 3. Member experiences dyskinesia or motor fluctuations that require frequent treatment adjustment without apparent benefit; OR
    - 4. Provider attestation motor fluctuations are causing disability or reduced quality of life; AND
  - E. Member has experienced therapeutic failure or intolerance to one of the following oral carbidopa/levodopa products:

Washington State Rx Services is administered by

- Carbidopa/levodopa IR dosed at least four times daily; OR
- 2. Carbidopa/levodopa XR/CR/ER; AND
- F. Treatment with at least one agent in each of the following classes, used as an adjunctive treatment to levodopa/carbidopa has been ineffective, not tolerated, or all are contraindicated:
  - 1. Dopamine agonist (e.g., pramipexole, ropinirole, rotigotine)\*; OR
  - 2. Monoamine oxide –B (MAO-B) inhibitor (e.g., rasagiline, safinamide, selegiline)\*; **OR**
  - Catechol-O-methyl transferase (COMT) inhibitor (e.g., entacapone, opicapone, tolcapone)\*
- \*Please note: medications notated with an asterisk may require additional review
- II. Foscarbidopa/foslevodopa (Vyalev) is considered <u>investigational</u> when used for all other conditions, including but not limited to:
  - A. Mild Parkinson's disease symptoms
  - B. Parkinson's disease WITHOUT documentation of motor fluctuations, "wearing off" phenomenon

## **Renewal Evaluation**

- I. Member has received a previous prior authorization approval for this agent through this health plan or has been established on therapy from a previous health plan; **AND**
- II. Member is not continuing therapy based off being established on therapy through samples, manufacturer coupons, or otherwise. If they have, initial policy criteria must be met for the member to qualify for renewal evaluation through this health plan; **AND**
- III. Member has exhibited improvement or stability of disease symptoms [e.g., experienced improvement in motor symptoms, reduction in 'off' periods, etc.]

### **Supporting Evidence**

- I. Due to the complexity around the diagnosis of Parkinson's disease (PD) and the treatment options, therapy should be prescribed by, or in consultation with, a neurologist.
- II. Motor symptoms in PD affect as many as 77% of patients; these include physical, visible signs of PD: resting tremor, muscular rigidity, postural instability. These advance into falls, axial postural deformities, dysphagia, and in advanced disease, these pharyngeal dysfunctions have an increase aspiration risk and lead to higher numbers of upper respiratory tract infections and pneumonia. Pharmacotherapies for managing the symptoms of PD show the greatest efficacy early in the course of the disease. As symptoms become refractory to standard therapies, levodopa, patients begin experiencing fluctuations in symptoms (OFF periods) within two years of beginning therapy.
- III. Levodopa, administered in oral carbidopa/levodopa formulations, is the mainstay and most effective medication for management of PD motor symptom management. Currently, motor fluctuations are managed by increasing the patient's levodopa dose, reducing intake of dietary protein with levodopa administration, using longer acting carbidopa/levodopa formulations, and adding other agents that can be clinically useful in extending "on" time

(e.g., dopamine agonists, a catechol-O-methyl transferase (COMT) inhibitor, and/or a monoamine oxidase type B (MAO-B) inhibitor). A commonly encountered motor fluctuation is patients experiencing a "wearing off" near the end of the levodopa dose interval. For most patients who experience "wearing off" on a low dose of levodopa (e.g., ≤200 mg per dose), it is recommended to increase the levodopa dose. For patients who continue to experience "wearing off" at higher doses or who cannot tolerate higher doses due to dyskinesia, it is recommended to reduce the dose interval (with smaller individual doses of levodopa) and adding as needed extra doses at the end of the day. For patients with morning "wearing off" on immediate-release (IR) levodopa, adding on a bedtime dose of carbidopa-levodopa controlled-release (CR) tablet formulation may be beneficial; however, using CR tablets during the day may worsen motor fluctuations and lead to delayed-onset dyskinesia. Carbidopa-levodopa extended-release (ER) capsules show potential in reducing motor complications, but their broader use may be limited by cost and challenges in transitioning from levodopa tablets to ER capsules.

- IV. Adding a dopamine agonist (e.g., pramipexole, ropinirole, or rotigotine), a COMT inhibitor (e.g., entacapone, opicapone, or tolcapone), or MAO-B inhibitors (rasagiline, safinamide, or selegiline) may be needed if adjustments to levodopa for "wearing off" are insufficient or poorly tolerated. These options have comparable effects and are cost effective standards of care. While the choice of medication should be personalized for each patient, the primary considerations when adding adjunctive medications are the potential for worsened dyskinesia and nonmotor dopaminergic side effects (e.g., impulse control disorders, orthostatic hypotension, hallucinations, sleep disturbances, etc.). Given the high cost of foscarbidopa/foslevodopa (Vyalev), trials of several "wearing off" treatment options are available and should be considered prior to coverage.
- V. Device-assisted and surgical treatments are also available to improve motor function in selected patients with advanced PD and motor fluctuations, whose condition cannot be further improved by medical therapy. These treatments may include deep brain stimulation (DBS), focused ultrasound therapy (FUS), continuous levodopa-carbidopa intestinal gel (Duopa) infusion, and continuous subcutaneous apomorphine infusion (Apokyn, Kynmobi).
- VI. Advanced Parkinson's disease is not well defined in clinical literature, however advanced PD may be described as the later stages of the disease when symptoms have progressed significantly and impact daily life. Clinical trials often define advanced PD based on the presence of motor fluctuations, emergence of dyskinesia, and/or a certain amount of motor "off" time in a day and use progression of motor symptoms as a marker. Additional clinical features may include more difficulty with completing activities of daily living, severe motor fluctuations (tremors, rigidity, slow movement, increasing falls, motor "off" time in a day), non-motor symptoms (sleep disturbances, depression, anxiety), and emergence of cognitive decline (confusion, hallucinations, memory loss).
- VII. A Phase 3, 12-week, randomized, double-blind, double-dummy, active-controlled study compared the efficacy, safety, and tolerability of foscarbidopa/foslevodopa (Vyalev) to oral carbidopa-levodopa in patients with advanced Parkinson's Disease (PD). The study included patients ≥30 years of age with idiopathic PD that is levodopa-responsive. Participants must have been taking a minimum of 400 mg/day of Levodopa equivalents, have motor symptoms inadequately controlled by current therapy, have recognizable/identifiable "Off"

and "On" states (motor fluctuations), and have an average "Off" time of at least 2.5 hours/day over 3 consecutive PD Diary days with a minimum of 2 hours each day. Nonlevodopa-containing concomitant PD medications (e.g., dopamine agonists, MAO-B inhibitors, and amantadine) were allowed but regimens had to remain unchanged until study completion. A total of 141 patients were randomized 1:1 receiving either 24-hour/day continuous subcutaneous infusion of foscarbidopa/foslevodopa (Vyalev) plus oral placebo capsules (N=74) or 24-hour/day continuous subcutaneous infusion of a placebo solution plus oral carbidopa-levodopa IR tablets (N=67). The primary endpoint of good "on" time (defined as "on" time without dyskinesia plus "on" time with non-troublesome dyskinesia), was collected and averaged over three consecutive days and normalized to a typical 16-hour waking period. Secondary endpoints evaluated changes from baseline in normalized "off" time. Compared with oral carbidopa-levodopa, foscarbidopa/foslevodopa (Vyalev) showed a significantly greater increase in "on" time without troublesome dyskinesia (mean 2.72 vs. 0.97 hours; difference 1.75 hours; 95% CI (0.46 to 3.05); P = 0.008) and a significantly greater reduction in "off" time (-2.75 vs. -0.96 hours; difference -1.79 hours; 95% CI (-3.03 to -0.54); P = 0.005). Improvements in "on" time were observed as early as the first week and persisted throughout the 12 weeks. Tolerability and safety with long-term foscarbidopa/foslevodopa (Vyalev) were maintained in the 96-week open label extension (OLE) trial. Foscarbidopa/foslevodopa (Vyalev) was generally safe and well tolerated. Adverse events (AEs) were reported in 85% of patients in the foscarbidopa/foslevodopa (Vyalev) group versus 63% in the carbidopa-levodopa group. The most frequent AEs in foscarbidopa/foslevodopa (Vyalev) treatment arm (>10%) were infusion/catheter site reactions, infusion/catheter site infections, hallucinations, and dyskinesias, most of which were nonserious and mild to moderate in severity. The incidence of serious adverse events was generally similar between the treatment groups. Overall, the systemic safety profile of foscarbidopa/foslevodopa (Vyalev) was consistent with the established safety profile of other levodopa-containing therapies.

- VIII. One-quarter of participants in the foscarbidopa/foslevodopa (Vyalev) group had their motor symptoms controlled exclusively foscarbidopa/foslevodopa (Vyalev) in the absence of scheduled concomitant PD medications. Further investigation is needed to fully assess the potential of foscarbidopa/foslevodopa (Vyalev) to reduce or eliminate the simultaneous use of concomitant Parkinson's disease medications. Additionally, there were no significant changes in morning akinesia, sleep, or quality of life after adjusting for multiple analyses; However, numerical improvements indicate potential benefits of continuous 24-hour foscarbidopa/foslevodopa (Vyalev) continuous subcutaneous administration and merit further exploration.
- IX. In order to be effective, device-assisted and surgical therapies (e.g., DBS, LCIG, CSAI) require the patient to still retain a response to levodopa, albeit can be compromised by motor complications or other side effects of therapy.
- X. Foscarbidopa/foslevodopa (Vyalev) may offer a more convenient treatment option for the patient population that is currently addressed by Duopa and may replace oral levodopa-containing medications and catechol-O-methyltransferase (COMT) inhibitors for patients transitioning to it, but patients may be on other agents (e.g. MAO-B inhibitors, dopamine agonists) for the treatment of advanced PD. A reduction in concomitant PD medications,

- followed by an adjustment in foslevodopa/foscarbidopa dosage, may be considered during therapy. Subthalamic nucleus deep brain stimulation (STN-DBS) is a surgical option for patients with advanced PD and motor complications refractory to oral treatment.

  Foscarbidopa/foslevodopa (Vyalev) may serve as a bridge for patients with advanced PD who are no longer adequately controlled with oral medications but whose PD is not advanced enough to warrant STN-DBS.
- XI. As prodrugs of carbidopa-levodopa, foscarbidopa/foslevodopa (Vyalev) has higher solubility than both oral carbidopa-levodopa and carbidopa-levodopa enteral suspension (Duopa), which may allow for reduced volume and drug to be delivered subcutaneously. Both delivering continuous carbidopa-levodopa to patients with advanced PD, carbidopa-levodopa enteral suspension (Duopa) is an enteral suspension gel of carbidopa-levodopa that is delivered continuously by a pump through a PEG-J procedure tube into the small intestine as a continuous daytime (16-hour) infusion. Duopa requires surgery for placement of the tube into the small intestine/jejunum.
- XII. The set quantity limit is less than maximum recommended dose and QLEs may be appropriate so long as max TDD per label is not exceeded (see appendix below).

## **Investigational or Not Medically Necessary Uses**

- I. Foscarbidopa/foslevodopa (Vyalev) has not been FDA-approved, or sufficiently studied for safety and efficacy for the conditions or settings listed below:
  - A. Mild Parkinson's disease symptoms
    - i. Foscarbidopa/foslevodopa (Vyalev) has not been studied in patients with mild Parkinson's disease or Parkinson's disease without motor fluctuations; therefore, it would be considered investigational when Foscarbidopa/foslevodopa (Vyalev) is requested in those settings.
  - B. Parkinson's disease WITHOUT documentation of motor fluctuations, "wearing off" phenomenon

## **Appendix**

- I. Foscarbidopa/foslevodopa (Vyalev) is administered for subcutaneous administration only, preferably in the abdomen via the VYAFUSER pump. Patients must be trained on the proper use of foscarbidopa/foslevodopa (Vyalev) and the delivery system prior to initiating. The maximum recommended daily dosage of foscarbidopa/foslevodopa (Vyalev) is 3,525 mg of foslevodopa (approximately 2,500 mg levodopa). Available as cartons of 7 x 10-mL vials.
  - a. Dosing and Instructions for use: vyalev pat vyafuserpump.pdf
  - b. The dose may be adjusted to reach a clinical response that maximizes the functional "On" time and minimizes the number and duration of "Off" episodes and "On" episodes with troublesome dyskinesia.
- XIII. Prescribing a backup oral carbidopa-levodopa product is recommended in the event that delivery of foscarbidopa/foslevodopa (Vyalev) is interrupted, which may result in underdosing. Patients should avoid sudden discontinuation or rapid dose reduction of foscarbidopa/foslevodopa (Vyalev), without administration of alternative dopaminergic therapy.



XIV. Foscarbidopa/foslevodopa (Vyalev) is contraindicated in patients who are currently taking a nonselective monoamine oxidase inhibitor (MAOi) or have recently (within 2 weeks) taken a nonselective MAOi. Nonselective MAOi's currently available in the United States include phenelzine (Nardil), isocarboxazid (Marplan), and tranylcypromine (Parnate). Hypertension can occur if these drugs are used concurrently.

#### References

- 1. Vyalev subcutaneous injection [prescribing information]. North Chicago, IL: AbbVie; October 2024.
- 2. Fox SH, Katzenschlager R, Lim SY, et al. International Parkinson and movement disorder society
- 3. evidence-based medicine review: Update on treatments for the motor symptoms of Parkinson's disease. Mov Disord. 2018;33(8):1248-1266
- Soileau MJ, Aldred J, Budur K, et al. Safety and efficacy of continuous subcutaneous foslevodopa-foscarbidopa in patients with advanced Parkinson's disease: a randomised, double-blind, active-controlled, phase 3 trial [published correction appears in Lancet Neurol. 2023 Mar;22(3):e5. doi: 10.1016/S1474-4422(23)00048-0]. *Lancet Neurol*. 2022;21(12):1099-1109. doi:10.1016/S1474-4422(22)00400-8
- 5. Correction to Lancet Neurol 2022; 21: 1099-109. Lancet Neurol. 2023;22(3):e5. doi:10.1016/S1474-4422(23)00048-0
- 6. Aldred, J., et al. Continuous Subcutaneous Foslevodopa/Foscarbidopa in Parkinson's Disease: Safety and Efficacy Results From a 12-Month, Single-Arm, Open-Label, Phase 3 Study. *Neurol Ther.* 2023 Dec;12(6):1937-1958.
- 7. Freitas, ME., et al. Motor Complications of Dopaminergic Medications in Parkinson's Disease. Semin Neurol. 2017;37(2):147-157.
- 8. Aslam S, Manfredsson F, Stokes A, Shill H. "Advanced" Parkinson's disease: A review. *Parkinsonism Relat Disord*. 2024;123:106065. doi:10.1016/j.parkreldis.2024.106065
- 9. Liang, TW. Medical management of motor fluctuations and dyskinesia in Parkinson disease. In Post T, ed. UpToDate. UpToDate; 2024. Accessed January 10, 2025. www.uptodate.com

## **Related Policies**

Policies listed below may be related to the current policy. Related policies are identified based on similar indications, similar mechanisms of action, and/or if a drug in this policy is also referenced in the related policy.

Policy Name	Disease state
pimavanserin (Nuplazid) Policy	Parkinson's disease psychosis
istradefylline (Nourianz) Policy	Parkinson's disease
levodopa (Inbrija) Policy	Parkinson's disease
apomorphine (Apokyn, Kynmobi) Policy	Parkinson's disease

Action and Summary of Changes	Date
Policy created	01/2025



# fostemsavir (Rukobia)



Policy Type: PA/SP Pharmacy Coverage Policy: UMP204

## **Description**

Fostemsavir (Rukobia) is an orally administered gp120 attachment inhibitor.

## **Length of Authorization**

Initial: Three monthsRenewal: 12 months

## **Quantity Limits**

Product Na	ame	Dosage Form	Indication	Quantity Limit
fostemsav (Rukobia		600 mg extended- release tablets	Human immunodeficiency virus type 1 (HIV-1) infection	60 tablets/30 days

#### **Initial Evaluation**

- I. Fostemsavir (Rukobia) may be considered medically necessary when the following criteria are met:
  - A. Member is 18 years of age or older; AND
  - B. Medication is prescribed by, or in consultation with, an infectious disease or HIV specialist; **AND**
  - C. Provider attestation that fostemsavir (Rukobia) will be used in combination with at least one other antiretroviral medication; **AND**
  - D. Member has a diagnosis of **human immunodeficiency virus type 1 (HIV-1) infection** when all of the following are met:
    - 1. Provider attests the member is heavily treatment-experienced as indicated by treatment failure, contraindication, intolerance, and/or resistance to medications in three or more classes of HIV therapies; AND
    - 2. Provider attests the member has two or less remaining medications that are fully active and available to construct a viable treatment regimen; AND
    - **3.** The member is failing their current treatment regimen, as defined by HIV-1 RNA viral load greater than, or equal to, (≥) 200 copies/mL; **AND**
    - **4.** The member does not have concurrent untreated hepatitis B infection.
- II. Fostemsavir (Rukobia) is considered investigational when used for all other conditions.



#### **Renewal Evaluation**

- I. Member has received a previous prior authorization approval for this agent through this health plan or has been established on therapy from a previous health plan; **AND**
- II. Member is not continuing therapy based off being established on therapy through samples, manufacturer coupons, or otherwise. If they have, initial policy criteria must be met for the member to qualify for renewal evaluation through this health plan; **AND**
- III. Documentation of disease response to treatment defined by improvement or stability of disease symptoms [e.g., decreased HIV-1 RNA, increased CD4 cell count from baseline].

## **Supporting Evidence**

- I. Fostemsavir (Rukobia) has not been studied in randomized controlled trials in pediatric patients <18 years of age.
- II. In the pivotal Phase 3 trial (BRIGHTE), subjects were given fostemsavir (Rukobia) in combination with other antiretroviral(s). Per the National Institute for Health recommendations, HIV-1 infections should never be treated with monotherapy. Fostemsavir (Rukobia) is not approved as monotherapy and must be used in combination with other antiretroviral(s).
- III. In the BRIGHTE trial, subjects were included if they had documented resistance, contraindication, or intolerance to three or more antiretroviral classes and had two or less fully active and available antiretroviral agents in two or fewer classes of which a treatment regimen could be constructed. Fostemsavir (Rukobia) is only approved for use in heavily treatment-experienced individuals.
- IV. The primary efficacy endpoint in the BRIGHTE trial was the adjusted mean log<sub>10</sub> change in HIV-1 RNA from baseline after Day 8 which was -0.17 in the placebo group and -0.79 in the fostemsavir (Rukobia) group (difference: -0.625; 95% CI: -0.810, -0.441; p<0.0001). Increase in CD4 count was found to be clinically significant after 96 weeks. The mean increase was 204.7 c/mm3 and 119.1 for randomized and non-randomized cohorts, respectively. Patients with the lowest CD4 counts at baseline (<20 c/mm3) showed the largest increase by week 96 with a mean of 239.8 c/mm3, a clinically meaningful improvement.
- V. In clinical trials HIV-1 RNA suppression was seen after Day 8, thus the initial authorization of three months ensures that there is adequate time to respond to treatment and that the therapy remains safe and effective.
- VI. The National Institute for Health defines virologic failure as the inability to maintain suppression of HIV RNA <200 copies/mL and persistent viral loads at this level are often indicative of the viral evolution and drug-resistance mutations.
- VII. Subjects with chronic, untreated hepatitis B (HBV) co-infection were excluded from the BRIGHTE trial. Elevations in hepatic transaminases were more commonly observed in subjects with HBV co-infection and consistent with HBV reactivation, particularly when anti-hepatitis therapy was discontinued.

#### **Investigational or Not Medically Necessary Uses**

I. Fostemsavir (Rukobia) has not been sufficiently studied for safety and efficacy for any other condition to date.



### References

- 1. Rukobia [Prescribing Information]. Research Triangle Park, NC: ViiV Healthcare. July 2020.
- 2. NIH AIDSInfo. Guidelines for the Use of Antiretroviral Agents in Adults and Adolescents Living with HIV (2019)
- 3. Rukobia (fostemsavir) Integrated Review. FDA. 2020
- 4. Fostemsavir in adults with multi-drug resistant HIV-1 infection (BRIGHTE). *N Engl J Med*. 2020 Mar 26;382(13):1232-1243. (NCT 02362503)

Action and Summary of Changes	Date
Addition of HIV-specialist to criterion 1B, addition of establishing therapy through a different health plan in	
the renewal criteria, removal of requirement for HIV resistance assessment from renewal criteria as	03/2021
response to treatment is already being assessed via decrease HIV RNA, addition of supporting evidence V.	
Policy created	11/2020



# fruquintinib (Fruzaqla™) UMP POLICY



Policy Type: PA/SP Pharmacy Coverage Policy: UMP290

## **Description**

Fruquintinib (Fruzaqla) is a selective vascular endothelial growth factor (VEGF) receptor kinase inhibitor.

## **Length of Authorization**

Initial: six monthsRenewal: 12 months

## **Quantity Limits**

Product Name	Indication	Dosage Form	Quantity Limit
fruquintinib (Fruzagla)	Metastatic colorectal	1 mg cap	84 caps/28 days
Truquittilib (Fruzaqia)	cancer (mCRC)	5 mg cap	21 caps/28 days

### **Initial Evaluation**

- I. Fruquintinib (Fruzaqla) may be considered medically necessary when the following criteria are met:
  - A. Member is 18 years of age or older; AND
  - B. Medication is prescribed by, or in consultation with, an oncologist; AND
  - C. Medication is not used in combination with any other oncology therapy; AND
  - D. A diagnosis of metastatic colorectal cancer (mCRC); AND
    - The member has been previously treated with a fluoropyrimidine (e.g., fluorouracil, capecitabine, etc.), oxaliplatin, and irinotecan-based chemotherapy;
       AND
    - 2. The member has been previously treated with an anti-VEGF therapy (e.g. bevacizumab, Zaltrap, Cyramza, etc.); **AND**
    - 3. Treatment with trifluridine-tipiracil (Lonsurf) has been ineffective, contraindicated, or not tolerated; **AND**
    - 4. The tumor has been tested and is documented to be RAS mutant-type; **OR** 
      - i. The tumor has been tested and is documented to be RAS wild-type; AND
        - a. The tumor is a right-sided tumor; OR
        - The tumor is a left-sided tumor; AND
          - i. The member has been previously treated with an anti-EGFR therapy (e.g., cetuximab, panitumumab)
- II. **Fruquintinib (Fruzaqla)** is considered <u>investigational</u> when used for all other conditions, including but <u>not limited to</u>:
  - A. Fruquintinib (Fruzagla) used in combination with another oncology therapy
  - B. Gastroesophageal junction adenocarcinoma
  - C. Breast cancer
  - D. Non-small cell lung cancer (NSCLC)



- E. Soft tissue sarcoma
- F. Advanced pancreatic cancer

#### **Renewal Evaluation**

- I. Member has received a previous prior authorization approval for this agent through this health plan or has been established on therapy from a previous health plan; **AND**
- II. Member is not continuing therapy based off being established on therapy through samples, manufacturer coupons, or otherwise. If they have, initial policy criteria must be met for the member to qualify for renewal evaluation through this health plan; **AND**
- III. Clinical documentation of response to treatment (e.g., stabilization of disease, decrease in tumor size or tumor spread, lack of disease progression); **AND**
- IV. Medication is not used in combination with any other oncology therapy

## **Supporting Evidence**

- I. Colorectal cancer (CRC) is the third most prevalent cancer worldwide and the second most common cause of cancer death in the United States. Initial clinical presentation as mCRC occurs in approximately 20% of patients and nearly 70% of patients with localized disease eventually develop metastases. In 2023, approximately 150,000 individuals will be diagnosed with CRC and over 50,000 individuals will die from the disease. Given the complexity of management of mCRC, the treatment of mCRC must be initiated by, in or consultation with, an oncologist.
- II. CRC originates from the epithelial tissue of the colon, and it may develop either on the right side or left side of the colon. Therapeutic responses, disease progression, and overall survival vary depending on the position of the tumor. The difference between left and right tumors can be attributed to anatomical and developmental origin, or distinct carcinogenic factors (such as difference in bacterial population) or a combination of both. Multiple retrospective analyses (CRYSTAL, FIRE-3, and Canadian NCIC CO.17 trial) found that left-sided CRC has a better prognosis and responds better to anti-EGFR therapy compared to right-sided CRC. Studies have demonstrated that anti-EGFR therapies improved the overall survival in patients with left-sided KRAS wild type tumors, but not in patients with right-sided wild type tumors.
  - Right-sided tumors occur in the ascending colon, and proximal two thirds of the
    transverse colon and mutations in the DNA mismatch repair pathway are commonly
    observed. These tumors generally have a flat histology and are harder to diagnose,
    which may result in more advanced and larger tumors at diagnosis. Right-sided CRC
    patients do not respond well to anti-EGFR therapy. Microsatellite DNA mismatch
    repair pathway (MSI or dMMR) may be an important prognostic factor to consider
    when deciding whether to use adjuvant chemotherapy in patients with stage II
    disease.
  - Left-sided tumors occur in the descending and sigmoid colon, and distal one third of
    the transverse colon and chromosomal instability pathway-related mutations, such
    as KRAS, APC, PIK3CA, p53 mutations, are more commonly observed. These tumors
    generally have polypoid-like morphology, which makes them easier to diagnose in
    early stages of carcinogenesis. Up to 85% of CRC are left-sided tumors. Left-sided
    CRC patients benefit more from targeted therapies such as anti- epidermal growth
    factor receptor (EGFR) therapy, due to the pathway-related mutation.



- III. Fruquintinib (Fruzaqla) is the fifth FDA-approved anti-VEGF agent indicated for treatment of mCRC. Fruquintinib (Fruzaqla) is the first and only selective inhibitor of all three VEGF receptor kinases for previously treated mCRC regardless of biomarker status. It is FDA-approved for the treatment of metastatic colorectal cancer (mCRC) previously treated with fluoropyrimidine-, oxaliplatin-, and irinotecan-based chemotherapy, anti-VEGF therapy, and, if RAS wild-type, an anti-EGFR therapy. Fruquintinib (Fruzaqla) is an oral capsule given once daily for 21 days out of a 28-day cycle.
- IV. The National Comprehensive Cancer Network (NCCN) guidelines recommend fluoropyrimidine-, oxaliplatin-, and irinotecan-based chemotherapy with or without bevacizumab as first and second line therapy, with immune checkpoint inhibitors, anti-epidermal growth factor receptor (EGFR) agents if RAS wildtype, and anti-VEGF therapy. NCCN guidelines recommend fruquintinib (Fruzaqla) as a third line treatment (category 2A) for mCRC, joining trifluridine-tipiracil (Lonsurf) ± bevacizumab and regorafenib (Stivagra) as category 2A recommended agents. NCCN guidelines recommend anti-EGFR therapy prior to fruquintinib (Fruzaqla) in mCRC, RAS wild type, left-sided tumors.
  - NCCN guidelines remain silent on the best sequence of therapy in the third- and fourth-line setting. The FRESCO-2 trial permitted previous treatment with trifluridine-tipiracil (Lonsurf) prior to randomization, and 91% of participants received prior trifluridine-tipiracil (Lonsurf) therapy. As the majority of participants had prior trifluridine-tipiracil (Lonsurf) therapy, requiring step through trifluridinetipiracil (Lonsurf) is both clinically appropriate and cost-effective.
- V. Fruquintinib (Fruzaqla) was studied in a Phase 3, international, multicenter, randomized (2:1), double-blinded, placebo-controlled study (FRESCO-2) in 691 patients with mCRC who had received all current standard approved cytotoxic and targeted therapies [fluoropyrimidine, oxaliplatin, and irinotecan chemotherapy, anti-VEGF therapy, and anti- EGFR therapy (if RAS wild type)] and progressed on, or were intolerant to, trifluridine-tipiracil and/or regorafenib. Participants were randomized to receive fruquintinib (Fruzaqla) 5mg daily in addition to best supportive care (BSC) or placebo with BSC. Baseline characteristics were similar between both groups: median age 64 years, 63% of patients had RAS mutation, median number of previous therapies was four (96% of patients received previous anti-VEGF therapy and all participants received trifluridine-tipiracil (Lonsurf) and/or regorafenib (Stivara). The median OS was 7.4 months for the fruquintinib-treated group compared to 4.8 months for the placebo group, HR 0.66 (95% CI 0·55–0·80; p<0·0001).</p>
- VI. Fruquintinib (Fruzaqla) was also studied in a randomized, double-blinded, placebo-controlled, multicenter, Phase 3 clinical trial completed in China (FRESCO). A total of 416 participants aged 18-75 years with mCRC that progressed after 2 lines of chemotherapy were randomized in a 2:1 ratio to receive either fruquintinib (Fruzaqla) 5mg daily plus best supportive care or placebo with best supportive care. Median overall survival was significantly prolonged with fruquintinib (Fruzaqla) compared with placebo (9.3 months [95% CI, 8.2-10.5] vs 6.6 months [95% CI, 5.9-8.1]); HR 0.65 (95% CI, 0.51-0.83; P<0.001). However, at the time of the study, standard treatment practices for metastatic colorectal cancer in China were not the same as the standard treatment practices in the United States. Only one-third of the patients had received previous anti-VEGF therapy, and none had received trifluridine—tipiracil or regorafenib.
- VII. The safety profile of fruquintinib (Fruzaqla) is similar to that of other FDA-approved anti-VEGF agents indicated for mCRC. Adverse events did occur more frequently in the fruquintinib (Fruzaqla) group compared to placebo. The most common adverse events were hypertension (37% vs 9%), asthenia (34% vs 23%), and hand-foot syndrome (19% vs 3%). A total of 93 (20%) patients who received fruquintinib (Fruzaqla) and 49 (21%) who received placebo discontinued

- treatment due to adverse events (asthenia and gastrointestinal perforation, proteinuria, and elevated LFTs).
- VIII. The use of fruquintinib (Fruzaqla) has not been studied in combination with other oncology therapies, and due to lack of safety and efficacy data with a combination regimen, these agents should not be used together.

## **Investigational or Not Medically Necessary Uses**

- I. Fruquintinib (Fruzaqla) has not been FDA-approved, or sufficiently studied for safety and efficacy for the conditions or settings listed below:
  - A. Fruquintinib (Fruzaqla) used in combination with another oncology therapy. Fruquintinib (Fruzaqla) was studied as monotherapy in the FRESCO and FRESCO-2 trials.
  - B. Gastroesophageal junction adenocarcinoma
    - i. Fruquintinib plus paclitaxel demonstrated improvements in progression-free survival, objective response rate, disease control rate, and more, in patients with advanced gastric or gastroesophageal junction adenocarcinoma in a Phase 3 FRUTIGA study. Results are to be shared with the China National Medical Products Administration.
  - C. Breast cancer
    - i. There is an ongoing open-label study evaluating fruquintinib in HER2- breast cancer (NCT03251378)
  - D. NSCLC
    - i. There was a withdrawn trial evaluating fruquintinib in NSCLC
  - E. Soft tissue sarcoma
    - i. There is a recruiting trial evaluating fruquintinib in chemotherapy resistant soft tissue sarcoma in China (NCT05142631)
  - F. Advanced pancreatic cancer Phase 2 trial evaluating fruquintinib in advanced pancreatic cancer in China

### References

- Dasari A, Lonardi S, Garcia-Carbonero R, et al. Fruquintinib versus placebo in patients with refractory metastatic colorectal cancer (FRESCO-2): an international, multicentre, randomised, double-blind, phase 3 study. Lancet. 2023;402(10395):41-53.
- 2. Li J, Qin S, Xu RH, et al. Effect of Fruquintinib vs Placebo on Overall Survival in Patients With Previously Treated Metastatic Colorectal Cancer: The FRESCO Randomized Clinical Trial. JAMA. 2018;319(24):2486-2496.
- 3. The NCCN Colon Cancer Clinical Practice Guidelines in Oncology (Versions 4.2023 Nov 16, 2023). 2023 National Comprehensive Cancer Network. Available at: http://www.nccn.org. Accessed on December 1, 2023.
- 4. Fruzagla (fruguintinib) [prescribing information]. Lexington, MA: Takeda Pharmaceuticals; November 2023.
- 5. UpToDate, Inc. Systemic therapy for nonoperable metastatic colorectal cancer: Approach to later lines of systemic therapy. UpToDate [database online]. Waltham, MA. Last updated October 19, 2023. Available at: http://www.uptodate.com/home/index.html.

## **Related Policies**

Policies listed below may be related to the current policy. Related policies are identified based on similar indications, similar mechanisms of action, and/or if a drug in this policy is also referenced in the related policy.

Policy Name	Disease state	
regorafenib (Stivara®) Policy	Gastrointestinal stromal tumor, metastatic colorectal cancer,	
1.980.0.000	hepatocellular carcinoma	
trifluridine/tipiracil (Lonsurf®) Policy	Stomach or esophagogastric adenocarcinoma, metastatic colorectal	
timaname/tipiracii (Lonsari / Policy	cancer	
encorafenib (Braftovi®), binimetinib	Malignant melanoma (BRAF V600E mutation), metastatic colorectal	
(Mektovi®) Policy	cancer with BRAF V600E mutation	

Action and Summary of Changes	
Removed split fill requirement as package in unbreakable	
Policy created	



# futibatinib (Lytgobi®)



Policy Type: PA/SP Pharmacy Coverage Policy: UMP266

Split Fill Management\*

## Description

Futibatinib (Lytgobi) is an orally administered selective inhibitor of fibroblast growth factor receptor 1-4 (FGFR) and targets tumors harboring an FGFR2 fusion or other rearrangements.

## **Length of Authorization**

N/A

## **Quantity Limits**

Product Name	Indication	Dosage Form	Quantity Limit
		12 mg dose pack (84 tablets of 4 mg)	84/28
futibatinib (Lytgobi)	Intrahepatic cholangiocarcinoma, advanced or metastatic, with FGFR2	16 mg dose pack (112 tablets of 4 mg)	112/28
	fusion or rearrangement	20 mg dose pack (140 tablets of 4 mg)	140/28

### **Initial Evaluation**

I. Futibatinib (Lytgobi)is considered <u>investigational</u> when used for all conditions, including <u>but not limited to Intrahepatic cholangiocarcinoma</u> (iCCA).

## **Renewal Evaluation**

I. N/A

## **Supporting Evidence**

- I. Futibatinib (Lytgobi) is a selective inhibitor of fibroblast growth factor receptor 1-4 (FGFR), FDA-approved for adult patients with previously treated, unresectable, locally advanced, or metastatic intrahepatic cholangiocarcinoma (iCCA) harboring an FGFR2 fusion or other rearrangements. Futibatinib (Lytgobi) is a once-daily orally administered tablet.
- II. Futibaitinib (Lytgobi) is the third FGFR2 inhibitor and joins infigratinib (Truseltiq) and pemigatinib (Pemazyre), which are indicated for previously treated patients with advanced or metastatic CCA. It should be noted that as of March 2023, infigratinib (Truseltiq) is scheduled to be withdrawn from the US market.



- III. The FDA approval for futibatinib (Lytgobi) is limited only to the treatment of iCCA. On the other hand, pemigatinib (Pemazyre) carris a broader FDA-approved indication for the treatment of CCA (iCCA and eCCA). National Comprehensive Cancer Network (NCCN) guidelines have included Futibatinib (Lytgobi) alongside pemigatinib (Pemazyre) and infigratinib (Truseltiq) as a subsequent-line therapy, useful in CCA with FGFR2 mutations (Category 2A).
- IV. Futibaitinib (Lytgobi) was studied in an ongoing open-label, single-arm, multi-cohort phase 1/2 trial (N= 103). Patients with unresectable, advanced, or metastatic iCCA, who had received at least one prior platinum-based systemic therapy were administered futibatinib (Lytgobi) for a median of 9.1 months. At median follow-up, an objective response rate (ORR) of 41.7% (95% CI, 32, 52) was reported, with all participants reporting a partial response (PR). Additionally, a median PFS of 8.9 months and median OS of 20 months were observed.
- V. Futibaitinib (Lytgobi) was FDA-approved under the accelerated approval pathway. Continued approval for this indication may be contingent upon verification of clinical benefit in confirmatory trials.
- VI. The quality of evidence is considered low due to single-arm, open-label study design with unknown impact on clinically meaningful outcomes such as morbidity, mortality, health-related quality-of-life, or symptom improvement in treated patients. OS remains an exploratory outcome due to the observational study design and requires confirmation in a subsequent clinical trial. Additionally, the efficacy of futibatinib (Lytgobi) in comparison with, as well as after progression on pemigatinib (Pemazyre) remains unknown.
- VII. Most CCA patients present with advanced-stage or unresectable tumors at diagnosis, wherein platinum-based chemotherapy (cisplatin with gemcitabine and/ or durvalumab (Imfinzi)) remains the standard of care. For patients, who progress on the first-line therapy, FOLFOX is the preferred subsequent-line option, along with 5-fluorouracil (5-FU), capecitabine, and paclitaxel as alternatives. Targeted therapies may be considered as subsequent-line options based on the presence of amenable mutations (e.g., entrectinib (Rozlytrek) and larotrectinib (Vitrakvi) for CCA with NTRK gene fusions).
- VIII. Currently, there are other clinical trials (Phase 1b / 2) ongoing for futibatinib (Lytgobi) in the settings of metastatic breast cancer, cholangiocarcinoma, endometrial cancer, urothelial cancer etc. as a monotherapy as well as in combination with other agents (e.g., binimitinib, pembrolizumab). These clinical trials are in early phases and as of January 2023, data is not available for review.
- IX. Single-arm, open-label clinical trial may provide indicators of primary efficacy. However, data from these trials are insufficient to determine causal relationship between the drug use with patient outcomes and may not be clinically meaningful to make healthcare decisions.

  Additionally, the primary endpoint, Overall Response Rate (ORR), despite being considered an optimal marker for a single-arm study design, is not a strong surrogate marker. ORR is not a direct measure of benefit and cannot be used as a comprehensive measure of drug activity.
- X. Targeted therapies in oncology have garnered interest in recent years and may be considered part of a paradigm shift in the management of CCA based on histology and actionable driver mutations. However, while initially effective, many targeted therapies have been associated with increased drug resistance after their initial use. Acquired resistance to current molecularly targeted therapies presents a major clinical challenge. Additionally, the targeted therapy approach is also susceptible to failure due to escape mutations. To date, the clinical data for FGFR2 inhibitors do not support robust conclusions regarding their safety, efficacy, and long-term impact on disease outcomes.

XI. Due to lack of conclusive clinical data to direct a path to curative therapies, NCCN guidelines note that the best management for any patient with cancer is in a clinical trial setting, and participation in a trial is especially encouraged. Patients participating in clinical trials receive regular care, often at leading healthcare facilities with experts in the field while participating in important medical research and further advancements in treatment, with close safety monitoring and follow-up. Participation in a clinical trial remains the most favorable treatment option for patients with advanced iCCA. Despite the accelerated FDA approval, continued approval of futibatinib (Lytgobi) as a subsequent-line treatment of iCCA, remains contingent upon verification of clinical benefit in confirmatory trials.

## **Investigational or Not Medically Necessary Uses**

*I.* Futibatinib (Lytgobi) has not been sufficiently studied for safety and efficacy for any condition to date.

#### References

- 1. Goyal L, Meric-Bernstam F, Hollebeque A, et al. Updated results of the FOENIX-CCA2 trial: Efficacy and safety of futibatinib in intrahepatic cholangiocarcinoma (iCCA) harboring FGFR2 fusions/rearrangements. J Clin Oncol 2022;40: Abstract 4009.
- Meric-Bernstam F, Bahleda R, Hierro C, Sanson M, Bridgewater J, Arkenau HT, Tran B, Kelley RK, Park JO, Javle M, He Y, Benhadji KA, Goyal L. Futibatinib, an Irreversible FGFR1-4 Inhibitor, in Patients with Advanced Solid Tumors Harboring FGF/FGFR Aberrations: A Phase I Dose-Expansion Study. Cancer Discov. 2022 Feb;12(2):402-415. doi: 10.1158/2159-8290.CD-21-0697. Epub 2021 Sep 22. PMID: 34551969.
- 3. Lytgobi. Package insert. Taiho Pharmaceutical Co. Ltd; September 2022.
- 4. National Comprehensive Cancer Network. Hepatobiliary Cancers (Version 3.2022). NCCN. October 14, 2022. Accessed November 7, 2022. hepatobiliary.pdf (nccn.org)

#### **Related Policies**

Policies listed below may be related to the current policy. Related policies are identified based on similar indications, similar mechanisms of action, and/or if a drug in this policy is also referenced in the related policy.

Policy Name	Disease state	
pemigatinib (Pemazyre)	Previously treated, unresectable, locally advanced, or metastatic	
penngatinio (remazyre)	cholangiocarcinoma with FGFR2 fusions or rearrangements	

Action and Summary of Changes	
Policy created	02/2023

<sup>\*</sup> The Moda Split Fill program is a physician-centric, patient engagement program intended to provide enhanced patient and physician support while accomplishing the goals of minimizing waste and avoiding incremental healthcare costs due to medication intolerance and unexpected change or termination of therapy regimen. Under the Split Fill program, the identified medications are programmed for fills of up to a 14 or 15-day supply for the duration of the first three months (86 or 90 days) of therapy. This program affords additional interactions with a specialty pharmacist, allowing more frequent assessments of side effects and barriers to adherence. Each fill is administered at half of the member cost-share, thereby reducing the economic burden if they must discontinue therapy mid-month.



## gabapentin ER (Gralise®); gabapentin enacarbil (Horizant®) UMP POLICY



## Policy Type: PA

## Pharmacy Coverage Policy: UMP197

## **Description**

Gabapentin ER (Gralise) is an orally administered anticonvulsant. Gabapentin enacarbil (Horizant) is a prodrug of gabapentin.

## **Length of Authorization**

Initial: Six monthsRenewal: 12 months

## **Quantity Limits**

Product Name	Dosage Form	Indication	Quantity Limit	
	300 mg tablets			
	450 mg tablets		60 tablets/30 days	
gabapentin ER	600 mg tablets			
(Gralise)	750 mg tablets	Postherpetic neuralgia		
	900 mg tablets			
	300 mg-600mg tablets		33 tablets (1 pack)/30 days	
	Blister/Starter Pack			
generic gabapentin	300 mg capsules	Postherpetic neuralgia	60 capsules/30 days	
ER	600 mg capsules	Postrier petic rieur aigia	oo capsules/30 days	
gabapentin	300 mg tablets	Postherpetic neuralgia;	30 tablets/30 days	
enacarbil (Horizant)	600 mg tablets	Restless leg syndrome	60 tablets/30 days	

## **Initial Evaluation**

- I. **Gabapentin ER (Gralise) or gabapentin enacarbil (Horizant)** may be considered medically necessary when the following criteria are met:
  - A. Member is 18 years of age or older; AND
  - B. A diagnosis of one of the following:
    - 1. Postherpetic neuralgia (PHN); AND
      - i. Treatment with gabapentin, greater than or equal to, 1800 mg per day has been ineffective, contraindicated, or not tolerated; **AND**
      - ii. Treatment with pregabalin has been ineffective, contraindicated, or not tolerated; AND
      - iii. If the request is for brand gabapentin ER (Gralise) 300mg or 600mg,
         treatment with generic gabapentin ER 300mg or 600mg has been ineffective,
         not tolerated, or contraindicated; OR
        - a. Request is for 450mg, 750mg, 900mg, or 300mg-600mg starter pack; **OR**



- 2. Moderate-to-severe primary restless leg syndrome; AND
  - i. Request is for gabapentin enacarbil (Horizant); AND
  - Treatment with <u>all</u> of the following has been ineffective, contraindicated, or not tolerated:
    - a. pramipexole; AND
    - b. ropinirole; AND
    - c. pregabalin
- II. Gabapentin ER (Gralise) and gabapentin enacarbil (Horizant) are considered <u>investigational</u> when used for all other conditions, including but <u>not limited to</u>:
  - A. Diabetic peripheral neuropathy
  - B. Postmastectomy pain syndrome
  - C. Seizures
  - D. Other neuropathic pain

#### **Renewal Evaluation**

- I. Member has received a previous prior authorization approval for this agent through this health plan; **AND**
- II. Member is not continuing therapy based off being established on therapy through samples, manufacturer coupons, or otherwise. If they have, initial policy criteria must be met for the member to qualify for renewal evaluation through this health plan; **AND**
- III. A diagnosis of one of the following:
  - A. Restless Leg Syndrome (RLS); AND
    - 1. Member has exhibited improvement or stability of restless leg syndrome symptoms [e.g., improved pain, sleep, fatigue]; **OR**
  - B. Postherpetic neuralgia (PHN); AND
    - 1. Member has exhibited improvement or stability of symptoms [e.g. improved pain, skin sensitivity].

## **Supporting Evidence**

- I. Gabapentin ER (Gralise) and gabapentin enacarbil (Horizant) have not been adequately studied for safety and efficacy in pediatric patients under the age of 18 years.
- II. A phase 3, placebo-controlled, randomized trial has shown gabapentin ER (Gralise) to be efficacious in decreasing pain associated with postherpetic neuralgia over placebo (p=0.013). Phase 4 studies have similarly suggested effectiveness in pain reduction in patients with postherpetic neuralgia.
- III. A phase 3, placebo-controlled, randomized trial has shown gabapentin enacarbil (Horizant) to be efficacious in reducing pain associated with postherpetic neuralgia over placebo (p=0.013) after 13 weeks.
- IV. Guidelines for postherpetic neuralgia recommend immediate release gabapentin as a first line treatment option. It is recommended patients trial gabapentin IR before switching to an extended-release gabapentin product such as gabapentin ER (Gralise) or gabapentin enacarbil (Horizant).



- V. Standard of care for treatment of postherpetic neuralgia includes use of pregabalin as first line therapy.
- VI. A phase 4, placebo-controlled randomized trial found gabapentin enacarbil (Horizant) to improve restless leg syndrome symptoms on patient reported scales (IRLS) over placebo (p=0.014) as well as clinician-assessed (CGI-I) scales (p=0.004) after 12 weeks of treatment.
- VII. Restless leg syndrome guidelines, as published by the American Academy of Neurology (AAN), recommend dopamine agonists (e.g. pramipexole, ropinirole, rotigotine) and gabapentin enacarbil (Horizant) as first line treatment options. A small (n=39) double-blind, placebo-controlled trial investigated a possible reduced response to gabapentin enacarbil (Horizant) following long-term dopaminergic treatment. A significant difference (p=0.045) in restless leg syndrome symptoms (IRLS) was found between dopamine treatment-naïve and dopamine treatment-experienced individuals when treated with gabapentin enacarbil (Horizant). Patients who were dopamine-experienced had been treated with a dopamine agonist for at least 90% of the past 5 consecutive years. Although gabapentin enacarbil (Horizant) is recommend as a first-line therapy along with dopamine agonists, due to the small sample size, as well as the unknown effects of shorter-term uses of dopamine agonists on gabapentin enacarbil (Horizant) responses, enacarbil (Horizant) should not be chosen as a first-line agent over a dopamine agonist.
- VIII. Restless leg syndrome guidelines as published by the American Academy of Neurology (AAN) also lists pregabalin as having moderate evidence for use in treatment of RLS aligned with ropinirole, a dopamine agonist.

## **Investigational or Not Medically Necessary Uses**

- I. Gabapentin ER (Gralise) and gabapentin enacarbil (Horizant) have not been FDA-approved, or sufficiently studied for safety and efficacy for the conditions or settings listed below:
  - A. Diabetic peripheral neuropathy
    - A placebo-controlled, randomized trial found no significant difference in efficacy from placebo and three different doses of gabapentin enacarbil (Horizant) in subjects with diabetic peripheral neuropathy.
  - B. Postmastectomy pain syndrome
    - i. A small (n=21) open-label study found a small positive improvement in pain intensity after 8 weeks with gabapentin ER (Gralise). Further placebo-controlled, randomized trials are needed to validate efficacy and safety for this indication.
  - C. Seizures
    - i. Gabapentin ER (Gralise) and gabapentin enacarbil (Horizant) have not been adequately studied for efficacy and safety in the treatment of seizures.
  - D. Other neuropathic pain
    - i. Gabapentin ER (Gralise) and gabapentin enacarbil (Horizant) have not been adequately studied for efficacy and safety in the treatment of neuropathic pain not associated with postherpetic neuralgia or restless leg syndrome.

## References

- 1. Gralise [Prescribing Information]. Menlo Park, CA: Depomed. September 2012.
- 2. Horizant [Prescribing Information]. Research Triangle Park, NC: GSK. March 2013.



- 3. Gabapentin Enacarbil Adult Restless Leg Syndrome Post Marketing Commitment Study (CONCORD). *Clinicaltrials.gov.* 2014. (NCT 01668667)
- 4. Garcia-Borreguero D, et al. Reduced response to gabapentin enacarbil in restless legs syndrome following long-term dopaminergic treatment. Sleep Med. 2019 Mar;55:74-80. doi: 10.1016/j.sleep.2018.11.025.
- 5. Study of Safety and Effectiveness of GRALISE (Gabapentin) Tablets in the Treatment of Patients With Postherpetic Neuralgia in Clinical Practice. *Clinicaltrials.gov.* 2012 (NCT 01426230)
- 6. Belfer I, et al. Effect of gastroretentive gabapentin (Gralise) on postmastectomy pain syndrome: a proof-of-principle open-label study. Pain Rep. 2017 Apr 11;2(3):e596. doi: 10.1097/PR9.000000000000596.
- 7. Rauck R, et al. A randomized, controlled trial of gabapentin enacarbil in subjects with neuropathic pain associated with diabetic peripheral neuropathy. Pain Pract. 2013 Jul;13(6):485-96. doi: 10.1111/papr.12014.

Action and Summary of Changes		
Added new 300mg and 600mg gabapentin ER to the QL table; Added step through generic gabapentin ER		
before use of Gralise when using the 300mg or 600mg tablets/capsules		
Added new 450mg, 750mg, 900mg once-daily tab Gralise strengths to the QL table		
Update to new policy format, addition of pregabalin as required agent to try and fail, removal of renal status related criteria	10/2020	
Previous review	11/2011	



# ganaxolone (Ztalmy®) UMP POLICY



## Policy Type: PA/SP Pharmacy Coverage Policy: UMP260

## Description

Ganaxolone (Ztalmy) is an orally administered neuroactive steroid gamma-aminobutyric acid A (GABA<sub>A</sub>) receptor positive modulator.

## **Length of Authorization**

Initial: Six monthsRenewal: 12 months

## **Quantity Limits**

Product Name	Indication	Dosage Form	Quantity Limit
			≤ 28 kg:
	Seizures associated		Monthly quantity (in mL) to allow for a
ganaxolone	with CDKL5	50 mg/mL oral	maximum of 63 mg/kg per day
(Ztalmy)	Deficiency Disorder	suspension	> 28 kg:
	(CDD)		Monthly quantity (in mL) to allow for a
			maximum of 1800 mg (36 mL) per day

## **Initial Evaluation**

- I. Ganaxolone (Ztalmy) may be considered medically necessary when the following criteria are met:
  - A. Member is two years of age or older; AND
  - B. Medication is prescribed by, or in consultation with, a neurologist; AND
  - C. Documentation of the member's weight, measured in the past three months (necessary for dose calculation); **AND**
  - D. Will be used in combination with one or more antiseizure medications (e.g., clobazam [Onfi], valproate [Depakote], levetiracetam [Keppra], etc.); **AND**
  - E. A diagnosis of cyclin-dependent kinase-like 5 (CDKL5) deficiency disorder (CDD) as evidenced by all of the following:
    - 1. Documentation of pathogenic or likely pathogenic CDKL5 mutation; AND
    - Provider attestation that seizure onset occurred by one year of age; AND
    - 3. Provider attestation that member has motor and cognitive delays; AND
    - 4. Documentation of baseline seizure frequency and severity; AND
    - 5. Seizures are refractory to three or more antiseizure medications (e.g., clobazam [Onfi], valproate [Depakote], lamotrigine [Lamictal], levetiracetam [Keppra], rufinamide [Banzel], topiramate [Topamax], felbamate [Felbatol], stiripentol [Diacomit], zonisamide [Zonergan], vigabatrin [Sabril]).



- II. Ganaxolone (Ztalmy) is considered <u>investigational</u> when used for all other conditions, including but not limited to:
  - A. Infantile Spasms or West Syndrome
  - B. Rett Syndrome
  - C. Lennox-Gastaut Syndrome, Dravet Syndrome, Tuberous Sclerosis Complex
  - D. Other non-FDA approved seizure disorders

#### **Renewal Evaluation**

- I. Member has received a previous prior authorization approval for this agent through this health plan or has been established on therapy from a previous health plan; **AND**
- II. Member is not continuing therapy based off being established on therapy through samples, manufacturer coupons, or otherwise. If they have, initial policy criteria must be met for the member to qualify for renewal evaluation through this health plan; **AND**
- III. Documentation of the member's weight that has been measured in the past three months (necessary for dose calculation); **AND**
- IV. Ganaxolone (Ztalmy) will continue to be used in combination with one or more antiseizure medications; **AND**
- V. Member has exhibited improvement or stability of seizure frequency or severity.

## **Supporting Evidence**

- Length of authorization for initial approval is six months as clinical benefits of ganaxolone
  (Ztalmy) were evaluated at 17 weeks in the pivotal trial. Six months is sufficient for assessment
  of treatment response and to initiate medication renewal request.
- II. Ganaxolone (Ztalmy) is FDA-approved for use in patients two years of age and older. Safety and efficacy of ganaxolone (Ztalmy) in younger patients has not been evaluated. Other antiseizure medications have been evaluated for safety and efficacy in as early as infancy.
- III. Cyclin-dependent kinase-like 5 (CDKL5) deficiency disorder (CDD) is a rare genetic disorder caused by a mutation in the CDKL5 gene, which is responsible for normal brain development and function, that results in severe developmental delay, intellectual disability, and seizures. CDD presents as early as three months after birth, primarily in the form of frequent, refractory spasms and seizures of various types. Additionally, motor and cognitive dysfunction become more prevalent over time, including behavioral dysregulation, movement disorders, hypotonia, visual impairment, sleep abnormalities, and gastrointestinal problems. CDKL5 gene mutations have also been identified in patients with infantile spasms, Rett, West and Lennox Gastaut Syndrome, autism and intractable epilepsy. However, CDD is a distinct disease characterized by symptoms of motor/cognitive delays and epilepsy with various seizure types within the first year of life. Given significant overlap with other types of developmental encephalopathies, treatment-resistant epilepsy, and movement disorders, diagnosis of CDD is made through presence of a pathogenic or likely pathogenic variant in the CDKL5 gene, presence of motor/cognitive delays, and onset of epilepsy within the first year of life.



- IV. Given the specialized, high-touch care and monitoring required for CDD patients, ganaxolone (Ztalmy) must be prescribed by, or in consultation with, a neurologist.
- ٧. There are no formal guidelines for management of CDD. Additionally, there are no currently available disease-modifying therapies for CDD, therefore treatment is supportive. Common treatment strategies for CDD-associated seizures include ketogenic diet, vagus nerve stimulator (VNS) placement, pharmacologic therapy with antiseizure medications, ACTH, or steroids, and neurosurgery. Experts recommend first-line therapy with a broad-spectrum antiseizure medication (e.g., valproate, levetiracetam, clobazam, zonisamide), and proceed with second trial or combination therapy as appropriate; VNS and neurosurgery are reserved for drugresistant seizure. Seizure in CDD is known to be medically refractory, therefore it is common for CDD patients to have tried and continue to take multiple antiseizure medications concurrently. While ganaxolone (Ztalmy) is the only FDA-approved therapy for treatment of CDD-associated seizures, patients in the clinical program were required to be refractory to two or more antiseizure medications, the majority did not achieve clinically meaningful seizure reduction, and comparative efficacy to other antiseizure medications is unknown. Therefore, given the known extent of efficacy, established safety profile, and cost effectiveness of other antiseizure medications, at least three adequate efficacy trials are required prior to ganaxolone. Considering an abundance of available antiseizure medications, intolerance and early discontinuation do not meet definition of adequate efficacy trial.
- Ganaxolone (Ztalmy) was studied in one 17-week international, randomized, double-blind, VI. placebo-controlled Phase 3 study: MARIGOLD. A total of 101 patients aged 2-21 years with molecularly confirmed CDD and a history of early-onset seizures uncontrolled by two or more antiseizure medications were enrolled. Use of up to four concomitant antiseizure medications during the study was allowed if stable on dose for at least one month, while patients being treated with glucocorticoids or ACTH were excluded. Population characteristics were as follows: 79% female, median age six years, median seven previous antiseizure medication trials, median two concomitant antiseizure medications including valproic acid, levetiracetam, clobazam and vigabatrin. The primary endpoint was percent change in median 28-day major motor seizure frequency (MMSF), with a 30.7% reduction in the ganaxolone group compared to a 6.9% reduction in the placebo group (P=0.0036). Secondary endpoints included proportion of patients with ≥ 50% reduction in 28-day MMSF, otherwise known as clinically meaningful reduction in seizure frequency, and quality of life as assessed through the Clinical Global Impression of Improvement (CGI-I) score by clinician and caregiver, none of which were met. Most common adverse events were somnolence, pyrexia, and upper respiratory tract infection; ganaxolone (Ztalmy) is a controlled substance due to abuse and dependence potential and has a warning for somnolence/sedation. Overall, the benefit of ganaxolone (Ztalmy) is modest and potential confounding background therapy limits application and usefulness in the intended population.
- VII. During clinical trials, participants received ganaxolone (Ztalmy) as an adjunct to antiseizure therapy, with the majority taking a median of two concomitant antiseizure medications.

  Background seizure medications included, but were not limited to, valproate, levetiracetam, clobazam, vigabatrin, clonazepam, topiramate, zonisamide, rufinamide, lamotrigine, oxcarbazepine, etc. Only one patient in the ganaxolone group was taking ganaxolone as monotherapy. As such, efficacy and safety of ganaxolone as monotherapy remain unknown.

## **Investigational or Not Medically Necessary Uses**

- I. Ganaxolone (Ztalmy) has not been FDA-approved, or sufficiently studied for safety and efficacy for the conditions or settings listed below:
  - A. Infantile Spasms or West Syndrome
  - B. Rett Syndrome
  - C. Lennox-Gastaut Syndrome, Dravet Syndrome, Tuberous Sclerosis Complex
  - D. Other non-FDA approved seizure disorders

#### References

- 1. Ztalmy [Prescribing Information]. Marinus Pharmaceuticals, Inc. Radnor, PA. March 2022.
- 2. Knight EMP, Amin S, Bahi-Buisson N, et al. Safety and efficacy of ganaxolone in patients with CDKL5 deficiency disorder: results from the double-blind phase of a randomised, placebo-controlled, phase 3 trial. Lancet Neurol. 2022;21(5):417-427.
- 3. Olson HE, Demarest ST, Pestana-Knight EM, et al. Cyclin-dependent kinase-like 5 deficiency disorder: clinical review. Pediatr Neurol. 2019;97:18-25.
- 4. Olson HE, Daniels CI, Haviland I, et al. Current neurologic treatment and emerging therapies in CDKL5 deficiency disorder. J Neurodev Disord. 2021;13(1):40.
- 5. New drug review: Ztalmy (ganaxolone). IPD Analytics. April 2022. Accessed May 06, 2022.

#### **Related Policies**

Policies listed below may be related to the current policy. Related policies are identified based on similar indications, similar mechanisms of action, and/or if a drug in this policy is also referenced in the related policy.

Policy Name	Disease state
	Lennox-Gastaut Syndrome
cannabidiol (Epidiolex®) Policy	Dravet Syndrome
	Tuberous Sclerosis Complex
vigabatrin (Sabril®, Vigadrone®) Policy	West Syndrome (Infantile Spasms)
Vigabati iii (Sabili , Vigadi Olie ) Folicy	Refractory complex partial epileptic seizure, adjunct therapy
stiripentol (Diacomit®) Policy	Dravet Syndrome
fenfluramine (Fintepla®) Policy	Dravet Syndrome

Action and Summary of Changes	
Policy created	08/2022





# gepirone ER (Exxua™) UMP POLICY



Policy Type: PA/SP Pharmacy Coverage Policy: UMP294

## **Description**

Gepirone ER (Exxua) is an orally administered selective serotonin 1A (5HT1A) receptor agonist.

## **Length of Authorization**

Initial: 12 monthsRenewal: 12 months

## **Quantity Limits**

Product Name	Indication	Dosage Form	Quantity Limit
		18.2 mg tablets	
gepirone ER	Major depressive disorder	36.3 mg tablets	20 tablets/20 days
(Exxua)	(MDD)	54.5 mg tablets	30 tablets/30 days
		72.6 mg tablets	

#### **Initial Evaluation**

- I. Gepirone ER (Exxua) may be considered medically necessary when the following criteria are met:
  - A. Member is 18 years of age or older; AND
  - B. A diagnosis of major depressive disorder (MDD) when the following are met:
    - 1. Treatment with at least <u>two</u> medications in each of the following drug classes has been ineffective, contraindicated, or not tolerated:
      - i. Selective serotonin reuptake inhibitors [SSRIs] (e.g., citalopram, fluoxetine, paroxetine, sertraline)
      - ii. Serotonin-norepinephrine reuptake inhibitors [SNRIs] (e.g., desvenlafaxine succinate, duloxetine, venlafaxine)
      - iii. Atypical antidepressants (e.g., bupropion, mirtazapine, vilazodone); AND
    - Treatment with vortioxetine (Trintellix)\* has been ineffective, contraindicated, or not tolerated. (<u>Please note:</u> medications notated with an asterisk may require step therapy or non-formulary requirements prior to approval)
- II. Geprione ER (Exxua) is considered <u>investigational</u> when used for all other conditions, including but not limited to:
  - A. Generalized anxiety disorder (GAD)
  - B. Substance use disorder
  - C. Other psychiatric conditions



#### **Renewal Evaluation**

- I. Member has received a previous prior authorization approval for this agent through this health plan or has been established on therapy from a previous health plan; **AND**
- II. Member is not continuing therapy based off being established on therapy through samples, manufacturer coupons, or otherwise. If they have, initial policy criteria must be met for the member to qualify for renewal evaluation through this health plan; **AND**
- III. Member has exhibited improvement or stability of disease symptoms [e.g., reduced HAMD-17 score, reduced suicidal thoughts/ideation, no ED or inpatient admissions]

## **Supporting Evidence**

I. The FDA-approval of gepirone ER (Exxua) was based on two randomized, double-blind, placebo-controlled trials in a total of 457 adult patients with moderate to severe MDD. The primary efficacy outcome was change from baseline (CFB) in Hamilton Depression Rating Scale (HAMD-17) total score at week 8. Key secondary endpoints included CFB in Montgomery-Asberg Depression Rating Scale (MADRS), and Clinical Global Impression-Severity (CGI-S) scale. All primary and key secondary outcomes were met and considered statistically significant. However, the numerical difference of CFB in the HAMD-17 score between gepirone ER (Exxua) and placebo did not meet the threshold for a clinically meaningful benefit (difference of 4 to 6 points) in either pivotal trial.

points) in claim process than				
	Study 1 [134001]		Study 2 [FKGBE007]	
	Gepirone ER	Placebo	Gepirone ER	Placebo
	(N=101)	(N=103)	(N=116)	(N=122)
CFB in HAMD-17	-9.77	-7.43	-10.2	-8.0
score				
p-value	P = 0.18		P=0.032	
CFB MADRS	-12.28	-9.22	-13.7	-9.9
p-value	P = 0.024		P=0.008	
CFB CGI-S	-1.28	-0.88	-1.3	-0.09
p-value	P = 0.016		P=0.015	

- II. Gepirone ER (Exxua) has been studied across numerous clinical trials over the past 30 years, with multiple attempts at gaining FDA approval dating back to the 1990s, and three failed attempts to secure approval prior to the successful submission in 2023.
- III. Looking at the totality of evidence, there were 12 short-term trials conducted in the 1990s and early 2000s that have previously been included in FDA submission for approval; only two trials are considered positive, three uninformative, and seven negative. The four active-controlled trials did not detect a statistically significant change compared to placebo or active control for either the pre-specified endpoint or the ad-hoc primary analysis for HAMD-17 conducted by the FDA for comparison purposes. Interestingly, a statistically significant difference was detected in favor of the active control compared to gepirone ER (Exxua) in the ad-hoc analysis. Regardless of the active control result in the ad-hoc analysis, gepirone ER (Exxua) failed to meet the primary endpoint in both analyses compared to placebo and active control. Therefore, these trials are considered failed and negatively impact the quality of evidence. Therefore, the quality of evidence is considered low as there are multiple well-designed trials with mixed results in the efficacy of gepirone ER (Exxua).

- IV. Although the results of the two pivotal trials showed a statistically significant change from baseline in HAMD-17 scores, this did not correlate to a clinically meaningful change compared to placebo. Due to a lack of clinically meaningful impact on depressive symptoms compared to placebo, in addition to multiple failed clinical trials with an active control, the value of gepirone ER (Exxua) as compared to standard of care antidepressant therapy remains unknown at this time and will be realized in real-world settings.
- V. The majority of adverse events reported during the clinical program were considered mild or moderate in severity. The most reported adverse events during clinical trials for gepirone ER (Exxua) versus placebo, respectively, included dizziness (49% vs. 10%), nausea (35% vs. 13%), headache (31% vs. 20%), sleepiness (15% vs. 14%), and insomnia (14% vs. 5%). Gepirone ER (Exxua) carries labeled contraindications for prolonged QTc interval or long QT syndrome, hepatic impairment, and combination use with MAOIs and strong CYP3A4 inhibitors. Gepirone ER (Exxua) also carries a black box warning for increased risk of suicidal thoughts and behaviors, especially in the pediatric and young adult populations.
- VI. Notably, sexual side effects were not widely reported during the clinical trial period. Therefore, gepirone ER (Exxua) may be seen as a favorable treatment option for patients who have experienced sexual side effects with a previous antidepressant. Although gepirone ER (Exxua) may have a lower incidence of sexual side effects associated with its use, bypassing treatment alternatives due to potential side effects is not considered a viable clinical rationale.
- VII. For the treatment of MDD, American Psychiatric Association (APA) recommends either psychotherapy or a second-generation antidepressant (i.e., SSRI, SNRI, bupropion) for first-line therapy, switching to another antidepressant medication for second-line therapy, and augmentation with another antidepressant medication or adding psychotherapy for third-line therapy. Alternatively, augmentation with an antipsychotic may also be considered in the third line and subsequent therapy. Treatment effectiveness with generic antidepressants has been established by clinical trials and substantiated by real-world use. Therefore, the use of multiple generic antidepressants and lower cost branded antidepressants remains a reasonable approach to therapy and prioritizes use of high-value therapeutic options.

#### **Investigational or Not Medically Necessary Uses**

- I. Gepirone ER (Exxua) has not been FDA-approved, or sufficiently studied for safety and efficacy for the conditions or settings listed below:
  - A. Generalized anxiety disorder (GAD)
  - B. Substance use disorder
  - C. Other psychiatric conditions

#### **Appendix**

I. Generic antidepressants by class

Selective Serotonin Reuptake Inhibitors (SSRIs)	Serotonin-Norepinephrine Reuptake Inhibitors (SNRIs)	Atypical Antidepressants
Citalopram	Desvenlafaxine succinate	Bupropion (IR/SR/XL)
Escitalopram	Duloxetine	Mirtazapine
Fluoxetine	Venlafaxine (IR/ER)	Trazodone
Fluvoxamine (IR/ER)		Vilazodone

Paroxetine (IR/CR)	
Sertraline	

#### References

- 1. Exxua. Package Insert. Fabre-Kramer Pharmaceuticals; 2023.
- Center for Drug Evaluation and Research. Application Number 021164Orig1s000 Multi-Discipline Review.
   Multidisciplinary Review and Evaluation: NDA 021164. Updated September 22, 2023. Available At:
   https://www.accessdata.fda.gov/drugsatfda\_docs/nda/2023/021164Orig1s000MultidisciplineR.pdf
- Center for Drug Evaluation and Research. FDA Briefing Document Psychopharmacologic Drugs Advisory Committee (PDAC) Meeting: NDA 021164. Updated December 1, 2015. Available At: <a href="https://www.fdanews.com/ext/resources/files/11-15/11-30-15-gepirone-FDA.pdf?1520792689">https://www.fdanews.com/ext/resources/files/11-15/11-30-15-gepirone-FDA.pdf?1520792689</a>
- 4. American Psychological Association. (2019). Clinical practice guideline for the treatment of depression across three age cohorts. Retrieved from https://www.apa.org/depression-guideline
- 5. Feiger AD, Heiser JF, Shrivastava RK, et al. Gepirone Extended-Release: New Evidence for Efficacy in the Treatment of Major Depressive Disorder. J Clin Psychiatry. 2003; 64: 243-249.
- 6. Bielski RJ, Cunningham L, Horrigan JP, et al. Gepirone Extended-Release in the Treatment of Adult Outpatients with Major Depressive Disorder: A Double-Blind, Randomized, Placebo-Controlled, Parallel-Group Study. J Clin Psychiatry. 2008; 69: 571-577.

#### **Related Policies**

Policy Name	Disease state
	Treatment resistant depression (TRD) and Depressive symptoms in
esketamine (Spravato™) Policy	adults with major depressive disorder (MDD) with acute suicidal
	ideation or behavior

#### **Policy Implementation/Update:**

Action and Summary of Changes	Date
Policy created	02/2024



# gilteritinib (XOSPATA®) UMP POLICY



Policy Type: PA/SP Pharmacy Coverage Policy: UMP032

Split Fill Management\*

#### **Description**

Gilteritinib (Xospata) is an orally administered FLT3 Tyrosine Kinase Inhibitor.

#### **Length of Authorization**

Initial: six monthsRenewal: 12 months

#### **Quantity limits**

Product Name	Indication	Dosage Form	Quantity Limit
gilteritinib (Xospata)	Relapse/Refractory FLT3-mutated Acute Myeloid Leukemia (AML)	40 mg tablets	90 tablets/30 days

#### **Initial Evaluation**

- I. Gilteritinib (Xospata) may be considered medically necessary when the following criteria are met:
  - A. Member is 18 years of age or older; AND
  - B. Prescribed by, or in consultation with, an oncologist or hematologist; AND
  - C. A diagnosis of **relapsed/refractory FLT3-mutated acute myeloid leukemia** and all of the following are met:
    - 1. The disease is classified as relapsed/refractory AML AND
    - 2. Will not be used in combination with any other oncolytic medication; AND
    - 3. FLT3 mutation status has been detected by an FDA-approved test (e.g., LeukoStrat CDx FLT3 mutation Assay by Invivoscribe Technologies,Inc.)
- II. Gilteritinib (Xospata) is considered <u>investigational</u> when used for all other conditions, including but not limited to:
  - A. Gilteritinib (Xospata) as monotherapy or in combination (e.g., azacitidine) for newly diagnosed AML
  - B. AML in the absence of FLT3 mutation
  - C. AML in combination with other therapies in the relapsed/refractory setting

#### **Renewal Evaluation**

I. Member has received a previous prior authorization approval for this agent through this health plan or has been established on therapy from a previous health plan; **AND** 



- II. Member is not continuing therapy based off of being established on therapy through samples, manufacturer coupons, or otherwise. If they have, initial policy criteria must be met for the member to qualify for renewal evaluation through this health plan; **AND**
- III. Member has exhibited improvement or stability of disease symptoms (e.g., no signs of disease progression, no signs of unacceptable toxicity); **AND**
- IV. Gilteritinib (Xospata) will not be used in combination with any other oncolytic medication

#### **Supporting Evidence**

- I. The ADMIRAL trial only included adult patients and gilteritinib is only approved for treatment in adult patients who have relapsed or refractory AML with FLT3 mutations. The safety and efficacy of gilteritinib in the pediatric population has not been established, and clinical trials including pediatric patients are still ongoing at this time. Given the lack of safety and efficacy data in this patient population, use of gilteritinib is restricted to adults 18 years and older.
- II. Many treatment options exist for AML. Initial and further line therapies in this setting are contingent upon patient specific characteristics, disease-risk, and cytogenetic stratification. Given the complexities involved with the diagnosis and management of AML, treatment with gilteritinib must be initiated and/or supervised by an oncologist or hematologist.
- III. Gilteritinib (Xospata) was studied in a phase III, randomized controlled trial, which included 138 adult patients with relapse or refractory FMS-like tyrosine kinase 3 gene (FLT3) mutated AML against salvage chemotherapy (i.e., had not reached CR following treatment). The efficacy of XOSPATA was established on the basis of the rate of complete remission (CR)/CR with partial hematological recovery (CRh), the duration of CR/CRh (DOR), and the rate of conversion from transfusion dependence to transfusion independence at the first interim analysis in the ADMIRAL trial (n=138). The final analysis of the ADMIRAL included 371 adult patients randomized 2:1 to receive gilteritinib 120mg daily or a prespecified chemotherapy regimen. Overall survival data were included in the final analysis, measured from the data of randomization until death by any cause. Patients randomized to the XOSPATA arm had significantly longer survival compared to the chemotherapy arm (HR 0.64; 95% CI: 0.49 0.83; 1-sided p-value: 0.0004), with median OS of 9.3 months vs 5.6 months for chemotherapy.
- IV. Compared to salvage chemotherapy, gilteritinib had higher incidence of any, grade ≥3 adverse events, and serious adverse events for reported adverse events. Common adverse events of grade 3 or higher in the gilteritinib group were febrile neutropenia (45.9% vs 36.7%), anemia (40.7% vs 30.3%), and thrombocytopenia (22.8% vs 16.5%) for gilteritinib compared to salvage chemotherapy. In the Gilteritinib arm, 30.9% of patients experienced febrile neutropenia deemed as a serious adverse event, compared to 8.3% for chemotherapy. Due to the high incidence of any and serious adverse events, split fill management is required.
- V. There were 251 deaths in the safety population of 355 patients, including 170 deaths among 246 patients (69.1%) in the gilteritinib group and 81 deaths among 109 patients (74.3%) in the chemotherapy group. In the intention-to-treat population, mortality at 30 days and at 60 days was 2.0% and 7.7%, respectively, in the gilteritinib group and 10.2% and 19.0%, respectively, in the chemotherapy group.
- VI. Subjects included were adults with confirmed FLT3-mutated AML as detected by an FDA-approved test, (e.g., LeukoStrat® CDx FLT3 Mutation Assay). Use of gilteritinib (Xospata) in

- assigned subjects was as monotherapy only. Currently, there are no literature available on safety and efficacy outside of this setting.
- VII. The NCCN guidelines for the treatment of AML was updated in March 2023, which recommends gilteritinib monotherapy for relapsed/refractor disease with FLT3 mutation at a category 1 recommendation. For patients that are not a candidate for intensive induction therapy with FLT3 mutated AML, gilterinib + azacitidine combination treatment is the only category 2B therapy, with other monotherapy and combination therapy regimens receiving category 2A recommendations (e.g., LDAC + ventoclax, or azacitidine monotherapy, decitabine monotherapy, sorafenib monotherapy, or azacitidine/decitabine + sorafenib). In the post allogeneic HCT, AML in remission with history of FLT3-ITD mutation setting, sorafenib is recommended (category 2A), while gilterinib (category 2B) due to a lack of safety and efficacy data supporting the use of gilteritinib in this setting.

#### **Investigational or Not Medically Necessary Uses**

- I. Newly diagnosed AML
  - A. There is lack of evidence for the use of gilteritinib (Xospata) as monotherapy in patients with newly diagnosed AML. The LACEWING Trial, a phase III, randomized, open-label study compared the efficacy and safety of gilteritinib with azacitidine against azacytidine alone in newly diagnosed AML patients with FLT3 mutation not eligible for intensive induction chemotherapy. The primary outcome was OS. At the interim analysis, the study failed to demonstrate a difference in median OS between the treatment arms for gilteritinib + azacitidine (9.82 months) versus azacitidine monotherapy (8.87 months) (HR, 0.916, 95% CI, 0.529-1.585; P=0.753), and the study was closed based on protocol-specified boundary for futility. The Median event-free survival was 0.03 months in both arms.
- II. AML in the absence of FLT3 mutation
  - A. Clinical trials have only evaluated gilteritinib (Xospata) in patients that have a confirmed FLT3 mutation by an FDA-approved test.
- III. AML in combination with other therapies in the relapsed/refractory setting
  - A. There is a lack of well-designed phase II/III clinical trials supporting the safety and efficacy of gilteritinib (Xospata) outside of the monotherapy in the relapsed/refractory setting. Clinical trials evaluating gilteritinib (Xospata) combination therapy are still ongoing. There is a Phase IB non-randomized, open label, single-arm trial accessing the safety and efficacy of venetoclax (Venclexta) in combination with gilteritinib (Xospata) in patients with R/R AML, however without a comparison arm to gilteritinib monotherapy, it is difficult to determine the safety and efficacy value of combination therapy versus monotherapy at this time.

<sup>\*</sup> The Moda Split Fill program is a physician-centric, patient engagement program intended to provide enhanced patient and physician support while accomplishing the goals of minimizing waste and avoiding incremental healthcare costs due to medication intolerance and unexpected change or termination of therapy regimen. Under the Split Fill program, the identified medications are programmed for fills of up to a 14 or 15-day supply for the duration of the first three months (86 or 90 days) of therapy. This program affords additional interactions with a specialty pharmacist, allowing more frequent assessments of side



effects and barriers to adherence. Each fill is administered at half of the member cost-share, thereby reducing the economic burden if they must discontinue therapy mid-month.

#### References

- Xospata [Prescribing Information]. Northbrook, Illinois: Astellas Pharma; November 2018.
- 2. NCCN Clinical Practice Guidelines in Oncology: Acute Myeloid Leukemia. Version 3.2023. National Comprehensive Cancer Network. Available at: http://www.nccn.org. Accessed June 1, 2023.
- 3. Rydapt [Prescribing Information]. East Hanover, New Jersey: Novartis pharmaceuticals; June 2018.
- 4. ClinicalTrials.gov
- Wang ES, Montesinos P, Minden MD, et al. Phase 3 trial of gilteritinib plus azacitidine vs azacitidine for newly diagnosed FLT3mut+ AML ineligible for intensive chemotherapy. *Blood*. 2022;140(17):1845-1857. doi:10.1182/blood.2021014586
- Perl AE, Martinelli G, Cortes JE, et al. Gilteritinib or Chemotherapy for Relapsed or Refractory FLT3-Mutated AML [published correction appears in N Engl J Med. 2022 May 12;386(19):1868]. N Engl J Med. 2019;381(18):1728-1740. doi:10.1056/NEJMoa1902688
- 7. Perl AE, Larson RA, Podoltsev NA, et al. Follow-up of patients with R/R FLT3-mutation-positive AML treated with gilteritinib in the phase 3 ADMIRAL trial. *Blood*. 2022;139(23):3366-3375. doi:10.1182/blood.2021011583
- 8. Daver N, Perl AE, Maly J, et al. Venetoclax Plus Gilteritinib for *FLT3*-Mutated Relapsed/Refractory Acute Myeloid Leukemia. *J Clin Oncol*. 2022;40(35):4048-4059. doi:10.1200/JCO.22.00602

#### **Related Policies**

Policies listed below may be related to the current policy. Related policies are identified based on similar indications, similar mechanisms of action, and/or if a drug in this policy is also referenced in the related policy.

Policy Name	Disease state	
midostaurin (Rydapt®)	Acute myeloid leukemia, newly diagnosed, FLT3 mutation-positive, in combination with cytarabine/daunorubicin induction and cytarabine consolidation	
Multi-Targeted Tyrosine Kinase	Unresectable Liver Carcinoma	
	Advanced Renal Cell Carcinoma	
	Locally Recurrent or Metastatic Progressive Thyroid Cancer	
Inhibitors (Multi-TKI)	Advanced Soft Tissue Sarcoma	
	Recurrent, High-risk or Metastatic Endometrial Carcinoma	
Quizartunib (Brand)	Acute myeloid leukemia, newly diagnosed, FLT3 mutation-positive, in combination with 7+3 induction and cytarabine consolidation	

#### **Policy Implementation/Update:**

Action and Summary of Changes	Date
Updated supporting evidence, renewal criteria language and formatting.	06/2023
Dravious Pavious	01/2019;
Previous Reviews	02/2019



# glasdegib (DAURISMO®)



Policy Type: PA/SP Pharmacy Coverage Policy: UMP206

Split Fill Management\*

#### Description

Glasdegib (Daurismo) is an orally administered hedgehog pathway inhibitor that inhibits Smoothened proteins involved in hedgehog signal transduction. As a result, glasdegib reduces the amount of CD25+/CD33+ blasts in the bone marrow.

#### **Length of Authorization**

Initial: six monthsRenewal: 12 months

#### **Quantity limits**

Product Name	Indication	Dosage Form	Quantity Limit
glasdegib	Acute myeloid leukemia,	25 mg tablets	60 tablets / 30 days
(Daurismo)	newly diagnosed	100 mg tablets	30 tablets / 30 days

#### **Initial Evaluation**

- Glasdegib (Daurismo) may be considered medically necessary when the following criteria are met:
  - A. Medication is prescribed by, or in consultation with an oncologist or hematologist; AND
  - B. A diagnosis of newly diagnosed acute myeloid leukemia (AML); AND
    - 1. Member is 75 years or older; OR
    - 2. Provider attests that the member has comorbidities that preclude intensive induction chemotherapy (e.g., baseline Eastern Cooperative Oncology Group (ECOG) performance status of 2 or greater, severe cardiac or pulmonary disease, hepatic impairment with bilirubin >1.5 times the upper limit of normal, or creatine clearance <30 mL/min); AND</p>
    - 3. Treatment will be used in combination with low-dose cytarabine (LDAC)
- II. Glasdegib (Daurismo) is considered <u>investigational</u> when used for all other conditions, including but <u>not limited to</u>:
  - A. Acute Myeloid Leukemia Previously treated
  - B. Monotherapy use or used in combination with azacitidine or decitabine



#### **Renewal Evaluation**

- I. Member has received a previous prior authorization approval for this agent through this health plan or has been established on therapy from a previous health plan; **AND**
- II. Member is not continuing therapy based off being established on therapy through samples, manufacturer coupons, or otherwise. If they have, initial policy criteria must be met for the member to qualify for renewal evaluation through this health plan; **AND**
- III. Member has exhibited improvement or stability of disease symptoms (e.g., became independent of red blood cell and platelet transfusion, or exhibited tumor response)

#### **Supporting Evidence**

- I. Standard of care intensive induction chemotherapy for treatment of AML consists of a 7-day continuous infusion of cytarabine and daunorubicin and can induce complete response (CR) rates as high as ≥80% with a 5-year overall survival (OS) of ~40–50% in younger patients without adverse cytogenetic or molecular risk factors. Elderly or unfit patients tend to have poorer outcomes due to the inability to tolerate intensive therapy, deleterious genetic changes, comorbidities, or ineligibility for allogenic hematopoietic stem cell transplant.
- II. Medical fitness is a key determinant of management of AML and influence the goals of care and choice of therapy. Determination of medical fitness is based on assessment of performance status using the Eastern Cooperative Oncology Group performance scale (ECOG PS) and physiological fitness (assessment of comorbid conditions, activities of daily living, cognition, etc. by the Charlson comorbidity index [CCI]). The ECOG PS ranges from 0-4, zero being fully active with no performance restrictions, and four being completely disabled, cannot carry out any self-care or totally confided to bed. The CCI predicts the ten-year mortality of a patient who has comorbid conditions. The maximum CCI score is 24 with three grades: 1-2 mild, 3-4 moderate, and ≥5 severe. Fitness categories fall into three groups: medically fit and able to tolerate intensive induction treatment for AML (ECOG PS 0-2 or CCI 0-2), medically unfit, but not frail and are unlikely to tolerate intensive antileukemic therapy (ECOG PS 3 or CCI 3), and frail, those whose comorbid conditions would not permit treatment (ECOG PS ≥3 or CCI ≥3).
- III. Glasdegib (Daurismo) is FDA-approved, in combination with LDAC, for the treatment of newly diagnosed AML in adult patients who are ≥75 years old or who have comorbidities that preclude use of intensive induction chemotherapy.
- IV. Glasdegib (Daurismo) was studied in a multicenter, open-label, randomized study (BRIGHT AML 1003). Participants included were 55 years and older with newly diagnosed AML and met one of the following: at least 75 years old, severe cardiac disease, baseline ECOG PS of 2, or a baseline serum creatinine > 1.3 mg/dL. Participants were randomized 2:1 to receive glasdegib (Daurismo) 100mg daily with low-dose cytarabine 20mg subcutaneously twice daily on days 1 to 10 of a 28-day cycle (N=77), or low-dose cytarabine alone (N=28) until disease progression or unacceptable toxicity. Both arms had similar baseline characteristics with a mean age of 76.5 years, mostly white male, and history of secondary AML (53%). The active arm had 41 participants (53%) and the cytarabine arm had 18 participants (47%) with ECOG PS score of 2. The study did not include patients with an ECOG PS of 3, severe renal, or hepatic impairment, all of which are comorbidities that would preclude use of intensive chemotherapy.



- V. The primary endpoint was OS from the date of randomization to death from any cause with a mean follow-up of 20 months. The active arm had a median OS of 8.3 months (95% CI 4.4-12.2) and cytarabine arm 4.3 months (95% CI, 1.9-5.7), hazard ratio (HR) 0.46 (95% CI, 1.9-5.7), p=0.0002. The complete response rate (CR) in the active arm was 18.2% (95% CI, 10.3-28.6) and 2.6% (95% CI, 0.1-13.8) in the cytarabine group.
- VI. Serious adverse events were reported in 79% of participants in the active arm with the most common adverse reactions being neutropenia (29%), pneumonia (23%), hemorrhage (12%), anemia (7%), and sepsis (7%). A total of 36% of participants receiving glasdegib (Daurismo) discontinued treatment due to pneumonia (6%), febrile neutropenia (4%), sepsis (4%), sudden death (2%), myocardial infarction (2%), nausea (2%), and renal insufficiency (2%).
- VII. Glasdegib (Daurismo) has not been studied in patients with severe renal impairment or moderate-to-severe hepatic impairment. Glasdegib (Daurismo) can cause embryo-fetal death or severe birth defects when administered to a pregnant woman and is not recommended for use during pregnancy.
- VIII. NCCN guidelines preferred hypomethylating agents (HMA) (e.g. azacitidine, decitabine) plus venetoclax for treatment of AML in patients who are not candidates for intensive induction therapy. Preferred treatment includes azacitidine plus venetoclax (category 1) and decitabine and venetoclax (category 2A). Phase III trials demonstrated that azacitidine and decitabine are associated with greater overall survival (OS) compared to conventional care regimens (LDAC, intensive induction chemotherapy, or best supportive care). Other recommended treatment options include LDAC plus venetoclax, azacitidine or decitabine monotherapy, glasdegib plus LDAC, and best supportive care (category 2A).

#### **Investigational or Not Medically Necessary Uses**

- I. Acute Myeloid Leukemia Previously treated
  - A. Pivotal trials leading to FDA approval were specifically in the previously <u>untreated</u> setting. Use in the relapsed/refractory setting is not supported by clinical trials nor cited within NCCN AML guidelines.
- II. Monotherapy use or used in combination with azacitidine or decitabine
  - A. Monotherapy use or use in combination with azacitidine or decitabine is not supported within guidelines or clinical evidence. The clinical trial evaluating glasdegib and decitabine was terminated due to failure to accrue participants. BRIGHT AML 1012 (NCT02367456) was a multicenter open label phase 1b study that evaluated the safety, efficacy, pharmacokinetics (PK), and pharmacodynamics (PD) of glasdegib when combined with azacitidine in patients with previously untreated Higher Risk Myelodysplastic Syndrome (MDS), Acute Myeloid Leukemia (AML), or Chronic Myelomonocytic Leukemia (CMML). Overall response rates in the AML and MDS cohorts were 30.0% and 33.3%, respectively; 47.4% and 46.7% of patients who were transfusion dependent at baseline achieved independence. Median overall survival (95% confidence interval) was 9.2 (6.2-14.0) months and 15.8 (9.3-21.9) months.

<sup>\*</sup>The Moda Split Fill program is a physician-centric, patient engagement program intended to provide enhanced patient and physician support while accomplishing the goals of minimizing waste and avoiding incremental healthcare costs due to medication intolerance and unexpected change or termination of therapy regimen. Under the Split Fill program, the identified medications are programmed for fills of up to a 14 or 15-day supply for the duration of the first three months (86 or 90 days) of

therapy. This program affords additional interactions with a specialty pharmacist, allowing more frequent assessments of side effects and barriers to adherence. Each fill is administered at half of the member cost-share, thereby reducing the economic burden if they must discontinue therapy mid-month.

#### References

- Iyer SG, Stanchina M, Bradley TJ, Watts J. Profile of Glasdegib for the Treatment of Newly Diagnosed Acute Myeloid Leukemia (AML): Evidence to Date. Cancer Manag Res. 2022;14:2267-2272. Published 2022 Aug 1.
- 2. Cortes JE, Heidel FH, Hellmann A, et al. Randomized comparison of low dose cytarabine with or without glasdegib in patients with newly diagnosed acute myeloid leukemia or high-risk myelodysplastic syndrome. Leukemia. 2018
- 3. Daurismo [prescribing information]. Pfizer Labs, Inc.: New York, NY. March 2023.
- 4. Venclexta [prescribing information]. Genentech: San Francisco, CA. November 2018.
- U.S. Food and Drug Administration. FDA approves new treatment for patients with acute myeloid leukemia. Published November 21, 2018. Available at: https://www.fda.gov/NewsEvents/Newsroom/PressAnnouncements/ucm626443.htm
- 6. NCCN Clinical Practice Guideline in Oncology: Acute Myeloid Leukemia. Version 3.2023. National Comprehensive Cancer Network. Available at: https://www.nccn.org/professionals/physician\_gls/pdf/aml.pdf. Updated April 5, 2023
- 7. Cortes, J. E., Heidel, F. H., Heuser, M., et al. A Phase 2 Randomized Study of Low Dose Ara-C with or without Glasdegib (PF-04449913) in Untreated Patients with Acute Myeloid Leukemia or High-Risk Myelodysplastic Syndrome. Blood, 128(22), 99. Accessed December 03, 2018.
- 8. Martinelli, G., Oehler, V. G., Papayannidis, C., et al. Treatment with PF-04449913, an oral smoothened antagonist, in patients with myeloid malignancies: a phase 1 safety and pharmacokinetics study. The Lancet Hematology, 2(8), e339-e346.
- 9. Erba, Harry P. "Finding the optimal combination therapy for the treatment of newly diagnosed AML in older patients unfit for intensive therapy." Leukemia research 39.2 (2015): 183-191.
- 10. Charlson ME, Carrozzino D, Guidi J, Patierno C. Charlson Comorbidity Index: A Critical Review of Clinimetric Properties. Psychother Psychosom. 2022;91(1):8-35.
- 11. Sekeres MA, Schuster M, Joris M, et al. A phase 1b study of glasdegib + azacitidine in patients with untreated acute myeloid leukemia and higher-risk myelodysplastic syndromes. Ann Hematol. 2022;101(8):1689-1701.

#### **Related Policies**

Policies listed below may be related to the current policy. Related policies are identified based on similar indications, similar mechanisms of action, and/or if a drug in this policy is also referenced in the related policy

Policy Name	Disease state	
venetoclax (Venclexta®)	Newly diagnosed acute myeloid leukemia (AML)	
IDH inhibitors	Relapsed or refractory Acute Myeloid Leukemia (AML), Newly diagnosed AML, locally advanced or metastatic cholangiocarcinoma	
midostaurin (Rydapt)	Acute Myeloid Leukemia (AML) newly diagnosed with FLT3 mutation, Systemic mast cell disease	
azacitidine (Onureg®)	Acute Myeloid Leukemia (AML), maintenance treatment after first complete remission	

#### Policy Implementation/Update:

Action and Summary of Changes	Date
No clinical changes. Wording of comorbidities that may preclude newly diagnosed AML patients from	
intensive induction chemotherapy has been updated to improve flow and reduce misinterpretation. The	06/2022
supporting evidence has been updated to reflect current guideline recommendations and reflect pivotal	06/2023
trials. The reference section has been updated to include NCCN guidelines for AML and reflect changes.	ļ
Policy created.	01/2019





## GnRH Antagonists for Gynecologic Conditions UMP POLICY



### Policy Type: PA

### Pharmacy Coverage Policy: UMP021

#### **Description**

Elagolix and relugolix are oral gonadotropin-releasing hormone (GnRH) antagonists.

#### **Length of Authorization**

- Initial: Three months
- Renewal:
  - i. Elagolix (Orilissa) 150 mg: <u>Up to</u> 12 months; maximum <u>total</u> (lifetime) fills should <u>not</u> exceed #24 30-day fills
  - ii. Elagolix (Orilissa) 200 mg: <u>Up to</u> three months; maximum <u>total</u> (lifetime) fills should <u>not</u> <u>exceed #6 30-day fills</u>
  - iii. Elagolix/estradiol/norethindrone acetate (Oriahnn) and relugolix/estradiol/norethindrone (Myfembree): <u>Up to</u> 12 months; maximum <u>total</u> (lifetime) fills should <u>not exceed #24 28-day fills</u>

#### **Quantity limits**

Product Name	Indication	Dosage Form	Quantity Limit
elagolix (Orilissa)	Moderate to severe pain	150mg tablets	30 tablets/30 days
elagolix (Offilissa)	associated with endometriosis	200mg tablets	60 tablets/30 days
elagolix/estradiol/ norethindrone acetate (Oriahnn)	Treatment of heavy menstrual bleeding associated with uterine fibroids	300 mg/1 mg/0.5 mg tablets	56 tablets/28 days
relugolix/estradiol/ norethindrone (Myfembree)	Heavy menstrual bleeding associated with uterine fibroids (leiomyoma)  Moderate to severe pain associated with endometriosis	40 mg/1 mg/0.5 mg tablets	28 tablets/28 days

#### **Initial Evaluation**

- I. Elagolix (Orilissa), elagolix/estradiol/norethindrone acetate (Oriahnn) and relugolix/estradiol/norethindrone (Myfembree) may be considered medically necessary when the following criteria below are met:
  - A. Member is 18 years of age or older; AND
  - B. Medication is prescribed by, or in consultation with, an obstetrician/gynecologist; AND
  - C. Member does <u>not</u> have history of osteoporosis (defined as a T-score less than or equal to -2.5 or Z-score less than -1.5 at the lumbar spine, femoral neck or total hip); **AND**



- D. Provider attestation that the member has not previously been treated with a full course of a GnRH antagonist (i.e., Orilissa, Oriahnn, Myfembree); **AND**
- E. A diagnosis of one of the following:
  - 1. Moderate-to-severe pain associated with endometriosis; AND
    - i. Request is for elagolix (Orilissa) or relugolix/estradiol/norethindrone (Myfembree); AND
    - ii. Treatment with one of the following has been ineffective, contraindicated, or not tolerated:
      - a. Nonsteroidal anti-inflammatory drugs (NSAIDs); OR
      - b. Hormonal contraceptives (oral, IUD, implant, etc.); AND
    - iii. If the request is for elagolix (Orilissa) and continued use of estrogen containing contraceptives is planned in combination, the provider acknowledges that the efficacy of both the contraceptive and elagolix (Orilissa) may be decreased (use of non-hormonal contraceptives is recommended); OR
  - 2. Heavy menstrual bleeding associated with uterine fibroids; AND
    - Request is for elagolix/estradiol/norethindrone acetate (Oriahnn) or relugolix/estradiol/norethindrone (Myfembree); AND
    - ii. At least one hormonal contraceptive (oral, IUD, implant, etc.) has been ineffective, not tolerated, or ALL are contraindicated; **AND**
    - iii. Treatment with tranexamic acid has been ineffective, not tolerated, or is contraindicated
- II. Elagolix and/or relugolix is considered <u>investigational</u> when used for all other conditions, including but <u>not limited to</u>:
  - A. Polycystic ovary syndrome
  - B. Fertility treatment

#### **Renewal Evaluation**

- I. Member has received a previous prior authorization approval for this agent through this health plan or has been established on therapy from a previous health plan; **AND**
- II. Member is not continuing therapy based off being established on therapy through samples, manufacturer coupons, or otherwise. If so, initial policy criteria must be met for the member to qualify for renewal evaluation through this health plan; **AND**
- III. Provider attestation that the member has not previously received treatment with a full course of a GnRH antagonist (i.e., Orilissa, Oriahnn, Myfembree); **AND**
- IV. Elagolix (Orilissa):
  - A. Member has experienced a clinical improvement in pain symptoms relating to endometriosis; **AND** 
    - 1. If the request is for elagolix (Orilissa) 150 mg; the member has not received treatment with elagolix (Orilissa) 150 mg for more than 24 months; **OR**



2. If the request is for elagolix (Orilissa) 200 mg; the member has not received treatment with elagolix (Orilissa) 200 mg for more than 6 months; **OR** 

#### V. Elagolix/estradiol/norethindrone acetate (Oriahnn):

- B. Member has exhibited improvement in symptoms (reduction in menstrual blood loss, pain reduction, improved quality of life, etc.); **AND** 
  - 1. The member has not received treatment for more than 24 months

#### VI. Relugolix/estradiol/norethindrone (Myfembree):

- C. Member has exhibited improvement in symptoms (reduction in menstrual blood loss, pain reduction, improved quality of life, etc.); **AND** 
  - 1. The member has not received treatment for more than 24 months

#### **Supporting Evidence**

- Elagolix and Relugolix combination oral gonadotropin-releasing hormone (GnRH) antagonists
  have been evaluated in several clinical trials in adults. The safety and efficacy in pediatric
  patients have not been established and FDA approvals for these agents are limited to adult
  members.
- II. Endometriosis and uterine fibroids are complex diseases and given the potential for long term side effects of GnRH antagonists, supervision of treatment/consultation by a gynecologist or obstetrician is required.
- III. Clinical trials evaluating elagolix with or without estradiol/norethindrone excluded patients with a Z-score less than -1.5 at the lumbar spine, femoral neck, or total hip. Bone loss of more than 5% was seen in lumbar spine, total hip, and femoral neck within six months of treatment. Clinical trials evaluating relugolix/estardiol/norethindrone (Myfembree) excluded patients with Z-score less than -2.0 at the lumbar spine, femoral neck, or total hip. Bone loss of approximately 1% was seen in the lumbar spine within 6 months and consistent through 2 years of treatment. Bone loss studies have not yet been completed to evaluate elagolix (Orilissa) and elagolix/estradiol/norethindrone acetate (Oriahnn) in combination with bone loss prevention treatments.
- IV. **Elagolix (Orilissa)** is an oral GnRH antagonist for the management of moderate to severe pain associated with endometriosis. The drug was studied in two randomized, double-blind, placebocontrolled, Phase 3, trials (Study EM-1 and Study EM-2; Elaris Endometriosis I and II).
  - At three months, both elagolix (Orilissa) 150 mg and 200 mg regimens showed a higher proportion of responders compared to placebo. Both treatment arms showed statistically significant differences in greater mean decreases in non-menstrual pelvic pain scores from baseline at six months.
  - The FDA-approved maximum duration of use for 150 mg tablets is 24 months, though clinical trials only studied up to 12 months. The FDA-approved maximum duration of use for 200 mg tablets is six months. These FDA maximum durations of treatment are recommended due to loss of bone marrow density as seen in clinical trials. Bone loss of more than 5% was seen in lumbar spine, total hip, and femoral neck within six months of treatment. Studies have not yet been completed to evaluate in combination with bone loss prevention treatments.
  - Due to the mechanism of action, use of estrogen containing contraceptives are expected to reduce the efficacy of elagolix (Orilissa); likewise, use of elagolix (Orilissa) will reduce

- efficacy of estrogen containing oral contraceptives. To avoid drug interactions, use of non-hormonal contraceptives during treatment with elagolix (Orilissa) is recommended.
- V. For the treatment of heavy menstrual bleeding associated with uterine fibroids there is a lack of randomized trial data demonstrating the effectiveness of medical therapies. Treatment options include hormonal contraceptives (oral, IUD, implant, etc.), ulipristal acetate (Ella), mifepristone (Korlym, Mifeprex), GnRH agonists (leuprolide depot (Lupron), nafarelin acetate (Synarel), goserelin acetate (Zoladex), etc.), raloxifene (Evista), and danazol. GnRH agonists are an effective medical therapy but due to side effects are primarily used as preoperative therapy. Surgical treatment options are available, but often patients become incapable of reproduction.
- VI. Uterine fibroids are commonly experienced by women that are premenopausal, and are associated with heavy menstrual bleeding, pain, and anemia. Management strategies for uterine fibroids include hysteroscopic fibroid resection, estrogen-progestin contraceptives, progestin-releasing intrauterine devices, progestin-only contraceptives, tranexamic acid, GnRH agonists (e.g., Lupron), GnRH antagonists (e.g., Oriahnn, Myfembree), uterine artery embolization, hysterectomy, and endometrial ablation.
- VII. Treatment choice is dependent on fibroid size, patient age, fertility preference, symptoms, and other patient related factors. Hysterectomy is the only definitive cure, but myomectomy may be preferred for women with submucosal fibroids wishing to preserve the uterus. Medication therapy may be preferred for management to either prolong time to surgery or as preoperative treatment in preparation for surgery. Given the complex treatment choices and risks associated with each, therapy should be directed by or in consultation with a specialist.
- VIII. The most common medication therapy utilized for the management of uterine fibroids includes estrogen-progestin contraceptives (e.g., pills, rings, patches) and progestin IUDs. These interventions do not change affect the pathology of the fibroids, but they are accepted as a standard management strategy to reduce the heavy menstrual bleeding. Tranexamic acid is a nonhormonal treatment that may be used during menstruation to reduce heavy bleeding.
- IX. As the safety profiles often limit their use, GnRH agonists and antagonists are second-line medications. GnRH agonists (e.g., Lupron) are often used for a few months preoperatively to reduce fibroid size, or to bridge a patient into menopause. For GnRH antagonists, there are two products available: relugolix/estradiol/norethindrone (Myfembree), and elagolix/estradiol/norethindrone (Oriahnn). Acute tolerability is generally more favorable, but long-term safety and efficacy data are limited. Additionally, there is a known decrease in bone mineral density (BMD) which limits treatment duration. Furthermore, the safety of utilizing GnRH antagonists subsequently at their full FDA-approved duration is unknown, and would be expected to exacerbate the decrease in BMD.
- X. For the treatment of pain associated with endometriosis there are no studies supporting one treatment, or treatment combination, over another. Treatment choice is based upon symptom severity, patient preferences, medication side effects, treatment efficacy, contraceptive needs, costs, and availability. Treatments commonly used first-line are NSAIDs and continuous hormonal contraceptives because these therapies are low-risk, have few side effects, and provide relief of symptoms for many women. Second-line treatments include GnRH agonists (leuprolide depot (Lupron), nafarelin acetate (Synarel), goserelin acetate (Zoladex), etc.), progestins, and danazol.



- XI. Elagolix/estradiol/norethindrone acetate (Oriahnn) was evaluated in two six-month, randomized, double-blind, placebo-controlled, Phase 3 trials (Elaris UF-1 and Elaris UF-2) and one six-month, extension trial (Elaris UF-EXTEND). The primary efficacy outcome was the percentage of women who had menstrual blood loss (MBL) volume <80 mL during the final month and ≥ 50% reduction in MBL volume from baseline to the final month.
  - In Elaris UF-1, the primary outcome was 68.5%, 84.1%, and 8.7% (p<0.001) for elagolix/estradiol/norethindrone acetate (Oriahnn) plus hormonal therapy, elagolix alone, and placebo, respectively. In Elaris UF-2, the primary outcome was 76.5%, 76.9%, 10.5% (p<0.001) for elagolix/estradiol/norethindrone acetate (Oriahnn), elagolix alone, and placebo, respectively. In Elaris UF-EXTEND, the primary outcome was 87.9% for elagolix/estradiol/norethindrone acetate (Oriahnn). The hormonal therapy that was used in combination with elagolix was estradiol/norethindrone (Activella, Amabelz, Combipatch, Lopreeza, Mimvey Lo, and Mimvey).</p>
  - The most common adverse events noted for elagolix/estradiol/norethindrone acetate (Oriahnn) were hot flashes, night sweats, nausea, and headache; however, elagolix/estradiol/norethindrone acetate (Oriahnn) had lower rates of hot flashes and night sweats compared to elagolix (Orilissa). Elagolix/estradiol/norethindrone acetate (Oriahnn) also had a reduced change from baseline in bone mineral density compared to elagolix (Orilissa). Elaris UF-1 had similar rates of discontinuation due to adverse events across all treatment arms; however, in Elaris UF-2, elagolix (Orilissa) had a discontinuation rate of 12.6% compared to 8.5% and 5.3% for elagolix/estradiol/norethindrone acetate (Oriahnn) and placebo, respectively. Elaris UF-EXTEND had lower rates of adverse events in the final six months compared to Elaris UF-1 and UF-2.
  - The FDA has indicated that use of Oriahnn should be limited to 24 months due to the risk of continued bone loss with use, which may not be reversible.
- XII. **Relugolix/estradiol/norethindrone (Myfembree)** was evaluated in the setting of heavy menstrual bleeding associated with uterine fibroids (leiomyoma) and moderate to severe pain associated with endometriosis.
  - Uterine Fibroids: Relugolix/estradiol/norethindrone (Myfembree) was evaluated in two Phase 3, double-blind, randomized, placebo-controlled trials over 24 weeks (LIBERTY 1 and LIBERTY 2). Therapy was evaluated in premenopausal women with heavy menstrual bleeding and diagnosis of uterine fibroids, confirmed via ultrasonography. Patients with osteoporosis or osteopenia were excluded.
  - Primary outcome: percentage of participants with treatment response (blood loss volume < 80 mL and ≥ 50% reduction in volume). Secondary outcomes: proportion of patients reaching amenorrhea, change in blood loss volume, pain, distress from bleeding and pelvic discomfort, and participants that had a change in hemoglobin of 2 g/dL or more in those that had anemia at baseline. These outcomes were statistically and clinically significant over placebo. In clinical trials, relugolix/estradiol/norethindrone (Myfembree) did not reduce uterine fibroid volume.</li>
  - Relugolix was also evaluated as monotherapy in a randomized, blinded, non-inferiority
    (NI) trial vs. leuprorelin (Lupron). Relugolix showed to be NI to leuprorelin (Lupron) in the
    following outcomes: blood loss, amenorrhea, uterine volume, fibroid volume,

hemoglobin improvement, pain, and quality of life. Estrogenic AE and decrease in BMD were notable; thus, the manufacturer is pursuing combination therapy with estradiol and norethindrone to mitigate these concerns. A limitation of the trial is the majority of patients received leuprorelin (Lupron) 1.88 mg, rather than the standard U.S. dose of 3.75 mg. Comparative safety and efficacy data to the 3.75 mg dose of leuprorelin (Lupron) is currently unknown.

- Endometriosis: Relugolix/estradiol/norethindrone (Myfembree) was evaluated in two replicate, phase 3, randomized, double-blind, placebo-controlled trial over 24 weeks (SPIRIT 1 and SPIRIT 2). Therapy was evaluated in pre-menopausal women aged 18 50 years with moderate to very severe dysmenorrhea and non-menstrual pelvic pain associated with endometriosis. Patients were excluded from the trial if they had a history of Z-score consistent with osteoporosis or osteopenia.
- The co-primary outcomes were the proportion of responders based on dysmenorrhea NRS score and non-menstrual pelvic pain (NMPP) NRS score at the end of treatment. In both trials, relugolix/estradiol/norethindrone (Myfembree) demonstrated a statistically significant benefit in dysmenorrhea and NMPP compared to placebo. In SPIRIT 1, 75% of patients in the relugolix-CT group and 27% of patients in the placebo group were considered dysmenorrhea responders (95% CI 39.3-56.0; p<0.0001) while 59% of patients in the relugolix-CT group and 40% of patients in the placebo group were considered NMPP responders (95% CI 9.5-28.2; p<0.0001). In SPIRIT 2, 75% of patients in the relugolix-CT group and 30% of patients in the placebo group were considered dysmenorrhea responders (95% CI 36.2-53.5; p<0.0001) while 66% of patients in the relugolix-CT group and 43% of patients in the placebo group were considered NMPP responders (95% CI 14.0-32.8; p<0.0001).
- An extension trial (SPIRIT LTE) was conducted to assess the long-term efficacy and safety of relugolix with estradiol/norethindrone (relugolix-CT) for the treatment of moderate to severe pain associated with endometriosis up to 104 weeks. Participants were required to have completed 24 weeks of participation in either SPIRIT 1 or SPIRIT 2; all eligible patients were assigned to receive relugolix-CT during the 80-week, open-label treatment period. SPIRIT LTE used the same co-primary endpoints as the SPIRIT 1 and SPIRIT 2 trials. For the co-primary endpoint of dysmenorrhea responders, at the end of 104 weeks of treatment, 84.8% and 83.0% of patients in the relugolix-CT and delayed relugolix-CT groups, respectively were considered dysmenorrhea responders; at the end of 80 weeks of treatment, 80.4% of patients who initially received placebo were considered dysmenorrhea responders. For the co-primary endpoint of NMPP responders, 75.8% of patients in the relugolix-CT group and 71.7% of patients in the delayed relugolix-CT group were considered NMPP responders; in patients initially treated with placebo, 73.1% were considered NMPP responders at week 52. No new safety signals were identified during the long-term extension period.
- XIII. In both the LIBERTY and SPIRIT trials, rate of overall AEs was consistent for placebo and active therapy. No deaths occurred in the trials and serious AEs were rare. In the LIBERTY trials, there were a few cases of ankle fracture in those that received relugolix/estradiol/norethindrone (Myfembree). At week 24 the BMD at lumbar spine and total hip were similar between groups. AE leading to treatment discontinuation occurred in 4-11% of patients. Common AE included the

following: hot flash (6-11% vs. 4-8% for placebo) and hypertension (5% vs. 0% for placebo). Other AEs that occurred in  $\geq$  5% of patients included headache, arthralgia, cough, nausea, URI, nasopharyngitis, fatigue, and anemia. Long term safety is currently unknown but will be better understood with results from long-term safety extension trials. The FDA has indicated that use of Myfembree should be limited to 24 months due to the risk of continued bone loss with use, which may not be reversible.

XIV. Elagolix (Orilissa), elagolix/estradiol/norethindrone acetate (Oriahnn), and relugolix/estradiol/norethindrone (Myfembree) are contraindicated in pregnant patients due to an increased risk of early pregnancy loss.

#### **Investigational or Not Medically Necessary Uses**

- I. Elagolix and/or relugolix has not been FDA-approved, or sufficiently studied for safety and efficacy for the conditions or settings listed below:
  - A. Polycystic ovary syndrome
  - B. Fertility treatment

#### References

- 1. Orilissa [Prescribing Information]. North Chicago, IL: AbbVie Inc.; February 2021.
- 2. Oriahnn [Prescribing Information]. North Chicago, IL: AbbVie Inc.; August 2021.
- 3. Myfembree [Prescribing Information]. Patheaon Inc. Mississauga, Ontario, Canada. Myovant Sciences, Brisband, CA. September 2022.
- 4. UpToDate, Inc. Endometriosis: Treatment of pelvic pain. UpToDate [database online]. Waltham, MA. Updated July 29, 2019
- 5. UpToDate, Inc. Clinical manifestations, diagnosis, and evaluation of osteoporosis in postmenopausal women. UpToDate [database online]. Waltham, MA. Updated July 11, 2019.
- 6. Taylor HS, Giudice LC, Lessey BA et al. Treatment of endometriosis-associated pain with elagolix, an oral GnRH antagonist. *N Engl J Med*. 2017;377:28-40. doi: 10.1056/NEJMoa1700089.
- 7. UpToDate, Inc. Overview of treatment of uterine leiomyomas (fibroids). UpToDate [database online]. Waltham, MA. Updated November 11, 2019.
- 8. Lupron Depot [Prescribing Information]. Abbvie Inc. Chicago, IL. January 2019.
- 9. Gillispie V, Muneyyirci-Delale O, Kim J, Liu R, et al. Up to 12 months of efficacy and safety of elagolix treatment in women with heavy menstrual bleeding associated with uterine fibroids. Presented at the American Association of Gynecologic Laparoscopists, November 9-13, 2019; Vancouver, Canada.
- 10. Schlaff W, Al-Hendy A, Barnhart K, et al. Elagolix Reduced Heavy Menstrual Bleeding with Uterine Fibroids: Primary, 6-month, Phase 3 Results. Presented at the Annual Clinical and Scientific Meeting of the American College of Obstetricians and Gynecologists, May 3-6, 2019; Nashville, Tennessee, USA.
- 11. Bradley L, Feinberg E, Liu R, et al. Elagolix Treatment in Women with Uterine Fibroids: Secondary, 6-Month, Phase 3 Efficacy Results. Presented at the 2019 American College of Obstetricians and Gynecologists Annual Clinical and Scientific Meeting, May 3-6, 2019; Nashville, Tennessee, USA.
- 12. Giudice LC, As-Sanie S, Ferreira JCA, et al. Once daily oral relugolix combination therapy versus placebo in patients with endometriosis-associated pain: two replicate phase 3, randomized, double-blind, studies (SPIRIT 1 and 2). Lancet 2022; 399: 2267-79.

#### **Related Policies**

Policies listed below may be related to the current policy. Related policies are identified based on similar indications, similar mechanisms of action, and/or if a drug in this policy is also referenced in the related policy

Policy Name	Disease state
relugolix (Orgovyx™)	Prostate cancer
Gonadotropin-releasing hormone (GnRH)	Endometriosis, Central Precocious Puberty (CPP), Advanced Prostate Cancer, Uterine leiomyoma (fibroids), Advanced breast cancer in premenopausal women, Reduction of endometrial thickness prior to endometrial ablation, Gender Dysphoria

#### **Policy Implementation/Update:**

Action and Summary of Changes	Date
Criteria updated to include Myfembree for the indication uterine fibroids and moderate to severe pain with endometriosis; Changed policy name to 'GnRH Antagonists in Gynecologic Conditions'.	11/2022
Criteria updated to require specialist prescriber, removal of check on pregnancy status and menopausal status, and addition of assessment for prior use of GnRH antagonist relugolix. Supporting evidence updated, and format of policy updated to follow new standards. Experimental and investigational section added.	05/2021
Removed criteria: "Must be used in combination with an estradiol/norethindrone acetate product (Activella, Combipatch, Mimvey Lo, etc.)" from the indication heavy menstrual bleeding associated with uterine fibroids	12/2020
Added criteria for treatment of heavy menstrual bleeding associated with uterine fibroids, added requirements for premenopause and confirmation member is not pregnant. Also added NSAIDS as an option for trial and failure for pain associated with endometriosis.	12/2019
Transition from criteria to policy	09/2019
Criteria created	10/2018



## Gonadotropin-releasing hormone (GnRH) UMP POLICY



## Policy Type: PA/SP Pharmacy Coverage Policy: UMP092

#### **Description**

The listed treatments are synthetic gonadotropin-releasing hormone (GnRHs) analogs that exhibit a potent reversible inhibition of gonadotropin secretion through suppression of testicular and ovarian steroidogenesis.

#### **Length of Authorization and Quantity Limits**

Product Name	Indication	Dosage Form	Quantity Limit	Duration of approval
nafarelin	Endometriosis	2 mg/mL nasal spray	16 mL/30 days	6 months
(Synarel)	Central Precocious Puberty	2 mg/mc nasar spray	40 mL/30 days	6 months
leuprolide acetate (Lupron)	Central Precocious Puberty	1 mg/0.2mL kit	1 kit/14 days	6 months
Leuprolide acetate (Lupron Depot)	Endometriosis, Endometrial Thickness, Uterine Ieiomyoma, Gender Dysphoria	3.75 mg/syringe kit	1 syringe kit/30 days	6 months for all indications EXCEPT - 3 months for uterine leiomyoma -2 months for Endometrial Thickness
	Advanced Prostate Cancer, Central Precocious Puberty	7.5 mg/syringe kit	1 syringe kit/30 days	6 months
	cetate Cancer, Lupron Advanced Breast		1 syringe kit/90 days	6 months for all indications EXCEPT - 3 months for Uterine Leiomyoma -2 months for Endometrial Thickness
	Advanced Prostate Cancer	22.5 mg/syringe kit	1 syringe kit/90 days	6 months
	Advanced Prostate, Cancer Central Precocious Puberty	30 mg/syringe kit	1 syringe kit/120 days	6 months



	Advanced Prostate Cancer	45 mg/syringe kit	1 syringe kit/180 days	6 months
	Central Precocious Puberty	7.5 mg/syringe kit	1 syringe kit/30 days	6 months
Leuprolide acetate	Central Precocious Puberty	11.25 mg/syringe kit	1 syringe kit/30 days OR 1 syringe kit/90 days	6 months
(Lupron Depot-Ped)	Central Precocious Puberty	15 mg/syringe kit	1 syringe kit/30 days	6 months
	Central Precocious Puberty	30 mg/syringe kit	1 syringe kit/90 days	6 months
	Central Precocious Puberty	45 mg/syringe kit	1 syringe kit/180 days	6 months
	Advanced Prostate Cancer	7.5 mg/syringe kit	1 syringe kit/30 days	6 months
Leuprolide acetate	Advanced Prostate Cancer	22.5 mg/syringe kit	1 syringe kit/90 days	6 months
(Eligard)	Advanced Prostate Cancer	30 mg/syringe kit	1 syringe kit/120 days	6 months
	Advanced Prostate Cancer	45 mg/syringe kit	1 syringe kit/180 days	6 months
Leuprolide- norethindrone	Endometriosis	3.75-5 mg/syringe	1 syringe kit/30 days	6 months
(Lupaneta)	Endometriosis	11.25-5 mg/syringe	1 syringe kit/90 days	6 months
		Renewal		
nafarelin (Synarel)	Central Precocious Puberty	2 mg/mL nasal spray	40 mL/30 days	6 months
leuprolide acetate	Central Precocious Puberty	1 mg/0.2mL kit (each kit contains 2.8 mL of leuprolide acetate and 14 disposable syringes)	1 kit/14 days	6 months
Leuprolide acetate (Lupron Depot)	Endometriosis, Endometrial Thickness, Uterine Ieiomyoma, Gender Dysphoria	3.75 mg/syringe kit	1 syringe kit/30 days	- 12 months for Advanced Breast Cancer and Gender Dysphoria EXCEPT - 6 months for Endometriosis (MAX #1 renewal allow) - NO RENEWAL for Uterine leiomyoma and Endometrial Thickness

	Advanced Prostate Cancer, Central Precocious Puberty	7.5 mg/syringe kit	1 syringe kit/30 days	12 months
	Advanced Prostate Cancer, Advanced Breast Cancer, Endometrial Thickness, Uterine leiomyoma, Central Precocious Puberty, Gender Dysphoria	11.25 mg/syringe kit	1 syringe kit/90 days	- 12 months for Advanced Breast Cancer, Central Precocious Puberty, and Gender Dysphoria EXCEPT - 6 months for Endometriosis (MAX #1 renewal) - NO RENEWAL for Uterine leiomyoma and Endometrial Thickness
	Advanced Prostate Cancer	22.5 mg/syringe kit	1 syringe kit/90 days	12 months
	Advanced Prostate, Cancer Central Precocious Puberty	30 mg/syringe kit	1 syringe kit/120 days	12 months
	Advanced Prostate Cancer	45 mg/syringe kit	1 syringe kit/180 days	12 months
	Central Precocious Puberty	7.5 mg/syringe kit	1 syringe kit/30 days	6 months
Leuprolide acetate	Central Precocious Puberty	11.25 mg/syringe kit	1 syringe kit/30 days OR 1 syringe kit/90 days	6 months
(Lupron Depot-Ped)	Central Precocious Puberty	15 mg/syringe kit	1 syringe kit/30 days	6 months
	Central Precocious Puberty	30 mg/syringe kit	1 syringe kit/90 days	6 months
	Central Precocious Puberty	45 mg/syringe kit	1 syringe kit/180 days	6 months
	Advanced Prostate Cancer	7.5 mg/syringe kit	1 syringe kit/30 days	12 months
Leuprolide acetate (Eligard)	Advanced Prostate Cancer	22.5 mg/syringe kit	1 syringe kit/90 days	12 months
	Advanced Prostate Cancer	30 mg/syringe kit	1 syringe kit/120 days	12 months
	Advanced Prostate Cancer	45 mg/syringe kit	1 syringe kit/180 days	12 months
	Endometriosis	3.75-5 mg/syringe	1 syringe kit/30 days	6 months

Louprolido				6 months
Leuprolide- norethindrone (Lupaneta)	Endometriosis	11.25-5 mg/syringe	1 syringe kit/90 days	(MAX #1 renewal allow)

#### **Initial Evaluation**

- I. Synthetic gonadotropin-releasing hormones (GnRHs) may be considered medically necessary when the following criteria below are met:
  - A. Medication is prescribed by, or in consultation with, a gynecologist, endocrinologist, or oncologist; **AND**
  - B. A diagnosis of one of the following:
    - 1. Endometriosis; AND
      - i. Member is 18 years of age or older; AND
      - ii. Member requires pain relief and reduction of endometriotic lesions; AND
      - iii. Treatment with an oral contraceptive has been ineffective, contraindicated, or was not tolerated; AND
      - iv. The request is for Lupron Depot (3.75 mg, 11.25 mg), Synarel, OR Lupaneta; **OR**
    - 2. Uterine leiomyoma (fibroids); AND
      - i. Member is 18 years of age or older; AND
      - ii. The diagnosis of uterine leiomyoma has been confirmed by ultrasound or hysteroscopy; AND
      - iii. Member requires therapy for anemia associated with preoperative management (e.g., hysterectomy, uterine artery embolization, myomectomy, hysteroscopy, etc.) of uterine leiomyoma; **AND**
      - iv. Member will be on iron therapy concomitantly; AND
      - v. The request is for Lupron Depot (3.75 mg, 11.25 mg); OR
    - 3. Central Precocious Puberty (CPP); AND
      - i. Documented onset of secondary sexual characteristics (e.g., genital maturation, pubic hair growth, and/or menses in female); **AND** 
        - a. Symptom onset before 8 years of age for FEMALE, 9 years of age for MALE: **AND**
      - ii. FEMALE member is less than 11 years of age, MALE member is less than 12 years of age; **AND**
      - iii. Member has clinical diagnosis of CPP confirmed by a pubertal response to a GnRH stimulation test or a pubertal basal level of luteinizing hormone (LH); AND
      - iv. Provider attestation that the member has bone age advanced at least one year beyond chronological age; **OR**
    - 4. Advanced prostate cancer; AND
      - i. The request is for Lupron-Depot, or Eligard; OR
    - Advanced breast cancer in premenopausal women; AND
      - i. The request is for Lupron-Depot 11.25 mg; OR



- 6. Reduction of endometrial thickness prior to endometrial ablation; AND
  - i. The request is for Lupron Depot (3.75 mg, 11.25 mg), OR
- 7. Gender Dysphoria
- II. Gonadotropin-releasing hormone (GnRH) analogs are considered <u>not medically necessary</u> when criteria above are not met and/or when used for:
  - A. In vitro fertilization
  - B. Premenstrual syndrome

#### **Renewal Evaluation**

- I. Member is not continuing therapy based off being established on therapy through samples, manufacturer coupons, or otherwise. If they have, initial policy criteria must be met for the member to qualify for renewal evaluation through this health plan; AND
- II. Member has received a previous prior authorization approval for this agent through this health plan or has been established on therapy from a previous health plan; **AND**
- III. A diagnosis of one of the following:
  - A. Endometriosis; AND
    - 1. Member is responding positively to therapy (e.g., pain relief and reduction of endometriotic lesions); **AND**
    - 2. Provider attests that the member's bone mineral density been assessed and has been deemed appropriate to continue GnRH therapy; **AND**
    - The total duration of treatment with a GnRH analog has not exceed a total of 12 months; AND
    - 4. The request is for leuprolide acetate (Lupron Depot) in combination with norethindrone, or Lupaneta; **OR**
  - B. Central Precocious Puberty (CPP); AND
    - Member is responding positively to therapy (e.g., lack of progression or stabilization of secondary sexual characteristics, decrease in growth rate, decrease in bone age to chronological age); AND
    - 2. Female member is less than 11 years of age; OR
      - i. Male member is less than 12 years of age; OR
  - C. Advanced prostate cancer; AND
    - 1. Provider attest that member has exhibited improvement in or stability of disease symptoms; **OR**
  - D. Advanced breast cancer in premonopausal women; AND
    - 1. Provider attests that member has exhibited improvement in or stability of disease symptoms; **OR**
  - E. Gender Dysphoria; AND
    - 1. A renewal approval of 12 months is allowed



#### **Supporting Evidence**

- I. In clinical trials, leuprolide acetate (Lupron Depot), when compared to danazol 800 mg per day, significantly reduced symptoms of endometriosis (e.g., pelvic pain, dysmenorrhea, dyspareunia, pelvic tenderness, and induration) and induced laparoscopic improvement; however, due to decrease in bone mineral density, the total duration of therapy with leuprolide acetate for depot suspension should not exceed 12 months. If retreatment is needed after the initial six months, an addition of hormone therapy with norethindrone acetate is recommended. Clinical studies demonstrated that concurrent norethindrone acetate and calcium supplementation daily with leuprolide acetate (Lupron Depot) have shown to significantly reduce the loss of bone mineral density that occurs with GnRH treatment, without compromising the efficacy of relieving symptoms of endometriosis.
- II. In a study, women with stage III-IV endometriosis were randomized to receive either laparoscopic surgery first followed by 6 months of nafarelin (Synarel) 200 mcg twice daily followed by a second-look laparoscopy (n=28) or no initial surgical procedure with nafarelin (Synarel) 200 mcg twice daily followed by a second-look laparoscopy with appropriate surgery (n=25). There was no difference in efficacy. Additionally, per label, safety and efficacy has not been established beyond 6 months.
- III. In a randomized study, leuprolide acetate (Lupron depot) plus iron demonstrated clinical response (HCT of 36% or greater and Hb of 12 g/dL or greater) compared with iron alone at week 4 (40% vs 17%), week 8 (71% vs 39%), and week 12 (75% vs 49%). In the leuprolide acetate (Lupron depot) arm: excessive vaginal bleeding decreased in 80% of patients at 3 months; uterine and myoma volume decreases of 25% or greater occurred in 60% and 54% of patients, respectively; and mean fibroid diameter decreased from 6.3 cm to 5.6 cm. The use of leuprolide acetate (Lupron depot) for uterine leiyomyoma should not exceed an FDA max of 3 months therapy.
- IV. Precocious puberty is defined as the onset of secondary sexual development before the age of eight years in females and nine years in males. Central precocious puberty (CPP), also known as gonadotropin-dependent precocious puberty or true precocious puberty, is caused by early maturation of the hypothalamic-pituitary-gonadal axis. CPP is characterized by sequential maturation of breasts and pubic hair in females, and maturation of the testes, penis, and pubic hair in males. Average age of puberty onset in females is 11 and 12 in males. The decision to discontinue treatment factors in the patient's bone age and height balanced with a desire to have pubertal progression with their peers.
- V. GnRH stimulation tests have been the gold standard for confirmation of CPP diagnosis. However, new studies support the use of pubertal basal LH levels in diagnosis. The American Family Physician and Gonadotropin-Releasing Hormone Analogs in Children guidelines support use of basal LH levels to confirm the diagnosis of CPP after onset of symptoms. One study attempted to diagnose young girls with CPP based off pubertal basal LH levels. In over 90% of instances, basal LH levels was able to differentiate prepubertal patients from those with CPP using third-generation assays. The basal LH level threshold to diagnose CPP has not been definitively set, but a typical threshold of 0.3 U/L is used.
- VI. Patients with CPP typically demonstrate early bone maturation and accelerated growth. Height velocity is considered accelerated if it exceeds 6 cm per year. As bones mature, CPP could lead to early closure of epiphysis, eventually resulting in a decreased adult height. The decision to

- treat is based on pubertal progression (sexual maturation), height velocity, and rate of bone age advancement. The goal of GnRH treatment is preservation of height potential and growth to normal adult height and to address the psychosocial impact of early entry into puberty.
- VII. MRI imaging is completed to rule out intracranial pathology such as hamartomas (tumor-like growth), CNS tumors, arachnoid cysts, and other lesions. Imaging can be used to identify the cause of CPP to determine if other treatments are needed. The American Academy of Pediatrics, American Family Physician, and European Society for Paediatric Endocrinology have released consensus statements that brain imaging should be performed in all boys and girls who are 6 years or younger. However, recommendations were also given to discuss the pros and cons of MRI scanning with the parents to assist in making an informed decision. Intracranial pathology occurs in up to 38% of boys and up to 6.3% in girls with CPP. A meta-analysis of CPP MRI findings found that only 1.6% of girls had CNS abnormalities required an intervention. Investigators suggest there is a lower incidence of tumors in girls older than 6 years and imaging above 6 years old will likely lead to incidental positive findings not related to CPP. Ultimately, treatment for CPP with a GnRH agent will occur independent of imaging or the presence of a tumor. Therefore MRI/imaging is not required for coverage of GnRH therapy.
- VIII. In an open-label study, nafarelin acetate (Synarel) for the treatment of central precocious puberty in children, demonstrated a growth rate reduction from 11.5 cm/year to 5.8 cm/year after 6 months of therapy.
- IX. In open-label studies, monthly or once every 3 months of leuprolide acetate administration in children with central precocious puberty naïve to GnRH therapy demonstrated clinical and physical signs of puberty suppression. These clinical/physical signs include stopped or regressed secondary sexual characteristics, significantly improved mean height standard deviation for bone age, and suppressed luteinizing hormone and follicle stimulating hormone.
- X. In an open-label, non-comparative, multicenter clinical trial, leuprolide acetate (Lupron depot) demonstrated a reduction and maintenance in serum testosterone level to castrate range (≤50 ng/dL). In the study, serum testosterone suppressed to the castrate range within 30 days of the initial depot injection in 94% (51/54) of patients for whom testosterone suppression was achieved (2 patients withdrew prior to onset of suppression) and within 66 days in all 54 patients. In a separate open-label study (AGL9904), leuprolide acetate (Eligard) 7.5 mg, 22.5 mg, 30 mg and 45 mg demonstrated castration suppression and maintenance.

#### **Investigational or Not Medically Necessary Uses**

- I. In vitro fertilization
  - A. This is an excluded indication per the plan benefit.
- II. Premenstrual syndrome
  - A. There is currently insufficient evidence regarding safety and/or efficacy with leuprolide acetate in this setting.

#### References

- 1. Synarel [Prescribing Information]. New York, NY: G.D. Searle, LLC. May 2017.
- 2. Lupron Depot [Prescribing Information]. North Chicago, IL: Abbvie, Inc. June 2014, April 2018.



- 3. Lupron Depot-ped [Prescribing Information]. North Chicago, IL: Abbvie, Inc. August 2011.
- 4. Eligard [Prescribing Information]. Fort Collins: CO. Sanofi-Aventis U.S., LLC. 2010.
- 5. Houk CP, Kunselman AR, Lee PA. Adequacy of a single unstimulated luteinizing hormone level to diagnose central precocious puberty in girls. Pediatrics. 2009;123(6):e1059-e1063.
- 6. Heo S, Lee YS, Yu J. Basal serum luteinizing hormone value as the screening biomarker in female central precocious puberty. Ann Pediatr Endocrinol Metab. 2019;24(3):164-171.
- 7. Chen M, Eugster EA. Central Precocious Puberty: Update on Diagnosis and Treatment. Paediatr Drugs. 2015;17(4):273-281. doi:10.1007/s40272-015-0130-8
- 8. Fugua JS. Treatment and outcomes of precocious puberty: an update. J Clin Endocrinol Metab. 2013;98(6):2198-2207.
- 9. Eugster EA. Treatment of Central Precocious Puberty. J Endocr Soc. 2019;3(5):965-972. Published 2019 Mar 28.
- 10. Latronico AC. Challenges in monitoring GnRH analog treatment in central precocious puberty. *Arch Endocrinol Metab.* 2020;64(2):103-104.
- 11. Kaplowitz P, Bloch C, the SECTION ON ENDOCRINOLOGY. Evaluation and Referral of Children With Signs of Early Puberty. Pediatrics. 2016;137(1):e20153732
- 12. Bangalore Krishna K, Fuqua JS, Rogol AD, et al. Use of Gonadotropin-Releasing Hormone Analogs in Children: Update by an International Consortium. Horm Res Paediatr. 2019;91(6):357-372.
- 13. Kaplowitz PB. Do 6-8 year old girls with central precocious puberty need routine brain imaging?. *Int J Pediatr Endocrinol*. 2016;2016:9.

#### **Policy Implementation/Update:**

Action and Summary of Changes	Date
Added mew strength of Lupron Depo peds 45 mg syringe kit	05/2023
Addition of CPP indication to the Lupron Depot injection products with corresponding strengths of Lupron Depot Ped. Updated criteria for central precocious puberty. Changed wording in the age criteria to specify "onset of symptoms" before specified age. Included basal serum LH levels in addition to GnRH stimulation test required for confirmation of diagnosis. Removed lines "beta human chorionic gonadotropin (HCG) level and adrenal and pelvic ultrasound or testicular ultrasound" as tests are specifically performed in the peripheral setting. Added evidence to support changes. Removed criteria requiring imaging prior to treatment with GnRH analogues. Updated supporting evidence with disease state background and guideline recommendations for diagnosis and treatment.	05/2022
Criteria transitioned into policy format. With the following updates made: added supporting evidence, added indications that are medically not necessary, added renewal criteria, limit renewal for endometriosis to a total duration of 12 months, limit initial approval for uterine leiomyoma to 3 months per FDA max, require bone mineral density evaluation upon renewal for the treatment of endometriosis, require concomitant iron therapy for uterine leiomyoma indication, updated Lupron-depot strength for advanced breast cancer, and no renewal for uterine leiyomyoma and endometrial thickness.	10/2019
Previous reviews	08/2017
Policy created	10/2014



# Growth Hormone, Human



Policy Type: PA/SP Pharmacy Coverage Policy: UMP126

#### **Description**

Somatropin and somapacitan are purified polypeptide hormones of recombinant DNA origin. Somatropin is comprised of amino acids in a sequence identical to that of human growth hormone. Somapacitan includes a single substitution in the amino acid backbone to which an albumin-binding moiety is attached; it is otherwise an identical amino acid sequence to human growth hormone. Human growth hormone stimulates growth of linear bone, skeletal muscle, and organs, and stimulates erythropoietin which increases red blood cell mass, exerts both insulin-like and diabetogenic effects, and enhances the transmucosal transport of water, electrolytes, and nutrients across the gut. In short-bowel syndrome, growth hormone may directly stimulate receptors in the intestinal mucosa or indirectly stimulate the production of insulin-like growth factor-I which is known to mediate many of the cellular actions of growth hormone.

#### **Length of Authorization**

Initial: Six months

i. AIDS wasting syndrome: three months onlyii. Short bowel syndrome: One month only

iii. All other indications: Six months

Renewal: 12 months

i. AIDS wasting syndrome: three months onlyii. Short bowel syndrome: no renewal allowed

iii. All other indications: 12 months

#### **Quantity limits**

Product Name	Indication	Dosage Form	Quantity Limit
somatropin		5 mg/mL cartridge	Pediatric GHD:
(Genotropin)	Growth hormone	12 mg/mL cartridge	0.24 mg/kg/week
	deficiency (GHD),	0.2 mg/0.25 mL syringe	Adult CUD.
	children	0.4 mg/0.25 mL syringe	Adult GHD: 0.08 mg/kg/week
somatropin (Genotropin MiniQuick)	deficiency (GHD), adults  Idiopathic short stature Prader-Willi syndrome Small for gestational age	0.6 mg/0.25 mL syringe	G. G.
		0.8 mg/0.25 mL syringe	Idiopathic short stature: 0.47 mg/kg/week
		1 mg/0.25 mL syringe	0.47 mg/kg/week
		1.2 mg/0.25 mL syringe	Prader-Willi syndrome:
		1.4 mg/0.25 mL syringe	0.24 mg/kg/week
		1.6 mg/0.25 mL syringe	Small for gestational age:
		1.8 mg/0.25 mL syringe	0.48 mg/kg/week
		2 mg/0.25 mL syringe	Turner syndrome:



			0.33 mg/kg week	
	Growth hormone deficiency (GHD), children	5 mg vial	Pediatric GHD: 0.3 mg/kg/week Adult GHD:	
somatropin	<ul> <li>Growth hormone deficiency (GHD), adults</li> <li>Idiopathic short stature</li> </ul>	6 mg cartridge	0.0875 mg/kg/week (0.0125 mg/kg/day) Idiopathic short stature: 0.37 mg/kg/week	
(Humatrope)	Short stature     homeobox-containing     gene (SHOX)     deficiency	12 mg cartridge	SHOX deficiency: 0.35 mg/kg/week	
	<ul><li>Small for gestational age</li><li>Turner syndrome</li></ul>	24 mg cartridge	Small for gestational age: 0.47 mg/kg/week  Turner syndrome: 0.375 mg/kg week	
	<ul> <li>Growth hormone deficiency (GHD), children</li> <li>Growth hormone deficiency (GHD), adults</li> <li>Idiopathic short stature</li> <li>Noonan syndrome</li> <li>Prader-Willi syndrome</li> <li>Small for gestational</li> </ul>	5 mg/1.5 mL pen injector	Pediatric GHD: 0.24 mg/kg/week Adult GHD: 0.112 mg/kg/week (0.016	
somatropin		10 mg/1.5 mL pen injector	mg/kg/day) Idiopathic short stature: 0.47 mg/kg/week	
(Norditropin FlexPro)		15 mg/1.5 mL pen injector	Noonan syndrome: 0.46 mg/kg/week Prader-Willi syndrome: 0.24 mg/kg/week	
	<ul><li>age</li><li>Turner syndrome</li></ul>	30 mg/3 mL pen injector	Small for gestational age: 0.47 mg/kg/week Turner syndrome:	
somatropin (Nutropin AQ)	<ul> <li>Growth hormone deficiency (GHD), children</li> <li>Growth hormone deficiency (GHD), adults</li> </ul>	5 mg/2 mL pen injector	0.47 mg/kg week  Pediatric GHD: 0.3 mg/kg/week  Adult GHD: Age 18-35 years 0.175 mg/kg/week	

	<ul> <li>Growth failure         associated with         chronic renal         insufficiency (CRI)</li> <li>Idiopathic short         stature</li> <li>Turner syndrome</li> </ul>	10 mg/2 mL pen injector	(0.025 mg/kg/day)  Age >36 years  0.0875 mg/kg/week (0.0125 mg/kg/day)  Chronic Renal	
		20 mg/2 mL pen injector	Insufficiency: 0.35 mg/kg/week  Idiopathic short stature: 0.3 mg/kg/week  Turner syndrome: 0.375 mg/kg week	
	<ul> <li>Growth hormone deficiency (GHD), children</li> <li>Growth hormone</li> </ul>	5.8 mg vial	Pediatric GHD: 0.24 mg/kg/week Adult GHD: 0.08 mg/kg/week	
somatropin (Omnitrope)	<ul> <li>Growth hormone deficiency (GHD), adults</li> <li>Idiopathic short stature</li> <li>Prader-Willi syndrome</li> <li>Small for gestational age</li> <li>Turner syndrome</li> </ul>	5 mg/1.5 mL cartridge	Idiopathic short stature: 0.47 mg/kg/week Prader-Willi syndrome: 0.24 mg/kg/week	
		10 mg/1.5 mL cartridge	Small for gestational age: 0.48 mg/kg/week Turner syndrome:	
			0.33 mg/kg week	
somatropin (Saizen)	Growth hormone	5 mg vial	Pediatric GHD:	
	deficiency (GHD),	8.8 mg vial	0.18 mg/kg/week	
somatropin	children	8.8 mg/1.51 mL	Adult CUD.	
(Saizen Click Easy)	Growth hormone  deficiency (CHD)	cartridge	Adult GHD: 0.07 mg/kg/week	
somatropin (Saizenprep)	deficiency (GHD), adults	8.8 mg cartridge	(0.01 mg/kg/day)	
		4 mg vial	(0.00) (0) (0)	
somatropin	Wasting or cachexia	5 mg vial	28 vials/28 days	
(Serostim)	associated with HIV	6 mg vial	•	
somapacitan (Sogroya)	Growth hormone	5 mg/1.5 mL pen		
	deficiency (GHD),	10 mg/1.5 mL pen		
	<ul><li>children</li><li>Growth hormone deficiency (GHD), adults</li></ul>	15 mg/1.5 mL pen	6 mL/28 days	

somatropin (Zomacton)	<ul> <li>Growth hormone deficiency (GHD), children</li> <li>Growth hormone deficiency (GHD), adults</li> <li>Idiopathic short stature</li> </ul>	5 mg vial	Pediatric GHD: 0.3 mg/kg/week  Adult GHD: 0.0875 mg/kg/week (0.0125 mg/kg/day)  Idiopathic short stature: 0.37 mg/kg/week  SHOX deficiency: 0.35 mg/kg/week  Small for gestational age: 0.47 mg/kg/week  Turner syndrome:		
	<ul> <li>Short stature         homeobox-containing         gene (SHOX)         deficiency</li> <li>Small for gestational         age</li> <li>Turner syndrome</li> </ul>	10 mg vial			
somatropin			0.375 mg/kg week		
(Zorbtive)	Short bowel syndrome	8.8 mg vial	28 vials/28 days		
Somatrogon-ghla	Growth hormone	24mg/1.2mL pen	1.2mL/28days		
(Ngenla)	deficiency (GHD), children	60mg/1.2mL pen	1.21112/200043		
		3.0 mg cartridge			
		3.6 mg cartridge			
		4.3 mg cartridge			
lonapegsomatropin	Growth hormone	5.2 mg cartridge			
(Skytrofa)	deficiency (GHD), children	6.3 mg cartridge	4 cartridges/28 days		
	, , , , ,	7.6 mg cartridge	-		
		9.1 mg cartridge	1		
		11.0 mg cartridge	-		
		13.3 mg cartridge			

#### **Growth Hormone Therapy in Children and Adolescents**

#### **Initial Evaluation**

#### **Genotropin and Omnitrope:**

- There is no prior authorization required on these preferred agents unless requesting over the allowed quantity limits noted above.
- I. **Somatropin (Humatrope, Norditropin, Nutropin AQ, Saizen, or Zomacton)** may be considered medically necessary for **children and adolescents** when the following criteria below are met:
  - A. Medication is prescribed by, or in consultation with, an endocrinologist; AND
  - B. Member's epiphyses are not closed (as confirmed by radiograph of the wrist and hand);
     AND
  - C. Member has not reached final height; AND
  - D. A diagnosis of one of the following:



- 1. Short stature associated with Turner Syndrome, Prader-Willi Syndrome, Noonan Syndrome, SHOX gene deficiency, or Chronic renal insufficiency; AND
  - i. The member has short stature as confirmed by one of the following:
    - a. <u>Current height</u>: more than two standard deviations (SD) (less than 3rd percentile) below the mean for age and gender; **OR**
    - b. <u>Growth velocity</u>: more than two SD below the mean for age and gender over one year; **OR**
    - c. Growth velocity: more than 1.5 SD sustained over two years; OR
    - d. <u>Delayed skeletal maturation (delayed bone age)</u>: bone age compared to chronological age is equal to, or greater than, two SD below the mean for age and gender; **AND**
  - Treatment with Genotropin AND Omnitrope has been ineffective, contraindicated, or not tolerated if the request is for Turner syndrome or Prader-Willi Syndrome; OR
    - Request is for Humatrope or Zomacton for SHOX gene deficiency;
       OR
    - b. Request is for Nutropin AQ for chronic renal insufficiency; **OR**
    - c. Request is for Norditropin in Noonan Syndrome; OR
    - d. Request is for Norditropin in Prader-Willi Syndrome; OR

#### 2. Growth Hormone Deficiency; AND

- i. Request is for Skytrofa; AND
  - a. A trial with Genotropin **OR** Omnitrope of at least 12 months resulted in failure to achieve treatment goals for member growth due to lack of adherence; **OR**
  - Member experienced intolerance, hypersensitivity, or has a contraindication to Genotropin and Omnitrope that is not expected to occur with Skytrofa; OR
- ii. Request is for somapacitan (Sogroya) or somatrogon-ghla (Ngenla); AND
  - a. Treatment with Genotropin **OR** Omnitrope, followed by treatment with Skytrofa, has been ineffective, contraindicated, or not tolerated: **OR**
- iii. Request is for Humatrope, Norditropin, Nutropin AQ, Saizen, or Zomacton; AND
  - a. Treatment with Genotropin **AND** Omnitrope has been ineffective, contraindicated, or not tolerated
- 3. Growth failure in children born small for gestational age (SGA); AND
  - Member failed to manifest catch-up growth by two years of age; AND
  - ii. Birth weight and/or length is less than two SD below the mean for gestational age; **AND**
  - iii. Height remains less than two SD below the mean age and gender at two years of age; **AND**
  - iv. Request is for Humatrope, Norditropin, or Zomacton; AND
    - a. Treatment with Genotropin **AND** Omnitrope has been ineffective, contraindicated, or not tolerated.



#### **Growth Hormone Therapy in Adults**

#### **Initial Evaluation**

#### **Genotropin and Omnitrope:**

- There is no prior authorization required on these preferred agents, unless requesting over the allowed quantity limits noted above.
- Somatropin (Humatrope, Norditropin, Nutropin AQ, Saizen, or Zomacton) or somapacitan-beco (Sogroya) may be considered medically necessary in <u>adults</u> when the following criteria below are met:
  - A. Medication is prescribed by, or in consultation with, an endocrinologist or gastroenterologist; **AND**
  - B. A diagnosis of one of the following:
    - 1. Short bowel syndrome; AND
      - Member is currently on specialized nutritional support that has been protein, calorie, and fluid intake-optimized for at least two weeks; AND
      - ii. The request is for Zorbtive; OR
    - 2. HIV/AIDS associated wasting or cachexia; AND
      - Treatment with an appetite stimulant (dronabinol or megestrol) has been ineffective, contraindicated, or not tolerated; AND
      - ii. The request is for Serostim; OR
    - 3. Adult Growth Hormone Deficiency (GHD); AND
      - i. Diagnosis of GHD that is one of the following:
        - a. Adult onset from ONE of the following:
          - i. genetic defects affecting the hypothalamic-pituitary axes;
          - ii. hypothalamic-pituitary structural brain defects;
          - iii. hypothalamic-pituitary disease with history of suprasellar mass with previous surgery and cranial radiation and evidence of multiple pituitary hormone deficiencies (≥3 pituitary hormone deficiencies [PHD]) and low-serum IGF-1 levels); OR
        - b. Adult onset from ONE of the following:
          - i. hypopituitarism due to pituitary disease;
          - ii. traumatic brain injury;
          - iii. hypothalamic-pituitary disease with history of suprasellar mass with previous surgery and cranial radiation and evidence of multiple pituitary hormone deficiencies (≤2 pituitary hormone deficiencies [PHD]) and low-serum IGF-1 levels; AND
            - A subnormal response to any <u>ONE</u> of the following provocative growth hormone (GH) stimulation tests:
              - a. Clonidine
              - b. Glucagon
              - c. Insulin induced hypoglycemia



Washington State Rx Services is administered by

- d. Propranolol; OR
- c. Childhood-onset growth hormone deficiency; AND
  - i. Serum insulin-like growth factor-1 (IGF-1) concentration lower than the age- and gender appropriate reference range; OR
- d. Idiopathic GH deficiency diagnosis; AND
  - i. Diagnosis been confirmed by BOTH of the following:
    - A subnormal response to any <u>TWO</u> of the following provocative growth hormone (GH) stimulation tests:
      - a. Clonidine
      - b. Glucagon
      - c. Insulin induced hypoglycemia
      - d. Propranolol; AND
    - Serum insulin-like growth factor-1 (IGF-1) concentration lower than the age- and gender appropriate reference range
- ii. Treatment with Genotropin **AND** Omnitrope has been ineffective, contraindicated, or not tolerated.
- II. Growth hormone is considered <u>not medically necessary</u> when used for all other conditions, including but not limited to:
  - A. Idiopathic (i.e. of unknown origin) short stature, also called non-growth hormone deficient short stature in children
  - B. Increased athletic performance in adults
- III. Growth hormone is considered <u>investigational</u> when used for all other conditions, including but <u>not limited to</u>:
  - A. Growth hormone insensitivity (Laron Syndrome)
  - B. Constitutional growth delay
  - C. Children with growth failure caused by glucocorticoids
  - D. Children who are not growth hormone deficient but have short stature associated with chronic disease
  - E. Children with chromosomal and genetic disorders (except Turner's and Prader Willi Syndromes) or familial short stature
  - F. Russell Silver syndrome
  - G. Altered body habitus or lipodystrophy associated with antiviral therapy
  - H. Precocious puberty
  - I. Obesity
  - J. Cystic fibrosis
  - K. Idiopathic dilated cardiomyopathy
  - L. Juvenile idiopathic arthritis

#### **Renewal Evaluation**



- Member has <u>not</u> been established on therapy by the use of free samples, manufacturer coupons, or otherwise; **AND**
- II. Member has received a previous prior authorization approval for this agent through this health plan; **AND**
- III. A diagnosis of one of the following:
  - A. Children with Growth Hormone Deficiency
    - Member's epiphyses are <u>not</u> closed (as confirmed by radiograph of the wrist and hand); AND
    - b. Member has not reached final height; AND
    - c. Member has shown a response to growth hormone therapy (i.e., increase in height, increase in height velocity); **AND**
  - B. Children with short stature associated with Turner Syndrome, Prader-Willi Syndrome, Noonan Syndrome, SHOX Gene Deficiency, Chronic Renal Insufficiency, or Growth failure in children born small for gestational age (SGA); AND
    - a. Member's epiphyses are <u>not</u> closed (as confirmed by radiograph of the wrist and hand); AND
    - b. Member has not reached final height; AND
    - c. Member has shown a response to growth hormone therapy (i.e. increase in height, increase in height velocity); **AND**
  - C. HIV/AIDS associated wasting or cachexia; AND
    - a. Member has shown clinical benefits by an increase in muscle mass and weight from growth hormone replacement; **AND**
    - b. Member has <u>not</u> received more than six months of therapy; **OR**
  - D. Adult Growth Hormone Deficiency; AND
    - a. Member has shown clinical benefits from growth hormone replacement as assessed by one of the following:
      - i. Normalization of insulin-like growth factor I (IGF-I)
      - ii. Improvement in body composition (i.e. bone density increase, lipolysis changes)
      - iii. Clinical assessment of patient focusing on improvement in quality of life issues

#### **Supporting Evidence**

I. All recombinant human growth hormone (GH) products that are administered via daily injections are somatropin, and other than device and FDA approved indications, there is little to no differentiation between these products. Skytrofa (lonapegsomatropin) and Ngenla (somatrogon-ghla) are long-acting, pegylated prodrug of a human growth hormone (somatropin) indicated in pediatric patients, offering once weekly dosing. Sogroya (somapacitan), provides the option of weekly administration in both adults and pediatrics; however, the adult efficacy results were based on a single trial in which numerical values compared to open-label Norditropin showed lower results in adults. Sogroya (somapacitan) was evaluated statistically only against placebo in a space with several established treatment options and patients in the trial were treatment naïve; thus, place in therapy and clinical efficacy compared to other available agents is unknown in adults.

- II. Sogroya (somapacitan) was evaluated for children and adolescents in a Phase 3, randomized, multinational, open-label, active-controlled parallel group (somatropin [Norditropin®]) 52-week trial (REAL4) in 200 children and adolescents with treatment naïve growth hormone deficiency. The groups were randomized 2:1 in respect to weekly somapacitan (n=132) and daily somatropin (n=68).
- III. Its primary outcome, longitudinal treatment difference in growth in children assessed by annualized height velocity (HV cm/y), found weekly somapacitan (Sogroya) to be non-inferior to the active-controlled daily GH (somatropin [Norditropin®]). Secondary endpoints include change from baseline to week 52 in HV SD score (HD SDS), height SDS (HSDS), and bone age (BA) versus calculated age (CA) ratio.
- IV. A two-year extension was completed where patients who received daily somatropin (Norditropin) were switched to receive weekly somapacitan (Sogroya) 0.16mg/kg/wk, while current weekly somapacitan patients were continued on therapy. Both groups (somapacitan group and the switch group) continued to show comparable efficacy in height velocity at week 104 versus the new "baseline" at week 52 in. Long-term safety was comparable to the original 52-week trial and there were no new safety signals in the extension. Overall quality of evidence in pediatrics is moderate as it is non-inferior to daily GH and the clinical outcomes measures are consistent with comparable treatment options.
- V. The agents listed above with weight based dosing quantity limits also have an alternative dosing regimen available (0.2mg/day, increasing by 0.1 to 0.2mg/daily every 1 to 2 months according to response); however, this dosing would still be approvable as it would fall below the maximum weight based dose.
- VI. The 2019 American Association of Clinical Endocrinologists (AACE) and American College of Endocrinology (ACE) updated guidance to adult GHD discussed diagnostic parameters. They recommend that certain adult populations do not require GH stimulation testing to confirm diagnosis. That population includes patients with genetic defects that affect the hypothalamic-pituitary axes, hypothalamic-pituitary structural brain defects, and hypothalamic-pituitary disease with history of suprasellar mass with previous surgery and cranial radiation and evidence of multiple pituitary hormone deficiencies (≥3 pituitary hormone deficiencies [PHD]) and low-serum IGF-1 levels as these populations predict adult GHD with high specificity. The guidelines are silent on the number of confirmatory GH stimulation tests that should be completed on initial diagnosis.
- VII. The diagnosis of GH deficiency is confirmed by measurement of GH secretion, commonly following stimulation by a provocative agent. The 2018 guideline update provides new guidance on growth hormone response thresholds based on the stimulation test.
  - Insulin tolerance test (ITT) less than 5 μg/L
  - Glucagon-stimulation test
    - i. Normal weight (BMI <  $25 \text{ mg/m}^2$ )  $3 \mu \text{g/L}$
    - ii. Overweight with high pretest probability (BMI 25 to 30 kg/m<sup>2</sup>) 3  $\mu$ g/L
    - iii. Overweight with low pretest probability (BMI 25 to 30 kg/m<sup>2</sup>) 1  $\mu$ g/L
    - iv. Obese (BMI >30 kg/m<sup>2</sup>)  $1 \mu g/L$
  - Macimorelin-stimulation test 2.8 μg/L
  - Arginine and levodopa testing is no longer recommended due to the low sensitivity/specificity in adults and lack of evidence and validation.



- VIII. Due to a lack of evidence that one GH product is more beneficial than other, AACE does not recommend a particular product. AACE provides no guidance regarding length of GH therapy, but states that treatment should continue so long as benefits are seen. Discontinuation of GH treatment should be considered when no apparent benefits are achieved after at least two years of treatment.
- IX. Somatropin and somapacitan should not be used for growth promotion in pediatric patients with closed epiphyses.
- X. Zorbtive is indicated for the treatment of SBS in patients receiving specialized nutritional support. Administration for more than 4 weeks has not been adequately studied.
- XI. Payment consideration for growth hormone used to treat HIV/AIDS wasting syndrome or cachexia is reserved for members that have had an inadequate response to appetite stimulants. Per package insert, there is no safety or efficacy data available from controlled studies in which patients were treated with Serostim continuously for more than 48 weeks. There is also no safety or efficacy data available from trials in which patients with HIV wasting or cachexia were treated intermittently with Serostim. A search in the medical literature as of September 2020 revealed two prospective controlled trials which are the pivotal trials in the Serostim package insert. The search did not identify any clinical studies or reports evaluating the use of human GH longer than 48 weeks in this treatment setting.
- XII. Guidelines for Use of Growth Hormone in Clinical Practice: Patients with childhood-onset GH deficiency previously treated with GH replacement in childhood should be retested after final height is achieved and GH therapy discontinued for at least 1 month to ascertain their GH status before considering restarting GH therapy. Exceptions include those with known mutations, those with embryopathic/congenital defects, those with irreversible hypothalamic-pituitary structural lesions, and those with evidence of panhypopituitarism (at least 3 pituitary hormone deficiencies) and serum IGF-I levels below the age- and sex-appropriate reference range off GH therapy.
  - For childhood GH treatment of conditions other than GHD, such as Turner's syndrome and idiopathic short stature, there is no proven benefit to continuing GH treatment in adulthood; hence, there is no indication to retest these patients when final height is achieved.
- XIII. The Endocrine Society's clinical guidelines now recommend GH for use in idiopathic adult GH deficiency although this diagnosis is rare. Significant false-positive error rates occur in response to a single GH stimulation test; therefore, use of two tests is recommended before making a diagnosis. The 2019 guidelines do also recommend two tests, but only if the suspicion of idiopathic adult GHD is low. The presence of a low IGF-I also increases the likelihood that this diagnosis is correct.

FDA Approved Indications for Growth Hormone Products											
	Gł	HD	TS	ISS	SGA	PWS	CKD	NS	SHOX	HIV	SBS
Brand	Ch	Ad	13	133	JUA	FW3	CKD	NS	31107	1117	363
Genotropin	Х	Х	х	Х	х	х					
Humatrope	Х	Х	х	х	х				х		
Norditropin	Х	Х	х		х	х		х			
Nutropin AQ	Х	Х	х	х			х				
Omnitrope	Х	Х	х	Х	х	Х					

Saizen	Х	Х							
Zomacton	Х	Х	х	х	х		х		
Skytrofa	Х								
Sogroya	Х	Х							
Ngenla	Х								
Serostim								Х	
Zorbtive									Х

GHD = Growth Hormone Deficiency (Ch = Children, Ad = Adult)

TS = Turner Syndrome

ISS = Idiopathic Short Stature

SGA = Growth failure in children born Small for Gestational Age

PWS = Prader-Willi Syndrome in children

CKD = Growth failure due to chronic kidney disease

NS = Noonan Syndrome

SHOX = Short stature homeobox-containing gene deficiency

HIV = HIV-associated Wasting or Cachexia

SBS = Short Bowel Syndrome

# **Investigational or Not Medically Necessary Uses**

- I. Idiopathic short stature
  - A. Growth hormone therapy for certain conditions may not be approved when use is not expected to correct a significant functional deficit or when reduced growth is not due to an underlying medical condition. Idiopathic short stature is a term used to define height of children who are short, for unknown or hereditary reasons, compared to others in their age- and gender appropriate reference range. Idiopathic short stature is not associated with a definable physical functional impairment, is not due to growth hormone deficiency, and is not the result of accidental injury, disease, trauma, or treatment of a disease, and is not a congenital defect. Additionally, the efficacy of growth hormone therapy for idiopathic short stature is highly variable and those that respond may only have modest additional growth. Growth hormone therapy may be prescribed to circumvent psychosocial burden associated with idiopathic short stature; however, treatment has not been proven effective in producing those intended effects on health outcomes, such as morbidity and quality of life. The potential for modest improvement in growth and unknown impact to psychosocial burden should be balanced with safety concerns associated with treatment including increased risk of cancer, cerebrovascular disease, and metabolic side effects. Given highly variable response rate, modest potential height gain, lack of underlying medical condition, unproven impact on psychosocial burden, and risk for adverse effects, treatment with growth hormone therapy is not medically necessary.
- II. Increased athletic performance in adults
  - A. The AACE recommends that GH should only be prescribed to patients with clinical features suggestive of adult GHD. Administration of GH to patients for improvement of athletic performance or for any reason other than its approved medical uses is not recommended.
- III. There is insufficient or inconclusive medical and scientific evidence to support the safety and efficacy of growth hormone therapy in the listed conditions:
  - A. Growth hormone insensitivity (Laron Syndrome)
  - B. Constitutional growth delay



- C. Children with growth failure caused by glucocorticoids
- D. Children who are not growth hormone deficient but have short stature associated with chronic disease
- E. Children with chromosomal and genetic disorders (except Turner's and Prader Willi Syndromes) or familial short stature
- F. Russell Silver syndrome
- G. Altered body habitus or lipodystrophy associated with antiviral therapy
- H. Precocious puberty
- I. Obesity
- J. Cystic fibrosis
- K. Idiopathic dilated cardiomyopathy
- L. Juvenile idiopathic arthritis

#### References

- 1. Somatropin. Drug Facts & Comparisons [online; updated periodically]. Available from Wolters Kluwer Health, Inc.
- Somatropin. IBM Micromedex® DRUGDEX® (electronic version). IBM Watson Health, Greenwood Village, Colorado, USA. Available at: https://www.micromedexsolutions.com/
- 3. Omnitrope [Prescribing information]. Princeton, NJ: Sandoz Inc. February 2017.
- 4. Norditropin [Prescribing Information]. Bagsvaerd, Denmar: Novo Nordisk; Feb 2018.
- 5. Saizen [Prescribing Information]. Rockland, MA: EMD Serono Inc.; Dec 2016.
- 6. Serostim [Prescribing Information]. Rockland, MA: EMD Serono Inc.;Dec 2016.
- 7. Zorbtive[Prescribing Information]. Rockland, MA: EMD Serono Inc.; May 2017.
- 8. Humatrope [Prescribing Information]. Indianapolis, IN: Lilly USA, LLC; Dec 2016.
- 9. Genotropin [Prescribing Information]. Belgium N.V., Puurs, Belgium: Pfizer Manufacturing; Dec 2016.
- 10. Zomacton [Prescribing Information]. Parsippany, NJ: Ferring Pharmaceuticals; Jan 2018.
- 11. American association of clinical endocrinologists Medical guidelines for clinical practice for Growth hormone use in growth hormone-deficient Adults and transition patients 2009 update. Available at: <a href="https://www.aace.com/files/growth-hormone-guidelines.pdf">https://www.aace.com/files/growth-hormone-guidelines.pdf</a>.
- 12. American Association of Clinical Endocrinologists and American College of Endocrinology guidelines for management of growth hormone deficiency in adults and patients transitioning from pediatric to adult care 2019 AACE Growth Hormone Task Force. Available at: https://www.endocrinepractice.org/action/showPdf?pii=S1530-891X%2820%2935145-4
- 13. Grimberg A, Divall SA, Polychronakos C, et al. Guidelines for Growth Hormone and Insulin-Like Growth Factor-I Treatment in Children and Adolescents: Growth Hormone Deficiency, Idiopathic Short Stature, and Primary Insulin-Like Growth Factor-I Deficiency. Horm Res Paediatr. 2016;86(6):361-397.
- 14. UpToDate, Inc. Diagnosis of growth hormone deficiency in children. UpToDate [database online]. Waltham, MA. Last updated Jan 06, 2018 Available at: http://www.uptodate.com/home/index.html.
- 15. Molitch ME, Clemmons DR, Malozowski S, Merriam GR, Vance ML. Evaluation and treatment of adult growth hormone deficiency: an Endocrine Society clinical practice guideline. J Clin Endocrinol Metab. 2011;96(6):1587-609.
- 16. Consensus guidelines for the diagnosis and treatment of growth hormone (GH) deficiency in childhood and adolescence: summary statement of the GH Research Society. GH Research Society. J Clin Endocrinol Metab. 2000;85(11):3990-3.
- 17. Miller BS, Blair JC, Rasmussen MH, et al. Weekly Somapacitan is Effective and Well Tolerated in Children With GH Deficiency: The Randomized Phase 3 REAL4 Trial. J Clin Endocrinol Metab. 2022; 107(12):3378-3388.
- 18. Miller BS, Blair JC, Rasmussen MH, et al. Effective GH Replacement With Somapacitan in Children with GHD: REAL4 2-year Results and After Switch From Daily GH. J Clin Endocrinol Metab. 2023; 108(12):3090-3099.
- 19. Sogroya [Prescribing information]. Plainsboro, NJ: Novo Nordisk. October 2021. Updated April 2023.
- 20. Skytrofa [Prescribing information]. Palo Alto, CA: Ascendis Pharma, Inc. August 2021.
- 21. Ngenla [Prescribing information]. Pfizer. New York, NY. June 2023.



oney implementation, opaute.	
Action and Summary of Changes	Date
Updates to improve clarity of intent regarding previous treatment requirements. Replaced Skytrofa step of	
Omnitrope/Genotropin failure description from a growth velocity of at least 2 cm/year to instead failure to achieve treatment goals for growth.	05/2024
Addition of new indication for pediatric growth hormone deficiency for Sogroya and related supportive	
evidence. Updated criteria for adult growth hormone deficiency based on AACE/ACE 2019 guidelines and	03/2024
supportive evidence. Addition of Omnitrope as a preferred agent.	
Addition of somatrogon (Ngenla) to non-preferred position.	11/2023
Requirement of trial of lonapegsomatropin (Skytrofa) and Genotropin in pediatric growth hormone	
deficiency setting. Removal of confirmatory diagnostic criteria in setting of pediatric growth hormone	07/2022
deficiency setting. Update to not medically necessary supporting evidence for idiopathic short stature.	
Addition of new product lonapegsomatropin in non-preferred position	08/2021
Addition of new product Sogroya in non-preferred position	02/2021
Created separate policy documents for consortium and non-consortium commercial groups. For non-	01/2021
consortium group, updated to Genotropin exclusive preferred product.	01/2021
Added further supporting evidence to duration of therapy with Serostim in the setting of HIV/AIDS	11/2020
associated wasting or cachexia. Updated to Omnitrope exclusive preferred product.	11,2020
Updated to policy format. Updated growth hormone stimulation requirements to align with guideline	
recommendations (Molitch 2011 and Grimberg 2016). Added requirement of treatment to be prescribed by	
specialist. Removed route for coverage in the setting of idiopathic short stature as growth hormone	11/2019
therapy for certain conditions may not be approved when growth hormone use is not expected to correct a	
significant functional deficit OR when reduced growth is not due to an underlying medical condition.	
Criteria update: updated criteria to new format, deleted question defining HIV wasting, added routing	03/2018
questions for growth failure in children born small for gestational age added clinical notes to questions.	05/2010
Criteria Created	08/2014



# Hepatitis C



# Policy Type: PA/SP Pharmacy Coverage Policy: UMP036

# **Description**

The listed treatments for Hepatitis C are for orally administered Direct-Acting Antiviral (DAA) therapies.

# **Length of Authorization**

Initial: 8-16 weeks based on liver status\*

• Renewal: none

# **Quantity limits**

Product Name	Dosage Form	Indication	Quantity Limit*	
glecaprevir/pibrentasvir	100 mg/40 mg tablet	HCV Genotype 1, 2, 3, 4, 5, 6 Treatment naïve or	84 tablets/28 days	
(Mavyret)	50mg/20mg oral pellets	experienced	140 packets/28 days	
sofosbuvir (Sovaldi)	200 mg oral tablet	HCV Genotype 2 or 3 Treatment naïve or experienced	28 tablets/28 days	
Solosbuvii (Sovaidi)	400 mg oral tablet	HCV Genotype 1, 2, 3, 4 Treatment naïve or experienced		
ledipasvir/sofosbuvir	45 mg /200 mg tablet	HCV Genotype 1, 4, 5, 6 Treatment naïve or experienced	28 tablets/28 days	
(Harvoni)	90 mg /400 mg tablet	HCV Genotype 1, 2, 3, 4, 5, 6 Treatment naïve or experienced	20 tablets/20 days	
ledipasvir/sofosbuvir	45 mg /200 mg tablet	HCV Genotype 1, 4, 5, 6 Treatment naïve or experienced	29 tablets/29 days	
(authorized generic)	90 mg /400 mg tablet	HCV Genotype 1, 2, 3, 4, 5, 6 Treatment naïve or experienced	28 tablets/28 days	
velpatasvir/sofosbuvir (Epclusa)	50 mg / 200 mg tablet		56 tablets/28 days	
	100 mg/ 400 mg tablet	HCV Genotype 1, 2, 3, 4, 5, 6 Treatment naïve or	28 tablets/28 days	
	150mg/37.5mg oral pellets	experienced	28 packets/28 days	
	200mg/50mg oral pellets		56 packets/28 days	



velpatasvir/sofosbuvir (authorized generic)	100 mg/400 mg tablet	HCV Genotype 1, 2, 3, 4, 5, 6 Treatment naïve or experienced	28 tablets/28 days
daclatasvir (Daklinza)	(Daklinza)  30 mg, 60 mg, 90 mg tablet  HCV Genotype 1, 3		28 tablets/28 days
elbasvir/grazoprevir (Zepatier)	50 mg /100 mg tablet	HCV Genotype 4	28 tablets/28 days
velpatasvir/sofosbuvir/ voxilaprevir (Vosevi)	100 mg/400 mg/ 100 mg tablet	HCV Genotype 1, 2, 3, 4, 5, 6 Treatment experienced	28 tablets/28 days
simeprevir (Olysio)	150 mg capsule	HCV Genotype 1 Treatment naïve or experienced	28 capsules/28 days
ombitasvir/paritaprevir/ ritonavir/dasabuvir (Viekira Pak)	12.5/75/50 mg oral tablet and dasabuvir 250 mg tablet	HCV Genotype 1a, 1b Treatment naïve or experienced	1 box/ 28 days
ombitasvir/paritaprevir/ ritonavir/dasabuvir (Viekira XR)	12.5/75/50 mg oral tablet and dasabuvir 250 mg tablet	HCV Genotype 1a, 1b Treatment naïve or experienced	1 box/28 days
ombitasvir/paritaprevir/ ritonavir (Technivie)	12.5/75/50 mg tablet	HCV Genotype 4	1 box/28 days

<sup>\*</sup>See appendix for specific treatment durations

# **Initial Evaluation**

glecaprevir/pibrentasvir (Mavyret) is the preferred Direct-Acting Antiviral (DAA) therapy

- Patients must have failed, have contraindication to, or intolerance of glecaprevir/pibrentasvir (Mavyret) prior to the consideration of any other Direct-Acting Antiviral (DAA) therapy.
  - There is no prior authorization required for the preferred Direct-Acting Antiviral (DAA) therapy unless requesting above the quantity limit noted above.
- I. **Non preferred Hepatitis C treatments** may be considered medically necessary when the following criteria are met:
  - A. Patient has confirmed diagnosis of Hepatitis C and a quantifiable HCV RNA test >15 IU/mL within the last 12 months; **AND**
  - B. Required documentation for confirmation of treatment duration, as confirmed by a clinical pharmacist, include:
    - 1. HCV Genotype; AND
    - 2. Current HCV RNA viral load less than 12 months old; AND
    - 3. Fibrosis staging test (e.g FibroScan or FibroSure) to determine liver fibrosis results LESS than 2 years old required to ensure the appropriate treatment regimen is

Washington State Rx Services is administered by

- used (e.g. patients with cirrhosis and/or decompensation may require longer treatment and/or ribavirin); **AND**
- 4. If fibrosis level F4 (cirrhosis): Documentation decompensated or previous episodes of decompensated liver disease; **AND**
- 5. Documentation of treatment history including:
  - i. Prior treatment regimen; AND
  - ii. Duration of prior treatment; AND
  - iii. Response to treatment; AND
  - iv. Dates of prior treatment; AND
- 6. Documentation, if available, of the presence or absence of resistant mutations in treatment experienced patients; **AND**
- 7. Documented rationale why treatment with preferred product glecaprevir/pibrentasvir (Mavyret) is not appropriate; **AND**
- 8. If the request is for **Vosevi** the member meets one of the specific settings below:
  - i. Member has previously failed treatment with elbasvir-grazoprevir (Zepatier) or glecaprevir/pibrentasvir (Mavyret); OR
  - ii. Member has HCV genotype 3 and was previously treated with sofosbuvir
- II. Treatment for Hepatitis C is considered <u>not medically necessary</u> when criteria above are not met and/or in members who:
  - A. Are taking medications that are contraindicated with, or that have a severe drug interaction with, the prescribed HCV treatment.
  - B. Are pregnant or planning on becoming pregnant
  - C. Have severe end organ disease and are not eligible for transplantation (e.g. heart, lung, kidney)
  - D. Have a clinically-significant illness or any other major medical disorder that may interfere with patients' ability to complete a course of treatment.
  - E. In the professional judgment of the primary treating clinician, those who would not achieve a long-term clinical benefit from HCV treatment (e.g. patients with multisystem organ failure, receiving palliative care, with significant pulmonary or cardiac disease, or with malignancy outside of the liver not meeting oncologic criteria for cure).
  - F. Have a MELD score <20 and one of the following:
    - Cardiopulmonary disease that cannot be corrected and is a prohibitive risk for surgery
    - 2. Malignancy outside the liver not meeting oncologic criteria for cure
    - 3. Hepatocellular carcinoma with metastatic spread
    - 4. Intrahepatic cholangiocarcinoma
    - 5. Hemangiosarcoma
    - 6. Uncontrolled sepsis





- 1. Olysio [Prescribing Information]. Titusville, NJ: Janssen Pharmaceuticals; November 2013.
- 2. Sovaldi [Prescribing Information]. Foster City, CA: Gilead Sciences; December 2013.
- 3. Harvoni [Prescribing Information]. Foster City, CA: Gilead Sciences; October 2014.
- 4. Viekira Pak [Prescribing Information]. North Chicago, IL: Abbvie Inc.; December 2014.
- 5. Technivie [Prescribing Information]. North Chicago, IL: Abbvie Inv.; July 2015
- 6. Daklinza [Prescribing Information]. Princeton, NJ: Bristol Myers Squibb; July 2015.
- 7. Zepatier [Prescribing Information]. Whitehouse Station, NJ; March 2016.
- 8. Epclusa [Prescribing Information]. Foster City, CA: Gilead Sciences; June 2016
- 9. Mavyret [Prescribing Information]. North Chicago, IL: AbbVie. August 2017.
- 10. Vosevi [Prescribing Information]. Foster City, CA: Gilead Sciences; July 2017.
- 11. Boursier J, de Ledinghen V, Zarski JP, Fouchard-Hubert I Gallois Y, Oberti F, et al: Comparison of Eight Diagnostic Algorithms for Liver Fibrosis in Hepatitis C: New Algorithms Are More Precise and Entirely Noninvasive. Hepatology 2012; 55(1): 58-67.
- 12. Guidance from the American Association for the Study of Liver Diseases (AASLD) and the Infectious Disease Society of America (IDSA) Recommendations for Testing, Managing, and Treating hepatitis C. Available online at <a href="http://www.hcvguidelines.org/full-report-view">http://www.hcvguidelines.org/full-report-view</a>.
- 13. Center for Disease Control Website <a href="http://www.cdc.gov/hepatitis/HCV/HCVfaq.htm#section1">http://www.cdc.gov/hepatitis/HCV/HCVfaq.htm#section1</a>. Accessed 8/1/15.
- 14. Center for Disease Control Website <a href="http://www.cdc.gov/knowmorehepatitis/timeline.htm">http://www.cdc.gov/knowmorehepatitis/timeline.htm</a>. Accessed 8/17/16
- 15. Guidance from the American Association for the Study of Liver Diseases (AASLD) and the Infectious Disease Society of America (IDSA) Recommendations for Testing, Managing, and Treating hepatitis C. Available online at <a href="http://www.hcvguidelines.org/full-report-view">http://www.hcvguidelines.org/full-report-view</a> Accessed July 28, 2016.

#### **Policy Implementation/Update:**

Action and Summary of Changes	Date
Removed PA edit of Mavyret and added box to state removal has been done; removed Mavyret specific criteria; added criteria requiring rationale why preferred product Mavyret is not appropriate	01/2022
Review of age expansion for Mavyret and Epclusa, no policy update needed	07/2021
Updated to include specific scenarios for Vosevi approval	06/2021
Appendix updated to follow Mavyret label update indicating an 8-week treatment duration in treatment naïve, compensated cirrhosis patients. Add newly available lower doses of Solvaldi and Harvoni.	10/2019
Updated to remove provider specialty and F0 requirements	06/10/2019
Updated preferred products to only include Mavyret, sofosbuvir/velpatasvir (authorized generic to Epclusa), and Vosevi.	04/01/2019
Previous reviews	04/2015 11/2014 11/2015 12/2015 04/2016 06/2016 08/2016 09/2016 06/2017 11/2017 02/2018
Policy created	02/2018

#### Appendix:

Please note, Mavyret is the preferred agent for Uniform Medical Plan.

Genotype	Regimen	Please select:
Genotype 1		
Treatment naïve + No cirrhosis	Mavyret x 8 weeks	
Treatment haive + No climosis	Other:	



	Manager v O vya aka	1	
Treatment naïve + Cirrhosis	Mavyret x 8 weeks		
	Other:		
Treatment experienced^+ No cirrhosis	Mavyret x 16 weeks		
Т	Other:		
Treatment experienced^ + Cirrhosis	Mavyret x 16 weeks		
Troduition experienced - Cirricolo	Other:		
Treatment experienced++ No cirrhosis	Mavyret x 12 weeks		
Treatment experienced 1 No cirriosis	Other:		
Treatment experienced# + Cirrhosis	Mavyret x 12 weeks		
Treatment experienced* Climosis	Other:		
Treatment experienced + Ne circhecia	Mavyret x 8 weeks		
Treatment experienced + No cirrhosis	Other:		
The atmosph association and I. Cimple and	Mavyret x 12 weeks		
Treatment experienced'+ Cirrhosis	Other:		
Genotype 2			
	Mavyret x 8 weeks		
Treatment naïve + No cirrhosis	Other:		
<del>-</del>	Mavyret x 8 weeks		
Treatment naïve + Cirrhosis	Other:		
Treatment experienced <sup>^</sup> + No cirrhosis	Vosevi x 12 weeks		
	Other:		
Treatment experienced* + Cirrhosis	Vosevi x 12 weeks		
	Other:		
Treatment experienced <sup>‡</sup> + No cirrhosis	sofosbuvir/velpatasvir		
Treatment expensions and the comments	(authorized generic to Epclusa) x 12 weeks		
	Other:		
Treatment experienced <sup>‡</sup> + Cirrhosis	sofosbuvir/velpatasvir		
	(authorized generic to Epclusa) x 12 weeks		
	Other:		
	Mavyret x 8 weeks		
Treatment experienced' + No cirrhosis	Other:		
	Mavyret x 12 weeks		
Treatment experienced' + Cirrhosis	Other:		
Genotype 3			
<u> </u>	Mavyret x 8 weeks		
Treatment naïve + No cirrhosis	Other:		
	Mavyret x 8 weeks		
	sofosbuvir/velpatasvir		
Treatment naïve + Cirrhosis	(authorized generic to Epclusa) x 12 weeks		
	Other:		
Treatment experienced^+ No cirrhosis	Vosevi x 12 weeks		
	Other:		
Treatment experienced^ + cirrhosis	Vosevi x 12 weeks		
The state of the s	Other:		
Treatment experienced <sup>‡</sup> + No cirrhosis	sofosbuvir/velpatasvir		
	(authorized generic to Epclusa) x 12 weeks		
<u> </u>	\	<del></del>	

	Other:	
Treatment experienced <sup>‡</sup> + cirrhosis	sofosbuvir/velpatasvir	
Treatment experienced Fermiosis	(authorized generic to Epclusa) x 12 weeks	
	Other:	
	_	
Treatment experienced ' + No cirrhosis	Mavyret x 16 weeks	
	Other:	
Treatment experienced! + Cirrhosis	Mavyret x 16 weeks	
·	Other:	
Genotype 4		
Treatment naïve + No cirrhosis	Mavyret x 8 weeks	
	Other:	
Treatment naïve + Cirrhosis	Mavyret x 8 weeks	
	Other:	
Treatment experienced^+ No cirrhosis	Vosevi x 12 weeks	
	Other:	
Treatment experienced <sup>^</sup> + cirrhosis	Vosevi x 12 weeks	
,	Other:	
Treatment experienced <sup>‡</sup> + No cirrhosis	sofosbuvir/velpatasvir	
Trodument expendition in the similarity	(authorized generic to Epclusa) x 12 weeks	
	Other:	
Treatment experienced <sup>‡</sup> + Cirrhosis	sofosbuvir/velpatasvir	
Treatment experienced + Cirriosis	(authorized generic to Epclusa) x 12 weeks	
	Other:	
Tractment experienced!   Ne cirrhecia		
Treatment experienced' + No cirrhosis	Mavyret x 8 weeks	
Transfer and averaging and L. Cinch and	Other:	
Treatment experienced' + Cirrhosis	Mavyret x 12 weeks	
	Other:	
Genotype 5		
Treatment naïve + No cirrhosis	Mavyret x 8 weeks	
	Other:	
Treatment naïve + Cirrhosis	Mavyret x 8 weeks	
	Other:	
Treatment experienced^+ No cirrhosis	Vosevi x 12 weeks	
	Other:	
Treatment experienced <sup>^</sup> + cirrhosis	Vosevi x 12 weeks	
·	Other:	
Treatment experienced <sup>‡</sup> + No cirrhosis	sofosbuvir/velpatasvir	
,	(authorized generic to Epclusa) x 12 weeks	
	Other:	
Treatment experienced <sup>‡</sup> + Cirrhosis	sofosbuvir/velpatasvir	
	(authorized generic to Epclusa) x 12 weeks	
	Other:	
Treatment experienced! + No cirrhosis	Mavyret x 8 weeks	
Treatment expendiced + No climosis	Other:	
Troatment experienced + Cirrhesia		
Treatment experienced '+ Cirrhosis	Mavyret x 12 weeks	
	Other:	^

Genotype 6		
Treatment naïve + No cirrhosis	Mavyret x 8 weeks	
	Other:	
Treatment naïve + Cirrhosis	Mavyret x 8 weeks	
	Other:	
Treatment experienced^+ No cirrhosis	Vosevi x 12 weeks	
	Other:	
Treatment experienced <sup>^</sup> + cirrhosis	Vosevi x 12 weeks	
	Other:	
Treatment experienced <sup>‡</sup> + No cirrhosis	sofosbuvir/velpatasvir	
	(authorized generic to Epclusa) x 12 weeks	
	Other:	
Treatment experienced <sup>‡</sup> + Cirrhosis	sofosbuvir/velpatasvir	
	(authorized generic to Epclusa) x 12 weeks	
	Other:	
Treatment experienced + No cirrhosis	Mavyret x 8 weeks	
	Other:	
Treatment experienced ' + Cirrhosis	Mavyret x 12 weeks	
	Other:	

<sup>^</sup>Treatment experienced after only NS5A (ledipasvir, velpatasvir, daclatasvir, elbasvir, ombitasvir) containing regimen

<sup>&</sup>lt;sup>‡</sup>Treatment experienced after only NS3/4A PI (simeprevir, boceprevir, telaprevir) containing regimen

<sup>\*</sup>Treatment experienced after peginterferon/ribavirin containing regimen with or without sofosbuvir
\*\*Payment consideration for Daklinza with Sovaldi is reserved for no more than a 12 week course of treatment



# Hereditary Angioedema



Policy Type: PA/SP Pharmacy Coverage Policy: UMP075

# **Description**

C1 esterase inhibitors (Cinryze, Haegarda, Berinert, Ruconest) are injectable medications that regulate the activation of various systems that are thought to modulate the increased vascular permeability during HAE attacks by preventing the generation of bradykinin.

Lanadelumab (Takhzyro), icatibant (Firazyr), icatibant (Sajazir), and berotralstat (Orladeyo) are kallikrein inhibitors. Garadacimab (Andembry) is a recombinant monoclonal antibody targeting activated FXII. Lanadelumab (Takhzyro), icatibant (Firazyr), icatibant (Sajazir), and garadacimab (Andembry) are injectable medications, and berotralstat (Orladeyo) is orally administered.

# **Length of Authorization**

Initial: Six monthsRenewal: 12 months

#### **Quantity limits**

Product Name	Indication	Dosage Form	Quantity Limit
C1 esterase inhibitor (Cinryze)		500 U single use vial for IV administration	20 vials/30 days
C1 esterase inhibitor (Haegarda)		2000 U single use vial for SQ administration 3000 U single use vial for SQ administration	Weight based 60 IU/kg twice weekly, refer to chart below for quantity
		300 mg/2 mL single dose vial for SQ administration	4 mL/28 days
lanadelumab	HAE	300 mg/2 mL prefilled syringe for SQ administration	2 syringes/28 day
(Takhzyro)	prophylaxis	150 mg/mL prefilled syringe for	Ages 2 – 5: 1 syringe/28 day
		SQ administration*	<u>Ages 6 – 12:</u> 2 syringes/28 day
berotralstat (Orladeyo)		110 mg capsules 150 mg capsules	28 capsules/28 days
garadacimab (Andembry)		200 mg/1.2 mL prefilled syringe	First month: 2.4mL (200 mg)/ 28 days  Maintenance: 1.2mL (200 mg) syringe/ 28 days
C1 esterase		500 U single use vial for IV	Weight based 20 IU/kg, refer
inhibitor (Berinert)		administration	to chart below
C1 esterase inhibitor (Ruconest)		2100 U single use vial for IV administration	16 vials/30 days
icatibant (Firazyr)		30 mg/3 mL SQ prefilled syringe	9 syringes (27 mL)/30 days

d by MOOQ

icatibant (generic Firazyr)	Treatment of acute	30 mg/3 mL SQ prefilled syringe	9 syringes (27 mL)/30 days
icatibant (Sajazir)	HAE attacks	30 mg/3 mL SQ prefilled syringe	9 syringes (27 mL)/30 days

# Initial Evaluation (All information must be supported by documentation and chart notes)

- I. Medications used for hereditary angioedema (HAE) may be considered medically necessary when the following criteria below are met and supported by recent chart notes (within the past 12 months):
  - A. Prescribed by, or in consultation with, one of the following specialists: allergist, immunologist, dermatologist, hematologist, pulmonologist, medical geneticist; **AND**
  - B. A diagnosis of hereditary angioedema (HAE) indicated by one of the following:
    - 1. **Type 1 hereditary angioedema (HAE)**: confirmed by documentation of the following laboratory values:
      - i. C1 inhibitor (C1-INH) antigenic level below the lower limit of normal; AND
      - ii. C4 level below the lower limit of normal; AND
      - iii. C1-INH functional level below the lower limit of normal; AND
      - iv. Patient has a family history of hereditary angioedema (HAE) or a normal C1q level; **OR**
    - 2. **Type 2 hereditary angioedema (HAE)**: confirmed by documentation of the following laboratory values:
      - i. Normal to elevated C1-INH antigenic level; AND
      - ii. C4 level below the lower limit of normal: AND
      - iii. C1-INH functional level below the lower limit of normal; AND
  - C. The member has been evaluated for potentially treatable triggers of hereditary angioedema (HAE) attacks and is being managed to avoid triggers; **AND** 
    - 1. For prophylactic treatment of hereditary angioedema (HAE):
      - C1 esterase inhibitor (Cinryze and Haegarda), lanadelumab (Takhzyro), berotralstat (Orladeyo) or garadacimab (Andembry) is requested; AND
        - a. The member is <u>not</u> prescribed more than one agent FDA-approved for hereditary angioedema (HAE) <u>prophylaxis</u> (e.g., C1 esterase inhibitor (Cinryze and Haegarda), lanadelumab (Takhzyro), berotralstat (Orladeyo), garadacimab (Andembry)); **AND**
        - b. The member has a history of at least **one** of the following criteria for hereditary angioedema (HAE) prophylaxis:
          - i. History of ≥ 2 severe hereditary angioedema (HAE) attacks per month (e.g., airway swelling, debilitating cutaneous or gastrointestinal complications) that required "on-demand" therapy (e.g., icatibant [Firazyr], icatibant [Sajazir], Berinert, Ruconest, Kalbitor)
          - ii. The member is disabled ≥ 5 days per month by hereditary angioedema (HAE)
          - iii. The member has a history of hereditary angioedema (HAE) laryngeal attacks; AND



- c. The member is  $\geq$  2 years to < 6 years of age; **AND** 
  - The request is for lanadelumab (Takhzyro) 150 mg/mL prefilled syringe; OR
- d. The member is  $\geq$  6 years of age; **AND** 
  - i. The request is for C1 esterase inhibitor (Cinryze); OR
  - ii. The request is for lanadelumab (Takhzyro); OR
  - iii. The request is for C1 esterase inhibitor (Haegarda); AND
    - Member's current weight within the last six months has been documented to dose appropriately; OR
- e. The member is ≥ 12 years of age; **AND** 
  - i. The request is for lanadelumab (Takhzyro), berotralstat (Orladeyo), C1 esterase inhibitor (Cinryze), or garadacimab (Andembry); OR
  - ii. The request is for C1 esterase inhibitor (Haegarda); AND
    - Member's current weight within the last six months has been documented to dose appropriately; OR
- 2. For acute treatment of hereditary angioedema (HAE) attacks;
  - Icatibant (Firazyr), icatibant (Sajazir), OR C1 esterase inhibitor (Berinert, Ruconest) is requested; AND
  - ii. The member is <u>NOT</u> prescribed more than one agent FDA-approved for hereditary angioedema (HAE) <u>acute treatment</u> (e.g., icatibant [Firazyr], icatibant [Sajazir], C1 esterase inhibitor (Berinert, Ruconest), ecallantide (Kalbitor); **AND**
  - iii. The member has a history of attacks that induce significant burden of disease or impact to activities of daily living due to hereditary angioedema (HAE) (e.g., impairment in work performance/productivity, facial swelling, painful distortion of the affected area, laryngeal attacks or airway swelling, severe gastrointestinal complications); AND
  - iv. For C1 esterase inhibitor (Berinert): the member is  $\geq$  6 years of age; AND
    - a. Documentation of current weight within the last six months, to dose appropriately; **OR**
  - v. For C1 esterase inhibitor (Ruconest): the member is ≥ 13 years of age;
    AND
    - a. Treatment with C1 esterase inhibitor (Berinert) AND generic icatibant/icatibant (Sajazir), have been ineffective, contraindicated, or not tolerated; OR
  - vi. For generic icatibant (Firazyr): the member is ≥ 18 years of age; OR
  - vii. For icatibant (Sajazir): the member is ≥ 18 years of age; AND
    - Generic icatibant has been ineffective, not tolerated, or contraindicated; OR
  - viii. For icatibant (Firazyr): the member is ≥ 18 years of age; AND



- Generic icatibant has been ineffective, not tolerated, or contraindicated; AND
- b. Icatibant (Sajazir) has been ineffective, not tolerated, or is contraindicated.
- II. Medications used for hereditary angioedema (HAE) are considered <u>investigational</u> when used for all other conditions or scenarios, including but not limited to:
  - A. Combination use of acute therapies (e.g., icatibant [Firazyr], C1 esterase inhibitor [Ruconest, Berinert], ecallantide [Kalbitor], icatibant [Sajazir])
  - B. Combination use of prophylactic therapies (i.e., C1 esterase inhibitor (Cinryze and Haegarda), lanadelumab (Takhzyro), berotralstat (Orladeyo), garadacimab (Andembry))
  - C. Angioedema due to other causes (e.g., hereditary angioedema (HAE) with normal C1 inhibitor levels, medication induced, sepsis, cardiovascular comorbidities or conditions, allergic reaction, etc.)

# Renewal Evaluation (All information must be supported by documentation and chart notes)

- I. Member has received a previous prior authorization approval for this agent through this health plan or has been established on therapy from a previous health plan; **AND**
- II. Member is not continuing therapy based off being established on therapy through samples, manufacturer coupons, or otherwise. If they have, initial policy criteria must be met for the member to qualify for renewal evaluation through this health plan; **AND**
- III. The member continues to be evaluated for potentially treatable triggers of hereditary angioedema (HAE) attacks and is being managed to avoid triggers; **AND**
- IV. The member has been seen and evaluated for medication efficacy and safety in the past 12 months; **AND**
- V. The quantity of medication prescribed does not exceed that needed to treat or prevent current average number of attacks or expected number of attacks; **AND**
- VI. Documentation the member has experienced functional improvement AND improvement in the number, severity, or duration of attacks; **AND**
- VII. For prophylactic treatment of hereditary angioedema (HAE):
  - A. The member has <u>not</u> been prescribed more than one medication FDA-approved for hereditary angioedema (HAE) prophylaxis (i.e., C1 esterase inhibitor (Cinryze and Haegarda), lanadelumab (Takhzyro), berotralstat (Orladeyo), garadacimab (Andembry)); AND
  - B. For C1 esterase inhibitor (Haegarda): documentation of current weight (within the last three months, to calculate appropriate dose); OR
  - C. **For lanadelumab (Takhzyro)**: one of the following is met:
    - i. The member has been free of acute attacks for ≥ 6 months; AND
      - a. The dosing frequency for Takhzyro will be reduced to every 4 weeks (e.g., 150 mg/mL every 4 weeks, 300 mg/2 mL every 4 weeks) [Note: Dose reductions may not apply to members >2 years to <6 years of age]; OR</li>
      - b. Documentation of medical necessity is provided for maintaining the dose at 'every  $\underline{two}$  weeks' dosing interval; **OR**

Washington State Rx Services is administered by

D. The request is for **berotralstat (Orladeyo), C1 esterase inhibitor (Cinryze),** or **garadacimab (Andembry); OR** 

#### VIII. For acute treatment of hereditary angioedema (HAE) attacks:

- A. The member has <u>not</u> been prescribed more than one medication FDA approved for HAE treatment (e.g., icatibant [Firazyr], icatibant [Sajazir], C1 esterase inhibitor (Berinert, Ruconest), ecallantide (Kalbitor)); **AND**
- B. **For icatibant (Firazyr):** the member has tried and failed, not tolerated, or has contraindication to generic icatibant AND icatibant (Sajazir); **OR**
- C. **For icatibant (Sajazir):** the member has tried and failed, not tolerated, or has contraindication to generic icatibant
- D. **For C1 esterase inhibitor (Berinert)**: documentation of current weight within the last three months, to calculate appropriate dose

# **Supporting Evidence**

- I. Hereditary angioedema (HAE) is a rare disease characterized by recurrent and sometimes severe episodes of angioedema without urticarial or pruritus. Skin and mucosal tissues in the upper respiratory and gastrointestinal tracks are often affected and may have airway involvement leading to asphyxiation if not treated appropriately. It should be noted that it is not uncommon for patients to have mild and/or self-limiting attacks that do not require treatment. Non-pharmacologic and pharmacologic management of HAE is very complex and requires confirmatory tests and monitoring by, or in close consultation with, a specialist.
- II. Hereditary angioedema (HAE) is divided into two broad categories: HAE due to C1INH deficiency (HAE-C1INH) and HAE with normal C1INH (HAE-nl-C1INH). Hereditary angioedema (HAE)-C1INH is further subdivided into type 1 and type 2, which appear to be clinically similar. Hereditary angioedema (HAE)-nl-C1INH HAE was previously called type 3 HAE, however the "type 3" term has become obsolete. Hereditary angioedema (HAE)-nl-C1INH HAE is further subdivided based on the underlying mutation or unknown in cases where the mutation has not been found. Clinical trials have only evaluated HAE therapies in patients with HAE-C1INH (types 1-2). There is insufficient data available due to the lack of high or moderate quality data to determine the efficacy of C1 esterase inhibitor, human (Cinryze), C1 esterase inhibitor, human (Haegarda), berotralstat (Orladeyo), lanadelumab-flyo (Takhzyro), and garadacimab in prevention of HAE attacks in patients with HAE-nl-C1INH at this time.
- III. Normal C1-INH levels are generally 18-37 mg/dL, normal C4 levels are generally 10-40 mg/dL, normal functional level C1-INH is >67%, normal C1q levels are generally 5-8.6 mg/dL.
- IV. Evaluation, documentation, and patient understanding of triggers is essential in the management of HAE and can reduce the number of disabling attacks and medication requirements. The most common triggers include stress, NSAIDS, ACE inhibitors, antibiotics, trauma, illness, dental work, hormonal fluctuations, and food sensitivities, although there are many other patient specific triggers. Furthermore, allergic/anaphylactic reactions and adverse effects related to foods and medications should be ruled out in light of an HAE diagnosis.
- V. Hereditary angioedema treatment modalities include acute management and prophylactic methods. Acute therapies, also known as "on-demand" therapy, is essential in serious, debilitating, and laryngeal attacks, options include C1 esterase inhibitors (Berinert, Ruconest), bradykinin antagonist (icatibant [Firazyr], icatibant [Sajazir] available generic), and kallikrein inhibitor (Kalbitor). Only one of these therapies should be prescribed and used at one time.



- VI. Generic icatibant and icatibant (Sajazir) are both available AP rated (therapeutically equivalent) generics to icatibant (Firazyr).
- VII. In addition to treating attacks of angioedema, patients with HAE may require prophylactic treatment. The goal of prophylactic treatment is either to reduce the likelihood of swelling in a patient undergoing a stressor or procedure likely to precipitate an attack (short-term prophylaxis) or to decrease the overall number, severity, and burden of angioedema attacks per 2020 United States Hereditary Angioedema Association Medical Advisory Board (HAEA MAB) Guidelines for the Management of Hereditary Angioedema and the 2021 International World Allergy Organization (WAO)/ European Academy of Allergy and Clinical Immunology (EAACI) Guideline for the Management of Hereditary Angioedema.
- VIII. Prophylactic therapy should be considered based on the number of attacks, severity of the attacks, comorbid conditions, emergency department visits, inadequate response or control using acute treatments, and/or where severe, debilitating, or laryngeal attacks are recurrent. Trauma or stress-related events, such as surgeries or dental procedures may entail the need for a short-term prophylaxis therapy. Current 2020 US HAEA MAB guidelines recommend the use of a single dose of plasma derived C1 inhibitor (pdC1INH; e.g., Berinert) as the preferred agent for short-term prophylaxis or a course of anabolic androgen (e.g., danazol) when access to Berinert is limited.
- IX. For long-term HAE prophylaxis, the 2020 USA HAEA MAB/2021 WAO/EAACI guidelines recommend the use of IV or SQ replacement of pdC1INH as the first-line agents (e.g, Cinryze, Haegarda) along with kallikrein inhibitors (e.g., Takhzyro, Orladeyo). Before the advent of current HAE prophylactic agents, androgens (danazol), antifibrinolytics (aminocaproic acid, tranexamic acid) were used in practice for HAE prophylaxis based on their mechanisms of action and limited clinical trials (1970s and 1980s) indicating symptomatic benefits. However, the current HAEA MAB guidelines recommend these agents as second-line therapies. Use of the second-line prophylactic agents should be reserved for when first-line therapies are not available. Lack of strong clinical data coupled with significant risks of long-term adverse reactions, and lack of FDA approval in the setting of HAE prophylaxis has driven this change in practice in recent years. It should be noted that only danazol is approved in the US for HAE prophylaxis. However, dose-related side effects, considerations on populations to avoid use in (age <16, pregnant and breastfeeding women), and tolerability concerns limit its widespread use
- X. Patients with HAE may also require short-term prophylactic treatment to reduce the likelihood of swelling in a patient before an invasive medical, surgical or dental procedure that is likely to precipitate in an attack. Either plasma-derived C1-inhibitor (pdC1INH) or a course of anabolic androgen is administered for short-term prophylaxis of HAE. The medications in this policy are not specifically FDA-approved for use in short-term prophylaxis at this time.
- XI. Both on-demand and prophylactic HAE therapies have FDA-approvals for various age groups; therefore, the ages outlined in this policy are based on FDA-approval. Of note, pediatric populations are underrepresented in clinical trials; however, FDA-approval is often based on clinical experience from a few pediatric patients coupled with several years of safety data in other age populations with limited available treatment options for a potentially life-threatening condition.
- XII. Lanadelumab (Takhzyro) was evaluated in two Phase 3 studies in patients aged 12 years and older with HAE.
  - Study DX2930-03 was a Phase 3, multicenter, randomized, double-blind, placebo-controlled parallel-group study. The 26-week study included 125 patients 12 years of age and older with HAE-I or HAE-II who experienced at least one investigator-confirmed attack per 4 weeks during the run-in period. During the study run-in

- period, attack rates of ≥3 attacks/month were observed in 52% of patients. The primary endpoint was mean monthly attack rate from day 0 to 182, those in the Takhzyro 150 mg every 4 weeks arm had 0.48 mean monthly attack rate, those in the Takhzyro 300 mg every 4 weeks arm had 0.53 mean monthly attack rate and 0.26 mean monthly attack rate was observed in those who received Takhzyro 300 mg ever 2 weeks, while those in the placebo arm had a 1.97 mean monthly attack rate (p<0.001). This secondary endpoint of the study was mean number of monthly attacks requiring acute treatment from day 0 to 182. Clinically meaningful and statistically significant outcomes were observed across all Takhzyro arms. Participants in the placebo arm had a mean of 1.64 monthly attacks requiring acute treatment, compared to 0.31 (150 mg every 4 weeks), 0.42 (300 mg every 4 weeks) and 0.21 (300 mg every 2 weeks) [p<0.001] as observed across all Takhzyro arms.
- The open-label Phase 3 extension study DX2930-04 evaluated the long-term safety of lanadelumab 300 mg Q2W in Types I and II HAE patients. The study consisted of rollover subjects who completed the double-blind treatment period of Trial DX2930-03 and non-rollover subjects who enrolled directly into the OLE study. A secondary objective of the study was to characterize the outer bounds of dosing frequency in the rollover subjects. The primary objective of the study was to provide long-term safety data which include adverse events/serious adverse events, clinical labs (hematology, chemistry, LFTs, UA, coagulation, pregnancy), ECG, vital signs, physical exam, and ADA testing.
- An open-label, single-arm, Phase 3 trial (SPRING) measured safety, pharmacokinetics and pharmacodynamics (PK/PD) of lanadelumab (Takhzyro) in patients ≥ 2 years to 12 years of age (N=21) consisting of 17 participants in the 6 years to 12 years age group (group A) and 4 participants aged 2 years to 6 years of age (group B). At 52 weeks of treatment exposure, lanadelumab (Takhzyro) exhibited comparable PK/PD characteristics in pediatric patients (group A) to those for systemic drug exposure in adult patients. For group B patients (<6 years of age), the minimum steady-state plasma drug levels were 50% to 60% lower than those for adult patients (reported from previous clinical data), however were reported to produce a treatment response. During the SPRING trial, 76% (n=16) participants remained HAE attack-free during full treatment period and the rate of HAE attacks per month reduced by 94% versus baseline (1.84 attacks per month to 0.08 attacks). Although robust conclusions may not be drawn from this data due to open-label study design, limited sample size and lack of comparator, this data provides support to previously reported efficacy of lanadelumab (Takhzyro) in patients >12 years of age. Additionally, no additional safety signals were reported during SPRING trial. Thirty-three percent of participants reported injection site reactions as the common AE, which did not lead to treatment interruptions, discontinuations or hospitalizations.
- XIII. Berotralstat (Orladeyo) was evaluated in a three-part Phase 3 study, and the approval was based on data submitted from part 1 (24 weeks).

for the month published. They may have changed from previous months and may change in future months.

APeX-2 (part 1) was a double-blind, randomized, placebo-controlled trial in 121 patients with type I or type II HAE. The primary efficacy outcome of part one was the rate of investigator confirmed HAE attacks per month at week 24, which was 1.31 (p< 0.001) for the berotralstat 150 mg arm, 1.65 (p=0.024) for the berotralstat 110 mg arm and 2.35 for placebo. Although berotralstat (Orladyeo) met its primary efficacy endpoint, the study failed to meet statistical significance in its secondary</li>

- endpoint, which was the change from baseline of AE-QOL total scores at 24 weeks. The long-term efficacy and safety of this product is currently unknown due to the lack of published long-term data. The distribution of on-demand medication use during the study across all study arms was not provided; therefore, there is a risk the concomitant therapies confounded the outcome results.
- APeX-2 (part 2) was 24-week, Phase 3, double=blinded, placebo-controlled trial. Participants ≥12 years, with a confirmed diagnosis of HAE1/2, and at least one attack per month were included. A total of 108 participants were evaluated. Participants from APeX-2 part 1 were to continue berotralstat (Orladeyo) 110mg or 150mg. Participants previously on placebo or new to the study were randomized to start berotralstat (Orladeyo) 110mg or 150mg. Baseline characteristics were similar, mean age of 41.6 years, mostly female and white and the mean baseline number of HAE attack was 3. The mean number of HAE attacks was 1.35 in the group that was previously on berotralstat (Orladeyo) 110mg and continued this dose, 1.06 in the initial 150mg group and continued this dose, 1.25 in the placebo-to-110mg group, and 0.57 in the placebo-to-150mg group.
- XIV. Garadacimab is a recombinant monoclonal antibody targeting activated FXII. Garadacimab was evaluated in a Phase 3, double-blinded, placebo-controlled randomized trial. Participants ≥12 years, with a confirmed diagnosis of HAE1/2, and at least one attack per month were randomized to receive subcutaneous (SC) garadacimab 400mg loading dose and 200mg every month or placebo. Participants were able to use any on-demand-therapy throughout the trial and those with HAE-nl-C1INH were not permitted. Baseline characteristics were similar between both groups (total N=65) with a mean age of 38 years, mostly female and white. The mean HAE attack per month was 3.1 in the garadacimab group and 2.5 in the placebo group. The trial demonstrated that the mean number of investigator-confirmed HAE attacks per month was significantly lower in the garadacimab group (0.27; 95% CI 0.05-0.49) than in the placebo group (2.01; 1.44-2.57; p < 0.0001). The change in reduction in HAE attacks per month compared to placebo was -89% (95% CI, -96 to -76), P<0.0001. Common adverse events included upper respiratory tract infection, nasopharyngitis, and headaches.
  - A 12-month open label extension trial demonstrated that participants ≥12 years, with a confirmed diagnosis of HAE1/2, and at least one attack per month on garadacimab 200mg SC once monthly had a mean of 0.16 HAE attacks per month with a 95% reduction from baseline (95%CI, 92.8-96.5).
- XV. There are no direct head-to-head studies comparing lanadelumab (Takhyzro) and berotralstat (Orladeyo) to establish superior safety or efficacy of one product over the other; however, lanadelumab (Takhzyro) has a more established safety profile, and favorable quality of evidence for efficacy.

#### **Investigational or Not Medically Necessary Uses**

- I. Use of two or more therapies for the same indication (e.g., acute or prophylactic) has not been evaluated for safety and efficacy.
- II. The medications listed in this policy have not been sufficiently evaluated for safety and efficacy outside of hereditary angioedema.

#### **Appendix**



#### Weight-based dosing for Haegarda and Berinert

Medication	Body Weight (kg)	Vial Configuration	Vials per Dose	Number of Vials per 30 days
	Up to 33 kg	2000 unit	1	8
	34-50	3000 unit	1	8
Haasanda	51-67	2000 unit	2	16
Haegarda	68-100	3000 unit	2	16
	101-133	2000 unit	4	32
	134-150	3000 unit	3	32
	Up to 25		1	4
	25 - 50		2	8
Berinert	50 - 75	500 unit	3	12
Berniert	75 - 100		4	16
	100-125		5	20
	125-150		6	24

#### References

- 1. Takhzyro (lanadelumab-flyo) [prescribing information]. Lexington, MA: Takeda Pharmaceuticals USA; February 2023.
- 2. Berinert [Prescribing Information]. Kankakee, IL. CSL Behring LLC. July 2016.
- 3. Haegarda [Prescribing information]. Kankakee, IL: CSL Behring LLC; September 2020.
- 4. Firazyr [Prescribing Information]. Lexington, MA. Shire Orphan Therapies, LLC. November 2015.
- 5. Cinryze (C1 inhibitor, human) [prescribing information]. Lexington, MA: Takeda Pharmaceuticals USA Inc; February 2023.
- 6. Ruconest [Prescribing Information]. Raleigh, NC. Santarus, Inc. February 2015.
- 7. Kalbitor [Prescribing Information]. Dyax Corporation. Burlington, MA. 2014.
- 8. Orladeyo (berotralstat) [prescribing information]. Durham, NC: BioCryst Pharmaceuticals Inc; November 2023.
- 9. Craig T, Aygören-Pürsün EA, Bork K, et al. World Allergy Organization (WAO) guideline for the management of hereditary angioedema. World Allergy Organ J. 2012; 5(12):182-199.
- Zuraw BL, Banerji A, Bernstein JA, Busse PJ, Christiansen SC, Davis-Lorton M, et al. US Hereditary Angioedema Association Medical Advisory Board 2013 recommendations for the management of hereditary angioedema due to C1 inhibitor deficiency. J Allergy Clin Immunol: In Practice 2013;1:458-67. http://dx.doi.org/10.1016/j.jaip.2013.07.002.
- 11. Bowen et al. 2010 International consensus algorithm for the diagnosis, therapy and management of hereditary angioedema. Allergy, Asthma & Clinical Immunology. 2010. 6(24):1-13.
- 12. Aygören-pürsün E, Soteres D, Moldovan D, et al. Preventing Hereditary Angioedema Attacks in Children Using Cinryze Interim Efficacy and Safety Phase 3 Findings. Int Arch Allergy Immunol. 2017;173(2):114-119.
- 13. Germenis AE., SpeletasM. Genetics of hereditary angioedema revisited. Clin Rev Allergy Immunol. 2016;51(2); 170-182.
- 14. MM, MM, IA, et al. The international WAO/EAACI guideline for the management of hereditary angioedema the 2017 revision and update. Allergy. 2018;73(8): 1575-1596.
- 15. U.S. Food and Drug Administration Announcement. Approval of Haegarda for Prevention of Hereditary Angioedema Attacks in Pediatric Patients. Accessed October 2020. Available at: <a href="https://www.cslbehring.com/newsroom/2020/haegarda-pediatric-label-update">https://www.cslbehring.com/newsroom/2020/haegarda-pediatric-label-update</a>
- BLA 761090 Multi-disciplinary Review and Evaluation of Takhzyro (lanadelumab). Center for Drug Evaluation and Research. 2017. Available at: <a href="https://www.accessdata.fda.gov/drugsatfda\_docs/nda/2018/7610900rig1s000MultidisciplineR.pdf">https://www.accessdata.fda.gov/drugsatfda\_docs/nda/2018/7610900rig1s000MultidisciplineR.pdf</a>. Accessed December 17, 2020.
- 17. Zuraw B, Lumry WR, Johnston DT, et al. Oral once-daily berotralstat for the prevention of hereditary angioedema attacks: a randomized, double-blind, placebo-controlled phase 3 trial, J. Allergy Clin. Immunol (2020), https://doi.org/10.1016/j.jaci.2020.10.015 (pre-proof)
- 18. Icatibant Injection. Drug Facts and Comparisons. Facts & Comparisons eAnswers. Wolters Kluwer Health, Inc. Riverwoods, IL. Accessed October 18, 2021. <a href="http://online.factsandcomparisons.com">http://online.factsandcomparisons.com</a>



- 19. Maurer M, Lumry WR, Li H, et al. Efficacy and Safety of Lanadelumab in Pediatric Patients Aged 2 to <12 years With Hereditary Angioedema: Results From the Open-Label, Multicenter Phase 3 SPRING Study. Abstract submitted to European Academy of Allergy and Clinical Immunology Hybrid Congress 2022.
- Craig TJ, Reshef A, Li HH, et al. Efficacy and safety of garadacimab, a factor XIIa inhibitor for hereditary angioedema prevention (VANGUARD): a global, multicentre, randomised, double-blind, placebo-controlled, phase 3 trial [published correction appears in Lancet. 2023 Apr 15;401(10384):1266. doi: 10.1016/S0140-6736(23)00739-0]. Lancet. 2023;401(10382):1079-1090.
- 21. Reshef A, Hsu C, Katelaris CH, et al. Long-term safety and efficacy of garadacimab for preventing hereditary angioedema attacks: Phase 3 open-label extension study. Allergy. Published online October 7, 2024.
- 22. Beard N, Frese M, Smertina E, Mere P, Katelaris C, Mills K. Interventions for the long-term prevention of hereditary angioedema attacks. Cochrane Database Syst Rev. 2022;11(11):CD013403. Published 2022 Nov 3.
- 23. Maurer M, Magerl M, Betschel S, et al. The international WAO/EAACI guideline for the management of hereditary angioedema-The 2021 revision and update. Allergy. 2022;77(7):1961-1990.
- 24. Busse PJ, Christiansen SC, Riedl MA, et al. US HAEA Medical Advisory Board 2020 Guidelines for the Management of Hereditary Angioedema. J Allergy Clin Immunol Pract. 2021;9(1):132-150.e3.

#### **Related Policies**

Currently there are no related policies

Action and Summary of Changes	Date
Added garadacimab (Andembry) to the policy. Updated supporting evidence for berotralstat (Orladeyo) to include findings of APeX-2 part 2 study.	06/2025
Added expanded indication for Takhzyro (>2 years of age); In the prophylaxis setting, removed requirement of trial with danazol, aminocaproic acid, and tranexamic acid following updated guideline recommendations; updated supporting evidence. Removed requirement of specialist prescribing upon renewal. Increased initial approval duration from 3 months to 6 months.	04/2023
Addition of icatibant (Sajazir) to policy, requiring use of generic icatibant prior to use of Sajazir and allowing brand Firazyr coverage only if medical necessity established for brand over generic (generic icatibant and Sajazir)	10/2021
Added Orladeyo criteria for prophylactic treatment of HAE for P&T, added renewal criteria requiring initial policy criteria needs to be met, no continuation based on samples and must have had prior approval by plan.	02/2021
Age for Haegarda expanded down to six years of age (from previous 12)	10/2020
Added age restriction to Takhzyro of ≥ 12 years of age	03/2020
Policy created and criteria added to initial and renewal portions. Takhzyro combined with other agents.  Specification on inappropriateness of dual therapy use, medical necessity of therapy, and addition of generic icatibant to the policy and use required prior to brand payment consideration.	10/2019
Takhzyro criteria created for P&T.	10/2018
Criteria updated to include Cinryze prophylactic therapy for patients six years of age and older, a new FDA approved age range.	01/2018
HAE indication review completed, agents included in policy were updated and questions added to align with clinical appropriateness and medical criteria.	11/2017
Criteria created	10/2016



# human chronic gonadotropin (Novarel®; Pregnyl®) UMP POLICY



Policy Type: PA/SP Pharmacy Coverage Policy: UMP127

# **Description**

Human chorionic gonadotropin (hCG) stimulates production of gonadal steroid hormones by causing production of androgen by the testes and the development of secondary sex characteristics in males. In females, hCG acts as a substitute for luteinizing hormone (LH) to stimulate ovulation.

# **Length of Authorization**

- Initial: 12 months (for hypogonadotropic hypogonadism); six months (for cryptorchidism)
- Renewal: 12 months (for hypogonadotropic hypogonadism)\*
  - \* Other indications are not eligible for renewal

#### **Quantity Limits**

Product Name	Dosage Form	Indication	Quantity Limit
human chorionic gonadotropin (human chorionic gonadotropin)	10,000 unit vial	Hypogonadotropic	5 vials/30 days
human chorionic gonadotropin (Novarel)	5,000 unit vial	hypogonadism Ovulation induction* Prepubertal cryptorchidism	10 vials/30 days
human chorionic gonadotropin (Pregnyl)	10,000 unit vial		5 vials/30 days

<sup>\*</sup>Drugs used in the treatment of fertility are excluded from coverage. Please refer to the member handbook/certificate of coverage for further information.

#### **Initial Evaluation**

- I. Human chorionic gonadotropin (Novarel; Pregnyl) may be considered medically necessary when the following criteria below are met:
  - A. A diagnosis of one of the following:
    - 1. Hypogonadotropic hypogonadism; AND
      - i. <u>Two</u> sub-normal testosterone concentration levels taken on <u>two</u> separate mornings while fasting; **AND**
      - ii. Treatment with <u>all</u> of the following has been ineffective, contraindicated, or not tolerated:
        - Generic injectable testosterone (i.e. testosterone cypionate, testosterone enanthate); AND
        - b. Generic topical testosterone (i.e. generic testosterone 1% gel); OR

#### 2. Prepubertal cryptorchidism; AND

i. Not due to anatomical obstruction



- II. Human chorionic gonadotropin (Novarel; Pregnyl) is considered not medically necessary when criteria above are not met and/or when used for:
  - A. Men with low testosterone concentration and without clinical symptoms and signs consistent with testosterone deficiency. The routine assessment of testosterone level in the absence of hypogonadal symptoms is not advised.
  - B. Men with a single, sub-normal testosterone concentration that is not repeatable per the U.S. Endocrine Society.
  - C. Men with symptoms of hypogonadism; however, current testosterone level is within normal range.
- III. Human chorionic gonadotropin (Novarel; Pregnyl) is considered <u>investigational</u> when used for all other conditions including but <u>not limited to</u>:
  - A. Age-related hypogonadism
  - B. Men with type 2 diabetes mellitus with low testosterone for the purpose of improving glycemic control
  - C. Obesity

# **Renewal Evaluation**

- I. Member has received a previous prior authorization approval for this agent through this health plan; **AND**
- II. Member is not continuing therapy based off being established on therapy through samples, manufacturer coupons, or otherwise. Initial policy criteria must be met for the member to qualify for renewal evaluation through this health plan; **AND**
- III. A diagnosis of hypogonadotropic hypogonadism; AND
- IV. Member has exhibited improvement or stability of disease symptoms.

# **Supporting Evidence**

- Human chorionic gonadotropin (Novarel; Pregnyl) is FDA approved for the treatment of hypogonadotropic hypogonadism, prepubertal cryptorchidism, and ovulation induction.
   Coverage of medications used in the treatment of fertility is an excluded benefit; thus, criteria for coverage in the setting of ovulation induction is unrepresented within this policy.
- II. There are several dosing regimen options in the setting of prepubertal cryptorchidism; however the label only supports a six week course with the potential of another series given one month later if the initial course was not successful.
- III. Per the 2018 AUA guidelines, diagnosis of hypogonadism should be confirmed prior to initiating testosterone replacement therapy. Testosterone levels should be drawn ideally between 8 and 10 AM while fasting due to the diurnal fluctuation of testosterone and its sensitivity to glucose ingestion. A separate, confirmatory measurement is recommended.
- IV. Thirty percent of men with an initial testosterone concentration in the hypogonadal range can have a measurement within the normal range on repeat measurement.
- V. The Endocrine Society strongly advises against "trial periods" of testosterone in men with a single sub-normal testosterone concentration and vague symptoms of deficiency.



VI. In patients within normal range, or have low testosterone concentration due to age, obesity or otherwise, the benefit of increased testosterone has not been shown. Rather, in this patient population with low testosterone and an intact gonadal system, increasing testosterone is associated with an increase of certain health risks, including cardiovascular disease. Because of this, the FDA has required manufacturers to label testosterone products warning of the increased risk for heart attack and stroke.

# **Investigational or Not Medically Necessary Uses**

- I. All of the aforementioned conditions listed in the not medically necessary section are considered to be excluded from coverage.
- II. In the conditions listed, there is insufficient information, or, information reports inconclusive evidence, to support the safety and efficacy of using human chorionic gonadotropin (Novarel; Pregnyl).

#### References

- 1. Novarel [Prescribing Information]. Parsippany, NJ: Ferring Pharmaceuticals, Inc. May 2018.
- 2. Pregnyl [Prescribing Information]. Whitehouse Station, NJ: Merck & Co., January 2015.
- 3. Bhasin S, Brito JP, Cunningham GR, et al. Testosterone Therapy in Men with Hypogonadism: An Endocrine Society Clinical Practice Guideline. J Clin Endocrinol Metab 2018; 103:1715.
- 4. Yeap B, Wu F. Clinical practice update on testosterone therapy for male hypogonadism: Contrasting perspectives to optimize care. Clinical Endocrinology 2019; 56:65. Available at: DOI: 10.1111/cen.13888
- 5. Crowley, W. F. (2018, July 23). Approach to patient with delayed puberty. Retrieved from UpToDate.
- 6. Snyder, P. J. (2018, April 21). Clinical features and diagnosis of male hypogonadism. Retrieved from UpToDate.
- National Institute on Aging. Scientific task force to examine usefulness of testosterone replacement therapy in older men. NIH News Release. November 6, 2002. Available at: http://www.nia.nih.gov/NewsAndEvents/PressReleases/PR20021106ScientificTask.htm (access date April 4, 2007).

Date Created	December 2019
Date Effective	December 2019
Last Updated	December 2019
Last Reviewed	12/2019

Action and Summary of Changes	Date





# hydrocortisone (Alkindi Sprinkle™) UMP POLICY



Policy Type: PA/SP Pharmacy Coverage Policy: UMP212

# **Description**

Hydrocortisone (Alkindi Sprinkle) is a an orally administered corticosteroid.

# **Length of Authorization**

Initial: Six monthsRenewal: 12 months

# **Quantity limits**

Product Name	Dosage Form	Indication	Quantity Limit	
	0.5mg capsules			
hydrocortisone	1mg capsules	Adrenocortical	10 mg/m²/day*	
(Alkindi Sprinkle)	2mg capsules	insufficiency	10 Hig/III /day	
	5mg capsules			

<sup>\*</sup>limited to three capsules a day

#### **Initial Evaluation**

- I. Hydrocortisone (Alkindi Sprinkle) may be considered medically necessary when the following criteria below are met:
  - A. The member is 17 years of age or younger; AND
  - B. The medication is prescribed by, or in consultation with, an endocrinologist; AND
  - C. A diagnosis of an **Adrenocortical insufficiency** (e.g. primary adrenal insufficiency, Addison's Disease, secondary adrenal insufficiency) and the following are met:
    - The request is for hydrocortisone (Alkindi Sprinkle) 0.5 mg, 1 mg, or 2 mg capsules;
       AND
      - <u>Each individual dose</u> is less than 5 mg (of note, when a 5 mg dose is reached, member is required to transition to generic hydrocortisone oral tablets, unless contraindicated); **AND**
      - Treatment with hydrocortisone compound formulation (solution or suspension) has been ineffective, contraindicated, or not tolerated; OR
    - 2. The request is for hydrocortisone (Alkindi Sprinkle) 5 mg capsules;
      - Treatment with generic hydrocortisone oral tablet is contraindicated (documentation must be attached); AND
      - ii. Treatment with hydrocortisone compound formulation (solution or suspension) has been ineffective, contraindicated, or not tolerated
- II. Hydrocortisone (Alkindi Sprinkle) is considered <u>not medically necessary</u> when the following are met:



- A. Total daily dose requirement for hydrocortisone may be met using hydrocortisone (Cortef) oral tablets (5 mg, 10 mg, or 20 mg) or hydrocortisone compound (solution or suspension)
- B. Treatment requiring hydrocortisone (Alkindi Sprinkle) 5 mg capsules
- III. Hydrocortisone (Alkindi Sprinkle) is considered <u>investigational</u> when used for all other conditions, including but not limited to:
  - A. Treatment of members 18 years of age or older, requiring hydrocortisone therapy
  - B. Chemotherapy induced nausea and vomiting

#### **Renewal Evaluation**

- I. Member has received a previous prior authorization approval for this agent through this health plan; **AND**
- II. Member is not continuing therapy based off being established on therapy through samples, manufacturer coupons, or otherwise. Initial policy criteria must be met for the member to qualify for renewal evaluation through this health plan; **AND**
- III. The request is for hydrocortisone (Alkindi Sprinkle) 0.5 mg, 1 mg, or 2 mg capsules; AND
  - <u>Each individual dose</u> is less than 5 mg (of note, when a 5 mg dose is reached, member is required to transition to generic hydrocortisone oral tablets, unless contraindicated); **AND**
  - Treatment with hydrocortisone compound formulation (solution or suspension) has been ineffective, contraindicated, or not tolerated; **OR**
- IV. The request is for hydrocortisone (Alkindi Sprinkle) 5 mg capsules;
  - Treatment with generic hydrocortisone oral tablet is contraindicated (documentation must be attached); AND
  - Treatment with hydrocortisone compound formulation (solution or suspension) has been ineffective, contraindicated, or not tolerated
- V. Provider attests that the member remains ineligible to transition to generic hydrocortisone tablets <u>and</u> compounded hydrocortisone products (solution or suspension); **AND**
- VI. Member has exhibited improvement or stability of disease symptoms (e.g. improved cortisol levels over baseline, improvement in symptoms such as hypotension, hyponatremia)

#### **Supporting Evidence**

- I. Hydrocortisone (Alkindi Sprinkles) is a corticosteroid, indicated as a replacement therapy in pediatric patients (less than 17 years of age) with adrenocortical insufficiency. Alkindi Sprinkle is a granular formulation of hydrocortisone, which was designed to overcome the barrier of inaccuracy of dosing (when using currently available hydrocortisone formulations) for younger patients.
- II. Pediatric patients (neonate to <17 years old) usually require less than 5 mg of total daily dose of hydrocortisone. The daily dose of hydrocortisone is usually divided into two to three doses with initial dose of 8mg/m² to 10mg/m² per day. Hydrocortisone (Alkindi Sprinkle) is supplied in a pack size of 50 capsules to be stored in the original bottle (unbreakable package). Quantity limit



- for hydrocortisone (Alkindi Sprinkles) is based on total daily dose divided into two to three individualized doses and should be rounded up to the nearest pack size.
- III. Currently there are no published clinical trial or treatment regimens for children with Primary Adrenal Insufficiency (PAI). The Journal of Endocrinology and Metabolism guideline recommends that treatment in children is aimed at managing and controlling symptoms of adrenal insufficiency with optimal doses that allow for growth and pubertal development. Because PAI is a complex disease state, management and treatment monitoring of PAI in pediatric patients must be in consultation with an endocrinologist or a healthcare provider with endocrine expertise.
- IV. Differential diagnose of PAI requires confirmation with the Corticotropin simulation test, which is considered the gold standard due to its higher degree of specificity and sensitivity. A confirmed diagnosis of PAI is determined by low morning serum cortisol concentrations ( $\leq$  140 nMol/L) and high adrenocorticotropic hormone (ACTH) levels ( $\geq$  66 pmol/L).
- V. While glucocorticoid monotherapy is a typical initial treatment approach, many patients also require a mineralocorticoid as an add-on agent. The Journal of Endocrinology and Metabolism guideline recommends use of  $100~\mu g$  per day of fludrocortisone. Mineralocorticoids are essential in maintaining water and electrolyte homeostasis; however, use in PAI has not been studied systematically. The rationale is to dose fludrocortisone in the mornings to mimic aldosterone levels, which are generally high in the morning due to circadian rhythms.
- VI. Patients with PAI are at high risk of developing Adrenal crisis, an acute etiology that develops due to inability of the adrenal gland to produce enough cortisol in response to an increased need. Clinical features of adrenal crisis consist of volume depletion and hypotension. In such cases, parenteral injections (50mg/m²) of hydrocortisone may be required.
- VII. Hydrocortisone (Alkindi Sprinkle) received FDA approval for pediatric patients (<17 years of age) based on the ease of dosing and proposed accuracy of dosing as it is available in smaller doses (0.5 mg, 1 mg, 2 mg, and 5 mg). Hydrocortisone (Alkindi Sprinkle) was granted FDA-approval as a new dosage form of hydrocortisone and was limited to the indication of adrenocortical insufficiency. There are no independent prospective clinical trials to support efficacy and safety of hydrocortisone (Alkindi Sprinkle) for any other conditions. As such, until now, patients requiring a daily dose of hydrocortisone > 5 mg per day have been managed using hydrocortisone (Cortef) oral tablets (intact or crushed and mixed with liquid), or compounded formulations of hydrocortisone (oral solution or suspension). Notably, the compounded formulations of hydrocortisone have been successfully used in pediatric populations to fulfill the need for optimum daily doses less than 5 mg. These formulations provide accuracy of dosing as well as ease of administration. Although hydrocortisone (Alkindi Sprinkle) is a new formulation that provides administrative convenience, use of this formulation is cost-prohibitive. Given the long-standing efficacy, safety, accuracy of dosing, cost, and clinical experience, compounded formulations of hydrocortisone are considered standard and practical high-value treatment options in this space and should be preferred over hydrocortisone (Alkindi Sprinkle).

# **Investigational or Not Medically Necessary Uses**

I. There are no direct head-to-head clinical trials comparing efficacy and safety of glucocorticoid drugs used in in long term treatment of PAI in children. The Endocrine Societal Guidelines recommend children should be treated with hydrocortisone because of its optimal pharmacokinetic profile, and short half-life, furthermore overtreatment should be avoided.

- Doses of  $\geq$  5mg daily are considered not medically necessary for children aged less than 17 years of age due to risk of growth retardation. Therefore, close monitoring of glucocorticoid dosing is advised in children with increasing body surface area.
- II. Hydrocortisone (Alkindi Sprinkle) is not considered medically necessary in any other disease state other than adrenocortical insufficiency. Epidemiology in this setting largely involves pediatric population. Based on the scope of FDA-approval, hydrocortisone (Alkindi Sprinkle) is deemed medically necessary only for pediatric patients diagnosed with adrenocortical insufficiency, for whom, the total daily dose requirement may not be met using generic hydrocortisone tablets or compounded hydrocortisone formulations.
- III. Use of hydrocortisone has been widely recommended in many inflammatory conditions including chemotherapy induced nausea, prostate cancer, chronic lung disease and gout. However, it should be noted that typical daily dose requirement of hydrocortisone in the treatment of these conditions is higher than 5 mg per day. As such, use of hydrocortisone (Alkindi Sprinkle) in these settings over traditionally used hydrocortisone formulations (e.g. generic Cortef oral tablet) is not practical and FDA-approved, given the lack of the clinical superiority data for the former, as well as, higher cost of therapy.
- IV. Efficacy and Safety of hydrocortisones (Alkindi Sprinkle) for treatment of conditions other than adrenocortical insufficiency have not been studied and remain unknown.

#### References

- 1. Alkindi Sprinkle [Prescribing Information]. Eton Pharmaceutical: Deer Park, IL. June 2020.
- 2. Bronstein S, Allolio B, et al. Diagnosis and Treatment of Primary Adrenal insufficiency: An Endocrine Society Clinical Practice Guideline. A journal of Endocrinology and Metabolism.2016, February. Vol 10;364-389.
- 3. Reisch N, Willigie M, et al. Frequency and causes of adrenal crisis over lifetime in patients with 21-hydroxylase Deficiency. Eur j Endocrinol.2012;167:35-42
- 4. Stern JAC, Murthy S, et al: Who rapid evidence appraisal for COVID-19 Therapies (React) working group. Association between administration of systemic corticosteroids and mortality among critically ill patients with COVID-19. Meta-analysis. Jama. published online September 2,2020. Doi:10.1001/jama.2020.
- 5. Mentzelpolous SD, Malachias S, et al: Vasopressin, steroids, and epinephrine and neurologically favorable survival after in hospital cardiac arrest: randomized clinical trial. Jama.2013,310(3):270-279
- Annane D, Renault A, et al. Hydrocortisone plus Fludrocortisone for adults with septic shock. New England journal of Medicine.2018;378(9)809-818
- 7. Vandar- Heide Javing M, Kampus PJ et al. Short- and long-term effects of neonatal glucocorticoid therapy: is hydrocortisone an alternative to dexamethasone? Acta Paeditar 2003; 92(7):827-835
- 8. Bonfig W, Pozza WF, et al. Hydrocortisone dosing during puberty in patients with Classical Congenital Hyperplasia: an evidence-based recommendation. J Clin Endcroniol Met.2009;94:3882-3884
- 9. Orange Book: approved drug products with therapeutic equivalence evaluations. U.S. Food & Drug Administration. Accessed November 2020. Available at: https://www.accessdata.fda.gov/scripts/cder/ob/search\_product.cfm

Action and Summary of Changes	Date
Policy created	12/2020





# hydroxyprogesterone caproate





Policy Type: PA/SP Pharmacy Coverage Policy: UMP175

#### Description

Hydroxyprogesterone caproate is an injectable synthetic progestin.

# **Length of Authorization**

- Initial:
  - i. Endogenous estrogen measurement, diagnosis: 2 months
  - ii. All other indications: 12 months
- Renewal:
  - i. Endogenous estrogen measurement, diagnosis: No renewal allowed
  - ii. All other indications: 12 months

# **Quantity Limits**

Product Name	Dosage Form	Indication	Quantity Limit
		Advanced adenocarcinoma of the uterus	
hydroxyprogesterone caproate*	1250 mg/5mL (250mg/mL)	Amenorrhea Endometrial disorder	1 vial/28 days
		Endogenous estrogen measurement, diagnosis	

<sup>\*</sup>As of April 6, 2023, there is only one NDC of hydroxyprogesterone caproate FDA-approved for interstate commerce (67457-0886-05). All other NDCs have been discontinued by the FDA.

# **Initial Evaluation**

- I. Hydroxyprogesterone caproate may be considered medically necessary when the following criteria are met:
  - A. Member is age 18 years or older; AND
  - B. Member is NOT currently pregnant; AND
  - C. A diagnosis of one of the following:
    - 1. Advanced adenocarcinoma of the uterus (stage III or IV); OR
    - 2. Amenorrhea; OR
    - Endometrial disorder (production of secretory endometrium and desquamation);OR
    - 4. Endogenous estrogen measurement test



- II. Hydroxyprogesterone caproate (Makena) is considered <u>not medically necessary</u> when criteria above are not met and/or when used for:
  - A. Reducing the risk of recurrent preterm birth

#### **Renewal Evaluation**

- I. Member has received a previous prior authorization approval for this agent through this health plan or has been established on therapy from a previous health plan; **AND**
- II. Member is not continuing therapy based off being established on therapy through samples, manufacturer coupons, or otherwise. If they have, initial policy criteria must be met for the member to qualify for renewal evaluation through this health plan; **AND**
- III. Member has a diagnosis of one of the following:
  - a. Advanced adenocarcinoma of the uterus (stage III or IV); AND
    - i. Member has exhibited disease response to treatment defined by stabilization of disease or decrease in tumor size or tumor spread; **OR**
  - b. Amenorrhea; OR
  - c. Endometrial disorder (production of secretory endometrium and desquamation); AND
    - i. Member has exhibited improvement or stability of disease symptoms [e.g., normal menstrual bleeding]

# **Supporting Evidence**

- I. Hydroxyprogesterone caproate was initially approved under the ANDA pathway as a therapeutic equivalent to the reference listed drug (RLD) Delalutin in 2015. The labeled indications approved are in non-pregnant adult women: for the treatment of advanced adenocarcinoma of the uterine corpus (Stage III or IV), in the management of amenorrhea (primary and secondary) and abnormal uterine bleeding due to hormonal imbalance in the absence of organic pathology, such as submucous fibroids or uterine cancer, as a test for endogenous estrogen production and for the production of secretory endometrium and desquamation.
- II. It should be noted that the RLD Delalutin has been discontinued and removed from the U.S. market in 2010. The U.S. Food and Drug Administration (FDA) noted in their approval letter for the generic equivalent that because the RLD Delalutin as not withdrawn from sale for reasons of safety or effectiveness, it allowed the agency to continue to approve applications that refer to Delalutin. The FDA concluded that adequate information had been presented to demonstrate hydroxyprogesterone caproate is safe and effective for use as recommended in the submitted labeling (noted above) and was subsequently approved.
- III. As of June 2023, there is only one hydroxyprogesterone caproate generic that is marketed in the U.S.; this product is manufactured by McGuff Pharmaceuticals for Mylan Institutional Inc.

# **Not Medically Necessary Uses**

- I. Hydroxyprogesterone caproate has not demonstrated sufficient safety and efficacy for the conditions or settings listed below:
  - A. Reducing the risk of recurrent preterm birth



- i. As of April 6, 2023, the FDA announced their final decision to withdraw approval of Makena from the U.S. market, indicating that Makena and its generics (hydroxyprogesterone caproate) are no longer approved and cannot lawfully be distributed in interstate commerce. This decision was issued jointly by the FDA Commissioner and Chief Scientist after finding that there is an insufficient demonstration of effectiveness to balance any level of risk.
- ii. Hydroxyprogesterone caproate (Makena) was initially approved via the accelerated approval pathway based on the data from the NICHD-MFMU Network trial. The NICHD-MFMU Network trial was acquired by a pharmaceutical company (Adeza, Sunnyvale, CA) and submitted as part of a new drug application (NDA) to the Food and Drug Administration (FDA) in April 2006. In August 2006, an FDA Advisory Committee voted unanimously that an additional confirmatory clinical trial was required to further assess safety and efficacy.
- iii. Based on the FDA ruling, the NDA sponsor initiated the confirmatory clinical trial (PROLONG), enrolling 5% of the overall subjects prior to FDA approval. The study was designed to have the power to show a direct clinical benefit (i.e., a reduction in a prespecified neonatal morbidity and mortality index).
- iv. PROLONG is a Phase 3B, randomized double-blind parallel group study with a 2:1 ratio of active drug: vehicle, assigned randomly by a global telephone-based interactive registration system. Key inclusion criteria: at least 18 years of age, pregnant with a singleton gestation, documented history (chart notations from previous pregnancy and not just oral history) of singleton spontaneous preterm birth (PTB) between 200/7 and 366/7 weeks, after spontaneous PTB, or premature rupture of membranes. The primary safety outcome was fetal/early infant death defined as any of the following: spontaneous abortion/miscarriage (delivery from 160/7–196/7 weeks of gestation), stillbirth delivering after 200/7 weeks through term, or early infant death. The results of the PROLONG trial: fetal/early infant death rates were lower than expected and not different between treatment groups (17-OHPC 1.7% vs. placebo 1.9%; RR 0.87 [95% CI: 0.4–1.81]). No statistically significant difference in the frequency of stillbirth (17-OHPC 1.1% vs placebo 0.5%; RR 2.07 [95% CI 0.59–7.29])
- v. On October 5, 2020, The Center for Drug Evaluation and Research (CDER) proposed withdrawing accelerated approval of Makena (hydroxyprogesterone caproate) on the grounds that the confirmatory study failed to verify clinical benefit of the drug and the evidence does not establish that the drug is effective under its conditions of use. A hearing took place in October 2022 where the advisory committee discussed and voted on whether the findings from PROLONG verify the clinical benefit of Makena and if the available evidence demonstrates that Makena is effective for its approved indication. The advisory committee voted unanimously that the PROLONG trial does not verify the clinical benefit of Makena, and 13 advisory committee members voted that the available evidence does not demonstrate that Makena is effective for its approved indication, with one member voting 'yes' and one member 'abstained'. Finally, 14 advisory committee members voted that Makena should not remain on the market while

- an appropriate confirmatory study is designed and conducted, while one member voted 'yes'. Most advisory committee members agreed during discussion that there was not sufficient evidence that Makena is effective in any population.
- vi. Given the lack of efficacy for reducing the risk of preterm birth and the subsequent decision by the FDA to withdraw the indication, treatment with hydroxyprogesterone caproate for risk reduction in recurrent preterm birth is not medically necessary.

#### References

- 1. Hydroxyprogesterone caproate [Prescribing Information]. Morgantown, WV: Mylan Institutional LLC. November 2021.
- Food and Drug Administration, HHS. Final Decision on Withdrawal of Makena (hydroxyprogesterone caproate) and Eight Abbreviated New Drug Applications Following Public Hearing; Availability of Final Decision. Federal Register. 2023;88(93), 30986-87. Available at: <a href="https://www.regulations.gov/document/FDA-2020-N-2029-0386">https://www.regulations.gov/document/FDA-2020-N-2029-0386</a>.
- 3. Food and Drug Administration. Memorandum; Termination of Separation of Functions and Process for Issuing a Final Decision; Makena. Updated April 5, 2023. Available at: <a href="https://www.regulations.gov/document/FDA-2020-N-2029-0384">https://www.regulations.gov/document/FDA-2020-N-2029-0384</a>.
- 4. Food and Drug Administration. Final Decision on the Proposal to Withdraw Approval of Makena. Updated April 5, 2023. Available at: <a href="https://www.regulations.gov/document/FDA-2020-N-2029-0385">https://www.regulations.gov/document/FDA-2020-N-2029-0385</a>.
- Food and Drug Administration. FDA Commissioner and Chief Scientist Announce Decision to Withdraw Approval of Makena. Fda.gov. April 6, 2023. Accessed May 15, 2023. <a href="https://www.fda.gov/news-events/press-announcements/fda-commissioner-and-chief-scientist-announce-decision-withdraw-approval-makena">https://www.fda.gov/news-events/press-announce-decision-withdraw-approval-makena</a>.
- 6. Blackwell SC, Gyamfi-Bannerman C, Biggio JR Jr, et al. PROLONG Clinical Study Protocol: Hydroxyprogesterone Caproate to Reduce Recurrent Preterm Birth. Am J Perinatol. 2018;35(12):1228–1234. doi:10.1055/s-0038-1642062
- Blackwell SC, Gyamfi-Bannerman C, Biggio JR Jr, et al. 17-OHPC to Prevent Recurrent Preterm Birth in Singleton Gestations (PROLONG Study): A Multicenter, International, Randomized Double-Blind Trial [published online ahead of print, 2019 Oct 25]. Am J Perinatol. 2019;10.1055/s-0039-3400227. doi:10.1055/s-0039-3400227
- 8. Meis PJ, Klebanoff M, Thom E, et al; National Institute of Child Health and Human Development Maternal-Fetal Medicine Units Network. Prevention of recurrent preterm delivery by 17 alpha-hydroxyprogesterone caproate. N Engl J Med 2003;348 (24):2379–2385

Action and Summary of Changes	
Criteria for medical necessity of hydroxyprogesterone caproate (Makena) removed; use of	
hydroxyprogesterone caproate (Makena) for reducing risk of recurrent preterm birth moved to not	
medically necessary section; criteria added for medical necessity of hydroxyprogesterone caproate	
(therapeutic equivalent of Delalutin); supporting evidence updated	
Policy created	02/2020



# ibrexafungerp (Brexafemme®)



**UMP POLICY** 

Policy Type: PA/SP Pharmacy Coverage Policy: UMP269

# **Description**

ibrexafungerp (Brexafemme) is an orally administered triterpenoid antifungal.

# **Length of Authorization**

- Initial:
  - i. Acute vulvovaginal candidiasis (VVC): one month
  - ii. Recurrent vulvovaginal candidiasis (RVVC): 6 months
- Renewal: Cannot be renewed

# **Quantity Limits**

Product Name	Indication	Dosage Form	Quantity Limit
ibrexafungerp	Treatment of vulvovaginal candidiasis (VVC)		4 tablets/1 day
(Brexafemme)	Reduction in the incidence of recurrent vulvovaginal candidiasis (RVVC)	150mg tablet	4 tablets/1 day

#### **Initial Evaluation**

- I. **Ibrexafungerp (Brexafemme)** may be considered medically necessary when the following criteria are met:
  - A. Member is 12 years of age or older; AND
  - B. Member has experienced menarche; AND
  - C. A diagnosis of one of the following:
    - 1. Acute vulvovaginal candidiasis (VVC); AND
      - Treatment with fluconazole 150mg (Diflucan) has been ineffective, contraindicated, or not tolerated; OR
    - 2. Recurrent vulvovaginal candidiasis (RVVC); AND
      - Member has a history of three or more acute vulvovaginal candidiasis (VVC) episodes within the last 12 months; AND
      - ii. Member is currently experiencing signs and symptoms consistent with an acute episode of VVC (e.g., vulvovaginal pain, pruritis or irritation, abnormal vaginal discharge, etc.); AND
      - iii. Diagnosis of acute VVC has been confirmed by positive KOH or culture;
      - iv. Member has been treated with weekly oral fluconazole for a period of 6 months; **OR** 
        - a. Treatment with fluconazole is not tolerated or contraindicated; OR



- b. Antifungal susceptibility testing has been conducted and confirms fluconazole resistance; **OR**
- c. Member has experienced a recurrence during or following maintenance therapy with fluconazole
- II. Ibrexafungerp (Brexafemme) is considered <u>investigational</u> when used for all other conditions, including but not limited to:
  - A. Allergic bronchopulmonary aspergillosis
  - B. Blastomycosis
  - C. Coccidioidomycosis
  - D. Histoplasmosis
  - E. Invasive candidiasis
  - F. Invasive and/or chronic pulmonary aspergillosis
  - G. Mucocutaneous candidiasis

#### **Renewal Evaluation**

I. Please see initial evaluation

#### **Supporting Evidence**

- I. Ibrexafungerp (Brexafemme) was initially approved by the FDA in 2021 for the treatment of acute vulvovaginal candidiasis (VVC) in adult and post-menarche pediatric females. In 2022, the FDA granted approval for a second indication, reduction in the incidence of recurrent vulvovaginal candidiasis (RVVC).
- II. Acute Vulvovaginal Candidiasis
  - In the setting of acute VVC, ibrexafungerp (Brexafemme) was studied in two identically designed randomized, double-blind, placebo-controlled, Phase 3 trials in 558 total post-menarche females aged 12 years and older (VANISH-303 and VANISH-306). The primary efficacy outcome was clinical cure (defined as complete resolution of signs and symptoms) at day 10 test-of-cure (TOC) visit. The key secondary outcomes included mycological eradication (negative culture for growth of yeast [candida species]) at TOC and clinical cure at follow-up visit (day 25). Ibrexafungerp (Brexafemme) was statistically significant compared to placebo for all primary and key secondary endpoints in both the VANISH-303 and VANISH-306 trials.
  - Ibrexafungerp (Brexafemme) was also studied against fluconazole in a Phase 2b, multicenter, randomized, double-blind, double-dummy, active-controlled, dose-finding study (DOVE) in 186 patients with moderate-to-severe acute VVC. The primary endpoint was percentage of patients with clinical cure at the TOC (day 10), which was 53% for ibrexafungerp (Brexafemem) and 58% for fluconazole. This study was not statistically powered; thus, the clinical significance of these results cannot be determined.



#### III. Recurrent Vulvovaginal Candidiasis

- In the setting of RVVC, ibrexafungerp (Brexafemme) was studied in one randomized, double-blind, placebo-controlled trial (CANDLE) of 260 post-menarche females aged 12 years and older who had a diagnosis of RVVC, defined as at least three prior episodes of acute VVC in the past 12 months. The trial consisted of an acute phase and a maintenance phase. All patients received fluconazole 150mg on days 1, 4, and 7 during the acute phase to treat their current infection. Patients who responded to fluconazole therapy with significant resolution of their vulvovaginal signs and symptoms, defined as total composite score of ≤ 2 on the VSS Scale) then entered the maintenance phase. Patients in the maintenance phase were randomized to receive ibrexafungerp (Brexafemme) or placebo once monthly for 6 months.
- The primary endpoint was percentage of patients with clinical success (defined as no mycologically proven, presumed, or suspected recurrence of VVC) up to the test-of-cure (TOC) visit at week 24 post-dose. The secondary endpoint was percentage of patients with no mycologically proven recurrence (defined as an episode of VVC with total composite VSS Score of ≥3 and a culture positive for Candida spp. That required antifungal treatment), also at TOC (24 weeks). For the primary endpoint, 65.4% of patients in the ibrexafungerp (Brexafemme) group met the primary endpoint compared to 53.1% of patients in the placebo group (p=0.02); this was sustained over the three-month follow-up period (p=0.034). For the secondary endpoint, 70.8% of patients in the ibrexafungerp (Brexafemme) group met the secondary endpoint compared to 58.5% of patients in the placebo group (p=0.019), which was also sustained over the follow-up period (p=0.029).
- IV. Patients enrolled in the trial were aged 12 years and older who had already experienced menarche (i.e., first menstrual cycle). The safety and/or efficacy of ibrexafungerp (Brexafemme) in pediatric patients who are either under the age of 12 years or have not experienced menarche has not been evaluated.
- V. The safety profile for ibrexafungerp (Brexafemme) was consistent between the acute VVC and RVVC trials. The most commonly reported side effects include diarrhea (~15%), nausea (~11%), abdominal pain (~11%), headache (~17%), and dizziness (~2%). Although ibrexafungerp (Brexafemme) carries a contraindication for use during pregnancy due to risk of embryo-fetal toxicity, women of childbearing age were included in the clinical trial and were advised to not become pregnant during the trial duration. FDA label recommends verifying pregnancy status prior to initiating therapy with ibrexafungerp (Brexafemme), and prior to each dose when using for RVVC.
- VI. Clinical guidelines, including those published by the Centers for Disease Control and Prevention (CDC) and Infectious Disease Society of America (IDSA), indicate that diagnosis of VVC can typically be made via the presentation of infection signs/symptoms: pruritis, irritation, vaginal soreness, external dysuria, and dyspareunia accompanied by signs of vulvar edema, erythema, excoriation, fissures and white, thick, curd-like vaginal discharge. For complicated VVC and RVVC, diagnosis should be confirmed with a wet-mount preparation with use of saline and 10% potassium hydroxide (KOH). If KOH is negative, a culture for *Candida* should be obtained.
- VII. For the treatment of acute VVC, IDSA and CDC guidelines carry a strong recommendation for topical (intravaginal) antifungals or oral fluconazole 150mg for acute, uncomplicated VVC. The



- same medications can be used for complicated and/or recurrent VVC, but at extended treatment durations of 10-14 days. Topical antifungals, such as miconazole and clotrimazole, are available in multiple over the counter (OTC) formulations, while oral fluconazole remains prescription only.
- VIII. RVVC is usually defined as having at least three episodes of acute VVC within one year and are typically caused by azole-susceptible *C. albicans*. Clinical guidelines recommend beginning treatment with induction therapy with a 10-to-14-day course of a topical azole or oral fluconazole, followed by maintenance therapy with fluconazole 150mg once weekly for six months. If oral fluconazole is not feasible, topical clotrimazole (200mg cream twice weekly or 500mg vaginal suppository once weekly) or other intermittent oral or topical antifungal treatment is recommended. After cessation of maintenance therapy, IDSA approximates a 40-50% recurrence rate. Ibrexafungerp (Brexafemme) may be considered medically necessary if oral fluconazole has been not tolerated, is contraindicated, fluconazole resistance is confirmed, or if members experience recurrence of acute VVC symptoms anytime during or after maintenance therapy with fluconazole.
- IX. According to results of the CANDLE trial, nearly 70% of participants who completed the maintenance regimen with ibrexafungerp (Brexafemme) did not experience a recurrent episode for up to 36 weeks (approximately nine months). However, rates of recurrence beyond nine months or safety and efficacy of retreatment with ibrexafungerp (Brexafemme) has not been established. Due to lack of adequate safety and efficacy data to establish an appropriate timeline for retreatment, renewal requests will be evaluated against initial policy criteria.

#### **Investigational or Not Medically Necessary Uses**

- I. Ibrexafungerp (Brexafemme) has not been FDA-approved, or sufficiently studied for safety and efficacy for the conditions or settings listed below:
  - A. Allergic bronchopulmonary aspergillosis
  - B. Blastomycosis
  - C. Coccidioidomycosis
  - D. Histoplasmosis
  - E. Invasive candidiasis
  - F. Invasive and/or chronic pulmonary aspergillosis
  - G. Mucocutaneous candidiasis

#### References

- 1. Centers for Disease Control and Prevention (CDC). 2015 Sexually Transmitted Diseases Treatment Guideline: Vulvovaginal candidiasis. Accessed July 19, 2021.
- 2. Pappas PG, et al. Clinical Practice Guideline for the Management of Candidiasis: 2016 Update by the Infectious Diseases Society of America. Clinical Infectious Diseases. 2016;62(4):e1-50.
- Azie N, et al. Efficacy and Safety of oral ibrexafungerp (SCY-078) vs. Placebo in Subjects with Acute Vulvovaginal Candidiasis (VANISH 303). Scynexis, Inc. 2020. [presented at ACOG Annual Clinical and Scientific Meeting, May 2021].
- 4. Sobel R, et al. Efficacy and Safety of oral ibrexafungerp (SCY-078) vs. Placebo in Subjects with Acute Vulvovaginal Candidiasis (VANISH 306). Scynexis, Inc. 2020. [presented at ACOG Annual Clinical and Scientific Meeting, May 2021].



- 5. New Drug Review: ibrexafungerp (Brexafemme). IPD Analytics. June 2021.
- 6. Cadet R, et al. A Phase 2b, dose-finding study evaluating oral ibrexafungerp vs fluconazole in vulvovaginal candidiasis (DOVE). Obstet Gynecol. 2019;133 (suppl):1135–114S.
- 7. Centers for Disease Control and Prevention (CDC). 2015 Sexually Transmitted Diseases Treatment Guideline: Vulvovaginal candidiasis. Accessed July 19, 2021.
- 8. Pappas PG, et al. Clinical Practice Guideline for the Management of Candidiasis: 2016 Update by the Infectious Diseases Society of America. Clinical Infectious Diseases. 2016;62(4):e1-50.
- 9. Brexafemme [Prescribing Information]. Scynexis, Inc.: Jersey City, NJ. November 2022.
- 10. Scynexis, Inc. Ibrexafungerp: a novel oral triterpenoid antifungal for the treatment of patients with vulvovaginal candidiasis (VVC). AMCP Dossier. June 30, 2021.

# **Related Policies**

Policies listed below may be related to the current policy. Related policies are identified based on similar indications, similar mechanisms of action, and/or if a drug in this policy is also referenced in the related policy.

Policy Name	Disease state
oteseconazole (Vivjoa™)	Recurrent vulvovaginal candidiasis (RVVC)

Action and Summary of Changes	Date
Policy created	03/2023



# ibrutinib (IMBRUVICA®)



Policy Type: PA/SP Pharmacy Coverage Policy: UMP037

### Split Fill Management\*

#### **Description**

Ibrutinib (Imbruvica) is an orally administered Bruton's tyrosine kinase (BTK) inhibitor.

#### **Length of Authorization**

Initial: Six monthsRenewal: 12 months

#### **Quantity limits**

<b>Product Name</b>	Indication	Dosage Form	Quantity Limit
	Chronic Graft versus Host Disease		
	(refractory); Chronic Lymphocytic Leukemia/Small	420 mg tablets	28 tablets/28 days
	Lymphocytic Lymphoma; Waldenström Macroglobulinemia	70mg/mL suspension	216mL/35 days**
ibrutinib (Imbruvica)	Chronic Graft versus Host Disease (refractory)		
	Dose modification	280 mg tablets	56 tablets/28 days
	Dose modification	140 mg tablets	112 tablets/28 days
	Dose modification	140 mg capsules	120 capsules/30 days
	Dose modification	70 mg capsules	30 capsules/30 days

<sup>\*\*</sup>Body surface area (BSA) dosing under 12 years of age: 240 mg/m²once daily; maximum dose: 420 mg/dose. Due to the unbreakable packaging, 216mL/35 days is the maximum dosing. Those 12 and older should use 420mg tablets.

#### **Initial Evaluation**

- Ibrutinib (Imbruvica) may be considered medically necessary when the following criteria below are met:
  - A. Treatment is prescribed by, or in consultation with, an oncologist or hematologist; AND
  - B. If the request is for the 140 mg <u>tablets</u> or 280 mg <u>tablets</u>, there is documentation that the member has tried and failed or has a contraindication to the 140 mg capsules; **OR** 
    - If the request is for the 70mg/mL <u>suspension</u>, the patient is under 12 years of age;
       AND
  - C. Member has not experienced disease progression while on a BTK inhibitor [e.g., zanubrutinib (Brukinsa), acalabrutinib (Calquence)]; **AND**
  - D. A diagnosis of one of the following:
    - 1. Chronic Lymphocytic Leukemia (CLL)/Small Lymphocytic Lymphoma (SLL); AND
      - i. Member is 18 years of age or older; AND
      - The member does <u>not</u> have a 17p deletion or TP53 mutation confirmed by testing; **AND**



- a. Ibrutinib (Imbruvica) will be used as monotherapy; OR
  - The request is for use in combination with bendamustine and rituximab in the relapsed/refractory setting; OR
- iii. The member has a 17p deletion or TP53 mutation confirmed by testing;

  AND
  - a. Ibrutinib (Imbruvica) will be used as monotherapy; OR
- 2. Waldenström Macroglobulinemia (WM); AND
  - i. Member is 18 years of age or older; AND
  - ii. Ibrutinib (Imbruvica) will be used as monotherapy; **OR**
  - iii. Ibrutinib (Imbruvica) will be used with rituximab; OR
- 3. Chronic Graft versus Host Disease (cGVHD); AND
  - i. Member is one year of age or older; AND
  - ii. Member has failed one or more lines of systemic therapy (e.g., corticosteroids, mycophenolate mofetil, calcineurin inhibitors, sirolimus)
- II. Ibrutinib (Imbruvica) is considered <u>not medically necessary</u> when criteria above are not met and/or when used for:
  - A. Chronic lymphocytic leukemia/small lymphocytic lymphoma in combination with rituximab only
  - B. Mantle cell lymphoma (new to therapy)
  - C. Marginal zone lymphoma (new to therapy)
- III. Ibrutinib (Imbruvica) is considered <u>investigational</u> when used for all other conditions, including but not limited to:
  - A. Chronic lymphocytic leukemia/small lymphocytic lymphoma in the first line setting in combination with obinutuzumab
  - B. Relapsed/refractory Hodgkin lymphoma
  - C. Diffuse large B cell lymphoma
  - D. Relapsed/refractory multiple myeloma
  - E. Hairy cell leukemia
  - F. Primary CNS lymphoma
  - G. Esophagogastric carcinoma
  - H. Glioblastoma
  - I. Non-small-cell lung carcinoma
  - J. T-cell lymphoma

#### **Renewal Evaluation**

- I. Member has received a previous prior authorization approval for this agent through this health plan or has been established on therapy from a previous health plan; **AND**
- II. Member is not continuing therapy based off being established on therapy through samples, manufacturer coupons, or otherwise. Ilnitial policy criteria must be met for the member to qualify for renewal evaluation through this health plan; AND
- III. If the request is for the 140 mg <u>tablets</u> or 280 mg <u>tablets</u>, the member has tried and failed or has a contraindication to the 140 mg <u>capsules</u>; **OR**



- If the request is for the 70mg/mL <u>suspension</u>, the member under the age of 12 years; AND
- IV. The member has exhibited improvement of their condition defined as:
  - **For GVHD:** The member has exhibited improvement or stability of symptoms [e.g., manifestations of disease to the skin, oral cavity, musculoskeletal system]; **OR**
  - For oncology indications: The member has not experienced disease progression while on ibrutinib (Imbruvica); OR
- V. Compelling clinical evidence of benefit is provided if therapy is to be continued after disease progression.

#### **Supporting Evidence**

- I. NCCN guidelines note that acquired resistance to ibrutinib (Imbruvica) is mediated by BTK mutations, which have also been described in patients receiving other BTK inhibitors (e.g., acalabrutinib [Calquence], zanubrutinib [Brukinsa]).
- II. The safety and efficacy of ibrutinib (Imbruvica) in patients with CLL/SLL were demonstrated in one uncontrolled trial and four randomized, controlled trials.
  - The RESONATE study, was a randomized, multicenter, open-label, phase 3 study of ibrutinib (Imbruvica) versus ofatumumab in patients with relapsed or refractory CLL/SLL. With an overall follow-up of 63 months, the median PFS was 44.1 months [95% CI (38.5, 56.9)] in the ibrutinib (Imbruvica) arm and 8.1 months [95% CI (7.8, 8.3)] in the ofatumumab arm, respectively. RESONATE included 127 patients with del17p CLL/SLL, PFS at 63 months was 40.6 months [95% CI (25.4, 44.6)] in the ibrutinib (Imbruvica) arm and 6.2 months [95% CI (4.6, 8.1)] in the ofatumumab arm.
  - The RESONATE-2 study, a randomized, multicenter, open-label, phase 3 study versus chlorambucil in patients 65 years or older with treatment-naive CLL/SLL (n=269) reported an overall survival analysis in the intention to treat patient population which resulted in a statistically significant HR of 0.44 [95% CI (0.21, 0.92)] and 2-year survival rate estimates of 94.7% [95% CI (89.1, 97.4)] and 84.3% [95% CI (76.7, 89.6)] in the ibrutinib (Imbruvica) and chlorambucil arms, respectively.
  - The HELIOS study was a randomized, double-blind, placebo-controlled, Phase 3 trial
    of ibrutinib (Imbruvica) in combination with bendamustine and rituximab in 578
    patients with relapsed or refractory CLL/SLL. Patients with del17p were excluded.
    The primary efficacy endpoint was PFS. Ibrutinib (Imbruvica) in combination with
    bendamustine and rituximab had a median PFS that was not evaluable compared to
    13.3 months for ibrutinib (Imbruvica) in combination with placebo. The HR was 0.20
    (95% CI 0.15, 0.28) for PFS.
  - NCCN CLL/SLL guidelines recommend ibrutinib (Imbruvica) monotherapy as a
    Category 1 recommendation in the relapsed/refractory setting in patients with or
    without 17p deletion/TP53 mutation. In the first-line setting monotherapy also
    carries a Category 1 recommendation in patients without 17p deletion/TP53
    mutation, with a 2A recommendation in those with the deletion/mutation. NCCN
    guidelines do not list combination ibrutinib (Imbruvica) with rituximab, ibrutinib



- (Imbruvica) with rituximab and bendamustine, or ibrutinib (Imbruvica) with obinutuzumab in members with 17p deletion/TP53 mutation as a treatment option.
- III. The safety and efficacy of ibrutinib (Imbruvica) in patients with WM were demonstrated in two single-arm trials and one randomized, controlled trial. Study 1118, an open-label, multi-center, single-arm trial of 63 previously treated patients reported a response rate of 61.9%. The INNOVATE monotherapy arm included 31 patients with previously treated WM who failed prior rituximab-containing therapy and received single-agent ibrutinib (Imbruvica). The response rate observed in the INNOVATE monotherapy arm was 71%, with a median follow-up time on study of 34 months. The INNOVATE study, a randomized, double-blind, placebo-controlled, phase 3 study of ibrutinib (Imbruvica) or placebo in combination with rituximab in subjects with treatment naïve or previously treated WM. The primary endpoint of progression-free survival (PFS) was 82% with ibrutinib—rituximab versus 28% with placebo—rituximab (hazard ratio for progression or death, 0.20; P<0.001).
- IV. The safety and efficacy of ibrutinib (Imbruvica) in cGVHD was shown in two clinical trials. One being the confirmatory FDA approval trial for adults and the second was a safety trial for an age expansion in pediatrics.
  - Ibrutinib (Imbruvica) was studied in an open-label, multi-center, single-arm trial of 42 adult (18 and over) patients with cGVHD after failure of first line corticosteroid therapy and requiring additional therapy; patients received 420mg of ibrutinib daily. Therapy with ibrutinib (Imbruvica) resulted in an ORR of 67%. Corticosteroids are the mainstay of initial systemic treatment for patients with cGVHD. Alternatives to, or add-on therapy to, corticosteroids include, but are not limited to, mycophenolate mofetil, calcineurin inhibitors (e.g., cyclosporine, tacrolimus), and sirolimus.
  - In 2022, ibrutinib (Imbruvica) was studied in an open-label, multi-center, single arm trial in pediatric patients aged between 1 year and 22 years with moderate to severe cGVHD. The trial enrolled 47 patients who required additional therapy after failure of one or more prior lines of systemic therapy (e.g. cyclosporine, tacrolimus). Patients 12 and older were treated with 420mg once daily and those 1 year to under 12 were treated with 240mg/m² once daily, with a maximum dose of 420mg. The ORR through week 25 was 60%. Additionally, there were no new safety signals compared to the adult confirmatory trial.
- V. For several indications and trials, the rate of discontinuation/dose reduction/dose interruption was greater than 20% of the population studied. The high rate of discontinuation meets the requirements for split-fill criteria.

#### **Investigational or Not Medically Necessary Uses**

I. Ibrutinib (Imbruvica) has not been FDA-approved, or sufficiently studied for safety and efficacy for the conditions or settings listed below.

#### **Not Medically Necessary Uses**

- A. Chronic lymphocytic leukemia/small lymphocytic leukemia, in combination with rituximab
  - i. In the E1912 trial, ibrutinib (Imbruvica) in combination with rituximab, showed significant improvements in PFS compared to fludarabine, cyclophosphamide, and rituximab chemoimmunotherapy. The primary endpoint was PFS, and the HR for

disease progression was 0.34 (95% CI 0.22, 0.52). The results of the Phase 3 Alliance North American Intergroup Study (A041202) comparing ibrutinib (Imbruvica) monotherapy to ibrutinib (Imbruvica) + rituximab found the estimate 2-year PFS rates were 87% and 88% (p=0.49), respectively. NCCN guidelines note that the addition of rituximab to ibrutinib has not yet demonstrated improvement in clinical outcomes compared to ibrutinib monotherapy in a randomized clinical trial. The consensus was that the longer PFS in combination trials was more the result of continuous and indefinite treatment with ibrutinib, rather than due to the contribution of rituximab. There is a consideration that improved outcomes with the addition of anti-CD20 monoclonal antibodies may more likely be seen with fixed-duration treatment with these regimens.

#### B. Mantle cell lymphoma (MCL)

- i. Ibrutinib (Imbruvica) was previously FDA-approved under the accelerated approval pathway for the treatment of adult patients with MCL who have received at least one prior therapy. This indication approval was based on overall response rate and continued approval was contingent upon verification and description of clinical benefit in confirmatory trials. The confirmatory phase 3 trial (SHINE) met the primary endpoint of progression-free survival but failed to show significant overall survival benefit in patients treated with combination of ibrutinib (Imbruvica), bendamustine, and rituximab compared to patients treated with combination of placebo, bendamustine, and rituximab. Overall survival at 7 years was 55% in the ibrutinib (Imbruvica) group and 56.8% in the placebo group. Moreover, the addition of ibrutinib (Imbruvica) to chemotherapy was associated with increased adverse reactions compared to placebo-controlled group. After discussion of the results with the FDA, AbbVie voluntarily withdrew the U.S. accelerated approval for patients with MCL as the confirmatory study was insufficient to support conversion to full approval. Requests for initiation of ibrutinib (Imbruvica) for the treatment of MCL are considered not medically necessary due to a failed confirmatory Phase 3 trial and lack of continued FDA approval. Patients currently receiving ibrutinib (Imbruvica) and experiencing benefit from therapy are eligible for renewal and continued use for the treatment of MCL.
- ii. Ibrutinib (Imbruvica) was also studied against temsirolimus in one randomized, open-label, multi-center, Phase 3 trial in patients with relapsed or refractory MCL. Data is available for three years of follow up. Median progression free survival (PFS) was significantly longer for ibrutinib (Imbruvica) than temsirolimus (15.6 vs 6.2 months; HR 0.45 [95% CI 0.35–0.60]; P < 0.0001). Overall survival (OS) data was not statistically significant but favored ibrutinib (Imbruvica) numerically (30.3 vs 23.5 months, respectively; HR 0.74 [95% CI 0.54–1.02]; P = 0.0621).

Ongoing studies of ibrutinib (Imbruvica) for the treatment of MCL:

- iii. Mantle cell lymphoma, frontline
  - 1. Ibrutinib (Imbruvica) is being investigated as a first-line treatment in patients up to 65 years of age in the European TRINANGLE trial (NCT02858258). The study evaluates the addition of ibrutinib (Imbruvica)



- in the induction phase and as maintenance, as well as if autologous stem cell transplant may be omitted. Three-year results have been reported at the 2022 American Society of Hematology Annual meeting, however, longer follow up is needed to confirm benefit.
- 2. Ibrutinib (Imbruvica) is being investigated as a first line treatment in a Phase 2/3 trial (ENRICH) in patients over 60 years of age with MCL. The trial is comparing ibrutinib combined with rituximab, followed by rituximab maintenance against rituximab combined with chemotherapy, followed by rituximab maintenance. ENRICH is fully enrolled but there are no data available yet.
- iv. Mantle cell lymphoma, combination therapy.
  - 1. Ibrutinib (Imbruvica) was studied in an open-label, single-arm, Phase 2 trial in combination with rituximab in patients with relapsed or refractory MCL and in patients over 65 years of age with newly-diagnosed, untreated MCL. At a median follow-up of 16.5 months, 44 (88%, 95% CI 75.7-95.5) patients achieved an objective response. Additional studies are needed to further evaluate and support this combination use.
  - 2. Combination of ibrutinib (Imbruvica), lenalidomide, and rituximab was studied in one open-label, single-arm, Phase 2 trial in patients with relapsed or refractory MCL who had previously been treated with at least one rituximab-containing regimen. The primary endpoint, ORR at 17.8 months was achieved in 38 (76%, 95% CI 63-86) patients. Additional studies are needed to further evaluate and support this combination use.
  - 3. A Phase 2 study of ibrutinib (Imbruvica) plus venetoclax in relapsed or refractory MCL patients (n=23), found the primary endpoint of complete response rate at week 16 was 42%, which was higher than the historical control of 9% at this time point with ibrutinib (Imbruvica) monotherapy (P<0.001). Additional studies are needed to further evaluate and support this combination use.
- C. Marginal zone lymphoma (MZL)
  - i. In the setting of MZL, ibrutinib (Imbruvica) was FDA-approved under accelerated approval pathway based on an open-label, multi-center, single-arm trial (PCYC-1121) of 63 adult patients who received at least one prior therapy, including one anti-CD20-directed regimen. The confirmatory phase 3 study (SELENE; NCT01974440) in patients with relapsed/refractory follicular lymphoma or MZL did not meet its primary endpoint of progression-free survival in patients with R/R FL or MZL. The SELENE study results will be presented at a future scientific forum. After discussion of the results with the FDA, AbbVie voluntarily withdrew the U.S. accelerated approval for patients with MZL as the confirmatory study was insufficient to support conversion to full approval. Requests for initiation of ibrutinib (Imbruvica) for the treatment of MZL are considered not medically necessary due to a failed confirmatory Phase 3 trial and lack of continued FDA approval. Patients currently receiving ibrutinib (Imbruvica) and experiencing

benefit from therapy are eligible for renewal and continued use for the treatment of MZL.

#### Ongoing studies of ibrutinib (Imbruvica) for the treatment of MZL:

- i. Marginal zone lymphoma, frontline
  - 1. Ibrutinib (Imbruvica) has not been sufficiently studied in treatment naïve patients with MZL. A Phase 3, double-blind, placebo-controlled study evaluating ibrutinib (Imbruvica) in combination with rituximab in treatment naïve patients is currently underway with estimated completion date of June 30, 2024 (NCT04212013). Additionally, a Phase 2, single-arm, open-label trial (MALIBU) evaluating ibrutinib (Imbruvica) in combination with rituximab is also underway with expected completion date of June 15, 2024 (NCT03697512).

#### Investigational

- A. Chronic lymphocytic leukemia/small lymphocytic lymphoma in the first line setting in combination with obinutuzumab
  - ii. The iLLUMINATE study was a randomized, open-label, active-controlled, multicenter, Phase 3 trial of ibrutinib (Imbruvica) in combination with obinutuzumab studied against chlorambucil in combination with obinutuzumab in 229 patients with treatment naïve CLL/SLL. Patients were either aged 65 years or older or younger than 65 years with coexisting conditions. The primary efficacy outcome was PFS. Ibrutinib (Imbruvica) in combination with obinutuzumab, had a median PFS that was not evaluable, compared to 19 months for chlorambucil in combination with obinutuzumab. The HR was 0.23 (95% CI 0.13, 0.37) for PFS. There have been no direct comparisons between ibrutinib (Imbruvica) monotherapy and ibrutinib (Imbruvica) in combination with obinutuzumab, therefore, it is not known if combination of the two agents will provide superior efficacy outcomes than ibrutinib (Imbruvica) monotherapy. Additionally, NCCN guidelines state that longer PFS may be the result of continuous and indefinite treatment with ibrutinib, rather than due to contribution of an anti-CD20 mAb during the first six months of treatment. There is a consideration that improved outcomes with the addition of anti-CD20 monoclonal antibodies may more likely be seen with fixed-duration treatment with these regimens.

NCCN guidelines recommend ibrutinib (Imbruvica) + obinutuzumab (for frail patients with significant comorbidities and patients aged ≥65 years and younger patients with significant comorbidities) and ibrutinib + rituximab (for patients <65 years without significant comorbidities) as a 2B (other recommended regimens) recommendation.

- B. Relapsed/refractory Hodgkin lymphoma
  - iii. Subject of current ongoing trials.
- C. Diffuse large B cell lymphoma
  - iv. Ibrutinib (Imbruvica) was studied in a phase 1/2 clinical trial that involved 80 subjects with relapsed or refractory DLBCL, ibrutinib (Imbruvica) produced complete or partial responses in 37% (14/38) of those with activated B cell–like



- (ABC) DLBCL, but in only 5% (1/20) of subjects with germinal center B cell–like (GCB) DLBCL (P = 0.0106). Additional studies are need and are currently underway, as ibrutinib (Imbruvica) is the subject of several ongoing phase 2 trials in the relapsed/refractory setting.
- v. The addition of ibrutinib (Imbruivca) to standard R-CHOP chemotherapy regimen in the DLBCL first-line setting failed to meet its primary endpoint of improving event-free survival (EFS) when compared to R-CHOP alone in the phase III PHOENIX (NCT01855750) study.
- D. Relapsed/refractory multiple myeloma
  - vi. Ibrutinib (Imbruvica) was studied in a phase 2 study that examined various doses of ibrutinib (Imbruvica) ± low-dose dexamethasone in patients who received ≥2 prior lines of therapy, including an immunomodulatory agent. The primary objective of clinical benefit rate (CBR; ≥minimal response) was the highest (CBR 28%) in Cohort 4 which consisted of ibrutinib (Imbruvica) + dexamethasone (n=43). Further evaluation is needed to support use of ibrutinib (Imbruvica) in this setting.
- E. Hairy cell leukemia
  - vii. Ibrutinib (Imbruvica) was subject of a single arm phase two study (n=28) in patients with hairy cell leukemia stage 1. The primary overall of objective response rate, was seen in 46%, with objective responses more commonly seen in those patients with classical hairy cell leukemia (c-HCL). Additional studies are needed to further evaluate and support this use.
- F. Primary CNS lymphoma
  - viii. Ibrutinib (Imbruvica) was subject of a phase 1 trial in patients (n=13) with relapsed or refractory CNS lymphoma. Additional studies are needed to further evaluate and support this use.
- G. Esophagogastric carcinoma
  - ix. Ibrutinib (Imbruvica) is subject of ongoing trials in this setting.
- H. Glioblastoma
  - x. Ibrutinib (Imbruvica) is subject of ongoing trials in this setting.
- I. Non-small-cell lung carcinoma
  - xi. Ibrutinib (Imbruvica) is subject of ongoing trials in this setting.
- J. T-cell lymphoma
  - xii. Ibrutinib (Imbruvica) is subject of ongoing trials in this setting.



<sup>\*</sup> The Moda Split Fill program is a physician-centric, patient engagement program intended to provide enhanced patient and physician support while accomplishing the goals of minimizing waste and avoiding incremental healthcare costs due to medication intolerance and unexpected change or termination of therapy regimen. Under the Split Fill program, the identified medications are programmed for fills of up to a 14 or 15-day supply for the duration of the first three months (86 or 90 days) of therapy. This program affords additional interactions with a specialty pharmacist, allowing more frequent assessments of side effects and barriers to adherence. Each fill is administered at half of the member cost-share, thereby reducing the economic burden if they must discontinue therapy mid-month.

#### **Related Policies**

Policy Name	Disease state	
ruxolitinib (Jakafi®)	Chronic Croft versus Heat Disease	
belumosudil (Rezurock™)	Chronic Graft versus Host Disease	
acalabrutinib (Calquence ®)	Mantle cell lymphoma; CLL; SLL	
lenalidomide (Revlimid®);		
pomalidomide (Pomalyst®);	Mantle cell lymphoma; marginal zone lymphoma	
thalidomide (Thalomid®)		
zanubrutinib (Brukinsa™)	Mantle cell lymphoma; Waldenstrom's macroglobulinemia; marginal	
Zanubrutinib (brukinsa)	zone lymphoma' CLL, SLL	

#### References

- 1. Imbruvica [package insert]. Horsham, PA: Janssen Biotech, Inc.; April, 2020; revised August 2022.
- 2. National Comprehensive Cancer Network. NCCN Clinical Practice Guideline in Oncology. Chronic lymphocytic leukemia/Small lymphocytic lymphoma Version 4.2020. January 2, 2020.
- 3. Wang ML, Rule S, Martin P, et al. Targeting BTK with ibrutinib in relapsed or refractory mantle-cell lymphoma. N Engl J Med. 2013;369(6):507-16.
- 4. Moreno C, Greil R, Demirkan F, et al. Ibrutinib plus obinutuzumab versus chlorambucil plus obinutuzumab in first-line treatment of chronic lymphocytic leukaemia (iLLUMINATE): a multicentre, randomised, open-label, phase 3 trial. Lancet Oncol. 2019;20(1):43-56.
- 5. Dimopoulos MA, Tedeschi A, Trotman J, et al. Phase 3 Trial of Ibrutinib plus Rituximab in Waldenström's Macroglobulinemia. N Engl J Med. 2018;378(25):2399-2410.
- 6. National Comprehensive Cancer Network. NCCN Clinical Practice Guideline in Oncology. B-cell lymphomas. Version 5.2022. July 12, 2022.
- 7. Wilson WH, Young RM, Schmitz R, et al. Targeting B cell receptor signaling with ibrutinib in diffuse large B cell lymphoma. Nat Med. 2015;21(8):922-6.
- 8. AbbVie Provides Update on Phase 3 Study of Ibrutinib (IMBRUVICA®) in Blood Cancer Diffuse Large B-Cell Lymphoma (DLBCL) and Ongoing Ibrutinib Clinical Program. Abbvie Press Release. July 2018. Available at: https://news.abbvie.com/news/abbvie-provides-update-on-phase-3-study-ibrutinib-imbruvica-in-blood-cancer-diffuse-large-b-cell-lymphoma-dlbcl-and-ongoing-ibrutinib-clinical-program.htm
- 9. Richardson PG, Bensinger WI, Huff CA, et al. Ibrutinib alone or with dexamethasone for relapsed or relapsed and refractory multiple myeloma: phase 2 trial results. Br J Haematol. 2018;180(6):821-830.
- 10. Jones, J., Andritsos, L., Kreitman, ert al. Efficacy and Safety of the Bruton Tyrosine Kinase Inhibitor Ibrutinib in Patients with Hairy Cell Leukemia: Stage 1 Results of a Phase 2 Study. Blood. 2016;128(22):1215.
- 11. Tam CS, Anderson MA, Pott C, et al. Ibrutinib plus Venetoclax for the Treatment of Mantle-Cell Lymphoma. N Engl J Med. 2018;378(13):1211-1223.
- 12. Grommes C, Pastore A, Palaskas N, et al. Ibrutinib Unmasks Critical Role of Bruton Tyrosine Kinase in Primary CNS Lymphoma. Cancer Discov. 2017;7(9):1018-1029.
- 13. Shanafelt TD, Wang XV, Kay NE, et al. Ibrutinib-Rituximab or Chemoimmunotherapy for Chronic Lymphocytic Leukemia. N Engl J Med. 2019;381(5):432-443.
- 14. Woyach JA, Ruppert AS, Heerema NA, et al. Ibrutinib Regimens versus Chemoimmunotherapy in Older Patients with Untreated CLL. N Engl J Med. 2018;379(26):2517-2528.
- 15. Carpenter PA, Kang HJ, Yoo Kh, et al. Ibrutinib Treatment of Pediatric Chronic Graft-versus-Host Disease: Primary Results from the Phase 1/2 iMAGINE Study. Transplant Cell Ther. 2022 Aug 28:S2666-6367(22)01589-5. doi: 10.1016/j.jtct.2022.08.021.

#### Policy Implementation/Update:

Action and Summary of Changes	
Removed specialist requirement from renewal criteria	
Updated QL table to allow coverage of suspension in all indications	02/2024



Following withdrawal of FDA approval: removed mantle cell lymphoma (MCL) from covered indications, added MCL in the not medically necessary uses section, removed marginal zone lymphoma (MZL) from experimental and investigational uses section, added marginal zone lymphoma (MZL) in the not medically necessary uses section, updated renewal section with standard policy renewal language requirements, updated supporting evidence, changed quantity limits for 140 mg tablets and capsules and 280 mg tablets to allow for MCL and MZL dosing, removed MCL and MZL from quantity limits table, removed 560 mg tablet formulation, changed initial authorization length from three to six months.	04/2023
Updated cGVHD for the age expansion for those aged 1 year or older. Added criteria for the new formulation approved (70mg/ml suspension) for use in pediatric patients. Added in related policy table.	10/2022
Removed initial criteria and moved MZL indication to investigational or not medically necessary uses section. Added supporting evidence for MCL indication and updated MCL investigational or not medically necessary uses section. Moved ibrutinib (Imbruvica) in combination with obinutuzumab in the setting of treatment naïve CLL/SLL to investigational or not medically necessary uses section.	01/2022
Addition of split-fill requirement. Included requirement the member has not progressed on a previous BTK inhibitor. Updated policy based on new indication in combination with rituximab for CLL/SLL as not medically necessary. Criteria for CLL/SLL updated to focus on diagnosis and mutation status over use in combination with other agents. Updated criteria for MCL and MZL to only be used as monotherapy. Removed toxicity renewal requirement and added disease stability renewal examples for GVHD patients.	06/2020
Updated criteria to policy format, specified combination therapy in CLL/SLL patients to be used in members without 17p deletion/TP53 mutation, addition of trial and failure of 140mg capsules prior to use of 140 mg or 280 mg tablets. In MCL, marginal zone lymphoma, and graft versus host disease, added more detail on type of prior therapy required. For Waldenström macroglobulinemia added use to be as monotherapy or with rituximab.	03/2019
Updated formatting, extended initial approval from 3 months to 6 months.	01/2018
Previous updates	08/2014 02/2015 04/2015 08/2017
Criteria created	02/2014



# idelalisib (Zydelig®)



Policy Type: PA/SP Pharmacy Coverage Policy: UMP168

#### **Description**

Idelalisib (Zydelig) is an orally administered PI3Kδ kinase inhibitor.

#### **Length of Authorization**

Initial: Six monthsRenewal: 12 months

#### **Quantity Limits**

<b>Product Name</b>	Dosage Form	Indication	Quantity Limit
idelalisib	100 mg tablets	Delegand Character transfer that a least	CO + alala + a/20 - da - a
(Zydelig)	150 mg tablets	Relapsed Chronic Lymphocytic Leukemia	60 tablets/30 days

#### **Initial Evaluation**

- I. Idelalisib (Zydelig) may be considered medically necessary when the following criteria are met:
  - A. Member is 18 years of age or older; AND
  - B. Medication is prescribed by, or in consultation with, an oncologist or hematologist; AND
  - C. A diagnosis of one of the following:
    - 1. Relapsed Chronic Lymphocytic Leukemia (CLL); AND
      - i. Documentation of use of at least one prior therapy; AND
      - ii. Use is in combination with rituximab; AND
      - iii. Will not be used with any other oncology therapy
- II. Idelalisib (Zydelig) is considered <u>investigational</u> when used for all other conditions, including but not limited to:
  - A. Relapsed Small Lymphocytic Lymphoma (SLL)
  - B. Relapsed Follicular B-cell non-Hodgkin Lymphoma (FL)
  - C. Idelalisib as monotherapy for the treatment of relapsed or refractory CLL/SLL
  - D. Use as treatment naïve or first line therapy for any indication
  - E. In combination with other medications for any indication outside of dual therapy with rituximab for the indication of relapsed CLL
  - F. Marginal zone lymphoma
  - G. Lymphoplasmacytic lymphoma with or without Waldenstrom's macroglobulinemia
  - H. Immunoglobulin M (IgM) associated primary amyloidosis
  - I. Hodgkin Lymphoma
  - J. Acute Lymphoblastic Leukemia
  - K. Non-Small Cell Lung Cancer



#### **Renewal Evaluation**

- Member has received a previous prior authorization approval for this agent through this health plan; AND
- II. Member is not continuing therapy based off being established on therapy through samples, manufacturer coupons, or otherwise. Initial policy criteria must be met for the member to qualify for renewal evaluation through this health plan; AND
- III. Member has exhibited improvement or stability of disease symptoms; AND
- IV. Member has a diagnosis of one of the following:
  - A. Relapsed Chronic Lymphocytic Leukemia (CLL); AND
    - 1. Use is in combination with rituximab

#### **Supporting Evidence**

- I. Safety and efficacy of idelalisib (Zydelig) has not been studied or established in the pediatric population.
- II. Treatment for CLL is a difficult to treat condition requiring consultation with an oncologist or hematologist.
- III. Idelalisib (Zydelig) was studied in a Phase III, randomized, double blind placebo controlled clinical trial in combination with rituximab in patients with relapsed chronic lymphocytic leukemia (CLL). Patients were given idelalisib (Zydelig) 150mg twice daily until disease progression or unacceptable toxicity. Nearly all patients had prior treatment with anti-CD20 monoclonal antibodies, and most patients also had prior treatment with bendamustine/rituximab, fludarabine/cyclophosphamide/rituximab, or rituximab monotherapy. Primary outcome was progression free survival and overall response rate with the median duration of response not reached.

#### **Investigational or Not Medically Necessary Uses**

- I. Relapsed Small Lymphocytic Lymphoma (SLL)
  - A. FDA accelerated approval was previously granted to idelalisib (Zydelig) for the treatment of SLL and FL based on results from a phase 2 clinical trial of patients with indolent Hodgkin lymphoma. Approval was contingent upon a positive confirmatory study, and this was not achieved. As the treatment landscape for FL and SLL has evolved, enrollment into the confirmatory study was an ongoing challenge. As a result, Gilead Sciences, Inc. notified the FDA of its decision to voluntarily withdraw these indications from the U.S. market.
  - B. Idelalisib (Zydelig) was studied in a Phase II, open label, single group clinical trial including patients with small lymphocytic leukemia (SLL) who had relapsed within six months following rituximab and an alkylating agent and had at least two prior treatments. The most common prior treatments included rituximab/cyclophosphamide/doxorubicin/vincristine/prednisone, fludarabine/cyclophosphamide/rituximab, and bendamustine/rituximab. Primary outcome was overall response rate with the median duration of response of 11.9 months.
- II. Relapsed Follicular B-cell non-Hodgkin Lymphoma (FL)



- A. FDA accelerated approval was previously granted to idelalisib (Zydelig) for the treatment of SLL and FL based on results from a phase 2 clinical trial of patients with indolent Hodgkin lymphoma. Approval was contingent upon a positive confirmatory study, and this was not achieved. As the treatment landscape for FL and SLL has evolved, enrollment into the confirmatory study was an ongoing challenge. As a result, Gilead Sciences, Inc. notified the FDA of its decision to voluntarily withdraw these indications from the U.S. market.
- B. Idelalisib (Zydelig) was studied in a single-arm study including patients with follicular B-cell non-Hodgkins lymphoma who had relapsed within 6 months following treatment with rituximab and an alkylating agent and had at least two prior treatments. Patients were given idelalisib (Zydelig) 150mg twice daily until disease progression or toxicity. The most common prior treatments included rituximab/cyclophosphamide/doxorubicin/vincristine/prednisone, rituximab/cyclophosphamide/vincristine/prednisone, and bendamustine/rituximab. Primary outcome was overall response rate with the median duration of response being not evaluable.
- III. Idelalisib as monotherapy for the treatment of relapsed or refractory CLL
  - A. Idelalisib (Zydelig) was not found to be beneficial as monotherapy or as first line in patients with CLL. Label does not support use as monotherapy.
- IV. Idelalisib (Zydelig) has not been FDA-approved, or sufficiently studied for safety and efficacy for the conditions or settings listed below:
  - A. Use as treatment naïve or first line therapy for any indication
  - B. In combination with other medications for any indication outside of dual therapy with rituximab for the indication of relapsed CLL.
  - C. Marginal zone lymphoma
  - D. Lymphoplasmacytic lymphoma with or without Waldenstrom's macroglobulinemia
  - E. Immunoglobulin M (IgM) associated primary amyloidosis
  - F. Hodgkin Lymphoma
  - G. Acute Lymphoblastic Leukemia
  - H. Non-Small Cell Lung Cancer

#### References

- 1. Zydelig (idelalisib) [prescribing information]. Gilead Science, Inc, Foster City(CA). February 2022
- 2. ClinicalTrials.gov. A Randomized, Double-Blind, Placebo-Controlled Study of Idelalisib in Combination With Rituximab for Previously Treated Chronic Lymphocytic Leukemia (CLL). NCT01539512.
- 3. ClinicalTrials.gov. Efficacy and Safety Study of Idelalisib in Participants With Indolent B-Cell Non-Hodgkin Lymphomas. NCT01282424.
- ClinicalTrials.gov. Efficacy and Safety Study of Idelalisib in Participants With Indolent B-Cell Non-Hodgkin Lymphomas. NCT01282424.
- 5. Gilead statement on Zydelig® U.S. indication for follicular lymphoma and small lymphocytic leukemia. News release. Gilead. January 18, 2022. https://bit.ly/3qEeRnn

#### **Policy Implementation/Update:**

Action and Summary of Changes	Date
Moved FL and SLL to E/I section following voluntary withdraw of these indications by the manufacturer.	03/2022
Policy updated to require use of one prior therapy for CLL; removed history of toxic epidermal necrolysis	02/2020

11/2014 Previous reviews



### IDH Inhibitors



Policy Type: PA/SP Pharmacy Coverage Policy: UMP123

### Split Fill Management\* (applies to olutasidenib [Rezlidhia] and ivosidenib [Tibsovo] only)

#### **Description**

Ivosidenib (Tibsovo) and olutasidenib (Rezlidhia) inhibit the isocitrate dehydrogenase 1 (IDH-1) enzyme, limitingthe proliferation of the 2-HG oncometabolite, a competitive inhibitor of the normal metabolite, and promotes cell differentiation. Enasidenib (Idhifa) inhibits isocitrate dehydrogenase 2 (IDH-2), specifically targets IDH-2 variants mutant R140Q, R172S, and R172K to decrease 2-hydroxyglutarate (2-HG) levels and induce myeloid differentiation; thereby, reducing blast counts and increasing mature myeloid cell percentage. Vorasidenib (Voranigo) is a dual inhibitor of both IDH-1 and IDH-2.

#### **Length of Authorization**

- Initial:
  - o enasidenib (Idhifa): Six months
  - o ivosidenib (Tibsovo) and olutasidenib (Rezlidhia): Six months; Split fill first three months
  - o vorasidenib (Voranigo): 12 months
- Renewal: 12 months

#### **Quantity Limits**

Product Name	Indication	Dosage Form	Quantity Limit	
enasidenib	Acute myeloid leukemia,	50 mg tablets	30 tablets/30 days	
(Idhifa)	relapsed/refractory	100 mg tablets		
	Acute myeloid leukemia,			
	relapsed/refractory			
	Acute myeloid leukemia, newly		60 capsules/30 days	
ivosidenib	diagnosed			
(Tibsovo)	Cholangiocarcinoma, advanced/	250 mg capsule		
	metastatic			
	Myelodysplastic syndromes,			
	relapsed/refractory			
olutasidenib	Acute myeloid leukemia,	150 mg capsule	60 capsules/30 days	
(Rezlidhia)	relapsed/refractory	130 mg capsule	oo capsules/ 50 days	
vorasidenib	Grade 2 IDH-mutant diffuse glioma	40 mg tablet	30 tablets/30 days	
(Voranigo)	(i.e., oligodendroglioma or	10	CO toblete/20 days	
(1010111180)	astrocytoma)	10 mg tablet	60 tablets/30 days	



#### **Initial Evaluation**

- I. Enasidenib (Idhifa), ivosidenib (Tibsovo), olutasidenib (Rezlidhia), and vorasidenib (Voranigo) may be considered medically necessary when the following criteria are met:
  - A. Member is 18 years of age or older; **OR**
  - B. Member is 12 years of age or older; AND
    - 1. Request is for vorasidenib (Voranigo); AND
  - C. Medication is prescribed by, or in consultation with, an oncologist or hematologist; AND
  - D. The member has not previously progressed on or after an isocitrate dehydrogenase (IDH) inhibitor [e.g., ivosidenib (Tibsovo), olutasidenib (Rezlidhia), enasidenib (Idhifa), vorasidenib (Voranigo)]; **AND**
  - E. A diagnosis of one of the following:
    - 1. Relapsed or refractory acute myeloid leukemia (AML); AND
      - a. Medication will not be used in combination with other oncologic agents (i.e., as monotherapy); **AND**
      - b. Treatment with <u>one</u> of the following has been ineffective, or not tolerated unless both are contraindicated:
        - i. Systemic chemotherapy; **OR**
        - ii. Allogenic hematopoietic stem cell transplant; AND
      - Presence of IDH-1 mutation as detected by an FDA-approved test is documented; AND
        - i. Request is for ivosidenib (Tibsovo) or olutasidenib (Rezlidhia); OR
      - **d.** Presence of IDH-2 mutation as detected by an FDA-approved test is documented; **AND** 
        - i. Request is for enasidenib (Idhifa); **OR**

#### 2. Newly diagnosed AML; AND

- i. Presence of IDH-1 mutation as detected by an FDA-approved test; AND
- ii. Member is 75 years of age or older; **OR**
- iii. Provider attests that the member has comorbidities that preclude intensive induction chemotherapy (e.g., baseline Eastern Cooperative Oncology Group performance status of ≥ 2, severe cardiac or pulmonary disease, hepatic impairment with bilirubin >1.5 times the upper limit of normal, or creatine clearance <45 mL/min); AND
- iv. Request is for ivosidenib (Tibsovo); AND
  - a. Treatment will <u>not</u> be used in combination with other oncologic agents (i.e., as monotherapy); **OR**
  - Treatment will be used in combination with injectable azacitidine;
     OR

#### 3. Locally advanced or metastatic cholangiocarcinoma; AND

- i. Request is for ivosidenib (Tibsovo); AND
- ii. Ivosidenib (Tibsovo) will not be used in combination with other oncologic agents (i.e., as monotherapy); **AND**
- iii. Provider attests that the member is not a candidate for surgery (i.e., unresectable cholangiocarcinoma); **AND**
- iv. Presence of IDH-1 mutation as detected by an FDA-approved test; AND
- v. Member has had disease progression on, or after, at least one systemic therapy (e.g., gemcitabine, or 5-fluorouracil); **OR**
- 4. Relapsed or refractory myelodysplastic syndromes (MDS); AND



- i. Request is for ivosidenib (Tibsovo); AND
- ii. Ivosidenib (Tibsovo) will not be used in combination with other oncologic agents (i.e., as monotherapy); **AND**
- iii. Documentation of IDH-1 mutation as detected by an FDA-approved test;

  AND
- iv. Member has had disease progression on, or after, at least one systemic therapy (e.g., azacitidine, decitabine, cedazuridine, lenalidomide); **AND**
- v. Attestation member is not eligible for currently enrolling clinical trials; **OR**

#### 5. IDH-mutant diffuse glioma; AND

- i. Request is for vorasidenib (Voranigo); AND
- ii. Documentation of an IDH1 or IDH2 mutation; AND
- iii. Documentation member has Grade 2 astrocytoma (without 1p/19q codeletion); **OR** 
  - a. Documentation member has Grade 2 oligodendroglioma (1p/19q-codeleted); **AND**
- iv. Member has residual or recurrent tumor after surgery including biopsy, sub-total resection, or gross total resection; **AND**
- v. Provider attestation of a Karnofsky performance status (KPS) of greater than or equal to 60 (i.e., able to live at home and care for most personal needs with varying amounts of assistance); **AND**
- vi. Member has <u>not</u> undergone treatments with prior anticancer therapies (e.g., radiation therapy, chemotherapy) for the treatment of glioma.
- II. Enasidenib (Idhifa), ivosidenib (Tibsovo), olutasidenib (Rezlidhia), and/or vorasidenib (Voranigo) are considered <u>investigational</u> when used for all other conditions, including but <u>not limited to</u>:
  - A. When used in combination with oncology therapies not specifically detailed above
  - B. Advanced cholangiocarcinoma without IDH-1 mutation
  - C. Chondrosarcomas
  - D. Myelodysplastic Syndrome (MDS) (therapies other than ivosidenib (Tibsovo))
  - E. Vorasidenib (Voranigo) used in those with a poor performance status (Karnofsky PS <60)
  - F. Recurrent or Progressive Enhancing IDH-1 Mutant Glioma following treatment with other anti-cancer therapies (e.g., radiation therapy, chemotherapy)
  - G. Acute myeloid leukemia (newly diagnosed or relapsed/refractory)
  - H. IDH-mutant Grade 3 diffuse glioma

#### **Renewal Evaluation**

- I. Member has received a previous prior authorization approval for this agent through this health plan or has been established on therapy from a previous health plan; **AND**
- II. Member is not continuing therapy based off being established on therapy through samples, manufacturer coupons, or otherwise. If they have, initial policy criteria must be met for the member to qualify for renewal evaluation through this health plan; **AND**
- III. Member has exhibited improvement or stability of disease symptoms (e.g., became independent of red blood cell and platelet transfusion, exhibited tumor response, no new T2 or FLAIR abnormalities, no new enhancement, stability of Karnofsky performance status)



#### **Supporting Evidence**

- Efficacy and safety of enasidenib (Idhifa), olutasidenib (Rezlidhia), and Ivosidenib (Tibsovo) has
  not been studied in the pediatric population. Current FDA approvals for these agents are limited
  to adult members.
- II. Diagnosis and management of acute myeloid leukemia, myelodysplastic syndromes, cholangiocarcinomas, and gliomas require detailed clinical examination in combination with advanced testing such as MRI, EEG, and genetic screening (e.g., IDH-1 mutation). Given the complexities of diagnosis and treatment of these conditions, supervision of treatment by a hematologist or an oncologist is required.

#### Enasidenib (Idhifa):

- I. Enasidenib (Idhifa) was studied in a Phase I/II open-label, single-arm, multicenter, two-cohort clinical trial in patients who have a diagnosis of relapsed/refractory acute myeloid leukemia (AML) and IDH2 mutation. The study was conducted in 3 parts: (1) Phase 1 dose escalation, (2) Phase 1 expansion, and (3) Phase 2 expansion. Cohort 1 (dose-escalation): patients receiving enasidenib (Idhifa) 50mg to 650mg. Cohort 2 (Phase 1 & phase 2 expansion): patients receiving enasidenib (Idhifa) 100mg daily. The primary outcome measure of the study was to determine the safety and maximum tolerated dose (MTD) of enasidenib (Idhifa). In the phase I/II study, enasidenib (Idhifa) demonstrated that the MTD was not reached at doses of up to 650mg daily and 26.1% of all patients in the study had treatment-related serious adverse events.
- II. In the most recent Phase 2 expansion data, the secondary outcome measures were reported for patients who were taking enasidenib (Idhifa) 100mg daily, which included: a complete response (CR) of 20.1%, a median time to CR of 3.7 months, and the median duration of response for patients who achieved CR was 8.8 months.
- III. The National Comprehensive Cancer Network (NCCN) Guidelines preferred therapies for the treatment of recurrent/relapse AML include the following: clinical trial, systemic chemotherapy, or allogenic hematopoietic stem cell transplant.

#### Ivosidenib (Tibsovo):

- I. Ivosidenib (Tibsovo) was studied in an open-label, single-arm, multicenter clinical trial in 174 adult patients with relapsed or refractory AML with an IDH-1 mutation. In this trial, the primary objectives were to assess the safety, maximum tolerated dose, and the recommended phase 2 dose of ivosidenib (Tibsovo) in patients with secondary, or later, relapse. Patients included in the trial had a relapse after stem-cell transplantation, had disease that was refractory to induction or reinduction chemotherapy, or had a relapse less than 12 months after initial therapy. Ivosidenib (Tibsovo) was approved in the setting of relapsed and refractory AML based on the following results: the rate of complete remission or complete remission with partial hematologic recovery was 30.4% (95% confidence interval [CI], 22.5 to 39.3), the rate of complete remission was 21.6% (95% CI, 14.7 to 29.8), and the overall response rate was 41.6% (95% CI, 32.9 to 50.8). Of note, 12% of the patients went on to stem cell transplantation following ivosidenib (Tibsovo) treatment and 15.1% of the patients died due to disease progression and complication of underlying disease (e.g., infection, respiratory failure, hemorrhage).
  - Ivosidenib (Tibsovo) was studied in an open-label, single-arm, multicenter clinical trial in 28 adult patients with newly diagnosed AML that have an IDH-1 mutation. In this trial, the eligible population included patients who were age 75 years or older or who had comorbidities that precluded the use of intensive induction chemotherapy (ECOG performance ≥2, severe cardiac or pulmonary disease, hepatic impairment with bilirubin > 1.5 times the upper limit of normal, or CrCL <45 mL/min). In this trial, the efficacy was determined by the rate of complete remission (CR) or</p>

- complete remission with partial hematologic recovery (CRh), the duration of CR+CRh, and the rate of conversion from transfusion dependence to transfusion independence. Ivosidenib (Tibsovo) was granted FDA-approval as first-line therapy for AML patients with IDH-1 mutation, aged 75 years or above, or whose present comorbidities preclude the use of intensive induction chemotherapy. This approval was based on the following results: CR + CRh rate was 42.4% (95% confidence interval [CI], 25.5-60.8%) and 41.2% became independent of red blood cell (RBC) and platelet transfusion during any 56-day post-baseline period. Of note, 7% of the patients went on to stem cell transplantation following ivosidenib (Tibsovo) treatment.
- II. Efficacy and safety of combination ivosidenib (Tibsovo) and azacitidine was studied in a doubleblind, randomized, placebo controlled, Phase 3 (AGILE) clinical trial. Adult participants (N=146) with newly diagnosed AML, confirmed IDH-1 mutations who were age 75 years or older or who had comorbidities that precluded the use of intensive induction chemotherapy were included in the study population. Patients were randomized 1:1 to ivosidenib (Tibsovo) plus azacitidine or placebo plus azacitidine. The trial ended early per an observation of the difference in number of deaths favoring ivosidenib (Tibsovo) and azacitidine arm – concluding the trial prior to enrolling the number needed for its power calculation. The primary outcome measure was progression event-survival reported as a hazard ratio of 0.33 (95% confidence interval [CI], 0.16 to 0.69; p= 0.002]. Median event-free survival was 0.03 months in both the treatment and placebo arms as more than half the patients in each arm did not have complete remission by week 24. Secondary endpoints included the rate of complete remission (CR) or complete remission with partial hematologic recovery (CRh) was 53% (95% CI, 41 to 65) in the treatment arm compared to 18% (95% CI, 10 to 28) in the placebo arm. Complete response (CR) was 47% (95% CI, 35 to 59) to 15% (95% CI, 8 to 25) respectively and the objective response rate was 62% (95% CI, 50 to 74) to 19% (95% CI, 11 to 30; p< 0.001). Median overall survival on the basis of 74 deaths was 24 months in the treatment arm (95% CI, 11.3 to 34.1) compared to 7.9 months (95% CI, 4.1 to 11.3) in the placebo arm HR 0.44; 95% CI, 0.27 to 0.73; P = 0.001). Together the combination ivosidenib (Tibsovo) + azacitidine provided a significantly better CR rate as compared to placebo + azacitidine. Additionally, combination therapy provided a favorable risk reduction in both PFS and OS indicating efficacy in the newly diagnosed AML population.
  - Though the AGILE study did not compare ivosidenib (Tibsovo) monotherapy to combination therapy with azacitidine indirect comparisons between ivosidenib (Tibsovo) monotherapy and ivosidenib (Tibsovo) + azacitidine combination therapy can be made. Combination therapy showed an increase in CR rates between the two trials [28.6% to 47% respectively]. Complete response (CR) is the first goal of AML induction chemotherapy. With a noted increase in reported CR rates in combination and monotherapy trials it can be assumed with moderate confidence that combination ivosidenib (Tibsovo) + azacitidine provides a clinically meaningful benefit as compared to monotherapy alone.
- III. Efficacy and safety of ivosidenib (Tibsovo) for the treatment of cholangiocarcinoma was evaluated in a double-blind, placebo-controlled, phase 3 (ClarIDHy) clinical trial. Adult participants (N=185), who had advanced or metastatic unresectable cholangiocarcinoma with documented IDH-1 mutation, and who had progressed on or after at least one systemic therapy consisting of gemcitabine or 5-fluorouracil were included. This trial included a one-way crossover allowing the patients randomized to placebo arm to crossover to receive ivosidenib (Tibsovo) upon progression. Although the crossover population was included for the calculation of overall survival (OS) data, primary outcome (progression-free survival (PFS)) only included initially

randomized population (ITT analysis). After a median follow-up of 6.9 months, ivosidenib (Tibsovo) exhibited statistically significant improvement in PFS: 2.7 months versus 1.4 months for placebo arm (HR 0.37; 95% CI 0.25 to 0.54; p<0.0001). Additionally median OS at data cut-off was 10.8 months (7.7, 17.6) with ivodesinib (Tibsovo) as compared to 9.7 months (4.8, 12.1) with placebo (HR 0.69; 95% CI 0.44, 1.10; p 0.06). Although not statistically significant, in presence of significant primary outcome (PFS), the OS data provided indication of survival benefit with ivosidenib (Tibsovo). Additionally, treatment with ivosidenib (Tibsovo) also indicated improvement in quality of life parameters (QoL) upon comparing the patient answered questionnaires at cycle 2 of treatment versus cycle.

- During ClarIDHy clinical trial, 30% patients, who were on ivosidenib (Tibsovo), reported serious (≥ grade 3) adverse reactions, which included hyperbilirubinaemia, jaundice cholestatic, ECG QT prolonged, and pleural effusion. No additional concerning safety signals were noted during this clinical trial when compared to previous trials for AML. Treatment related dose reduction rates were 3%, treatment discontinuation rate 6%, and dose interruption rate 29%, respectively. Among the 78 deaths (49 in the treatment arm) reported during the trial, none were ascribed as treatment-emergent.
- NCCN Guideline preferred first-line systemic therapies for the treatment of hepatobiliary cancer include surgical resection followed by adjuvant chemotherapy (e.g., capecitabine, 5-fluorouracil (5FU), cisplatin). For non-resectable metastatic biliary tract cancer, first-line gemcitabine in combination with cisplatin is preferred regimen (category 1). 5FU, FOLFOX, FOLFIRI may serve as subsequent-line therapies.
- IV. Ivosidenib (Tibsovo) was studied in an ongoing Phase 1, open-label, single-arm, multicenter clinical trial of 18 adult patients with relapsed or refractory MDS with a susceptible IDH-1 mutation as detected by an FDA-approved test. Patients had a median age of 74 (range 61-84) and were treatment experienced, with chemotherapy (17% intensive chemotherapy vs 83% non-intensive chemotherapy). At the data cutoff, a CR of 38.9% was achieved with a median time to CR of 1.9 months (1.0 to 5.6 months). The median follow-up was 27.1 months (3.7 to 88.7 months) and median duration of exposure to ivosidenib (Tibsovo) was 8.3 months (3.3 to 78.8 months). Of the nine patients who were dependent on transfusions prior to initiation of therapy 6 (67%) became independent to RBC and platelet transfusions during the 56 days post-baseline.
  - Fourteen patients (74%) were exposed to ivosidenib (Tibsovo for at least 6 months and 8 patients (42%) were exposed for at least 1 year. Serious adverse reactions in ≥ 5% included differentiation syndrome (11%), fatigue (5%), and rash (5%).
  - NCCN guidelines currently recommend allo-HSCT, HMA-based therapies, high intensity chemo (induction), and clinical trial as standard therapies for MDS dependent on a patients IPSS-R score. For those who are progress or fail to respond Tibsovo (ivosidenib) is guideline recommended as a treatment option (Category 2A) for those with IDH1 mutation.

#### Olutasidenib (Rezlidhia):

- I. The clinical program for olutasidenib (Rezlidhia) studied this agent as a monotherapy for the treatment of R/R AML. Participants in the clinical trial did not have previous treatment exposure to another IDH1 inhibitor (e.g., ivosidenib (Tibsovo)). At this time, the efficacy of olutasidenib (Rezlidhia) for patients, who have progressed on or after ivosidenib (Tibsovo) is unknown.
- II. Federal Drug Administration (FDA) approval of olutasidenib (Rezlidhia) was based on an ongoing open-label, single-arm, phase 1/2 clinical trial (Study 2102-HEM-101). Subjects (N= 147) with R/R AML and confirmed IDH1 mutation were given olutasidenib (Rezlidhia) 150 mg twice daily. The

- majority of patients had intermediate to poor cytogenetic risk and were experiencing first or second relapse with 31% patients being primary refractory. Twelve percent of patients had a history of HSCT. The efficacy of olutasidenib (Rezlidhia) was assessed based on the rate of complete remission (CR), complete remission with partial hematological recovery (CRh), and the duration of CR+CRh after a median follow-up duration of 10.2 months. Thirty-fice percent of trial participants reported a combined CR + CRh with 32% achieving CR at the end of treatment exposure. Median duration of combined response was reported to be 25.9 months.
- III. Additionally, among the 86 patients who were dependent on red blood cell (RBC) and/or platelet transfusions at baseline, 29 (34%) became independent of RBC and platelet transfusions during any time in the 56-day post-baseline period. Of the 61 patients who were transfusion independent at baseline, 39 (64%) remained transfusion independent during any 56-day post-baseline period. Given the exchange between transfusion dependence and independence, the direct effect upon conversion to transfusion independence as a result of olutasidenib (Rezlidhia) remains uncertain.
- IV. Limitations of the clinical trial for olutasidenib (Rezlidhia) include the lack of a comparator, open-label study design, and lack of clinically meaningful outcomes. Although CR is an objective measure and can indicate an effective response to therapy, it remains shy of accurately predicting long-term prognosis and survival outcomes in AML. For newly diagnosed AML, CR following induction therapy has been associated with overall survival (OS) benefits. However, in the setting of R/R AML, morphologic and hematologic thresholds that define CR may be only indirect predictors of adequate response depth. Complete response (CR) remains an imperfect proxy for key long-term mortality outcomes. The quality of evidence is considered low due to the observational nature of the trial. Additionally, the efficacy of olutasidenib (Rezlidhia) in comparison with, or after, progression on ivosidenib (Tibsovo), remains unknown.
- V. During clinical trial, serious adverse events (AE) occurred in 25% of patients on therapy, which included differentiation syndrome (9%) and transaminitis (6%). The most common (≥20%) AE included nausea (38%), fatigue (36%), edema (18%), arthralgia (28%), and leukocytosis (25%). Olutasidenib (Rezlidhia) therapy led to 32% dose interruptions due to AE, 11% dose reductions, and 8% permanent discontinuation of the therapy. Differentiation syndrome is a unique adverse effect of IDH inhibitors, which affected 16% of trial subjects within day one or 18 months of therapy and accounted for one death. The prescribing information for olutasidenib (Rezlidhia) includes boxed warnings regarding the risk of fatal differentiation syndrome and additional warning of hepatotoxicity. At this time, the real-world safety profile of olutasidenib (Rezlidhia) remains largely unknown.
- VI. The NCCN guidelines for the treatment of AML recommend olutasidenib (Rezlidhia) for the treatment of R/R AML (Category 2A recommendation). Olutasidenib (Rezlidhia) may be considered an alternative to ivosidenib (Tibsovo). The current clinical data for olutasidenib (Rezlidhia) does not provide evidence of the superiority of this drug as compared to ivosidenib (Tibsovo). At this time, weighing in the evidence of efficacy, safety, cost and net health benefits, ivosidenib (Tibsovo) and olutasidenib (Rezlidhia) may be considered comparable treatment options for R/R AML.

#### Vorasidenib (Voranigo)

I. Efficacy and safety of vorasidenib (Voranigo) has not been studied in the pediatric population younger than 16 years old. However, there is access to vorasidenib (Voranigo) via an expanded access program for those aged 12 years and older. FDA approval for this agent is in patients ≥12

Washington State Rx Services is administered by

- years old on the basis of additional population pharmacokinetic data demonstrating that age had no clinically meaningful effect on the pharmacokinetics of vorasidenib (Voranigo).
- II. The INDIGO clinical program studied vorasidenib (Voranigo) as a monotherapy for the treatment of Grade 2 IDH-mutant diffuse glioma (i.e., oligodendroglioma or astrocytoma). Participants in the clinical trial did not have any prior exposure to other anticancer agents for glioma.
- III. Vorasidenib (Voranigo) was studied in a Phase 3, double-blind, placebo-controlled trial of 331 patients with IDH mutated residual or recurrent histologically confirmed Grade 2 oligodendroglioma or astrocytoma. All patients underwent surgery and had a measurable non-enhancing target lesion. Those with other prior anti-cancer treatments, including corticosteroids, were excluded.
  - Gliomas that have a mutation in IDH1 or IDH2 and an unbalanced translocation between chromosomes 1 and 19 (1p/19q-codeleted) are defined as oligodendrogliomas, whereas IDH-mutant gliomas without 1p/19q codeletion are defined as astrocytomas.
- IV. All participants in the INDIGO trial were required to have a Karnofsky performance status (KPS) score of at least 80 (0-100 with lower scores indicating greater disability). NCCN guidelines recommend those with a score greater than, or equal to, 60 as eligible for watchful waiting. A score of less than 60 indicates poor performance status where watchful waiting is not indicated. Use of vorasidenib (Voranigo) outside of a population with good performance status has not been evaluated in clinical trials.
- V. The trial population had a slight male majority (1.3:1), with age ranging from 16 to 71 years (median ~40 years). More than half of patients (53%) had Karnofsky performance status of 100 at baseline, indicating no signs or symptoms of disease. Most patients were IDH1 positive (95%), while a minority were IDH2 positive (5%), and the most common IDH1 mutation was R132H (86%), oligodendroglioma (52%), and astrocytoma (48%). All patients had undergone brain tumor surgery previously, with 21.5% of the patients having undergone two or more tumor surgeries before enrollment. The median interval between the last glioma surgery and randomization was 2.4 years.
- VI. Patients were randomized 1:1 to vorasidenib (Voranigo) or placebo. The trial ended early per an observation of vorasidenib (Voranigo) demonstrating a benefit compared to placebo. The primary outcome measure was progression free survival (PFS) 27.7 months (17.0 to NE) vorasidenib (Voranigo) compared to placebo 11.1 months (11.0 to 13.7) [HR 0.39 (95% CI, 0.27 to 0.56; P<0.001)]. Key secondary endpoints included time to next intervention (TTNI) which was not reached for the vorasidenib (Voranigo) arm as compared to 17.8 months for placebo [HR 0.26 (95% CI, 0.15 to 0.43; P<0.001)].
- VII. The results of the INDIGO clinical trial showed vorasidenib (Voranigo) significantly improved both imaging-based PFS, as compared with placebo, among patients who were considered to be candidates for watchful waiting. Progression free survival (PFS) and TTNI endpoints reported statistically significant differences in favor of vorasidenib (Voranigo). Time to next intervention (TTNI) has not been reached for the vorasidenib (Voranigo) group, though the proportion of patients not requiring next intervention at 24 months showed a stark difference between the treatment groups with 83.4% of patients in the vorasidenib (Voranigo) arm not requiring next therapy as compared to 27% of the placebo arm. Additionally, overall response was also in favor of vorasidenib (Voranigo). However, the number of patients achieving a partial or minor response were low and those achieving stable disease were comparable, 82.7% vs 88.3% in the vorasidineb (Voranigo) and placebo groups respectively.
- VIII. Patients with diffuse LGG may have image-based progression (<25% increase of the lesion) but choose to continue therapy in the absence of symptoms of clinical deterioration. Continued use

of vorasidineb (Voranigo) in the presence of imaged-based progression may be clinically appropriate when clinical symptoms are stabilized. Clinical judgement should be exercised.

- Progression per RANO-LGG is defined as any of the following: (1) development of new lesions or increase of enhancement (radiological evidence of malignant transformation); (2) a 25% increase of the T2 or FLAIR non-enhancing lesion on stable or increasing doses of corticosteroids compared with baseline scan or best response after initiation of therapy, not attributable to radiation effect or to comorbid events; (3) definite clinical deterioration not attributable to other causes apart from the tumor, or decrease in corticosteroid dose; or (4) failure to return for evaluation because of death or deteriorating condition, unless caused by documented non-related disorders.
- The present RANO criteria for high-grade glioma that are recommended for a
  definition of clinical deterioration are a decrease in the Karnofsky performance
  score (KPS) from 100 or 90 to 70 or less, a decrease in KPS of at least 20 from 80 or
  less, or a decrease in KPS from any baseline to 50 or less, for at least 7 days. These
  definitions may be extrapolated to low-grade gliomas to assess the efficacy of
  therapy and progression to clinical deterioration.

#### **Investigational or Not Medically Necessary Uses**

- I. Enasidenib (Idhifa), ivosidenib (Tibsovo), olutasidenib (Rezlidhia), or vorasidenib (Voranigo) used in combination with oncology therapies not specifically detailed above
  - A. Current clinical trial data leading to FDA approval are in the monotherapy setting [with the exception of ivosidenib (Tibsovo) in combination with azacitidine]. Safety and efficacy have not been established for specific combination regimens.
  - B. Olutasidenib (Rezlidhia) is currently being investigated in ongoing clinical trials in the settings of newly diagnosed AML, for the treatment of R/R AML in combination with hypomethylating agents (e.g., azacitidine), and for the treatment of myelodysplastic syndrome (MDS). However, clinical data from these trials are not available as of February 2023, and robust conclusions cannot be drawn with respect to potential of olutasidenib (Rezlidhia) as a treatment for these conditions.
  - C. Vorasidenib (Voranigo) is currently being investigated in ongoing clinical trials in combination with pembrolizumab (Keytruda) for the treatment of recurrent or progressive Grade 2 or Grade 3 IDHm gliomas following prior treatment with chemotherapy, radiation or both. Additionally, vorasidenib (Voranigo) in combination with temozolomide is under investigation for the treatment of Grade 2, 3 or 4 IDHm gliomas. However, trial results are not available as of October 2024 and safety and efficacy has not been established for use in these specific combination regimens.
- II. Advanced cholangiocarcinoma without IDH-1 mutation
  - A. Ivosidenib (Tibsovo) has received FDA approval in the setting of advanced cholangiocarcinoma with IDH-1 mutations. Efficacy and safety of this drug has not been established in the absence of IDH-1 mutations. Additionally, enasidenib (Idhifa) has not been sufficiently studied and is not FDA-approved for the treatment of cholangiocarcinoma.
- III. Chondrosarcomas
  - A. Clinical trials currently ongoing and limited to proof-of-concept.
- IV. Myelodysplastic Syndrome (MDS) (therapies other than ivosidenib (Tibsovo))



- A. Current clinical trials are being conducted in patients with myelodysplastic syndrome (MDS). There is currently insufficient evidence to support the safety and efficacy of enasidenib (Idhifa) and olutasidenib (Rezlidhia) for the treatment of MDS.
- V. Vorasidenib (Voranigo) used in those with a poor performance status (Karnofsky PS <60)
  - A. All participants in the INDIGO trial were required to have a Karnofsky performance status score of at least 80 (0-100 with lower scores indicating greater disability). NCCN guidelines recommend those with a score greater than or equal to 60 as eligible for watchful waiting. A score of less than 60 indicates poor performance status where watchful waiting is not indicated per NCCN recommendations. Use of vorasidenib (Voranigo) outside of a population with good performance status has not been evaluated in clinical trials.
- VI. Recurrent or Progressive Enhancing IDH-1 Mutant Glioma following treatment with other anticancer therapies
  - A. Clinical trials are being conducted in patients with grade 2 or 3 astrocytoma having received prior treatment with chemotherapy, radiation, or both. There is currently insufficient evidence to support the safety and efficacy of Vorasidenib (Voranigo) for the treatment of recurrent or progressive disease following treatment with other anti-cancer therapies.
- VII. Acute myeloid leukemia (newly diagnosed or relapsed/refractory)
  - A. Clinical trials are being conducted in patients with newly diagnosed AML and R/R AML. There is currently insufficient evidence to support the safety and efficacy of Vorasidenib (Voranigo) for the treatment of AML.
- VIII. IDH-mutant Grade 3 diffuse glioma
  - A. There is currently insufficient evidence to support the safety and efficacy of Vorasidenib (Voranigo) for the treatment of Grade 3 diffuse gliomas. Use of vorasidenib (Voranigo) outside of a population with Grade 2 disease has not been studied.

#### References

- 1. Tibsovo [prescribing information]. Cambridge, MA: Agios Pharmaceuticals, Inc.; October 2023.
- 2. Idhifa [package insert]. Cambridge, MA: Agios Pharmaceuticals & Celgene Corporation; December 2023.
- 3. DiNardo C, Stein EM, Botton S, et al. Durable Remssions with Ivosidenib in *IDH1*-mutated Relapsed or Refractory AML. *N Engl J Med.* 2018 June: 378:2386-2398. DOI: 10.1056/NEJMoa1716984
- 4. Roboz GJ, DiNardo CD, Stein EM, et al. Ivosidenib induces deep durable remission in patients with newly diagnosed *IDH1*-mutant acute myeloid leukemia. Blood. 2019; blood.2019002140. DOI:10.1182/blood.2019002140
- 5. Abou-Alfa GK, Macarulla T, Javle MM, et al. Ivosidenib in IDH1-mutant, chemotherapy-refractory cholangiocarcinoma (ClarIDHy): a multicentre, randomised, double-blind, placebo-controlled, phase 3 study. Lancet Oncol. 2020 Jun;21(6):796-807.
- 6. National Comprehensive Cancer Network. Hepatobilliary cancer (Version 4.2021). NCCN. August 26, 2021.
- 7. Montesinos P, Recher C, Vives S, et al. Ivosidenib and Azacitidine in IDH1-Mutated Acute Myeloid Leukemia. N Engl J Med. 2022;386(16):1519-1531. doi:10.1056/NEJMoa2117344.
- 8. Olutasidenib (Rezlidhia) Package Insert. Forma Therapeutics, December 2022.
- Watts JM, Baer MR, et al. Olutasidenib alone or with azacitidine in IDH1-mutated acute myeloid leukemia and myelodysplastic syndrome: phase 1 results of a phase 1/2 trial. Lancet Haematol. 2022 Nov 9:S2352-3026(22)00292-7.

<sup>\*</sup> The Moda Split Fill program is a physician-centric, patient engagement program intended to provide enhanced patient and physician support while accomplishing the goals of minimizing waste and avoiding incremental healthcare costs due to medication intolerance and unexpected change or termination of therapy regimen. Under the Split Fill program, the identified medications are programmed for fills of up to a 14 or 15-day supply for the duration of the first three months (86 or 90 days) of therapy. This program affords additional interactions with a specialty pharmacist, allowing more frequent assessments of side effects and barriers to adherence. Each fill is administered at half of the member cost-share, thereby reducing the economic burden if they must discontinue therapy mid-month.

- De Botton S, Yee KWL, et al. Effect of olutasidenib (FT-2102) on complete remission in patients with relapsed/ refractory (R/R) mIDH1 AML: Results from a planned interim analysis of a phase 2 clinical trial. ASCO 2021 conference abstract. J Clin Oncol, 2021 39 (15) 7006.
- 11. National Comprehensive Cancer Network. Acute Myeloid Leukemia. NCCN. V 3.2022; January 12, 2023. Accessed February 6, 2023. <a href="https://www.nccn.org/professionals/physiciangls/pdf/aml.pdf">https://www.nccn.org/professionals/physiciangls/pdf/aml.pdf</a>.
- 12. National Comprehensive Cancer Network. Myelodysplastic Syndromes. NCCN. V 3.2023; November 10, 2023. Accessed December 8,2023. <a href="https://www.nccn.org/professionals/physician\_gls/pdf/mds.pdf">https://www.nccn.org/professionals/physician\_gls/pdf/mds.pdf</a>
- 13. Mellinghoff IK, van den Bent MJ, Blumenthal DT, et al. Vorasidenib in IDH1- or IDH2-Mutant Low-Grade Glioma. *N Engl J Med*. 2023;389(7):589-601. doi:10.1056/NEJMoa2304194
- 14. National Comprehensive Cancer Network. Central Nervous System Cancers (Version 3.2024). NCCN. September 30, 2024. Accessed October 15, 2024. <a href="mailto:cns.rg">cns.pdf (nccn.org)</a>
- 15. van den Bent MJ, Wefel JS, Schiff D, et al. Response assessment in neuro-oncology (a report of the RANO group): assessment of outcome in trials of diffuse low-grade gliomas. *Lancet Oncol*. 2011;12(6):583-593.
- 16. Voranigo. Package insert. Servier Pharmaceuticals LLC; 2024.
- 17. Classification and pathologic diagnosis of gliomas, glioneuronal tumors, and neuronal tumors. UpToDate. Wolters Kluwer Health, Inc. Riverwoods, IL. Accessed July 17, 2024. https://www-uptodate-com
- 18. Clinical features, diagnosis, and pathology of IDH-mutant, 1p/19q-codeleted oligodendrogliomas. UpToDate. Wolters Kluwer Health, Inc. Riverwoods, IL. Accessed July 17, 2024. <a href="https://www-uptodate-com">https://www-uptodate-com</a>
- 19. Treatment and prognosis of IDH-mutant astrocytomas in adults. UpToDate. Wolters Kluwer Health, Inc. Riverwoods, IL. Accessed July 17, 2024. <a href="https://www-uptodate-com">https://www-uptodate-com</a>
- 20. Treatment and prognosis of IDH-mutant, 1p/19q-codeleted oligodendrogliomas in adults. UpToDate. Wolters Kluwer Health, Inc. Riverwoods, IL. Accessed July 17, 2024. https://www-uptodate-com

#### **Related Policies**

Policies listed below may be related to the current policy. Related policies are identified based on similar indications, similar mechanisms of action, and/or if a drug in this policy is also referenced in the related policy

Policy Name	Disease state	
venetoclax (Venclexta®)	Newly diagnosed acute myeloid leukemia (AML)	
azacitidine (Onureg®)	Acute Myeloid Leukemia (AML), maintenance treatment after first	
	complete remission	
glasdegib (DAURISMO®)	Newly diagnosed acute myeloid leukemia (AML)	
decitabine/cedazuridine (Inqovi™)	Myelodysplastic Syndrome (MDS)	
	Chronic myelomonocytic leukemia (CMML)	
lenalidomide (Revlimid®), Follicular lymphoma		
pomalidomide (Pomalyst®),	Marginal zone lymphoma	
thalidomide (Thalomid®)  Multiple myeloma		
	Myelodysplastic syndromes	
	Mantle cell lymphoma	
	Erythema Nodosum Leprosum	

#### Policy Implementation/Update:

Action and Summary of Changes	Date
Updated to include vorasidenib (Voranigo) for the treatment of Grade 2 IDH-mutant	11/2024
oligodendrogliomas or astraocytomas. Updated E/I criteria to incorporate new to market medication.	11/2024
Update to include expanded indication for ivosidenib (Tibsovo) in R/R MDS and updated formatting of	03/2024
supporting evidence.	
Removed the requirement of contraindication/intolerance to Tibsovo prior to coverage of Rezlidhia for	
R/R AML. Current evidence of efficacy, safety, cost, and net health benefits indicates Tibsovo and	03/2023
Rezlidhia may be considered comparable treatment options for R/R AML.	
Update to include olutasidenib (Rezlidhia) for the new indication of R/R AML;	02/2023
Update to include expanded indication for ivosidenib (Tibsovo) plus azacitidine in newly diagnosed AML;	11/2022
updated supporting evidence; added related policies table.	11/2022
Update to include expanded indication for ivosidenib (Tibsovo) for cholangiocarcinoma; updated	10/2021
supporting evidence; added split fill requirement for Tibsovo.	10/2021



Criteria update: To improve the clinical flow of the policy, the indication of relapse/refractory AML was separated from newly diagnosed AML. For clinical appropriateness and standard of practice, the requirement for both chemotherapy "AND" allogenic stem cell transplant for relapsed or refractory AML, was changed to an "OR;" therefore, either one prior regimen would satisfy that requirement. For the newly diagnosed AML diagnosis, additional information around comorbidities has been included in the policy to help better determine the comorbidities that may preclude newly diagnosed AML patients from intensive induction chemotherapy. Based on current clinical trials that are being conducted, myelodysplastic syndrome (MDS) has been added to the investigation/experimental section of this policy and supporting evidence has been updated to reflect the rationale for the addition. The supporting evidence in this whole policy has been updated to reflect the pivotal trials. The references section has been updated to include the pivotal trials and NCCN guideline for AML.	02/2020
Policy created. Tibsovo and Idhifa was combined into one policy.	12/2019



### **Inhibitors**



Policy Type: PA/SP Pharmacy Coverage Policy: UMP250

#### **Description**

Odevixibat (Bylvay) and maralixibat (Livmarli) are orally administered reversible ileal bile acid transporter (IBAT) inhibitors.

#### **Length of Authorization**

Initial: Six months Renewal: Six months

#### **Quantity Limits**

Product Name	Indication	Dosage Form	Quantity Limit
odevixibat (Bylvay)	Pruritis in patients three months of age and older with progressive familial intrahepatic cholestasis (PFIC)	200 mcg pellets 600 mcg pellets 400 mcg capsules 1200 mcg capsules	Monthly quantity to allow for a maximum of 120 mcg/kg/day (maximum of 6mg/day)
	Cholestatic pruritis in patients 12 months of age and older with Alagille Syndrome (ALGS)		Monthly quantity to allow for a maximum of 120 mcg/kg/day
	Cholestatic pruritis in patients five years of age and older with	9.5 mg/mL solution in 30mL bottle	Monthly quantity to allow for a maximum of 1,140 mcg/kg/day (maximum of 38 mg or 4 mL per day)
maralixibat (Livmarli)	progressive familial intrahepatic cholestasis (PFIC)	19 mg/mL solution	Monthly quantity to allow for a maximum of 1,140 mcg/kg/day (maximum of 38 mg or 2 mL per day
	Cholestatic pruritis in patients with Alagille Syndrome (ALGS) three months of age and older	9.5 mg/mL solution in 30mL bottle	Monthly quantity to allow for a maximum of 380 mcg/kg/day (maximum of 28.5 mg or 3 mL per day)

#### **Initial Evaluation**

- Odevixibat (Bylvay) and maralixibat (Livmarli) may be considered medically necessary when the following criteria are met:
  - A. Documentation of member's weight, measured within the past three months, is provided;
  - B. Medication is prescribed by, or in consultation with, a hepatologist or gastroenterologist; AND
    - 1. A diagnosis of Progressive Familial Intrahepatic Cholestasis (PFIC); AND
      - i. Diagnosis is confirmed by a molecular genetic test; AND



- ii. Member does not have PFIC type 2 with ABCB11 variants resulting in nonfunctional or absent bile salt export pump protein (BSEP) as confirmed by a molecular genetic test; AND
  - a. The request is for odevixibat (Bylvay); AND
    - i. Member is three months of age or older; OR
  - b. The request is for maralixibat (Livmarli); AND
    - i. Member is five years of age or older; AND
    - ii. Treatment with odevixibat (Bylvay) has been ineffective, not tolerated, or is contraindicated; OR
- 2. A diagnosis of Alagille Syndrome (ALGS); AND
  - i. Diagnosis is confirmed by a molecular genetic test; OR
    - Diagnosis is confirmed by evidence of bile duct paucity on liver biopsy; AND
    - b. Provider attestation that Alagille Syndrome (ALGS) is present in a first degree relative; **OR** 
      - Provider attestation that member has presence of three or more clinical features of the disease (e.g., cholestasis, consistent cardiac, renal, ocular disease, butterfly vertebrae, or characteristic Alagille facies); AND
  - ii. The request is for maralixibat (Livmarli); AND
    - a. Member is three months of age and older; OR
  - iii. The request is for odevixibat (Bylvay); AND
    - a. Member is 12 months of age and older; AND
    - b. Treatment with maralixibat (Livmarli) has been ineffective, not tolerated, or is contraindicated; **AND**
- C. Provider attestation member has cholestasis including at least one of the following:
  - 1. Total serum bile acids greater than three times the upper limit of normal for age;
    OR
  - 2. Conjugated bilirubin greater than 1 mg/dL; OR
  - 3. Unexplained fat-soluble vitamin deficiency; OR
  - 4. Gamma glutamyl transferase (GGT) greater than three times the upper limit of normal for age; **OR**
  - 5. Intractable pruritis explainable only by liver disease; AND
- D. Other causes of cholestasis have been ruled out (e.g., drug toxicity, hepatitis A, sclerosing cholangitis); **AND**
- E. Member does not have decompensated cirrhosis or prior hepatic decompensation events (e.g., variceal hemorrhage, ascites, hepatic encephalopathy); **AND**
- F. Provider attestation of presence of moderate to severe pruritis; AND
- G. Treatment with all the following has been ineffective, contraindicated, or not tolerated:
  - 1. Ursodiol; AND
  - 2. Bile acid sequestrant (e.g., cholestyramine, colesevelam); AND
  - 3. Rifampin; AND
  - 4. Opioid antagonist (e.g., naltrexone); AND
  - 5. Serotonin inhibitor (e.g., sertraline, ondansetron)
- II. Odevixibat (Bylvay) and maralixibat (Livmarli) are considered <u>investigational</u> when used for all other conditions, including but <u>not limited to</u>:
  - A. Benign recurrent intrahepatic cholestasis (BRIC) 1 and 2



- B. Biliary Atresia
- C. Primary sclerosing cholangitis (PBC)

#### **Renewal Evaluation**

- I. Member has received a previous prior authorization approval for this agent through this health plan or has been established on therapy from a previous health plan; **AND**
- II. Member is not continuing therapy based off being established on therapy through samples, manufacturer coupons, or otherwise. If they have, initial policy criteria must be met for the member to qualify for renewal evaluation through this health plan; **AND**
- III. Member has exhibited improvement or stability of disease symptoms [e.g., improvement in pruritis, quality of sleep] **AND**
- IV. Documentation of member's weight, taken within past three months, is provided; AND
- V. Member has <u>not</u> had a liver transplant since the last prior authorization period; **AND**
- VI. Member has not progressed to decompensated cirrhosis or experience hepatic decompensation events (e.g., variceal hemorrhage, ascites, hepatic encephalopathy)

#### **Supporting Evidence**

#### Progressive familial intrahepatic cholestasis (PFIC)

- I. Progressive familial intrahepatic cholestasis (PFIC) is a group of rare genetic cholestatic diseases which may start early after birth or at a young age and may rapidly progress to end-stage disease. The disease is commonly classified as one of three PFIC 1-3 types depending on the genetic defect, although there may be up to six types. PFIC1 occurs due to mutations on the *ATP8B1* gene. This gene is also expressed in the small intestine, kidney, and pancreas, which explains certain extrahepatic manifestations (e.g., sensorineural deafness). PFIC2 occurs due to mutations on the *ABCB11* gene and PFIC3 is due to reduced expression of multidrug resistance MDR3, which is encoded by *ABCB4* gene.
- II. Patients often present with symptoms of cholestasis, growth retardation, increased serum bile acid (BA) blood and liver concentration, jaundice, and pruritis. Cholestasis is an impairment of bile formation and/or bile flow and is caused by absence of transport proteins in PFIC. The most sensitive test to confirm cholestasis is via elevations in fasting serum bile acids (normal levels depend on age but are usually <20 umol/L); however, this may not be readily available. Other biomarkers that can be used to confirm cholestasis are elevated gamma glutamyl transferase (GGT) levels (normal levels depend on age but are usually <200 IU/L) and conjugated/direct serum bilirubin levels (normal levels are usually less than 0.3 mg/dL). Additionally, cholestasis may be suspected in patients experiencing unexplained fat-soluble vitamin deficiency or intractable pruritis explainable only by liver disease.
- III. Pruritis is often described as unrelenting and debilitating, leading to cutaneous wounds and sleep disturbances and is one of the primary causes for surgical treatments and liver transplants. Pruritis is described as mild to moderate in intensity in patients with PFIC3 and as moderate to severe in patients with PFIC1-2. If left untreated, the disease rapidly progresses to liver failure and is associated with early mortality.



- IV. Odevixibat (Bylvay) is FDA-approved for the treatment of pruritis associated with PFIC in patients three months of age and older. Age of PFIC onset varies by subtypes where PFIC1 and PFIC2 usually develop during infancy, and PFIC3 develops during late infancy to early adulthood. Symptoms of pruritis may present as early as three months of age.
- V. Maralixibat (Livmarli) is FDA-approved in PFIC in patients 5 years of age and older. Age of PFIC onset varies by subtypes where PFIC1 and PFIC2 usually develop during infancy, and PFIC3 develops during late infancy to early adulthood. Symptoms of pruritis may present as early as three months of age.
- VI. Progressive familial intrahepatic cholestasis (PFIC) should be considered in patients with cholestasis after ruling out more common causes such as biliary atresia, Alagille syndrome, alpha-1 antitrypsin deficiency, cystic fibrosis, drug toxicity, hepatitis A, sclerosing cholangitis, and extrahepatic bile duct obstruction. Diagnosis takes into account clinical, biochemical, radiological, and histological approaches. Genetic testing may be utilized for supporting a diagnosis of PFIC; however, the clinical phenotype is not always confirmed by genetic testing. This is likely due to other causative genes and/or non-coding regions of known PFIC genes that may contribute to disease manifestation. Approximately one-third of individuals with normal-GGT PFIC lack mutations in *ATP8B1* or *ABCB11* and mutations in *TJP2* explain all of the remaining patients. Additionally, in some patients only one allele of *ATP8B1* or *ABCB11* are detected, making it difficult to distinguish as disease-causing mutations or rare normal variants.
- VII. Odevixibat (Bylvay) and maralixibat (Livmarli) are not recommended in patients with BSEP3 variants (subpopulation within PFIC2). Pivotal trials excluded patients with BSEP3 variants as these patients lack a functional BSEP in canalicular member to export bile salts to bile for enterohepatic circulation via biliary excretion. Therefore, the pharmacological effects of odevixibat (Bylvay) and maralixibat (Livmarli) to inhibit the reabsorption of bile salts in the gastrointestinal tract cannot be expected.
- VIII. The majority of patients with PFIC receive liver transplantation before they reach adulthood. Intractable pruritis is a reason for evaluation for liver transplantation and placement on transplant list, regardless of the extent of direct liver involvement from PFIC. The majority of liver transplants in PFIC are considered successful with most patients alive without a need for retransplantation. It is considered a curative treatment for the symptoms of pruritis. Therefore, odevixibat (Bylvay) and maralixibat (Livmarli) are not expected to be medically necessary in patients with liver transplants as these patients would likely be cured of pruritis.
- IX. Odevixibat (Bylvay) and maralixibat (Livmarli) were not studied in patients with decompensated cirrhosis or in patients with prior hepatic decompensation events (e.g., variceal hemorrhage, ascites, hepatic encephalopathy). Odevixibat (Bylvay) and maralixibat (Livmarli) should be permanently discontinued if patients progress to portal hypertension or experiences a hepatic decompensation event. Close monitoring and caution is warranted when initiating treatment in patients with liver disease.
- X. According to systematic reviews, around 80% of patients with PFIC have pruritis graded as severe and mild pruritis presentation is less common. PEDFIC1 pivotal trial population consisted of patients with a mean pruritis score of around 3 (a lot of scratching) on a scale from 0 (no scratching) to 4 (worst possible scratching). Additionally, PEDFIC1 inclusion criteria required patients to have a history of significant pruritis and patients were included in the trial if the average scratching score was greater than or equal to 2 (medium scratching) in the 2 weeks

- prior to baseline. Similarly, in the MARCH-PFIC study the mean pruritis score was 2.9 with inclusion criteria requiring a score of ≥1.5. Therefore, the value of odevixibat (Bylvay) and maralixibat (Livmarli) in patients with mild pruritis has not been established and the drugs may be medically necessary only in patients with history of significant scratching or medium scratching at baseline, consistent with moderate to severe pruritis presentation.
- XI. Initial treatment of PFIC addresses nutritional problems and pruritis caused by cholestasis. Treatment response is often unpredictable; however, depending on the degree of pruritis and PFIC type, some patients may respond to pharmacological therapy with standard of care agents. There is lack of randomized controlled studies of standard of care agents in the treatment of PFIC; however, evidence related to pruritis is available from studies in other cholestatic disease states, retrospective PFIC cohort studies, and historical treatment experience with the drugs. Maralixibat (Livmarli) is a newer agent approved for the treatment of PFIC. There's no direct comparative evidence demonstrating superiority of one agent over the other. Trial of all standard of care agents including odevixibat (Bylvay) prior to maralixibat (Livmarli) is both a cost effective and clinically appropriate strategy as each drug exerts effects on pruritis via distinct therapeutic pathways and inefficacy with one or more agent(s) does not confer inefficacy with subsequent drugs.
  - Ursodiol commonly used as the first-line treatment option due to its anticholestatic properties which are exerted by improved hepatobiliary secretory
    function and reduced bile toxicity. It is the only medication that may affect liver
    disease progression and is recommended by the European Association for the Study
    of the Liver (EASL) guidelines as the initial pharmacological treatment in PFIC3.
    However, several rare disease organizations and expert reviews recommend
    ursodiol regardless of PFIC type. The effect of ursodiol on pruritis is an area that
    requires more research; however, several open-label and retrospective cohort
    studies note positive treatment response in pediatric patients with PFIC and other
    intrahepatic liver diseases (Narkewicz, 1998; Dinler, 1999; Wanty, 2004).
  - Subsequent treatment options are aimed at reducing symptoms of pruritis. Pruritis
    can be a feature of any cholestatic disease, thus there are many treatment options
    available with variable evidence.
  - Bile acid sequestrants cholestyramine is FDA-approved for the treatment of pruritis associated with cholestasis in adults and is often used as one of the first-line treatment options for pediatric patients with pruritis associated with cholestasis. Despite a limited evidence base, cholestyramine is listed as a treatment option for PFIC by the Children's Liver Disease Foundation and is recommended first-line by EASL guidelines for the treatment of pruritis associated with cholestasis. The lack of evidence is largely because the agent entered widespread use before the era of evidence-based medicine. Additionally, colestipol and colesevelam have also been evaluated in the treatment of pruritis and are generally better tolerated than cholestyramine (Cies, 2007).
  - Rifampin is commonly used after treatment failure with ursodiol/cholestyramine
    and is recommended for the treatment of pruritis in pediatric patients with PFIC by
    EASL guidelines. Additionally, there are various reports in literature showing positive
    results on pruritis due to chronic cholestasis, including retrospective, case

- controlled, and prospective trials. One meta-analysis of five randomized prospective controlled trials in adults and children concluded that rifampin is safe and effective for the treatment of pruritis in patients with cholestasis associated with chronic liver diseases (Khurana, 2006).
- Opioid antagonist naltrexone is recommended for the treatment of pruritis
  associated with cholestatic liver disease by the EASL guidelines as a subsequent
  option for patients failing cholestyramine and rifampin. Efficacy is supported by a
  meta-analysis which concluded that opioid antagonists significantly reduced
  cholestasis-related pruritis (Tandon 2007). Safety and efficacy of naltrexone in
  children is scarce; however, naltrexone can be safely used by pediatric patients with
  cholestatic liver disease and its use has been described in case reports and case
  series (Zellos, 2010; Mozer-Glassberg, 2011; Chang 2008).
- Serotonin Inhibitors EASL guidelines recommended sertraline as a fourth-line treatment option for patients with cholestatic pruritis. Efficacy and safety are supported by one randomized double-blind, placebo-controlled study in patients with pruritis due to liver disease (Mayo, 2007) and one prospective multicenter study in children with refractory cholestatic pruritis related to PFIC and Alagille syndrome (Thebaut, 2017). Ondansetron has been studied in several cholestatic liver diseases with mixed results. One placebo-controlled trial studied intravenous ondansetron in adult patients with cholestatic pruritis and showed improvement in itch intensity by 50%. Another randomized, double-blind cross over study determined there was significant but moderate reduction in visual analogue scale (VAS) score when ondansetron was compared to placebo in patients with chronic liver disease. Another study showed that ondansetron therapy effectively reduced pruritis in 5 out of 13 patients, however, the reduction in itch intensity did not correlate to substantial decrease in objective scratching activity. A fourth clinical trial compared ondansetron to placebo and found no significant differences in pruritis scores or scratching activity (Ebhohon, 2023).
- XII. Odevixibat (Bylvay) was studied in PEDFIC1, a Phase 3, double-blind, placebo-controlled, randomized, 24-week trial followed by PEDFIC2, an open-label extension study. PEDIFC1 was conducted in 62 patients with pruritus, aged six months to 17 years, in patients with molecularly confirmed PFIC types 1 and 2. Patients received 40 mcg/kg or 120 mcg/kg odevixibat (Bylvay) dose and were allowed to continue on background treatment (e.g., ursodiol, rifampicin, antihistamines, naltrexone). The primary endpoint was the proportion of positive pruritis assessments (PPAs) as measured by the single-item observer-reported outcome instrument (ObsRo). The secondary endpoint was the change in serum BA from baseline. Both endpoints met statistical significance. Reduction in proportion of pruritis assessments to a score of 0 (no scratching) or 1 (little scratching) from baseline is also deemed clinically meaningful in a patient population refractory to standard of care. The safety data for odevixibat (Bylvay) is available for 69 patients. In PEDFIC1, adverse events (AEs) reported in  $\geq 2\%$  of patients at a rate greater than placebo included diarrhea, increased bilirubin and transaminases, vomiting, abdominal pain, and fat-soluble vitamin deficiency. Drug related and liver related AEs occurred at a higher frequency in odevixibat (Bylvay) treated patients than in placebo and included increased ALT (9.5% vs 5%), AST (7.1% vs 5%), bilirubin (9.5% vs 5%), and diarrhea (9.5% vs 5%). No differences in serious AEs

- were recorded in PEDFIC1. Interim analysis of PEDFIC2 trial show a similar trend with four additional patients reporting serious AEs of cholestasis, acute pancreatitis, splenomegaly, jaundice, hypophagia, and weight decrease. The rate of discontinuation due to adverse events was low.
- XIII. Maralixibat (Livmarli) was studied in MARCH-PFIC, a Phase 3, double-blind, placebo-controlled 26-week trial followed by an extension trial MARCH-ON. MARCH-PFIC was conducted in a total of 92 patients, aged ≥12 months and <18 years of age. The median patient age was 4.8 years. The majority of patients enrolled had PFIC2 (n=31), followed by PFIC1 (n=13), PFIC3 (n=9), PFIC4 (n=7), and PFIC6 (n=4). Patients received maralixibat (Livmarli) up to 570 mcg/kg twice daily and were allowed to continue on background treatment (e.g., ursodiol, rifampicin, antihistamines, naltrexone). The primary endpoint was the mean change in the ItchRO (Obs) morning severity score in the PFIC2 cohort between baseline Week 15 through 26. The secondary endpoints included changes in serum BA levels and changes in pruritis and serum BA levels in other PFIC cohorts as well as responder analysis in all cohorts. The primary and secondary endpoints met statistical significance, except proportion of patients in the PFIC2 cohort that were considered ItchRO (Obs) responders. Clinically meaningful reductions in pruritis scores were observed in patients treated with maralixibat (Livmarli). Safety data is available for all 93 patients followed for 26-weeks as well as data from the long-term extension study. The most common AEs for maralixibat (Livmarli) vs placebo were diarrhea (57% vs 19%), abdominal pain (26% vs 13%), fatsoluble vitamin deficiency (28% vs 35%). The extension study did not report any new safety findings. Fourteen patients (16.5%) experienced a serious AE, with one patient (1.2%) experiencing an AE deemed treatment-related (increased blood bilirubin). Three patients experienced 4 AEs (including diarrhea, bilirubin increase, and ALT increase, and cirrhosis) which led to discontinuation. TEAEs led to death in 1 patient treated with maralixibat (respiratory infection), and was deemed not related to treatment, compared with 0 patients in the placebo group.

#### Alagille Syndrome (ALGS)

- I. Alagille Syndrome (ALGS) is a rare, genetic, autosomal dominant disorder, caused by mutations in the genes encoding jagged1 (JAG1) or neurogenic locus notch homolog protein 2 (NOTCH2), both involved in the Notch signaling pathway. It is a multisystem disorder affecting the liver, cardiovascular system, skeleton, face, and eyes. Phenotypic presentation of the disease is variable; however, complications can include cholestasis, pruritis, progressive liver disease, failure to thrive, and xanthomas, all of which lead to liver transplantation. Pruritis is the hallmark symptom of this disease and is thought to be caused by a buildup of pruritogens that accompany bile acids. Bile acid buildup occurs due to impaired development of bile ducts leading to bile duct paucity (reduction of interlobular bile ducts).
- II. Odevixibat (Bylvay) is FDA-approved for the treatment of cholestatic pruritis associated with ALGS in patients 12 months of age and older. Maralixibat (Livmarli) is FDA-approved for the treatment of ALGS in patients 3 months of age and older. The age of presentation ranges from 16 weeks to 10 years and most patients are diagnosed in the first year of life. The odevixibat (Bylvay) clinical trial program did not evaluate patients <12 months of age; therefore, drug safety and efficacy in this population has not been established.

- Diagnosis of ALGS is based on a combination of clinical features of the disease, lab findings, III. imaging, genetic testing, and liver biopsy. Clinical features include hepatic manifestations such as chronic cholestasis and bile duct paucity, characteristic facial features (deep-set eyes and a flat nasal bridge), ophthalmic abnormalities, skeletal involvement, cardiovascular, and renal abnormalities. Cholestasis occurs in 87-100% of patients but may present as mild or not clinically identifiable in certain cases of ALGS. The most sensitive test to confirm cholestasis is via elevations in fasting serum bile acids (normal levels depend on age but are usually <20 umol/L); however, this may not be readily available. Other biomarkers that can be used to confirm cholestasis are elevated gamma glutamyl transferase (GGT) levels (normal levels depend on age but are usually < 200 IU/L) and conjugated/direct serum bilirubin levels (normal levels are usually less than 0.3 mg/dL). Additionally, cholestasis may be suspected in patients experiencing unexplained fat-soluble vitamin deficiency or intractable pruritis explainable only by liver disease. Patients affected with ALGS often present with multiple elevated biomarkers of cholestasis and peak values include bile acid levels> 100 times normal, total bilirubin > 20 mg/dL, and GGT > 2,000 U/L.
- IV. The molecular generic test is considered confirmatory for ALGS syndrome. Majority of patients have mutations in JAG1 (94%) with only a small subset (<1%) having mutations in NOTCH2. Additionally, mutations that are variants of unknown significance can also cause ALGS. Genetic evaluation for JAG1 and NOTCH2 mutations is currently available on a commercial basis, though screening for NOTCH2 is limited to a small number of locations at this time.
- V. If patients are not screened for ALGS using a genetic test or if JAG1 or NOTCH2 mutations are not identified, patients may be diagnosed using a combination of clinical criteria, liver biopsy which screens for bile duct paucity, and presence of ALGS in first degree relatives. Bile duct paucity is one of the most common characteristics of ALGS and occurs in 90% of patients; however, it may not be present in many patients younger than six months of age and may not be present in mild disease presentation. Bile duct paucity is determined using a ratio of bile ducts to portal tracts of less than 0.5 in a liver biopsy with an adequate number (10) of portal tracts present. The normal number of bile ducts in a portal tract increases throughout the first years of life, reaching a normal ratio of nearly 2 by adolescence.
- VI. Diagnostic Criteria for Alagille Syndrome:

ALGS in a first degree relative	Paucity	JAG1 or NOTCH2 mutation*	Number of criteria needed**
Present or absent	Present	Identified	Any or no features
None (proband)	Present	Not identified	3 or more features
None (proband)	Absent or unknown	Not identified	4 or more features
None (proband)	Absent or unknown	Identified	1 or more features
Present	Present	Not identified	1 or more features
Present	Absent or unknown	Not identified	2 or more features
Present	Absent or unknown	Identified	Any or no features

<sup>\*</sup>Not identified = not identified on mutation screening, or not screened for

VII. Odevixibat (Bylvay) and maralixibat (Livmarli) were not studied in patients with decompensated cirrhosis or in patients with prior hepatic decompensation events (e.g., variceal hemorrhage, ascites, hepatic encephalopathy). Due to unknown safety and efficacy in this population,



<sup>\*\*</sup> Major clinical criteria include cholestasis, consistent cardiac, renal, ocular disease, butterfly vertebrae, or characteristic Alagille facies of childhood or adulthood

- odevixibat (Bylvay) and maralixibat (Livmarli) should be permanently discontinued if patients progress to portal hypertension or experience a hepatic decompensation event. Additionally, odevixibat (Bylvay) and maralixibat (Livmarli) are associated with causing liver test abnormalities and may or may not exacerbate liver injury in patients with severe liver disease (e.g., decompensated cirrhosis, portal hypertension). More studies are needed in this setting to confirm drug safety in significant liver disease.
- VIII. The majority of patients with ALGS receive liver transplantation before they reach adulthood. Intractable pruritis is a reason for evaluation for liver transplantation and placement on transplant list, regardless of the extent of direct liver involvement from ALGS. The majority of liver transplants in ALGS are considered successful with most patients alive without a need for re-transplantation. It is considered a curative treatment for the symptoms of pruritis. Therefore, odevixibat (Bylvay) and maralixibat (Livmarli) are not expected to be medically necessary in patients with liver transplants as these patients would likely be cured of pruritis.
- IX. Severe cholestatic pruritis occurs in up to 45% of patients with ALGS and has negative impacts on quality of life. Itching is often described as the most burdensome symptom of ALGS. According to one study evaluating the burden of ALGS and pruritis among 26 patients and 24 caregivers, 15% of patients experienced severe itching, 31% experienced moderate itching, 24% experienced mild itching, and 27% experienced very mild itching. Pivotal trials evaluating maralixibat (Livmarli) and odevixibat (Bylvay) studied patients with moderate to severe pruritis at baseline. The value of maralixibat (Livmarli) and odevixibat (Bylvay) in patients with mild pruritis has not been established and the drugs may be medically necessary only in patients with history of significant scratching or medium scratching at baseline, consistent with moderate to severe pruritis presentation.
- X. Treatment of ALGS is aimed at maintaining optimal nutrition, preventing fat-soluble vitamin deficiencies, addressing pruritis, improving bile flow, and treating any extrahepatic features. There are two FDA approved agents for pruritis associated with ALGS, which are maralixibat (Livmarli) and odevixibat (Bylvay) at this time; however, there are more agents that are commonly used off-label. For relief of pruritis unresponsive to antihistamines, ursodeoxycholic acid, rifampin, bile-acid sequestrants, naltrexone, and sertraline may be used. Antihistamines should not be exclusive therapy but can be dosed at night when pruritis interferes with sleep. Treatment response to pharmacological agents is often unpredictable; however, depending on the degree of pruritis, some experience relief of pruritis symptoms. Patients refractory to pharmacological therapy may undergo partial external biliary diversion or ileal exclusion surgery to remove excess bile prior to liver transplantation.
- XI. There is lack of robust studies of standard of care agents (ursodiol, bile acid sequestrants, rifampin, naltrexone, sertraline) in the treatment of ALGS; however, evidence related to pruritis is available from studies in other cholestatic disease states, retrospective and open-label ALGS studies, and historical treatment experience with the drugs. Maralixibat (Livmarli) is a newer agent approved for the treatment of ALGS. There is no direct comparative evidence demonstrating superiority of one agent over the other. Trial of all standard of care agents including maralixibat (Livmarli) prior to odevixibat (Bylvay) is both a cost effective and clinically appropriate strategy as each drug exerts effects on pruritis via distinct therapeutic pathways and inefficacy with one or more agent(s) does not confer inefficacy with subsequent drugs.

- Ursodiol commonly used as the first-line treatment option due to its anticholestatic properties which are exerted by improved hepatobiliary secretory function and reduced bile toxicity. It is the only medication that may affect liver disease progression and is recommended by the European Association for the Study of the Liver (EASL) guidelines as the initial pharmacological treatment for cholestatic pruritis. Additionally, several rare disease organizations such as The Childhood Liver Disease Research Network and National Organization for Rare Disorders (NORD) and expert reviews recommend ursodiol as first line in patients with ALGS. The effect of ursodiol on pruritis is an area that requires more research; however, an open-label study, retrospective cohort study, and case reports note positive treatment response in pediatric patients with ALGS and other intrahepatic liver diseases (Kronsten, 2013; Narkewicz, 1998;).
- Subsequent treatment options are aimed at reducing symptoms of pruritis. Pruritis can be a feature of any cholestatic disease, thus there are many treatment options available with variable evidence.
- Bile acid sequestrant cholestyramine is FDA-approved for the treatment of pruritis associated with cholestasis in adults and is often used as one of the first-line treatment options for pediatric patients with pruritis associated with cholestasis. Despite a limited evidence base, cholestyramine is listed as a treatment option for ALGS by The Childhood Liver Disease Research Network and NORD and is recommended first-line by EASL guidelines for the treatment of pruritis associated with cholestasis. There is additionally one retrospective study indicating efficacy in some patients. The lack of evidence is largely because the agent entered widespread use before the era of evidence-based medicine. Additionally, colestipol and colesevelam have also been evaluated in the treatment of pruritis and are generally better tolerated than cholestyramine (Cies, 2007; Kronsten, 2013).
- Rifampin commonly used after treatment failure with ursodiol/cholestyramine and is recommended for the treatment of cholestatic pruritis by EASL guidelines, rare disease organizations, and expert reviews. Additionally, there are various reports in literature showing positive results on pruritis due to chronic cholestasis, including retrospective, case controlled, and prospective trials in other cholestatic diseases in children and adults. For example, one meta-analysis of five randomized prospective controlled trials in adults and children concluded that rifampin is safe and effective for treatment of pruritis in patients with cholestasis associated with chronic liver diseases (majority of patients had primary biliary cirrhosis). Additionally, one prospective study, one retrospective study, and cases reports are also available in patients with ALGS (Khurana, 2006; Yerushalmi, 1999; Kronsten, 2013).
- Opioid antagonist naltrexone is recommended for the treatment of pruritis
  associated with cholestatic liver disease by the EASL guidelines as a subsequent
  option for patients failing cholestyramine and rifampin and is mentioned by expert
  reviews and rare disease organizations (NORD). Efficacy is supported by a metaanalysis which concluded that opioid antagonists significantly reduced cholestasisrelated pruritis (Tandon, 2007). Safety and efficacy of naltrexone in children is
  scarce; however, naltrexone can be safely used by pediatric patients with cholestatic

- liver disease and its use has been described in a retrospective study, case reports and case series in patients with ALGS (Kronsten, 2013; Zellos, 2010; Mozer-Glassberg, 2011).
- Serotonin Inhibitors EASL guidelines recommended sertraline as a fourth-line treatment option for patients with cholestatic pruritis. Efficacy and safety are supported by one randomized double-blind, placebo-controlled study in patients with pruritis due to liver disease (Mayo, 2007) and one prospective multicenter study in children with refractory cholestatic pruritis related to PFIC and Alagille syndrome (Thebaut, 2017). Ondansetron has been studied in several cholestatic liver diseases with mixed results. One placebo-controlled trial studied intravenous ondansetron in adult patients with cholestatic pruritis and showed improvement in itch intensity by 50%. Another randomized, double-blind cross over study determined there was significant but moderate reduction in visual analogue scale (VAS) score when ondansetron was compared to placebo in patients with chronic liver disease. Another study showed that ondansetron therapy effectively reduced pruritis in 5 out of 13 patients; however, the reduction in itch intensity did not correlate to substantial decrease in objective scratching activity. A fourth clinical trial compared ondansetron to placebo and found no significant differences in pruritis scores or scratching activity (Ebhohon, 2023).
- Maralixibat (Livmarli) was studied in a pivotal Phase 2b, double-blind, placebo-controlled, XII. randomized drug withdrawal (RWD) trial ICONIC, two randomized, double-blind, placebocontrolled Phase 2 trials ITCH and IMAGO, as well as ongoing open-label trial MERGE. The pivotal study included 31 pediatric patients (median age: 5.4 years) with ALGS (JAG1 mutation: 100%), native liver, elevated serum bile acids (mean: 283umol/L), and moderate to severe pruritis (mean weekly average ItchRO(Obs) score: 2.9). At baseline, patients were treated with standard of care agents (ursodeoxycholic acid: 81%; rifampin 74%; naltrexone: 3%; sertraline: 3%) that were continued during the trial. Patients were excluded if they had prior surgical interruption of the enterohepatic circulation, liver transplantation, and decompensated cirrhosis. The primary endpoints were the least square (LS) mean change in serum bile acid (sBA) levels and LS mean difference in pruritis severity as measured by the ItchRO(Obs) score between maralixibat (Livmarli) and placebo during the RWD period. Both endpoints met statistical significance and it was determined that there were substantial number of patients experiencing clinically meaningful change in pruritis scores while on treatment with maralixibat (Livmarli). Pooled safety data is available in 86 patients with ALGS with median duration of exposure of 32.3 months. Most common (≥5%) any grade adverse events (AE) included diarrhea (55.8%), abdominal pain (53.5%), vomiting (40.7%), fat-soluble vitamin deficiency (25.6%), transaminases increased (18.6%), gastrointestinal bleeding (10.4%), bone fractures (9.3%), and nausea (8.1%). Three patients experienced vomiting as a serious AE requiring hospitalization or intravenous fluid administration. Treatment interruptions or dose reduction occurred in 5 (6%) patients due to diarrhea, abdominal pain, or vomiting. Seven (8.1%) patients discontinued due to ALT increase. There are no black box warnings or contraindications at this time. Warnings and precautions include liver test abnormalities, gastrointestinal adverse reactions, and fat-soluble vitamin deficiency.

XIII. Odevixibat (Bylvay) was studied in one pivotal Phase 3, double-blind, placebo-controlled, trial ASSERT. The pivotal study included 52 pediatric patients (median age: 4.0 years) with ALGS (JAG1 mutation: 92%; NOTCH2 mutation 8%), native liver, elevated serum bile acids (mean: 240 umol/L), and moderate to severe pruritis (mean ObsRO score: 2.9). At baseline, patients were treated with standard of care agents (ursodeoxycholic acid: 89%; other anti-pruritis medication: 98%) that were continued during the trial. Other anti-pruritic drugs included rifampicin, naltrexone, antihistamines, steroids, gabapentin, ondansetron. Patients were excluded if they had prior surgical interruption of the enterohepatic circulation, liver transplantation, and decompensated cirrhosis. The primary endpoint was the least square (LS) mean change from baseline to month six in scratching score as measured by the PRUCISION observer-reported outcome (ObsRO) caregiver instrument. The secondary endpoints were changes from baseline in serum bile acids (sBA) and change from baseline in caregiver-reported sleep parameters. All endpoints met statistical significance and it was determined that there were substantial number of patients experiencing clinically meaningful change in pruritis scores while on treatment with odevixibat (Bylvay). Safety data is available from 35 patients treated with odevixibat (Bylvay) during the Phase 3 clinical trial ASSERT. Any treatment emergent adverse event rate was 74% in odevixibat (Bylvay) arm compared to 71% in placebo. Drug-related adverse events occurred more frequently in odevixibat (Bylvay) arm compared to placebo (23% vs 18%). Serious adverse events, and drug-related serious adverse events occurred at a similar frequency in both treatment arms. Most common drug related treatment emergent adverse events in the odevixibat (Bylvay) vs placebo arms, respectively, were diarrhea (11% vs 6%), vomiting (6% vs 0%), abdominal pain (3% vs 0%), hepatic enzyme increased (3% vs 1%), INR increased (3% vs 1%), frequent bowel movements (3% vs 0%), hematemesis (3% vs 0%), nausea (3% vs 0%), blood triglyceride increased (3% vs 0%), and weight decreased (3% vs 0%).

# **Investigational or Not Medically Necessary Uses**

- I. Odevixibat (Bylvay) and maralixibat (Livmarli) have not been FDA-approved, or sufficiently studied for safety and efficacy for the conditions or settings listed below:
  - A. BRIC1 and BRIC2
    - i. BRIC1 and BRIC2 are milder versions of PFIC1 and PFIC2. BRIC1 and 2 occur on the same genes as PFIC1 and 2, respectively. However, cholestatic events are described as recurrent and unpredictable. Cholestatic episodes often last for a couple of weeks, vary in severity and duration and do not progress to liver failure. Therefore, there is uncertainty whether the duration of disease would offset treatment benefit. Further research and collection of evidence in patients with BRIC1 and BRIC2 is warranted at this time.
  - B. Biliary atresia
    - i. Odevixibat (Bylvay) is being studied in a Phase 3, double-blind, randomized controlled trial in patients with biliary atresia (NCT04336722). At this time, treatment with odevixibat (Bylvay) remains experimental and investigational.
    - ii. Maralixibat (Livmarli) is being studied in a Phase 2, double-blind, randomized controlled trial in patients with biliary atresia (NCT04524390). At this time, treatment with maralixibat (Livmarli) remains experimental and investigational.
  - C. Primary sclerosing cholangitis (PBC) maralixibat (Livmarli)



i. PBC is a rare, chronic, progressive, autoimmune, cholestatic liver disease characterized by damage to intrahepatic bile ducts. Maralixibat (Livmarli) was studied in a phase 2, randomized, placebo-controlled trial in 66 patients aged 18-80 years with PBC and significant pruritis. The primary outcome was change in Adult Itch Reported Outcome (ItchRO) average weekly sum score (0, no itching; 70, maximum itching) from baseline to week 13/early termination (ET). Mean ItchRO weekly sum scores decreased from baseline to week 13/ET with maralixibat (Livmarli) (-26.5; 95% confidence interval [CI], -31.8, -21.2) and placebo (-23.4; 95% CI, -30.3, -16.4). The difference between groups was not significant (P = 0.48). Due to non-statistically significant results, maralixibat (Livmarli) was not associated with improvements in pruritis when compared to placebo and more studies are needed to evaluate this therapy in PBC.

# **Appendix**

- Odevixibat (Bylvay) oral pellets are intended for use by patients weighing less than 19.5 kg and capsules are intended for use by patients weighing 19.5 kg or above.
- **Odevixibat (Bylvay) Dosing Tables** II.
  - A. Table 1: Recommended Dosage for **PFIC** (40mcg/kg/day)

Body weight (kg)	Total Daily Dose (mcg)
7.4 and below	200
7.5 to 12.4	400
12.5 to 17.4	600
17.5 to 25.4	800
25.5 to 35.4	1,200
35.5 to 45.4	1,600
45.5 to 55.4	2,000
55.5 and above	2,400

B. Table 2: Recommended Dosage for **ALGS** (120mcg/kg/day)

Body weight (kg)	Total Daily Dose (mcg)
7.4 and below	600
7.5 to 12.4	1,200
12.5 to 17.4	1,800
17.5 to 25.4	2,400
25.5 to 35.4	3,600
35.5 to 45.4	4,800
45.5 to 55.4	6,000
55.5 and above	7,200

#### **Livmarli (Maralixibat) Dosing Tables** III.

A. Table 3: Individual Dose Volume by Patient Weight (ALGS)

Member	Days 1-7 (190	Beginning Day 8	PA#1:	PA#2: quantity	Renewal:
weight (kg)	mcg/kg/day)	(380	quantity per	per 28-day	quantity per
		mcg/kg/day)	28-day supply	supply for	28-day supply
			for month	month two	(mL)
	Volume QD (mL)	Volume QD (mL)	one (mL)	monen en o	()

				through six (mL)	
5 to 6	0.1	0.2	4.9	5.6	5.6
7 to 9	0.15	0.3	7.4	8.4	8.4
10 to 12	0.2	0.45	10.9	12.6	12.6
13 to 15	0.3	0.6	14.7	16.8	16.8
16 to 19	0.35	0.7	17.2	19.6	19.6
20 to 24	0.45	0.9	22.1	25.2	25.2
25 to 29	0.5	1	24.5	28	28
30 to 34	0.6	1.25	30.5	35	35
35 to 39	0.7	1.5	36.4	42	42
40 to 49	0.9	1.75	43.1	49	49
50 to 59	1	2.25	54.3	63	63
60 to 69	1.25	2.5	61.3	70	70
70 or higher	1.5	3	73.5	84	84

- B. Table 4: Individual Dose Volume by Patient Weight (PFIC)
  - The recommended dosage is 570mcg/kg BID. The starting dose is 285mcg/kg QD, and should be increased to 285mcg/kg BID, 428 mcg/kg BID, and then to 570mcg/kg BID, as tolerated. The maximum daily dose should not exceed 38mg (4mL) per day.

Member weight (kg)	285 mcg/kg	428 mcg/kg	570 mcg/kg
weight (kg)	Volume per	Volume per	Volume per
	dose (mL)	dose (mL)	dose (mL)
10 to 12	0.35	0.5	0.6
13 to 15	0.4	0.6	0.8
16 to 19	0.5	0.8	1
20 to 24	0.6	1	1.25
25 to 29	0.8	1.25	1.5
30 to 34	0.9	1.5	2
35 to 39	1.25	1.5	2
40 to 49	1.25	2	2
50 to 59	1.5	2	2
60 or higher	2	2	2

### References

- 1. Livmarli. Package insert. Mirum Pharmaceuticals; March 2024.
- 2. Livmarli product dossier. Mirum Pharmaceuticals; March 2024.
- 3. Bylvay. Package insert. Ipsen Pharmaceuticals; June 2023.
- 4. ClinicalTrials.gov. NCT03566238 A double-blind, randomized, placebo-controlled, phase 3 study to demonstrate efficacy and safety of A4250 in children with progressive familial intrahepatic cholestasis types 1 and 2 (PEDFIC 1). June 2018. Available at https://clinicaltrials.gov/ct2/show/NCT03566238. Accessed 9/7/21.
- 5. ClinicalTrials.gov. NCT03659916 An open-label extension study to evaluate long-term efficacy and safety of A4250 in children with progressive familial intrahepatic cholestasis types 1 and 2 (PEDFIC 2). September 2018. Available at <a href="https://clinicaltrials.gov/ct2/show/NCT03659916">https://clinicaltrials.gov/ct2/show/NCT03659916</a>. Accessed 9/7/21.



- ClinicalTrials.gov NCT04674761 A Double-blind, randomized, placebo-controlled, Phase 3 study to investigate the
  efficacy and safety of odevixibat compared to placebo in Patients with Alagille Syndrome. April 2023. Available at:
  <a href="https://clinicaltrials.gov/ct2/show/NCT04674761?term=NCT04674761&draw=2&rank=1">https://clinicaltrials.gov/ct2/show/NCT04674761?term=NCT04674761&draw=2&rank=1</a>.
  Accessed 5/26/2023.
- 7. Baumann U., et al. "Effects of odevixibat on pruritus and bile acids in children with cholestatic liver disease: Phase 2 study." Clinics and research in hepatology and gastroenterology, vol. 45,5 101751. 26 Jun. 2021, doi:10.1016/j.clinre.2021.101751
- 8. Gunaydin M., et al. "Progressive familial intrahepatic cholestasis: diagnosis, management, and treatment." Hepatic medicine: evidence and research vol. 10 95-104. 10 Sep. 2018, doi:10.2147/HMER.S137209
- 9. Düll M., et al. Newer Approaches to the Management of Pruritus in Cholestatic Liver Disease. Curr Hepatology Rep 19, 86–95 (2020). https://doi.org/10.1007/s11901-020-00517-x
- 10. European Association for the Study of the Liver. "EASL Clinical Practice Guidelines: management of cholestatic liver diseases." Journal of hepatology vol. 51,2 (2009): 237-67. doi:10.1016/j.jhep.2009.04.009
- 11. Khurana., et al. "Rifampin is safe for treatment of pruritus due to chronic cholestasis: a meta-analysis of prospective randomized-controlled trials." Liver international: official journal of the International Association for the Study of the Liver vol. 26,8 (2006): 943-8. doi:10.1111/j.1478-3231.2006.01326.x
- 12. Thébaut., et al. "Sertraline as an Additional Treatment for Cholestatic Pruritus in Children." Journal of pediatric gastroenterology and nutrition vol. 64,3 (2017): 431-435. doi:10.1097/MPG.000000000001385
- 13. Mayo, et al. "Sertraline as a first-line treatment for cholestatic pruritus." Hepatology (Baltimore, Md.) vol. 45,3 (2007): 666-74. doi:10.1002/hep.21553
- 14. Cies., et al. "Treatment of cholestatic pruritus in children." American journal of health-system pharmacy: AJHP: official journal of the American Society of Health-System Pharmacists vol. 64,11 (2007): 1157-62. doi:10.2146/ajhp060453
- 15. Zellos., et al. Use of oral naltrexone for severe pruritus due to cholestatic liver disease in children. J Pediatr Gastroenterol Nutr. 2010 Dec;51(6):787-9. doi: 10.1097/MPG.0b013e3181eb5ac0. PMID: 20948447.
- 16. Alagille syndrome Information for Physicians. The Childhood Liver Disease Research Network. Accessed May 26, 2023. https://childrennetwork.org/For-Physicians/Alagille-Syndrome-Information-for-Physicians
- 17. Alagille syndrome. National Organization for Rare Disease. Updated 2020. Accessed May 26, 2023. https://rarediseases.org/rare-diseases/alagille-syndrome/
- 18. Kohut TJ, Gilbert MA, Loomes KM. Alagille Syndrome: A Focused Review on Clinical Features, Genetics, and Treatment. Semin Liver Dis. 2021;41(4):525-537. doi:10.1055/s-0041-1730951
- 19. Kronsten V, Fitzpatrick E, Baker A. Management of cholestatic pruritus in paediatric patients with alagille syndrome: the King's College Hospital experience. J Pediatr Gastroenterol Nutr. 2013;57(2):149-154. doi:10.1097/MPG.0b013e318297e384
- 20. Yerushalmi B, Sokol RJ, Narkewicz MR, Smith D, Karrer FM. Use of rifampin for severe pruritus in children with chronic cholestasis. J Pediatr Gastroenterol Nutr. 1999;29(4):442-447. doi:10.1097/00005176-199910000-00013
- 21. Narkewicz MR, Smith D, Gregory C, Lear JL, Osberg I, Sokol RJ. Effect of ursodeoxycholic acid therapy on hepatic function in children with intrahepatic cholestatic liver disease. J Pediatr Gastroenterol Nutr. 1998;26(1):49-55. doi:10.1097/00005176-199801000-00009
- 22. Mozer-Glassberg Y, Hojsak I, Zevit N, Shapiro R, Shamir R. Pruritus responsive to naltrexone in a patient with cholestatic liver disease. Isr Med Assoc J. 2011;13(2):111-112.
- 23. Ebhohon E, Chung RT. Systematic review: efficacy of therapies for cholestatic pruritus. Therap Adv Gastroenterol. 2023;16:17562848231172829. Published 2023 May 25. Doi:10.1177/17562848231172829
- 24. Alagille syndrome Information for Physicians. The Childhood Liver Disease Research Network. Accessed December 16, 2021. <a href="https://childrennetwork.org/For-Physicians/Alagille-Syndrome-Information-for-Physicians">https://childrennetwork.org/For-Physicians/Alagille-Syndrome-Information-for-Physicians</a>
- 25. Alagille syndrome. National Organization for Rare Disease. Updated 2020. Accessed December 16, 2021. https://rarediseases.org/rare-diseases/alagille-syndrome/
- Shneider, Benjamin L et al. "Placebo-Controlled Randomized Trial of an Intestinal Bile Salt Transport Inhibitor for Pruritus in Alagille Syndrome." Hepatology communications vol. 2,10 1184-1198. 24 Sep. 2018, doi:10.1002/hep4.1244
- 27. Gonzales E, Hardikar W, Stormon M, et al. Efficacy and safety of maralixibat treatment in patients with Alagille syndrome and cholestatic pruritus (ICONIC): a randomised phase 2 study. Lancet. 2021;398(10311):1581-1592. doi:10.1016/S0140-6736(21)01256-3
- 28. Miethke A.G., Moukarzel A., Porta G., et al. Maralixibat in progressive familial intrahepatic cholestasis (MARCH-PFIC): a multicentre, randomized, double-blind, placebo-controlled, phase 3 trial. *Lacent Gastroenterol Hepatol*. 2024. Doi: 10.1016/ S2468-1253(24)00080-3

# **Related Policies**

Currently there are no related policies.

Action and Summary of Changes	Date
Added new strength of 19 mg/mL into QL table	09/2024
New policy titled Ileal Bile Acid Transporter Inhibitors created, combining previous maralixibat (Livmarli) and odevixibat (Bylvay) policies. New indication for maralixibat (Livmarli) added which is in the treatment of PFIC.	06/2024
Maralixibat (Livmarli) has been added as a step requirement for odevixibat (Bylvay) when the request is for ALGS.	11/2023
Original maralixibat (Livmarli) and odevixibat (Bylvay) policies renewal evaluation changed from 12 to six months; added ondansetron as an example of accepted medications in serotonin inhibitor class, updated supportive evidence sections, added related policies sections. New Alagille Syndrome indication added for odevixibat (Bylvay).	07/2023
Original maralixibat (Livmarli) policy created	02/2022
Original odevixibat (Bylvay) policy created	11/2021



# inavolisib (Itovebi™)



Policy Type: PA/SP Pharmacy Coverage Policy: UMP315

Split Fill Management\*

# **Description**

Inavolisib (Itovebi) is an orally administered kinase inhibitor with activity against PIK3CA mutation.

# **Length of Authorization**

Initial: Six monthsRenewal: 12 months

# **Quantity Limits**

Product Name	Indication	Dosage Form	Quantity Limit
inavolisib (Itovebi)	Breast cancer, HR-positive, HER2- negative, PIK3CA mutated, endocrine-	3 mg tablets	s 28 tablets/28 days
, ,	resistant, advanced or metastatic	9 mg tablets	,

- I. Inavolisib (Itovebi) may be considered medically necessary when the following criteria are met:
  - A. Member is 18 years of age or older; AND
  - B. Medication is prescribed by, or in consultation with, an oncologist; AND
  - C. Medication will be used in combination with fulvestrant (Faslodex) and palbociclib (Ibrance)\*; AND
  - D. Medication will <u>not</u> be used in combination with any other oncology therapy except for fulvestrant (Faslodex) and palbociclib (Ibrance)\*; **AND**
  - E. Member has <u>not</u> previously progressed on, or after, treatment with another cyclin-dependent kinase (CDK) 4/6 inhibitor [e.g., ribociclib (Kisqali), abemaciclib (Verzenio), palbociclib (Ibrance)] or *PIK3CA* active agent [e.g., alpelisib (Piqray), or capivasertib (Truqap)]; **AND**
  - F. Medication will be used as first-line therapy in the locally advanced or metastatic setting; **AND**
  - G. A diagnosis of locally advanced or metastatic breast cancer when the following are met:
    - 1. Breast cancer is hormone receptor (HR)-positive and human epidermal growth factor receptor 2 (HER2)-negative; **AND**
    - 2. Documentation of a PIK3CA mutation; AND
    - 3. Breast cancer is endocrine resistant, defined by disease progression on or within 12 months of completing adjuvant endocrine therapy (e.g., letrozole, anastrozole, exemestane, tamoxifen)



<sup>\*</sup>Please note: medications notated with an asterisk may require additional review.

- II. Inavolisib (Itovebi) is considered <u>investigational</u> when used for all other conditions, including but not limited to:
  - A. As monotherapy for any indication
  - B. In combination with another cyclin-dependent kinase 4 and 6 (CDK4/6) inhibitor such as ribociclib (Kisqali) or abemaciclib (Verzenio)
  - C. Early breast cancer (neoadjuvant)
  - D. For the treatment of any other condition except for advanced or metastatic breast cancer
  - E. After progression on another Phosphoinositide 3-kinase (PI3K) inhibitor

- I. Member has received a previous prior authorization approval for this agent through this health plan or has been established on therapy from a previous health plan; **AND**
- II. Member is not continuing therapy based off being established on therapy through samples, manufacturer coupons, or otherwise. If they have, initial policy criteria must be met for the member to qualify for renewal evaluation through this health plan; **AND**
- III. Member has experienced disease response to treatment defined by stabilization of disease or decrease in tumor size or tumor spread; **AND**
- IV. Medication will be used in combination with fulvestrant (Faslodex) and palbociclib (Ibrance)\*;

  AND
- V. Medication will <u>not</u> be used in combination with any other oncology therapy except for fulvestrant (Faslodex) and palbociclib (Ibrance)\*

## **Supporting Evidence**

- I. Inavolisib (Itovebi) is FDA approved in adults aged 18 years of age and older. Use in members younger than 18 years of age is not appropriate due to lack of established efficacy and safety.
- II. Given the complexities involved with the diagnosis, treatment approaches, and management of therapy for the indicated population, treatment with inavolisib (Itovebi) should be initiated by, or in consultation with, an oncologist.
- III. Inavolisib (Itovebi) is not FDA approved and has not been well studied in combination with oncolytic therapies other than fulvestrant (Faslodex) and palbociclib (Ibrance) at this time. Safety and efficacy as monotherapy or in combination with other regimens remains undetermined.
- IV. Current evidence is insufficient to determine if inavolisib (Itovebi), fulvestrant, and palbociclib (Ibrance) triple combination will remain efficacious when used after disease progression on a CDK 4/6 inhibitor in the early breast cancer or in metastatic breast cancer stages [ribociclib (Kisqali), abemaciclib (Verzenio), palbociclib (Ibrance)]. The INAVO120 inclusion criteria allowed use of prior CDK 4/6 inhibitors only if they were used in the early breast cancer stages and if progression occurred >12 months after CDK 4/6 inhibitor treatment completion. However, there were only four patients enrolled with this characteristic, precluding any definitive conclusions. There is a concern for cross-resistance between CDK 4/6 inhibitors which may render subsequent CDK 4/6 inhibitors ineffective. Benefits of continuing CDK 4/6 inhibitor beyond



<sup>\*</sup>Please note: medications notated with an asterisk may require additional review.

progression remain controversial and largely unknown at this time, necessitating high quality randomized controlled trials to explore this question. PostMONARCH, a Phase 3 study, and MAINTAIN, a Phase 2 study, evaluated this question, demonstrating improved progression free survival (PFS) when abemaciclib (Verzenio) or ribociclib (Kisqali) was used after progression on CDK 4/6 inhibitors; however, overall survival data remains immature, precluding any conclusions of the impact on overall survival. PALMIRA trial looked at continuing palbociclib (Ibrance) in the second line setting after previous progression on a palbociclib (Ibrance) based regimen. Results demonstrated that continuing palbociclib (Ibrance) did not significantly improve PFS compared to second-line endocrine therapy alone. ELAINE 3 and EMBER 3 are other trials evaluating this question, results of which are not available at this time. Currently, there is no high-quality prospective data to suggest that continuation of CDK 4/6 inhibitor beyond initial progression is effective and more high-quality data is required before this approach can be considered standard of care.

- V. Current evidence is insufficient to determine if (Itovebi), palbociclib (Ibrance), and fulvestrant triple regimen will remain efficacious after disease progression on another PI3K inhibitor such as alpelisib (Piqray), or an agent with activity against mutant *PIK3CA*, capivasertib (Truqap). Safety and efficacy of such use has not been established and remains experimental and investigational.
- VI. Treatment with inavolisib (Itovebi) in combination with palbociclib (Ibrance) and fulvestrant is appropriate when used as first-line in the locally advanced or metastatic setting as this is how inavolisib (Itovebi) was studied. Use in this setting is supported by the National Comprehensive Cancer Network (NCCN) breast cancer guidelines (category 1 recommendation). In the first-line setting, inavolisib (Itovebi) joins CDK 4/6 inhibitors ribociclib (Kisqali), abemaciclib (Verzenio), and palbociclib (Ibrance) in combination with aromatase inhibitors (AI) or fulvestrant. These are preferred first-line regimens for patients with HR-positive/HER2-negative, advanced or metastatic breast cancer irrespective of *PIK3CA* mutation and endocrine resistance. Inavolisib (Itovebi) has not been evaluated in second-line or beyond settings of advanced or metastatic breast cancer.
- VII. A diagnosis of locally advanced or metastatic breast cancer with presence of documented HRpositive/HER2-negative, PIK3CA mutated, endocrine resistant tumor profile is required as this is the only setting where inavolisib (Itovebi) has demonstrated adequate efficacy and safety. The pivotal trial, INAVO120, was a Phase 3, double-blind, placebo-controlled trial (N=325) studying patients with HR-positive/HER2-negative, locally advanced or metastatic breast cancer with progression during, or within. 12 months of completing adjuvant endocrine treatment with an aromatase inhibitor or tamoxifen, in combination with palbociclib (Ibrance) and fulvestrant. Patients who had progressed with CDK 4/6 inhibitors in the neoadjuvant or adjuvant setting more than 12 months after finishing CDK 4/6 inhibitor therapy were included in the study (n=4). Patients receiving prior systemic therapy for metastatic breast cancer and those with HbA1C >6% or diabetes were excluded. The majority of participants were female (98%), White (59%), with three or more organs with metastases (51%), secondary endocrine resistance (66%), and neoadjuvant or adjuvant chemotherapy (83%), and tamoxifen (48%) use. The primary efficacy outcome was median progression free survival (PFS) which was statistically significant and in favor of inavolisib (Itovebi), palbociclib (Ibrance), and fulvestrant (Faslodex) treatment arm (15 months) compared to placebo, palbociclib (Ibrance), and fulvestrant (Faslodex) (7.3 months), HR 0.43 (0.32-0.59), p<0.001. Median overall survival was immature at the time of data cut-off. The

overall quality of the data is low due to lack of mature OS data and use of surrogate outcomes (e.g., PFS) which do not have a strong correlation with improvements in OS in metastatic breast cancer space.

# **Investigational or Not Medically Necessary Uses**

- I. Inavolisib (Itovebi) has not been FDA-approved, or sufficiently studied for safety and efficacy for the conditions or settings listed below:
  - A. As monotherapy for any indication
    - i. There are currently no active Phase 2 or Phase 3 clinical trials studying inavolisib (Itovebi) as monotherapy for any indication
  - B. In combination with another cyclin-dependent kinase 4 and 6 (CDK4/6) inhibitor such as ribociclib (Kisqali) or abemaciclib (Verzenio)
    - i. A Phase 1/2 trial (NCT03424005) is currently underway which is studying inavolisib (Itovevi) in combination with ribociclib (Kisqali) and abemaciclib (Verzenio) as well as other oncolytic therapies such as trastuzumab. Results are not available at this time. Study completion is estimated as 2028.
  - C. Early breast cancer (neoadjuvant)
    - i. A Phase 2 study is currently in process comparing neoadjuvant endocrine therapy in combination with trastuzumab, pertuzumab +/- inavolisib (Itovebi) in patients with early breast cancer. Results are not available at this time. Study completion is estimated in 2027.
  - D. For the treatment of any other condition except for advanced or metastatic breast cancer
    - i. A Phase 2 study is evaluating efficacy and safety of inavolisib (Itovebi) in combination with various oncolytic therapies in the treatment of ovarian cancer.
       Results are not available at this time. Study completion is estimated as 2028.
  - E. After progression on another Phosphoinositide 3-kinase (PI3K) inhibitor
    - i. There are currently no active Phase 2 or Phase 3 clinical trials studying inavolisib (Itovebi) in this setting.

#### References

- 1. Itovebi product dossier. Genentech, Inc; November 2024.
- 2. Itovebi. Package Insert. Genentech, Inc; November 2024.
- 3. National Comprehensive Cancer Network. Breast Cancer. NCCN. November 11, 2024. Accessed December 3, 2024. https://www.nccn.org/professionals/physician\_gls/pdf/breast.pdf
- Turner NC, Im SA, Saura C, et al. Inavolisib-Based Therapy in PIK3CA-Mutated Advanced Breast Cancer. N Engl J Med. 2024;391(17):1584-1596. doi:10.1056/NEJMoa2404625
- Mittal A, Molto Valiente C, Tamimi F, et al. Filling the Gap after CDK4/6 Inhibitors: Novel Endocrine and Biologic Treatment Options for Metastatic Hormone Receptor Positive Breast Cancer. Cancers (Basel). 2023;15(7):2015. Published 2023 Mar 28. doi:10.3390/cancers15072015



<sup>\*</sup> The Moda Split Fill program is a physician-centric, patient engagement program intended to provide enhanced patient and physician support while accomplishing the goals of minimizing waste and avoiding incremental healthcare costs due to medication intolerance and unexpected change or termination of therapy regimen. Under the Split Fill program, the identified medications are programmed for fills of up to a 14 or 15-day supply for the duration of the first three months (86 or 90 days) of therapy. This program affords additional interactions with a specialty pharmacist, allowing more frequent assessments of side effects and barriers to adherence. Each fill is administered at half of the member cost-share, thereby reducing the economic burden if they must discontinue therapy mid-month.

# **Related Policies**

Policies listed below may be related to the current policy. Related policies are identified based on similar indications, similar mechanisms of action, and/or if a drug in this policy is also referenced in the related policy.

Policy Name	Disease state
alpelisib (Piqray, Vijoice)	Breast cancer, HR+, HER2-, PIK3CA+, advanced or metastatic
Cyclin-Dependent Kinase (CDK) 4/6 Inhibitors	Breast cancer, HR+, HER2-, advanced or metastatic
elacestrant (Orserdu)	Breast cancer, HR+, HER2-, ESR1+, advanced or metastatic
capivasertib (Truqap)	Breast cancer, HR+, HER2-, PIK3CA/AKT1/PTEN+, advanced or metastatic

Action and Summary of Changes	Date
Policy created	02/2025



# inotersen (TEGSEDI®)



Policy Type: PA/SP Pharmacy Coverage Policy: UMP207

# **Description**

inotersen (Tegsedi) is a subcutaneously administered antisense oligonucleotide inhibitor.

# **Length of Authorization**

Initial: Six monthsRenewal: 12 months

# **Quantity limits**

inotersen (Tegsedi)	Indication	Quantity Limit	DDID
284 mg/1.5 mL syringe	hereditary transthyretin-	6 mL/28 days	204500
	mediated amyloidosis		

#### **Initial Evaluation**

- I. inotersen (Tegsedi) may be considered medically necessary when the following criteria are met:
  - A. Prescribed by or in consultation with a neurologist or cardiologist; AND
  - B. A diagnosis of hereditary transthyretin-mediated amyloidosis (hATTR) when the following are met:
    - 1. Age 18 years and older; AND
    - Documented transthyretin variant (TTR mutation) by genotyping (e.g., V30M);
       AND
    - Documented amyloid deposit by biopsy; AND
    - 4. Patient has a platelet count > 100 × 109/L; AND
    - 5. Documentation of one of the following:
      - i. Patient has a baseline polyneuropathy disability (PND) score ≤ IIIb
      - ii. Patient has a baseline FAP Stage 1 or 2
      - iii. Patient has a baseline neuropathy impairment (NIS) score ≥ 10 and ≤ 130

#### **AND**

- 6. Presence of clinical signs and symptoms of the disease (e.g., peripheral sensorimotor polyneuropathy, autonomic neuropathy, motor disability, etc.); **AND**
- 7. No prior liver transplant or anticipated liver transplant; AND
- 8. New York Heart Association (NYHA) functional classification of <3; AND
- 9. Does not have presence of known type 1 or type 2 diabetes mellitus; AND
- 10. Does not have renal insufficiency (defined as CrCl <60 mL/min); AND
- 11. Patient has tried and failed or has a contraindication to patisiran (Onpattro); AND
- 12. Inotersen (Tegsedi) will not be used in combination with patisiran (Onpattro) or tafamidis meglumine (Vyndagel)



- II. inotersen (Tegsedi) is considered <u>investigational</u> when used for all other conditions, including but not limited to:
  - A. Cardiac amyloidosis due to wild-type or mutant TTR

- I. Patient has previously received treatment with inotersen (Tegsedi); AND
- II. Documentation of one of the following:
  - A. Patient has a baseline polyneuropathy disability (PND) score ≤ IIIb; **OR**
  - B. Patient has a baseline FAP Stage 1 or 2; OR
  - C. Patient has a baseline neuropathy impairment (NIS) score  $\geq$  10 and  $\leq$  130

### AND

- III. Documentation that the patient has experienced a positive clinical response to inotersen (Tegsedi) (e.g., improved neurologic impairment, motor function, quality of life, slowing of disease progression, etc.); AND
- IV. Inotersen (Tegsedi) will not be used in combination with patisiran (Onpattro) or tafamidis meglumine (Vyndaqel); **AND**
- V. Absence of unacceptable toxicity from the medication

# **Supporting Evidence**

- I. In the pivotal NEURO-TTR trial leading to approval, inotersen (Tegsedi) was studied in adults with stage 1 (patient is ambulatory) or stage 2 (patient is ambulatory with assistance) hereditary transthyretin amyloidosis with polyneuropathy.
- II. Diagnosis of the hereditary form of ATTR requires demonstration of a TTR gene mutation. Although mass spectrometry can demonstrate a mass difference between wild-type and TTR protein variants in serum, it does not specify the site and kind of amino acid substitution in a number of disease-related *TTR* gene mutations; thus, DNA sequencing is usually required.
- III. Use of inotersen (Tegsedi) is contraindicated in patients with platelet count less than 100 x 109/L, history of acute glomerulonephritis caused by inotersen (Tegsedi), or history of hypersensitivity reaction to inotersen (Tegsedi).
- IV. Patients with a PND score greater than IIIb (i.e. PND of IV) are confined to a wheelchair or bedridden. Patients with FAP stage 1 have unimpaired ambulation, stage 2 require assistance with ambulation, and FAP stage 3 patients are wheelchair bound or bedridden. As mentioned above, all patients included in the study were ambulatory. Patents included also had a baseline NIS score ≥ 10 and ≤ 130.
- V. Additional exclusion criteria in the NEURO-TTR trial consisted of prior liver transplant or anticipated liver transplant, New York Heart Association (NYHA) functional classification of <3, presence of known type 1 or type 2 diabetes mellitus, and renal insufficiency (defined as CrCl <60 mL/min).</p>
- VI. Inotersen (Tegsedi) carries two black box warnings related to potential for life-threatening thrombocytopenia and glomerulonephritis that may require immunosuppressive treatment and may result in dialysis. Tegsedi is available only through a restricted program under a Risk Evaluation and Mitigation Strategy (REMS) program because of these risks. Patisiran (Onpattro) is also indicated and FDA approved for the polyneuropathy of hATTR in adults and provides a more favorable safety profile. Onpattro efficacy was evaluated in a randomized, double-blind,



- placebo-controlled trial in adults with polyneuropathy caused by hATTR amyloidosis. Onpattro met its primary endpoint of change from baseline to Month 18 in the modified Neuropathy Impairment Score +7 (mNIS+7).
- VII. Use of inotersen (Tegsedi) in combination with other therapies for hATTR (e.g., patisiran (Onpattro) or tafamidis meglumine (Vyndagel) has not been studied.

# **Investigational or Not Medically Necessary Uses**

- I. Cardiac amyloidosis due to wild-type or mutant TTR
  - A. Pivotal trials leading to FDA approval were specifically in the <a href="hereditary">hereditary</a> transthyretin-mediated amyloidosis setting. Wild-type TTR is not considered hereditary. Inotersen (Tegsedi) in this setting is under investigation, trials have not yet started recruiting.

#### References

- 1. Tegsedi [Prescribing Information]. Carlsbad, CA: Ionis Therapeutics, Inc., 2018.
- 2. Adams D, Gonzalez-Duarte A, O'Riordan WD, et al. Patisiran, an RNAi Therapeutic, for Hereditary Transthyretin Amyloidosis. NEJM. 2018;379(1):11-21. doi:10.1056/NEJMoa1716153.
- 3. Buxbaum J. Oligonucleotide Drugs for Transthyretin Amyloidosis. NEJM. 2018;379(1):82-85. doi:10.1056/NEJMe1805499.
- 4. Gonzalez-Duarte A, Adams D, O'Riordan W, et al. Changes in Neuropathy Stage in Patients with Hereditary Transthyretin-Mediated Amyloidosis Following Treatment with Patisiran, an Investigational RNAi Therapeutic: An Analysis from the Phase 3 APOLLO Study. Available at: http://www.alnylam.com/wp-content/uploads/2018/03/5.-APOLLO-PND-FAP\_FINAL.pdf.
- 5. Center for Drug Evaluation and Research. Tegsedi (inotersen) Summary Review. Application Number: 211172Orig1s000. Available at:
  - https://www.accessdata.fda.gov/drugsatfda\_docs/nda/2018/211172Orig1s000SumR.pdf
- 6. Benson MD, Waddington-cruz M, Berk JL, et al. Inotersen Treatment for Patients with Hereditary Transthyretin Amyloidosis. N Engl J Med. 2018;379(1):22-31.
- Coelho T, Ericzon B, Falk R, et al. A Guide to Transthyretin Amyloidosis. Available at: http://www.amyloidosis.org/wp-content/uploads/2017/05/2017-ATTR-guide.pdf.
- 8. Ando Y, Coelho T, Berk JL, et al. Guideline of transthyretin-related hereditary amyloidosis for clinicians. Orphanet J Rare Dis. 2013;8(1):1-18. doi:10.1186/1750-1172-8-31.

Date Created	January 2019
Date Effective	February 2019
Last Updated	January 2019
Last Reviewed	01/2019

Action and Summary of Changes	Date
Criteria created	01/2019



# Interferon Gamma-1B (Actimmune®) UMP POLICY



# Policy Type: PA/SP PI

# Pharmacy Coverage Policy: UMP238

# **Description**

Interferon Gamma-1B (Actimmune®) is a subcutaneously administered medication which works through an unknown mechanism of action after binding to the cell's surface. The three major groups of interferons (alpha, beta, gamma) all have overlapping properties. Interferon gamma binds to a different surface receptor than alpha and beta and is considered a Type 2 interferon. Specific effects from using interferon gamma include activation of natural killer (NK) cells, enhancement of the oxidative metabolism of macrophages, and antibody dependent cellular cytotoxicity (ADCC).

# **Length of Authorization**

Initial: 12 monthsRenewal: 12 months

# **Quantity Limits**

Product Name	Dosage Form	Indication	Quantity Limit
			BSA* <b>over</b> 0.5 m <sup>2</sup> :
Interferon Gamma-1B	100mcg (2 million	Severe Malignant	50mcg/m <sup>2</sup> Three
		Osteopetrosis (SMO);	times weekly
	IU)/0.5ml vial	Chronic Granulomatous	BSA* equal to or less than
(Actimmune <sup>®</sup> )		Disease (CGD)	0.5m <sup>2</sup> : 1.5mg/kg/dose
			Three times weekly

<sup>\*</sup>maximum dose: 50mcg/m<sup>2</sup> Body surface area (BSA

- Interferon Gamma-1B (Actimmune) may be considered medically necessary when the following criteria are met:
  - A. Medication is prescribed by, or in consultation with, a specialist (e.g., endocrinologist, immunologist, geneticist); **AND**
  - B. Member will not use this medication in combination with another biologic or other non-biologic specialty medication; **AND**
  - C. A diagnosis of one of the following:
    - 1. Chronic granulomatous disease (CGD); AND
      - i. Attestation the member has a confirmed molecular genetic test and/or by neutrophil-functioning test confirming diagnosis; **AND**
      - ii. Member is on continuous daily antibiotic therapy (e.g., sulfamethoxazoletrimethoprim) and antifungal therapy (e.g., itraconazole) for infection prophylaxis; OR
    - 2. Severe Malignant Osteopetrosis (SMO); AND



- Member has confirmed genetic testing identifying a mutation linked to severe, infantile, malignant osteopetrosis; AND
- ii. Member has had a radiographic (x-ray) image confirming skeletal features related to osteopetrosis
- II. **Interferon Gamma-1B (Actimmune)** is considered <u>investigational</u> when used for all other conditions, including but not limited to:
  - A. Atopic Dermatitis
  - B. Renal Cell Carcinoma
  - C. Mycosis Fungoides/Sezary Syndrome
  - D. Friedreich's Ataxia
  - E. Noninfantile osteopetrosis (conditions outside of severe, infantile (SMO))

- I. Member has received a previous prior authorization approval for this agent through this health plan or has been established on therapy from a previous health plan; **AND**
- II. Member is not continuing therapy based off being established on therapy through samples, manufacturer coupons, or otherwise. If they have, initial policy criteria must be met for the member to qualify for renewal evaluation through this health plan; **AND**
- III. Member has exhibited improvement or stability of disease symptoms [e.g., reduction in primary infections, stabilization of platelet or hemoglobin counts, decrease/stabilization in optic atrophy]

# **Supporting Evidence**

- I. Chronic granulomatous disease (CGD) is a rare and inherited primary immune deficiency disorder affecting white blood cells and the body's ability to resist infections caused by certain types of bacterial and fungal species. Overtime, this causes the body to develop chronic inflammation of the tissues, known as granulomas, which can be widely distributed over the body and have the potential to develop into life-threatening infections of the skin, lungs, and bones.
- II. In CGD, there is a genetic mutation in one of five genes that cause a defect in an enzyme called phagocyte NADPH oxidase; this enzyme is used by certain white blood cells in the cell killing process of certain bacteria and fungi. Usually this is routinely done in children with a family history of CGD or will be performed in children who have symptoms that match the symptom profile. The first testing done is either the DHR (dihydrorhodamine) (flow cytometry test) or the NBT (nitroblue tetrazolium) test. Both work in a similar manner and check to see if the patient's blood cells are producing the enzyme NADPH oxidase. The DHR test will change the fluorescein of dihydrorhodamine and that can be detected by the flow cytometer; the NBT test will change the color of the cell itself and this can be then seen under a microscope. Once a positive result is found on either test, genetic testing is done to assess which mutation the patient has, as the type of mutation can impact how the disease might present and when it might present (i.e. later in life in certain carriers; more autoimmune manifestations like Raynaud's, oral ulcers) and this genetic testing is important for carriers to know the genetic potential of passing to any children they might have.

- III. As CGD is a genetic disease, the first symptoms are usually noticed during infancy or childhood, though cases have been reported not diagnosed until the early teens or even adulthood. Standard of care consists of continuous antibiotic therapy to help prevent infections, such as trimethoprim/sulfamethoxazole to prevent bacterial infections and itraconazole for anti-fungal protection. Corticosteroids are also helpful for treating granulomatous complications and to bring down inflammation. The only potential cure for CGD is a bone marrow transplant which has been successful in some patients. Interferon gamma-1B has been shown in vitro and in vivo to correct parts of the damage to the oxidative metabolic system of the cells and therefore, help improvement their microbe killing potential (ability to kills bacteria, fungi, and viruses).
- IV. Actimmune was approved by the FDA for use in CGD following a randomized, double blind, placebo-controlled trial to determine if Actimmune used subcutaneously (SQ) three times a week could decrease the incidence of serious infectious episodes and improve existing infectious and inflammatory conditions of those enrolled in the study with CGD. A hundred and twenty-eight patients were enrolled, of those enrolled all had different methods of genetic inheritance and most patients were on prophylactic antibiotics. Patients had a median age of 14.6 years but ranged from 1-44 years. The study itself ended early following demonstration of a highly statistically significant benefit of Actimmune compared to placebo, (p=0.0036) for the primary endpoint of the study, time to a serious infection. There was a 67% reduction in relative risk of serious infections in those receiving Actimmune to place (N=63 to N=65, respectively) and additional evidence for the treatment benefit of Actimmune showed a twofold reduction in the number of primary infections (30, placebo and 14, Actimmune; p=0.002).
- V. Osteopetrosis is a genetic disease marked by increased bone density from a defect in the bone being reabsorbed into the cells by osteoclasts. This leads to bone being made up/built of a defective structure causing them to be brittle and likely to fracture; this often leads to misclassification under a type of bone fragility. Three types of osteopetrosis exist and are differentiated based on the genetic mutation. The autosomal recessive form, severe malignant osteopetrosis (SMO) [sometimes referred to as malignant infantile osteoporosis (MIOP)], is apparent soon after birth and shortens life expectancy, usually leading to death within the first decade of life, affecting about 1 in 250,000 people. Genetic testing is recommended once an x-ray diagnosis is established because it can separate the different forms of osteopetrosis and provide meaningful effect on management strategies.
- VI. Additional types of osteopetrosis are Autosomal Dominant (aka Albers-Schonberg disease or ADO), Intermediate Autosomal (IAO), and Adult Delayed-Onset. ADO is the most common and usually has an onset in adolescence or adulthood with long bone involvement leading to fractures along these bones such as the femur and ulnar. Other common symptoms include hip osteoarthritis, scoliosis, osteomyelitis of the jawbone, and infection within the bone itself. IAO onsets in childhood and can cause skeletal changes as well as visual impairment from optic nerve compression but does not change life expectancy. Adult Delayed-Onset is a milder type of ADO with normal bone structure at birth and people tend to remain asymptomatic. In this later state, bone mass will increase with age, and usually osteomyelitis of the jaw is first symptom, followed by bone pain, fractures, back pain (along vertebra), and degenerative arthritis.
- VII. The only established cure for SMO is a hematopoietic stem cell transplant (HSCT) which allows restoration of bone resorption by the donor osteoclasts. Certain genetic mutations within SMO will not benefit from the transplant (those with the *RANKL* gene) and a large number of patients



develop some sort of progression neurodegeneration which is not helped with a HSCT. For patients where an HSCT is not appropriate, corticosteroids may be considered, but there is not strong evidence to support their routine use. Interferon Gamma-1B was approved to help delay disease progression along with dietary and nutrition support. Interferon Gamma-1B is not indicated for the other types of osteopetrosis as ADO, IAO, or Adult-Delayed; as they can all be managed by things such as calcitriol, to help stimulate osteoclasts, erythropoietin, or corticosteroids.

- VIII. Actimmune received FDA approval for SMO following a randomized, controlled trial in patients with SMO who received doses of Actimmune (three times weekly) + calcitriol or just calcitriol alone. The study only enrolled 16 patients with n=11 receiving study regime and n=5 receiving the controller alone; patients were a mean age of 1.5 years (1month-8 years). The study evaluated time to disease progression and treatment failure was considered to be disease progression based on four outcomes: 1. Death; 2. Significant reductions in hemoglobin or platelet counts; 3. Serious bacterial infections requiring antibiotics; or 4. A 50dB decrease in hearing or progressive optic atrophy. The median time to disease progression was significantly delayed in the study arm versus control arm. However, this was based on the observed data as time to progression in the treatment arm was at least 165 days versus 65 days in the calcitriol alone arm.
- IX. Actimmune has a similar safety profile as the other interferons. The most common adverse reactions include fever, headache, chills, myalgia, or fatigue. It is recommended to have baseline hematology, blood chemistries, and urinalysis prior to starting and at 3-month intervals once using the medication. It is further recommended for severe reactions, to dose reduce by 50% or discontinue the therapy until the ADE resolves. Examples of these serious adverse reactions are neutropenia, thrombocytopenia, elevations of AST/ALT, decreased mental status, and gait disturbances.
- X. As each of these FDA label indications are an involved genetic disorder, the request should be coming from a specialist with understanding of the disease state.

### **Investigational or Not Medically Necessary Uses**

- I. Interferon Gamma-1B (Actimmune) has not been FDA-approved, or sufficiently studied for safety and efficacy for the conditions or settings listed below:
  - A. Atopic Dermatitis (AD)
    - i. In 2000, a randomized, placebo-controlled study looked at the therapeutic effect of two different dosages of interferon gamma for AD for therapeutic efficacy. Fifty-one patients with severe recalcitrant AD were treated with interferon gamma (20 patients at low dose and 21 patients at high dose) SQ 3 x weekly for 12 weeks. Both groups reached treatment goals compared to placebo with statistical significance (p<0.05) and the higher dose showed more rapid improvement. The conclusion of the study was that interferon gamma was safe and effective for AD. Since then, there have been 6 other clinical trials, with largest enrolling 51 patients and the longest lasting 24 weeks, all noting improvement. Currently, this indication is considered experimental and investigational due to the lack of larger scale clinical trials or head-to-head clinical trials; coupled with the approval of the</p>

for the month published. They may have changed from previous months and may change in future months.

gold standard biologics such as Dupixent, for treatment of AD which occurred after the 2016 review article was published.

#### B. Renal Cell Carcinoma

i. A multicenter, randomized, placebo-controlled, double-blind trial for metastatic renal cell carcinoma was completed in 1999/2000. This trial enrolled 197 patients to receive either placebo or recombinant interferon gamma-1b (60 mcg/m2) SQ every 7 days until disease progression. There was no statistical significance (p=0.75) for the 95% confidence interval of overall response rate of interferon gamma-1b of 4% (1.4-11.5) to placebo of 6% (2.5-13.2). The study concluded with a statement that the lack of efficacy in this trial shows the importance of continued research in this field.

# C. Mycosis Fungoides/Sezary Syndrome

i. Support for this experimental use is supported by the National Comprehensive Cancer Network (NCCN) guidelines for Primary Cutaneous Lymphomas as level of evidence 2a. The trial used in the supporting evidence is from the late 1980s/early 1990s; the phase II trial had a total of 16 patients enrolled with various stages of cutaneous T-cell lymphomas (CTCL). Five patients had partial response with a median response of 10 months, and 6 others showed minor or mixed response. The trial suggested that interferon gamma has efficacy in the treatment of CTCL refractory to use interferon alpha (as being on another interferon was allowed by study design). The quality of this evidence is considered low at this time given the open label trial design, small sample size, and lack of comparator arm.

#### D. Friederichs's Ataxia

i. In 2016, Horizon Pharma launched a phase 3 trial, STEADFAST, to evaluate Actimmune for the treatment of Friederichs's Ataxia (FA). The study's primary endpoint was a change from baseline in the modified Friedreich's Ataxia Rating Scale at 26 weeks versus treatment with placebo. The scale is an exam-based rating scale that measuring progression using parameters such as speech, ability to swallow, upper and lower limb coordination, gait, and posture. The trial did not meet statistically significant to this end point or the secondary end points and was stopped prior to original end date due to this finding.

#### References

- 1. "Chronic Granulomatous Disease" National Organization for Rare Diseases (NORD) 2018 Chronic Granulomatous

  <u>Disease NORD (National Organization for Rare Disorders) (rarediseases.org)</u>
- 2. "Osteopetrosis" National Organization for Rare Diseases (NORD) 2018 Osteopetrosis NORD (National Organization for Rare Disorders) (rarediseases.org)
- 3. ACTIMMUNE [Prescribing Information]. Horizon therapeutics Ireland DAC. Dublin Ireland, US License NO 2022
- 4. Jang I-G, Yang J-K, Lee H-J, et al: Clinical improvement and immunohistochemical findings in severe atopic dermatitis treated with interferon gamma. J Am Acad Dermatol 2000; 42:1033-1040.
- 5. Anjani, Gummadi, Vignesh, Pandiarahan, et al: Recent Advances in chronic granulomatous disease. *Genes & Diseases* Volume 7, Issue 1, March 2020 Pages 84-92 <a href="https://doi.org/10.1016/j.gendis.2019.07.010">https://doi.org/10.1016/j.gendis.2019.07.010</a>
- 6. Brar K, Leung DY. Recent considerations in the use of recombinant interferon gamma for biological therapy of atopic dermatitis. *Expert Opin Biol Ther*. 2016;16(4):507-514. doi:10.1517/14712598.2016.1135898
- 7. Elhilali MM, Gleave M, Fradet Y, et al: Placebo-associated remissions in a multicentre, randomized, double-blind trial of interferon gamma-1b for the treatment of metastatic renal cell carcinoma. BJU International 2000; 86:613-618.



- 8. Kaplan EH, Rosen ST, Norris DB, Roenigk HH Jr, Saks SR, Bunn PA Jr. Phase II study of recombinant human interferon gamma for treatment of cutaneous T-cell lymphoma. J Natl Cancer Inst. 1990 Feb 7;82(3):208-12. doi: 10.1093/jnci/82.3.208. PMID: 2104937.
- 9. "Horizon Pharma plc Announces Topline Results from Phase 3 Study of ACTIMMUNE (interferon gamma-1b) in Friedreich's Ataxia" Horizon Pharma plc Announces Topline Results from Phase 3 Study of ACTIMMUNE® (interferon gamma-1b) in Friedreich's Ataxia | Horizon Therapeutics plc 12/08/2016

Action and Summary of Changes	Date
Policy created	10/2021



# istradefylline (Nourianz™) UMP POLICY



Policy Type: PA/SP Pharmacy Coverage Policy: UMP084

# **Description**

Istradefylline (Nourianz) is an orally administered adenosine receptor antagonist.

# **Length of Authorization**

Initial: Six monthsRenewal: 12 months

# **Quantity limits**

Product Name	Dosage Form	Indication	Quantity Limit	DDID
istradefylline (Nourianz)	20 mg tablets	Davida a a di a a a a	30 tablets/30 days	207954
	40 mg tablets	Parkinson's disease	30 tablets/30 days	207955

- I. Istradefylline (Nourianz) may be considered medically necessary when the following criteria below are met:
  - A. Member is 18 years or older; AND
  - B. Prescribed by or in consultation with a neurologist; AND
  - C. A diagnosis of **Parkinson's Disease** when the following are met:
    - 1. Treatment with one the following has been ineffective, contraindicated or not tolerated:
      - i. Carbidopa/levodopa IR up to five times a day; **OR**
      - ii. Carbidopa/levodopa XR/CR/ER; AND
    - Current or previous treatment with at least TWO of the following agents used as adjunctive treatment to levodopa/carbidopa has been ineffective, contraindicated, or not tolerated:
      - i. Dopamine agonist (e.g., ropinirole, pramipexole)
      - ii. COMT inhibitor (e.g., entacapone, tolcapone)
      - iii. MAO-B inhibitor (e.g., rasagiline, safinamide, selegiline); AND
    - 3. Provider attests that the member is experiencing OFF time after trial of first line Parkinson's medications (i.e., Carbidopa/levodopa at four times a day, add on therapy of dopamine agonist); **AND**
    - 4. Prescriber attests that member will be using istradefylline (Nourianz) in combination with carbidopa/levodopa
- II. Istradefylline (Nourianz) is considered <u>investigational</u> when used for all other conditions, including but <u>not limited to</u>:
  - A. Parkinson's disease WITHOUT documentation of motor fluctuations, "wearing off"



- B. Restless Leg Syndrome
- C. Promotion of Breathing Plasticity in Amyotrophic Lateral Sclerosis (ALS)

- I. Member has received a previous prior authorization approval for this agent through this health plan; **AND**
- II. Member is not continuing therapy based off being established on therapy through samples, manufacturer coupons, or otherwise. Initial policy criteria must be met for the member to qualify for renewal evaluation through this health plan; AND
- III. Prescriber attests that member will be using istradefylline (Nourianz) in combination with carbidopa/levodopa; **AND**
- IV. Documentation that member has a reduction in wearing off period from baseline.

# **Supporting Evidence**

- I. Due to the complexity around the diagnosis of Parkinson's disease (PD) and the treatment options, therapy should be prescribed by, or in consultation with, a neurologist.
- II. There is a lack of safety and efficacy data in the use of istradefylline (Nourianz) in those under the age of 18.
- III. Motor symptoms in PD affect as many as 77% of patients; these include physical, visible signs of PD: resting tremor, muscular rigidity, postural instability. These advance into falls, axial postural deformities, dysphagia, and in advanced disease, these pharyngeal dysfunctions have an increase aspiration risk and lead to higher numbers of upper respiratory tract infections and pneumonia. Pharmacotherapies for managing the symptoms of PD show the greatest efficacy early in the course of the disease. As symptoms become refractory to standard therapies, levodopa, patients begin experiencing fluctuations in symptoms (OFF periods) within two years of beginning therapy.
- IV. Levodopa, administered in oral carbidopa/levodopa formulations, is the mainstay and most effective medication for management of PD motor symptom management. Currently, motor fluctuations are managed by increasing the patient's levodopa dose, reducing intake of dietary protein with levodopa administration, using longer acting carbidopa/levodopa formulations, and adding other agents that can be clinically useful in extending "on" time (e.g., dopamine agonists, COMT inhibitors, and MAO-B inhibitors).
- V. The efficacy of istradefylline (Nourianz) as adjunctive treatment to levodopa/carbidopa in patients with PD experiencing "off" episodes was shown in four 12-week placebo-controlled trials that included a total of 1,143 patients. In these pivotal clinical trials, patients were experiencing at least two hours of daily OFF time and were receiving the following concomitant therapies: dopamine agonists (85%), COMT inhibitors (38%), MAO-B inhibitors (40%), anticholinergics (13%), and/or amantadine (33%). The primary efficacy endpoint was the change from baseline in the daily awake percentage of "off" time, or the change from baseline in daily "off" time. In all four studies, patients treated with istradefylline (Nourianz) experienced a statistically significant decrease compared to patients receiving a placebo.
- VI. The 2018 International Parkinson and Movement Disorder Society Evidence-Based Medicine Review reported istradefylline (Nourianz) to be "likely efficacious" and "possibly useful" for

clinical practice due to conflicting evidence but generally positive outcomes. Guidelines do not recommend one adjunctive therapy approach over another. The 2019 update did not give other guidance on motor therapies.

# **Investigational or Not Medically Necessary Uses**

- I. Parkinson's disease WITHOUT documentation of motor fluctuations, "wearing off"
  - A. Istradefylline (Nourianz) has not been studied in patients with Parkinson's disease who aren't experiencing motor fluctuations; therefore, it would be considered investigational when requested in this setting.
- II. Restless Leg Syndrome
- III. Promotion of Breathing Plasticity in Amyotrophic Lateral Sclerosis (ALS)

#### References

- 1. Nourianz [Prescribing Information]. Kyowa Kirin Inc.: Bedminster, NJ. August 2019.
- Fox, SH, et al. International Parkinson and Movement Disorder Society Evidence-Based Medicine Review: Update on Treatments for the Motor Symptoms of Parkinson's Disease. Movement Disorders 2018; 00:1-16. Available at: www.movementdisorders.org/MDS-Files1/Resources/PDFs/TreatmentsforMotorSymptomsofPD-2018.pdf
- 3. American Parkinson Disease Association (April 2017). Motor Fluctuations in Parkinson's Disease What You Need to Know. Available at: www.aoic.net/APDA/APDA1609arc/APDA%20Motor%20Fluctuations%20Fact%20Sheet.pdf
- UpToDate, Inc. Medical management of motor fluctuations and dyskinesia in Parkinson's disease. UpToDate [database online]. Waltham, MA. Last updated May 17, 2019 Available at: http://www.uptodate.com/home/index.html.
- 5. Food and Drug Administration [online press release]. FDA approves new add-on drug to treat off episodes in adults with Parkinson's disease. Available at: www.fda.gov/news-events/press-announcements/fda-approves-new-add-drug-treat-episodes-adults-parkinsons-disease. Updated August 27, 2019.
- LeWitt PA, Guttman M, Tetrud JW, et al. Adenosine A2A receptor antagonist istradefylline (KW-6002) reduces "off" time in Parkinson's disease: a double-blind, randomized, multicenter clinical trial (6002-US-005). Ann Neurol 2008:63:295-302.
- 7. Hauser RA, Shulman LM, Trugman JM, et al. Study of istradefylline in patients with Parkinson's disease on levodopa with motor fluctuations. Mov Disord 2008;23:2177-2185.
- 8. Stacy M, Silver D, Mendis T, et al. A 12-week, placebo-controlled study (6002-US-006) of istradefylline in Parkinson disease. Neurology 2008;70:2233-2240.
- 9. Pourcher E, Fernandez HH, Stacy M, Mori A, Ballerini R, Chaikin P. Istradefylline for Parkinson's disease patients experiencing motor fluctuations: results of the KW-6002-US-018 study. Parkinsonism Relat Disord 2012;18:178-184.

#### **Related Policies**

Policies listed below may be related to the current policy. Related policies are identified based on similar indications, similar mechanisms of action, and/or if a drug in this policy is also referenced in the related policy.

Policy Name	Disease state
pimavanserin (Nuplazid)	
levodopa_Inbrija	Parkinson's Disease
apomorphine_Apokyn_Kynmobi	



Action and Summary of Changes	Date
Annual updates; changes to initial requirements were made with removal of duration of OFF time requirement, addition of age, and reformatting of criteria requirements.	11/2023
Policy Created	9/2019



# Ivabradine (Corlanor®)



# Policy Type: PA

# Pharmacy Coverage Policy: UMP040

# **Description**

Ivabradine (Corlanor) is an orally administered direct and selective inhibitor of the hyperpolarization-activated cyclic nucleotide-gated (HCN-gated) channels, or the f-channels that are located in the cardiac sinoatrial node which results in a lowering of the heart rate.

# **Length of Authorization**

Initial: 12 monthsRenewal: 12 months

# **Quantity limits**

<b>Product Name</b>	Dosage Form	Indication	<b>Quantity Limit</b>
ivabradine	5 mg tablets	Heart Failure in Adult Patients;	60 tablets/30 days
	7.5 mg tablets	Heart Failure in Pediatric Patients;	60 tablets/30 days
(Corlanor)	5 mg/5 mL solution	Inappropriate Sinus Tachycardia	450 mL/30 days

- Ivabradine (Corlanor) may be considered medically necessary when the following criteria below are met:
  - A. Prescribed by or in consultation with a cardiologist; AND
  - B. A diagnosis of one of the following:
    - 1. Heart Failure in Adult Patients; AND
      - i. Prescribed by or in consultation with a cardiologist; AND
      - ii. The member have stable, symptomatic chronic heart failure; AND
      - iii. The member have left ventricular ejection fraction ≤ 35%; AND
      - iv. The member is in sinus rhythm with resting heart rate ≥ 70 beats per minute; **AND**
      - v. Treatment with maximally tolerated beta-blockers have been ineffective, contraindicated, or not tolerated; **AND**
      - vi. The member does not have any of the following contraindications:
        - a. Acute decompensated heart failure
        - b. Blood pressure less than 90/50 mmHg
        - c. Sick sinus syndrome, sinoatrial block or 3rd degree AV block, unless a functioning demand pacemaker is present
        - d. Resting heart rate less than 60 bpm prior to treatment
        - e. Severe hepatic impairment
        - f. Pacemaker dependence



g. Concomitant use of strong cytochrome CYP3A4 inhibitors (e.g. azole antifungals, macrolide antibiotics, HIV protease inhibitors);

OR

# 2. Heart Failure in Pediatric Patients; AND

- i. Member is ≥ 6 months years of age; AND
- ii. The member has stable symptomatic heart failure due to dilated cardiomyopathy; **AND**
- iii. The member is in sinus rhythm with elevated heart rate; AND
- iv. The member does not have any of the following contraindications:
  - a. Acute decompensated heart failure
  - b. Blood pressure less than 90/50 mmHg
  - c. Sick sinus syndrome, sinoatrial block or 3rd degree AV block, unless a functioning demand pacemaker is present
  - d. Resting heart rate less than 60 bpm prior to treatment
  - e. Severe hepatic impairment
  - f. Pacemaker dependence
  - g. Concomitant use of strong cytochrome CYP3A4 inhibitors (e.g. azole antifungals, macrolide antibiotics, HIV protease inhibitors);

OR

# 3. Inappropriate Sinus Tachycardia; AND

- i. The member has inappropriate sinus tachycardia; AND
- ii. The member does not have any of the following contraindications:
  - a. Acute decompensated heart failure
  - b. Blood pressure less than 90/50 mmHg
  - c. Sick sinus syndrome, sinoatrial block or 3rd degree AV block, unless a functioning demand pacemaker is present
  - d. Resting heart rate less than 60 bpm prior to treatment
  - e. Severe hepatic impairment
  - f. Pacemaker dependence
  - g. Concomitant use of strong cytochrome CYP3A4 inhibitors (e.g. azole antifungals, macrolide antibiotics, HIV protease inhibitors)
- II. Ivabradine (Corlanor) is considered <u>not medically necessary</u> when criteria above are not met and/or when used for:
  - A. Coronary artery disease with or without heart failure
- III. Ivabradine (Corlanor) is considered <u>investigational</u> when used for all other conditions, including but not limited to:
  - A. Non-stable, asymptomatic chronic heart failure
  - B. Pediatric heart failure not due to dilated cardiomyopathy



- I. Heart Failure in adults, heart failure in pediatrics, inappropriate sinus tachycardia; AND
  - A. Member has previously received treatment with ivabradine (Corlanor); AND
  - B. Continues to meet criteria identified in section I of the initial Evaluation; AND
  - C. Provider attest to stabilization of disease (e.g. heart rate reduction, reduction in hospitalization due to worsening heart failure); **AND**
  - D. Absence of unacceptable toxicity from the medication

# **Supporting Evidence**

- I. Ivabradine (Corlanor) is indicated to reduce the risk of hospitalization for worsening heart failure in adult patients with stable, symptomatic chronic heart failure with left ventricular ejection fraction ≤ 35%, who are in sinus rhythm with resting heart rate ≥ 70 beats per minute and either are on maximally tolerated doses of beta blockers or have a contraindication to beta-blocker use.
- II. ACC/AHA 2015 guideline recommends the use of ivabradine (Corlanor) [moderate evidence] over the historical standard treatment of beta-blockers [weak evidence] for the treatment of inappropriate sinus tachycardia.

# **Investigational or Not Medically Necessary Uses**

- I. Coronary artery disease
  - A. In the BEAUTIFUL and SIGNIFY trials, no benefits were found in patients with stable coronary artery disease with or without stable heart failure, who were given ivabradine (Corlanor).
- II. Non-stable, asymptomatic chronic heart failure
  - A. Ivabradine (Corlanor) has not been studied in patients with non-stable, asymptomatic chronic heart failure; therefore, it would be considered investigational when Corlanor is requested in that setting.
- III. Pediatric heart failure not due to dilated cardiomyopathy
  - A. Ivabradine (Corlanor) has not been studied in pediatric patients with heart failure that is not due to dilated cardiomyopathy; therefore, it would be considered investigational when Corlanor is requested in that setting.

# References

- 1. Corlanor [Prescribing Information]. Thousand Oaks, CA: Amgen, Inc. April 2019.
- Fox K, Ford I, Steg G, et al. Ivabradine for patients with stable coronary artery disease and left-ventricular systolic dysfunction (BEAUTIFUL): a randomised, double-blind, placebo-controlled trial. <u>Lancet.</u> 2008 Sep 6;372(9641):807-16. doi: 10.1016/S0140-6736(08)61170-8.
- 3. Ferrari R, Fox K. The role of heart rate may differ according to pathophysiology setting: from SHIFT to SIGNIFY. Eur Heart J. 2015;36:2042–2046



Date Created	May 2015
Date Effective	May 2015
Last Updated	August 2015
Last Reviewed	06/2019

Action and Summary of Changes	Date
Transitioned criteria to policy. In this transition, the following updates were made: added new indication for pediatric heart failure due to dilated cardiomyopathy, incorporated the approvable off-label indication of inappropriate sinus tachycardia, and added renewal criteria.	06/2019



# ixazomib (Ninlaro®)



Policy Type: PA/SP Pharmacy Coverage Policy: UMP129

# **Description**

Ixazomib (Ninlaro) is an orally administered reversible proteasome inhibitor that binds and inhibits chymotrypsin-like activity of the beta 5 subunit of the 20s proteasome.

# **Length of Authorization**

Initial: Three monthsRenewal: 12 months

# **Quantity limits**

Product Name	Dosage Form	Indication	Quantity Limit	
ixazomib (Ninlaro)	2.3 mg capsule	Previously treated multiple		
	3 mg capsule	myeloma, in combination with lenalidomide and	3 capsules/28 days	
	4 mg capsule	dexamethasone		

- I. Ixazomib (Ninlaro) may be considered medically necessary when the following criteria below are met:
  - A. Member is 18 years of age or older; AND
  - B. Medication is prescribed by, or in consultation with an oncologist or hematologist; AND
  - C. A diagnosis of **Previously treated multiple myeloma** when the following are met:
    - 1. The member has relapsed or refractory disease; AND
    - 2. The member has progressed on at least one prior therapy (e.g., melphalan, thalidomide, bortezomib, stem cell transplant, etc.); **AND**
    - The member has <u>not</u> previously progressed on or after lenalidomide (Revlimid);
    - 4. Ixazomib (Ninlaro) will be used in combination with lenalidomide (Revlimid) <u>AND</u> dexamethasone; **AND**
    - 5. Ixazomib (Ninlaro) will be <u>not</u> be used with any other oncolytic medication other than those noted above.
- II. Ixazomib (Ninlaro) is considered <u>investigational</u> when used for all other conditions, including but not limited to:
  - A. Graft-Versus-Host Disease
  - B. AL Amyloidosis
  - C. Non-Hodgkin lymphoma
  - D. Follicular lymphoma



- E. Breast cancer
- F. Mantle cell lymphoma
- G. Sarcoma
- H. Kidney cancer
- I. Central nervous system cancers

- I. Member has received a previous prior authorization approval for this agent through this health plan; **AND**
- II. Member is not continuing therapy based off being established on therapy through samples, manufacturer coupons, or otherwise. Initial policy criteria must be met for the member to qualify for renewal evaluation through this health plan; **AND**
- III. Ixazomib (Ninlaro) is prescribed by, or in consultation with, an oncologist or hematologist; AND
- IV. Clinical documentation of response to treatment such as stabilization or improvement in disease or symptoms; **AND**
- V. Will be used in combination with lenalidomide (Revlimid) AND dexamethasone; AND
- VI. Will <u>not</u> be used in combination with any other oncolytic medication other than lenalidomide (Revlimid).

# **Supporting Evidence**

- I. The safety and efficacy of ixazomib (Ninlaro) was evaluated in a randomized, double-blind, placebo controlled trial.
  - Ixazomib (Ninlaro) was evaluated in combination with lenalidomide (Revlimid) and dexamethasone for multiple myeloma in adults. Subjects were relapsed or refractory to at least one prior therapy, with those who were refractory to lenalidomide (Revlimid) excluded from the trial. The label indicates 69% of participants in each group had previously progressed on bortezomib (Velcade), 44-47% had progressed on thalidomide (Thalomid), 80-81% had progressed on melphalan therapy, and 55-59% had previous stem cell transplantation.
  - A total of 722 subjects were randomized and treated until disease progression or unacceptable toxicity with ixazomib (Ninlaro)on days one, eight, and 15 of the 28day cycles.
  - The primary endpoint was progression-free survival (PFS) according to the 2011
     International Myeloma Working Group (IMWG) Consensus Uniform Response
     Criteria, assessed by a blinded independent review committee. The PFS for ixazomib
     (Ninlaro) was 20.6 months (17, NE) versus 14.7 months (12.9, 17.6) [HR 0.74 (0.59-0.94), p<0.012].</p>
  - A statistically significant survival benefit has not been demonstrated with ixazomib (Ninlaro).

- II. National Comprehensive Cancer Network guidelines indicate that treatment with a three drug regimen is standard of care; however, for those that have low performance status, initiation with a two-drug regimen may be appropriate until performance improves.
- III. Clinical resources indicate ixazomib (Ninlaro) is approved for multiple myeloma maintenance therapy for newly diagnosed disease; however, the label does not indicate this use. A clinical trial for maintenance therapy after hematopoietic stem cell transplant shows preliminary results for PFS; however, clinically relevant data, such as overall survival, are unknown at this time.

# **Investigational or Not Medically Necessary Uses**

- I. Ixazomib (Ninlaro) has not been sufficiently studied for safety and efficacy, and/or are is currently being evaluated in clinical trials for the following indications:
  - A. Graft-Versus-Host Disease
  - B. AL Amyloidosis
  - C. Non-Hodgkin lymphoma
  - D. Follicular lymphoma
  - E. Breast cancer
  - F. Mantle cell lymphoma
  - G. Sarcoma
  - H. Kidney cancer
  - I. Central nervous system cancers

#### References

- 1. Ninlaro [Package Insert]. Cambridge, MA: Millennium Pharmaceuticals, Inc. November 2016.
- NCCN Clinical Practice Guidelines in Oncology. Multiple Myeloma. Version 2.2019 [Updated October 9, 2019].
   Available from: <a href="https://www.nccn.org/professionals/physician\_gls/pdf/myeloma.pdf">https://www.nccn.org/professionals/physician\_gls/pdf/myeloma.pdf</a>
- 3. National Institutes of Health. clinicaltrials.gov. Available from <a href="https://www.clinicaltrials.gov">www.clinicaltrials.gov</a>. Accessed November 2019.
- 4. Dimopolulos MA., Gay F., Schjesvold F., et al. Oral ixazomib maintenance following autologous stem cell transplant (TOURMALINE-MM3): a double-blind, randomized, placebo-controlled phase 3 trial. *Lancet*. 2019; 393(10168):253-264.

Date Created	December 2015
Date Effective	February, 2016
Last Updated	November 2019
Last Reviewed	11/2019

Action and Summary of Changes	Date
Prior authorization criteria transitioned to policy format. Age requirement added, as well as clarification on place in therapy and appropriate combination therapy. Renewal requirements changed to include specialist prescriber, and appropriate place in therapy and combination therapy.	11/2019





# lapatinib (Tykerb®)



# Policy Type: PA/SP

# Pharmacy Coverage Policy: UMP076

# **Description**

Lapatinib (Tykerb) is an orally administered tyrosine kinase inhibitor against epidermal growth factor receptors HER1 and HER2.

# **Length of Authorization**

Initial: Six monthsRenewal: 12 months

# **Quantity limits**

Product Name	Dosage Form	Indication	Quantity Limit
	250 mg	Breast cancer, HER2 overexpression, advanced or metastatic in combination with capecitabine after prior therapy	105 tablets/21 days
lapatinib (Tykerb)	tablets	Breast cancer, HR-positive, HER2 overexpression, in postmenopausal women, in combination with letrozole	168 tablets/28 days

- I. Lapatinib (Tykerb) may be considered medically necessary when the following criteria below are met:
  - A. The member is 18 years of age or older; AND
  - B. Medication is prescribed by, or in consultation with, an oncologist; AND
  - Lapatinib (Tykerb) will <u>not</u> be used in combination with any other oncolytic medication with the exception of, capecitabine (Xeloda), letrozole, or trastuzumab (Herceptin, Trazimera, Kanjinti, etc.); AND
  - D. A diagnosis of **breast cancer** when the following are met:
    - 1. The tumor is positive for HER2(+) gene expression; AND
    - 2. The breast cancer is advanced (stage III) or metastatic (stage IV); AND
    - 3. The medication will be used in one of the following settings:
      - i. Progression following <u>ALL</u> of the following therapies: anthracycline therapy (e.g., doxorubicin), taxane therapy (e.g., paclitaxel, docetaxel), trastuzumab (e.g., Herceptin, Trazimera, Kanjinti, etc.); **AND** 
        - a. Will be used in combination with capecitabine; AND
        - b. Request is for generic lapatinib; OR
          - i. Member has an intolerance or contraindication to generic labatinib; **OR**
      - ii. Initial therapy in the metastatic setting; AND



- a. The member is a postmenopausal female (natural or pharmacotherapy induced [e.g., GnRH therapy used concomitantly [e.g., Lupron]); AND
- b. The disease is hormone receptor (HR)-positive; AND
- c. Will be used in combination with letrozole or trastuzumab (Herceptin, Trazimera, Kanjinti, etc.); AND
- d. Request is for generic lapatinib; OR
  - i. Member has an intolerance or contraindication to generic labatinib
- II. Lapatinib (Tykerb) is considered <u>investigational</u> when used for all other conditions, including but not limited to:
  - A. HER2(-) breast cancer
  - B. Concurrent use with therapies outside of those listed above
  - C. Ovarian, uterine, endometrial cancer
  - D. Peritoneal cancer
  - E. Pancreatic cancer
  - F. Melanoma
  - G. Central nervous system cancers
  - H. Head and neck cancer
  - I. Gastrointestinal cancer
  - J. Bladder, urothelial, renal cancer

- I. Member has <u>not</u> been established on therapy by the use of free samples, manufacturer coupons, or otherwise; **AND**
- II. Member has received a previous prior authorization approval for this agent; AND
- III. The medication is prescribed by or in consultation with, an oncologist; AND
- IV. Lapatinib (Tykerb) will not be used in combination with any other oncolytic medication with the exception of an letrozole, capecitabine or trastuzumab; **AND**
- III. Documentation is provided indicating disease response to therapy, as defined by stabilization of disease, decrease in the size of the tumor, or tumor spread; **AND** 
  - A. Request is for generic lapatinib; OR
    - 1. Member has an intolerance or contraindication to generic labatinib

# **Supporting Evidence**

I. Lapatinib (Tykerb) was evaluated in in combination with capecitablne for HER2(+), metastatic breast cancer. The trial was a Phase 3, randomized study versus capecitablne monotherapy in subjects that had previous exposure to anthracyclines, taxanes, and trastuzumab. The primary



- endpoint was time to progression and the results were statistically significant in favor of lapatinib (Tykerb).
- II. Overall survival data was not mature at time of assessment, and future results are likely to be confounded as subjects on placebo were allowed to cross over to active therapy during the trial.
- III. In two randomized trials, lapatinib (Tykerb) showed to be less effective than trastuzumab-based chemotherapy regimens. The package label indicates subjects should have disease progression on trastuzumab prior to initiation of lapatinib (Tykerb) when used in combination with capecitabline for those with advanced or metastatic, HER2(+) disease.
- IV. Lapainib (Tykerb) in combination with letrozole was evaluated in a double-blind, placebo-controlled study. The trial included women with HR+, HER2(+), metastatic breast cancer who had not received prior therapy for metastatic disease. The primary outcome was progression-free survival (PFS) which was statistically significant in favor of lapatinib (Tykerb).
- V. Another trial evaluated lapatinib (Tykerb) in combination with an aromatase inhibitor, again evaluating in HR+, HER2(+), metastatic disease. These subjects had progressed after trastuzumab chemotherapy and endocrine therapies. The treatment arms included lapatinib (Tykerb) + trastuzumab + AI, trastuzumab + AI, or lapatinib (Tykerb) + AI. The results were statistically significant in PFS for the triple therapy, followed by lapatinib (Tykerb) + AI, then trastuzumab + AI. Additionally, lapatinib (Tykerb) has demonstrated a statistically significant improvement in PFS in HER2(+) breast cancer when added to trastuzumab compared to lapatinib (Tykerb) alone.

# **Investigational or Not Medically Necessary Uses**

- I. Lapatinib (Tykerb) has not been sufficiently evaluated for safety and efficacy in the following settings:
  - A. HER2(–) breast cancer
  - B. Concurrent use with therapies outside of those listed above
  - C. Ovarian, uterine, endometrial cancer
  - D. Peritoneal cancer
  - E. Pancreatic cancer
  - F. Melanoma
  - G. Central nervous system cancers
  - H. Head and neck cancer
  - I. Gastrointestinal cancer
  - J. Bladder, urothelial, renal cancer

#### References

- 1. Tykerb [Prescribing Information[. East Hanover, NJ. Novartis Pharmaceuticals Corporation. December 2018.
- 2. Diéras V, Miles D, Verma S, et al. Trastuzumab emtansine versus capecitabine plus lapatinib in patients with previously treated HER2-positive advanced breast cancer (EMILIA): a descriptive analysis of final overall survival results from a randomised, open-label, phase 3 trial. Lancet Oncol. 2017;18(6):732-742.
- 3. Pivot X, Manikhas A, Żurawski B, et al. CEREBEL (EGF111438): A Phase III, Randomized, Open-Label Study of Lapatinib Plus Capecitabine Versus Trastuzumab Plus Capecitabine in Patients With Human Epidermal Growth Factor Receptor 2-Positive Metastatic Breast Cancer. J Clin Oncol. 2015;33(14):1564-73.



- 4. Johnston S, Pippen J, Pivot X, et al. Lapatinib combined with letrozole versus letrozole and placebo as first-line therapy for postmenopausal hormone receptor-positive metastatic breast cancer. J Clin Oncol. 2009;27(33):5538-46.
- 5. NCCN Clinical Practice Guideline in Oncology: Breast Cancer. Version 3.2019. National Comprehensive Cancer Network. Available at https://www.nccn.org/professionals/ physician\_gls/pdf/breast.pdf. Updated September 6, 2019.
- 6. Geyer C, Forster J, Lindquist D, et al. Lapatinib plus capecitabine for HER2-positive advanced breast cancer. N Engl J Med 2006;355:2733-2743

Action and Summary of Changes	
Added criteria to prefer generic lapatinib over brand Tykerb unless contraindicated or not tolerated	06/2021
Criteria transitioned to policy. Policy updated to include the following requirement: specialist prescriber, age, concurrent therapies, specified place in therapy.	
	09/2013
Previous Reviews	08/2013
Previous neviews	08/2011
	10/2008
Policy Created	09/2008



# larotrectinib (VITRAKVI®)



Policy Type: PA/SP Pharmacy Coverage Policy: UMP042

Split Fill Management\*

# Description

Larotrectinib (Vitrakvi) is an orally administered tropomyosin receptor kinase (TRK) inhibitor; specifically TRKA, TRKB, and TRKC.

# **Length of Authorization**

Initial: Three monthsRenewal: 12 months

# **Quantity limits**

Product Name	Dosage Form	Indication	Quantity Limit
larotrectinib (Vitrakvi)	25 mg capsule	Neuotrophic receptor tyrosine kinase gene fusion positive solid tumor, metastatic	180 tablets/30 days
	100 mg capsule		60 tablets/30 days
	20 mg/1 mL solution		Quantity calculated to 100 mg/m2 of body surface area

- I. Larotrectinib (Vitrakvi) may be considered medically necessary when the following criteria are met:
  - A. Prescribed by, or in consultation with, an oncologist; AND
  - B. Medication will not be used in combination with any other oncolytic medication; AND
  - C. The member has <u>not</u> previously progressed on other NTRK gene fusion medications (e.g., entrectinib [Rozlytrek]); **AND**
  - D. A diagnosis of solid tumor with confirmed NTRK gene fusion; AND
  - E. Member has metastatic disease, or surgical resection is likely to result in severe morbidity (i.e., tumor is unresectable); **AND**
  - F. The member does <u>not</u> have an acquired resistance mutation (resistant mutations include, but may not be limited to: G595R, G623R, G696A, F617L); **AND**
  - G. <u>All</u> alternative therapies for diagnosis and stage of cancer have been exhausted, as defined by:
    - 1. Progression following all appropriate treatments; **OR**
    - 2. Nonresponse to all available therapies; **OR**
    - 3. All available therapies are contraindicated or not tolerated; **OR**
    - 4. No standard or satisfactory treatments exist; AND
  - H. The member has intolerance to or contraindication to entrectinib (Rozlytrek); **OR**



- 1. Member is less than 12 years of age
- II. Larotrectinib (Vitrakvi) is considered <u>not medically necessary</u> when criteria above are not met and/or when used for the following:
  - A. When used for a resistance mutation (resistant mutations include, but may not be limited to G595R, G623R, G696A, F617L)
- III. Larotrectinib (Vitrakvi) is considered <u>investigational</u> when used for all other conditions, including but not limited to:
  - A. Oncolytic indications as an adjunct therapy
  - B. Non-small cell lung cancer without NTRK fusion gene rearrangements
  - C. Solid tumors that do not harbor NTRK gene fusions
  - D. Leukemias or lymphomas

#### **Renewal Evaluation**

- I. Member has received a previous prior authorization approval for this agent through this health plan; **AND**
- II. Member is not continuing therapy based off being established on therapy through samples, manufacturer coupons, or otherwise. Initial policy criteria must be met for the member to qualify for renewal evaluation through this health plan; **AND**
- III. Prescribed by, or in consultation with, an oncologist; AND
- IV. Medication will <u>not</u> be used in combination with any other oncolytic medication; **AND**
- V. Response to therapy as indicated by stabilization of disease or decrease in tumor size or spread;

  AND
- VI. Member does <u>not</u> have unacceptable medication toxicity (e.g., hepatotoxicity, severe delirium or gait disturbances, etc.); **AND**
- VII. Documentation of absence of acquired resistance

# **Supporting Evidence**

- I. Per the landmark trials LOXO-TRK-14001 (SCOUT and NAVIGATE): All subjects were diagnosed with measurable or evaluable metastatic or locally advanced solid tumors, had progressed beyond all effective and available therapies per the National Comprehensive Cancer Network (NCCN), had no therapies available for the diagnosis per NCCN guidelines, or surgical resection would result in significant morbidity.
- II. Subjects were without acquired resistance mutations to NTRK-inhibitors, without active cardiovascular disease or history of myocardial infarction within the prior six months, and were not on concurrent CYP3A4 inhibitors or inducers.
- III. The NTRK gene fusion mutation was confirmed using a validated laboratory testing method. Testing methods for NTRK gene fusion include NGS, RT-PCR, FISH, or Immunohistochemistry (ICH). The use of ICH may lead to a false positive result. ICH uses the presence of a surrogate marker (TRK proteins) to establish the likelihood of a NTRK gene fusion. The FISH method



- requires the visual assessment of an experienced pathologist of several tests and is considered more subjective than NGS or RT-PCR.
- IV. The trials were single-arm, open-label studies that included 55 patients with solid tumors. The tumor types that had represented AND reported a measurable Overall Response Rate (ORR) were the following:
  - Salivary gland cancer
  - Soft tissue sarcoma (STS)
  - Infantile fibrosarcoma (IFS)
  - Gastrointestinal Stromal Tumor (GIST)
  - Non-small cell lung cancer (NSCLC)
  - Colorectal cancer (CRC)
  - Melanoma
  - Thyroid carcinoma
  - Colon cancer
- V. Tumors that were evaluated in one or more subjects but did not show an ORR includ cholangiocarcinoma, appendix, breast and pancreatic cancer.
- VI. Adverse reactions were common with larotrectinib (Vitrakvi), and included fatigue, pyrexia, peripheral edema, CNS, gastrointestinal, respiratory, musculoskeletal, and laboratory disturbances (e.g., ASK, ALT). Adverse events leading to dose discontinuation, interruption or reduction occurred in 37% of subjects. The safety profile of larotrectinib (Vitrakvi) is likely not fully developed given the small number of subjects in the clinical trials and short trial duration. Additionally, due to rarity of the NTRK gene fusion mutation, post-marketing information is likely to remain limited.
- VII. There are currently two available therapies for NTRK gene fusion positive mutations. Larotrectinib (Vitrakvi) and entrectinib (Rozlytrek), currently there is no direct comparison data showing safety and/or efficacy differences between these therapies OR safety or efficacy of using them sequentially after progression. Additionally, caution should be exercised when making cross trial comparisons. At this time, entrectinib (Rozlytrek) provides a better value for general populations with NTRK gene fusion positive tumors given the sum of safety, efficacy, and cost information currently available.
- VIII. It should also be noted that due to single-arm, open-label trial designs, as well as outcomes evaluated, no NTRK gene fusion therapies available have been shown to improve health outcomes to date.
- IX. Entrectinib (Rozlytrek) is FDA-approved down to 12 years of age, but has been, and will continue to be, evaluated in younger populations. Larotrectinib (Vitrakvi) FDA-approval is nonspecific to pediatrics and adults.

#### **Investigational or Not Medically Necessary Uses**

- I. Larotrectinib (Vitrakvi) does not have sufficient activity in those with resistance mutations. As of December 2019, known resistance mutations include: G595R, G623R, G696A, F617L.
- II. Larotrectinib (Vitrakvi) has not been sufficiently evaluated for safety and efficacy in the following settings:
  - A. Oncolytic indications as an adjunct therapy



- B. Non-small cell lung cancer without NTRK fusion gene rearrangements
- C. Solid tumors that do not harbor NTRK gene fusions
- D. Leukemias or lymphomas

#### References

- 1. Vitrakvi [Prescribing Information]. Stamford, CT: Loxo Oncology, Inc. November 2018.
- 2. Rozlytrek [Prescribing Information]. Genentech. San Francisco, CA. 2019.
- Gatalica Z, Swensen J, Kimbrough J, et. al. AACR-NCI-EORTC 2017. Abstract A047: Molecular characterization of the malignancies with targetable NTRK gene fusions. Available at: <a href="http://mct.aacrjournals.org/content/17/1">http://mct.aacrjournals.org/content/17/1</a> Supplement/A047. Accessed December 5, 2018.
- 4. Hyman DM, Laetsch TW, Kummar S, et al. ASCO 2017. Abstract LBA2501: The efficacy of larotrectinib (LOXO-101), a selective tropomyosin receptor kinase (TRK) inhibitor, in adult and pediatric TRK fusion cancers. Available at: <a href="http://ascopubs.org/doi/abs/10.1200/JCO.2017.35.18">http://ascopubs.org/doi/abs/10.1200/JCO.2017.35.18</a> suppl.LBA2501. Accessed December 5, 2018.
- 5. Drilon A, Laetsch TW, Kummar S, et al. Efficacy of Larotrectinib in TRK Fusion-Positive Cancers in Adults and Children. *N Engl J Med*. 2018 Feb 22;378(8):731-739. doi: 10.1056/NEJMoa1714448.
- Heymach J, Krilov L, Alberg A, et al. Clinical Cancer Advances 2018: Annual Report on Progress Against Cancer From the American Society of Clinical Oncology. *J Clin Oncol*, Vol 36, No 10 (April 1), 2018: pp 1020-1044. DOI: https://doi.org/10.1200/JCO.2017.77.0446

Date Created	January 2019
Date Effective	February 2019
Last Updated	December 2019
Last Reviewed	December 2019

Action and Summary of Changes	Date
Policy updated to newest formatting. Initial approval duration changed to three months from six months given safety concerns and split-fill designation, quantity limit for solution now based on BSA, removal of designated test requirement, removed requirements for lab value monitoring, requirement for lack of CV comorbidities and CNS symptoms. Addition of monotherapy requirement, documentation of intolerance of contraindication to entrectinib (Rozlytrek) and requirement the member has not previously progressed on other NTRK therapies.	12/2019

<sup>\*</sup> The Moda Split Fill program is a physician-centric, patient engagement program intended to provide enhanced patient and physician support while accomplishing the goals of minimizing waste and avoiding incremental healthcare costs due to medication intolerance and unexpected change or termination of therapy regimen. Under the Split Fill program, the identified medications are programmed for fills of up to a 14 or 15-day supply for the duration of the first three months (86 or 90 days) of therapy. This program affords additional interactions with a specialty pharmacist, allowing more frequent assessments of side effects and barriers to adherence. Each fill is administered at half of the member cost-share, thereby reducing the economic burden if they must discontinue therapy mid-month.



# lebrikizumab (Ebglyss™)



**UMP POLICY** 

Policy Type: PA/SP Pharmacy Coverage Policy: UMP310

# Description

Lebrikizumab (Ebglyss) is a subcutaneously administered immunoglobulin G4 (IgG4) monoclonal antibody targeting interleukin (IL-13).

# **Length of Authorization**

Initial: Six months Renewal: 12 months

#### **Quantity Limits**

<b>Product Name</b>	Indication	Dosage Form	Quantity Limit
lebrikizumab (Ebglyss)	Moderate-to- Severe Atopic Dermatitis	250 mg/2 mL syringe/pen 250 mg/2 mL autoinjector	First Month: 4 syringes/pens (8 mL)/28 days Months 2 to 4: 2 syringes/pens (4 mL)/28 days Maintenance: 1 syringe/pen (2 mL)/28 days

#### **Initial Evaluation**

- **Lebrikizumab (Ebglyss)** may be considered medically necessary when the following criteria are met:
  - A. Member is 12 years of age or older; AND
    - If member is under the age of 18 years old, member weighs ≥40kg; AND
  - B. Medication is prescribed by, or in consultation with, a dermatologist or allergist; AND
  - C. The medication prescribed will not be used in combination with other biologics or other non-biologic specialty medication used to treat atopic dermatitis or another auto-immune condition (e.g. Dupilumab, Rinvoq, Otezla, Olumiant); AND
  - D. A diagnosis of moderate-to-severe atopic dermatitis when the following are met:
    - 1. Body surface area (BSA) involvement of at least 10%; OR
      - i. Involves areas of the face, ears, hands, feet, or genitalia; AND
    - 2. Treatment with at least one agent in **TWO** of the following groups has been ineffective or not tolerated, or **ALL** are contraindicated:
      - i. Group 1: topical corticosteroids of at least medium/moderate potency (e.g., clobetasol, betamethasone, halobetasol)
      - ii. Group 2: topical calcineurin inhibitors (e.g., tacrolimus ointment, pimecrolimus cream)
      - iii. Group 3: Branded topical agents (crisaborole [Eucrisa] or ruxolitinib [Opzelura]); AND
    - 3. Treatment with dupilumab (Dupixent) or upadacitinib (Rinvog) has been ineffective, contraindicated, or not tolerated.



- II. Lebrikizumab (Ebglyss) is considered <u>investigational</u> when used for all other conditions, including but not limited to:
  - A. Use in combination with another biologic or non-biologic specialty therapy (e.g., Dupixent, Rinvoq)
  - B. Pediatric (i.e., age less than 12 years old) atopic dermatitis
  - C. Asthma
  - D. Psoriasis

#### **Renewal Evaluation**

- I. Member has received a previous prior authorization approval for this agent through this health plan or has been established on therapy from a previous health plan; **AND**
- II. Member is not continuing therapy based off being established on therapy through samples, manufacturer coupons, or otherwise. If they have, initial policy criteria must be met for the member to qualify for renewal evaluation through this health plan; **AND**
- III. The medication prescribed will not be used in combination with other biologics or other non-biologic specialty medication used to treat atopic dermatitis or another auto-immune condition (e.g. Dupilumab, Rinvoq, Otezla, Olumiant); **AND**
- IV. Member has exhibited improvement or stability of disease symptoms (e.g., improvement in IGA score from baseline, BSA involvement, pruritis symptoms)

# **Supporting Evidence**

- I. Atopic dermatitis (AD), also known as atopic eczema, is an inflammatory skin condition most frequently occurring in pediatric patients. It manifests with pruritis, dry skin, crusting, and serous oozing causing chronic scratching which leads to blister formation, skin thickening (lichenification), fissuring, or lesions. This condition is associated with elevated serum IgE and it is often a comorbid condition with asthma and allergic conditions.
- II. Treatments for mild-to-moderate AD include topical corticosteroids (TCS), topical calcineurin inhibitors (TCI), phototherapy, crisaborole (Eucrisa) [a PDE4 inhibitor], and/or ruxolitinib (Opzelura) [a topical JAK inhibitor). Symptomatic treatments include oral and topical antihistamines and sleep aids for nighttime pruritus. Treatment choice between these products is dependent on severity, location, and other patient specific factors (e.g., allergies, age). According to the 2014 AAD guidelines, TCIs may be preferable to TCS in patients with recalcitrance to steroids, sensitive areas involved, steroid-induced atrophy, and long-term uninterrupted topical steroid use.
- III. Treatment for moderate-to-severe disease not amenable to topicals includes systemic immunosuppressants (e.g., corticosteroids, cyclosporine, methotrexate, azathioprine, mycophenolate mofetil), dupilumab (Dupixent), tralokinumab (Adbry), upadacitinib (Rinvoq), and abrocitinib (Cibinqo). Dupilumab (Dupixent) and tralokinumab (Adbry) are biologic options while upadacitinib (Rinvoq) and abrocitinib (Cibinqo) are oral JAK inhibitors for moderate-to severe AD. Currently, there are no head-to-head trials evaluating safety and/or efficacy differences or superiority between lebrikizumab (Ebglyss) and other therapies. Dupilumab (Dupixent) has an established safety and efficacy profile for the treatment of atopic dermatitis and is approved down to six months of age. Upadacitinib (Rinvoq), and abrocitinib (Cibinqo) are

- FDA-approved for use in adolescents and adults in the same setting as lebrikizumab (Ebglyss). Tralokinumab (Adbry) is reserved for use in adults aged 18 years and older only.
- IV. There may be patient specific scenarios in which the use of additional topical agents following failure of one class of topical agents would be impractical. Insight from dermatology specialists indicate that patients who have at least 15% BSA involvement, or involvement in sensitive areas (e.g., eyelids, axilla, genitals, gluteal cleft), and have severe disease are potential candidates for systemic biologic therapy. Severe disease, as defined by National Institute for Health and Care Excellence (NICE) guidelines, includes widespread areas of dry skin, incessant itching, redness (with or without excoriation, extensive skin thickening, bleeding, oozing, cracking, and alteration of pigmentation), and severe limitation of everyday activities and psychosocial functioning, nightly loss of sleep; severe disease can also be classified as physician's global assessment (PGA) score of 4.0. Additionally, administration of topical agents may become impractical for patients with high disease burden (BSA ≥ 20%), considering twice daily administration is necessary for non-steroid topical agents for optimal efficacy.
- V. Lebrikizumab (Ebglyss) was evaluated in three randomized, double-blind, placebo-controlled, Phase III clinical trials, two trials as monotherapy (ADVOCATE1 and ADVOCATE2) and one in addition to topical corticosteroids (ADHERE). Patients were randomized 2:1 to receive lebrikizumab (Ebglyss), administered as a 500mg loading dose on days 0 and 14, followed by 250mg every two weeks, or placebo. Patients enrolled in the clinical trials were 12 years of age and older (weighing ≥40 kg), had a diagnosis of moderate-to-severe atopic dermatitis (IGA 3 or 4) with BSA of at least 10% who had insufficient response to topical therapies and were candidates for systemic therapy. Previous use of systemic treatment was recorded for approximately 55% of the patients enrolled in the clinical trials.
- VI. The primary efficacy outcome for all three trials was the percentage of patients with an IGA score of 0 (clear) or 1 (almost clear) and a ≥2 point improvement from baseline at week 16. Key secondary endpoints included EASI-75 and EASI-90 at week 16, and reduction in Pruritis NRS score of ≥4 points at week 4. All notable endpoints were met in the clinical trials, as noted in the table below.

	ADHERE		ADVOCATE1		ADVOCATE2	
	Lebrikizumab	Placebo	Lebrikizumab	Placebo	Lebrikizumab	Placebo
	(N=145)	(N=66)	(N=283)	(N=141)	(N=281)	(N=146)
IGA 0 or 1	41.2%	22.1%	43.1%	12.7%	33.2%	10.8%
	P=0.01		P<0.001		P<0.001	
EASI-75	69.5%	42.2%	58.8%	16.2%	52.1%	18.1%
	P<0.001		P<0.001		P<0.001	
EASI-90	41.2%	21.7%	38.8%	9.0%	30.7%	9.5%
	P=0.008		P<0.001		P<0.001	
Reduction in	50.6%	31.9%	21.5%	2.3%	16.8%	3.0%
Pruritis NRS ≥4	23.370		,		=5.675	
points	P<0.05		P<0.001		P<0.001	

VII. In the ADVOCATE 1 and 2 trials, responders to therapy at week 16 were re-randomized to receive lebrikizumab (Ebglyss) 250mg every 2 weeks or every 4 weeks during the maintenance phase through week 52. The efficacy results from the induction phase of the ADVOCATE 1 and 2 were maintained through the maintenance phase, with nearly half of the patients obtaining IGA 0 or 1 (with ≥2 point improvement) and approximately 67% achieving EASI-75 and Pruritis NRS ≥4-point improvement from baseline.

- VIII. The safety profile of lebrikizumab (Ebglyss) is similar to other monoclonal antibodies FDA-approved for atopic dermatitis. The majority of treatment emergent adverse events (TEAEs) reported during the clinical trials were mild or moderate in severity, with the most common TEAEs including conjunctivitis (6.6% vs. 1.6% placebo), headache (4.3% vs. 2.3% placebo), and nasopharyngitis (3.7% vs. 3.7% placebo). Potential opportunistic infections were reported in 2.1% of lebrikizumab (Ebglyss) treated patients in the ADHERE trial, while none were reported in either ADVOCATE trials.
- IX. There is lack of head-to-head clinical trial data for the AD FDA-approved therapies, and superior safety and efficacy of any product cannot be confidently concluded. Thus, it is reasonable that, pending no contraindication to therapy, preferred formulary therapies should be utilized first based on cost-effectiveness.

# **Investigational or Not Medically Necessary Uses**

- I. Lebrikizumab (Ebglyss) has not been FDA-approved, or sufficiently studied for safety and efficacy for the conditions or settings listed below:
  - A. Use in combination with another biologic or non-biologic specialty therapy (e.g., Dupixent, Rinvog)
  - B. Pediatric (i.e., age less than 12 years old) atopic dermatitis
  - C. Asthma
  - D. Psoriasis

#### References

- Silverberg JI, Guttman-Yassky E, Thaçi D, et al. Two Phase 3 Trials of Lebrikizumab for Moderate-to-Severe Atopic Dermatitis. N Engl J Med. 2023;388(12):1080-1091. doi:10.1056/NEJMoa2206714
- 2. Blauvelt A, Thyssen JP, Guttman-Yassky E, et al. Efficacy and safety of lebrikizumab in moderate-to-severe atopic dermatitis: 52-week results of two randomized double-blinded placebo-controlled phase III trials. Br J Dermatol. 2023;188(6):740-748. doi:10.1093/bjd/ljad022
- Simpson EL, Gooderham M, Wollenberg A, et al. Efficacy and Safety of Lebrikizumab in Combination With Topical Corticosteroids in Adolescents and Adults With Moderate-to-Severe Atopic Dermatitis: A Randomized Clinical Trial (ADhere) [published correction appears in JAMA Dermatol. 2023 Jul 19;:]. JAMA Dermatol. 2023;159(2):182-191. doi:10.1001/jamadermatol.2022.5534
- 4. Lebrikizumab pre-launch product dossier. Eli Lilly. April 12, 2023.
- 5. American Academy of Dermatology. Guidelines of care for the management of atopic dermatitis Section 2: Management and treatment of atopic dermatitis with topical therpies. J Am Acad Dermatol 2014;71:116-32.
- 6. American Academy of Dermatology. Guidelines of care for the management of atopic dermatitis Section 3: Management and treatment of atopic dermatitis with phototherapy and systemic agents. J Am Acad Dermatol 2014;71:132-49.

# **Related Policies**

Policy Name	Disease state
	Rheumatoid Arthritis
Chronic Inflammatory Disease Policy and	Polyarticular Juvenile Idiopathic Arthritis (PJIA)
Systemic Janus Associated Kinase (JAK)	Systemic Juvenile Idiopathic Arthritis (SJIA)
Inhibitors in Chronic Inflammatory Disease	Psoriatic Arthritis
Policy	Ankylosing Spondylitis
1 oney	Non-radiographic Axial Spondyloarthritis
	Plaque Psoriasis

moda

	Crohn's Disease
	Ulcerative Colitis
	Behcet's Disease (i.e., Behcet Syndrome)
	Hidradenitis Suppurativa
	Uveitis and Panuveitis
	Giant Cell Arteritis
	Cryopyrin-Associated Periodic Syndromes (CAPS)
	Recurrent Pericarditis
	Systemic Sclerosis-Associated Interstitial Lung Disease (SSc-ILD)
	Atopic Dermatitis
	Intermediate or high-risk myelofibrosis
Dalitimih / Jakofi® Opanik wa IM) Dalini	Polycythemia vera
Ruxolitinib (Jakafi®, Opzelura™) Policy	Graft-Versus-Host Disease
	Atopic dermatitis
	Atopic Dermatitis
	Asthma (moderate to severe)
Dupilumab (Dupixent®) Policy	Chronic rhinosinusitis with nasal polyposis
	Eosinophilic esophagitis
	Prurigo nodularis
Tralokinumab (Adbry™) Policy	Atopic Dermatitis

Action and Summary of Changes	Date
Updated QLL to align with FDA label; Updated criteria to reflect plan's preferred agents	09/2024
Policy created	11/2023



# lenalidomide (Revlimid®), pomalidomide (Pomalyst®), thalidomide (Thalomid®) UMP POLICY



Policy Type: PA/SP Pharmacy Coverage Policy: UMP111

# **Description**

Thalidomide (Thalomid) is an oral immunomodulatory medication that inhibits FGF-dependent angiogenesis in vivo and exhibits antineoplastic activity. Lenalidomide (Revlimid) and pomalidomide (Pomalyst) are orally administered thalidomide analogues. These agents are thought to attack multiple targets in the microenvironment of the myeloma cell, producing apoptosis, inhibition of angiogenesis, and cytokine circuits, among others.

# **Length of Authorization**

#### Initial:

- i. Lenalidomide (Revlimid)
  - 1. Follicular lymphoma/Marginal zone lymphoma: 12 months
  - 2. All other indications: Six months
- ii. Pomalidomide (Pomalyst) and thalidomide (Thalomid)
  - 1. All indications: Three months

#### • Renewal:

- i. Lenalidomide (Revlimid)
  - 1. Follicular lymphoma/Marginal zone lymphoma: Cannot be renewed
  - 2. All other indications: 12 months
- ii. Pomalidomide (Pomalyst)
  - 1. All indications: 12 months
- iii. Thalidomide (Thalomid)
  - Cutaneous manifestations of moderate to severe Erythema Nodosum Leprosum (ENL):
     months
  - 2. Multiple myeloma: 12 months

# **Quantity limits**

Product Name	Dosage Form	Indication	Quantity Limit
		Follicular lymphoma; Marginal zone	
	2.5 mg capsules	lymphoma; Multiple myeloma;	28 capsules/28 days
		Myelodysplastic syndromes	
	5 mg capsules	Follicular lymphoma; Mantle cell	28 capsules/28 days
generic	10 mg capsules	lymphoma; Marginal zone	28 capsules/28 days
lenalidomide	15 mg capsules	lymphoma; Multiple myeloma;	28 capsules/28 days
lenandonnue		Multiple myeloma maintenance	
	20 mg capsules	therapy following auto-HSCT;	21 capsules/28 days
		Myelodysplastic syndromes;	
	25 mg consulos	Mantle cell lymphoma; Multiple	21 capsules/28 days
	25 mg capsules	myeloma	21 capsules/20 days



	2.5 mg capsules	Follicular lymphoma; Marginal zone lymphoma; Multiple myeloma; Myelodysplastic syndromes	28 capsules/28 days
	5 mg capsules	lymphoma: Marginal zone	28 capsules/28 days
lenalidomide	10 mg capsules		28 capsules/28 days
(Revlimid)	15 mg capsules	Multiple myeloma maintenance	28 capsules/28 days
	20 mg capsules	therapy following auto-HSCT; Myelodysplastic syndromes;	21 capsules/28 days
	25 mg capsules	Mantle cell lymphoma; Multiple myeloma	21 capsules/28 days
pomalidomide (Pomalyst)	1 mg capsules	Multiple Myeloma	
	2 mg capsules		21 capsules/28 days
	3 mg capsules		21 capsules/20 days
	4 mg capsules		
	50 mg capsules	Multiple Myeloma	
	100 mg capsules		28 capsules/28 days
	150 mg capsules		
thalidomide	200 mg capsules		
(Thalomid)	50 mg capsules		
	100 mg capsules	Erythema Nodosum Leprosum	60 capsules/30 days
	150 mg capsules		oo capsules/ so days
	200 mg capsules		

#### **Initial Evaluation**

- I. **Lenalidomide (Revlimid) and generic lenalidomide** may be considered medically necessary when the following criteria are met:
  - A. Medication is prescribed by, or in consultation with, an oncologist or hematologist; AND
  - B. Request is for generic lenalidomide; **OR** 
    - Request is for BRAND Revlimid and treatment with generic lenalidomide is contraindicated or not tolerated; AND
  - C. A diagnosis of **multiple myeloma (MM)** when the following is met:
    - 1. Medication will be used with dexamethasone as part of a doublet or triplet regimen; **OR**
    - 2. Medication will be used as monotherapy; OR
  - D. A diagnosis of myelodysplastic syndrome (MDS) when the following are met:
    - Member has lower risk disease (e.g. IPSS Low or Intermediate-1; IPSS-R Very Low, Low, Intermediate; WPSS Very Low, Low, Intermediate); AND
    - 2. Member has transfusion-dependent anemia (i.e. 2 or more units of red blood cells in the previous 8 weeks); **AND** 
      - i. MDS with del(5q) abnormality; OR



- ii. MDS without del(5q) abnormality; AND
  - a. Serum erythropoietin levels are less than 500 mU/mL; AND
    - Medication will be used in combination with an erythropoiesis-stimulating agent (ESA) (e.g. Procrit, Retacrit, or Aranesp) with or without granulocyte-colony stimulating factor (GCSF) (e.g., filgrastim, pegfilgrastim);
       AND
      - History of inadequate response to ESA with or without GCSF; OR
  - b. Serum erythropoietin levels are greater than 500 mU/mL; AND
    - i. History of failure, contraindication, or intolerance to immunosuppressive therapy (IST) (e.g. anti-thymocyte globulin ± cyclosporine A); OR
- E. A diagnosis of mantle cell lymphoma (MCL) when the following is met:
  - 1. Member has relapsed or progressed after <u>two</u> prior regimens, one of which included bortezomib; **OR**
- F. A diagnosis of **follicular lymphoma (FL)** when the following are met:
  - Member was previously treated with at least <u>one</u> prior regimen for FL (e.g. bendamustine + rituximab/obinutuzumab, cyclophosphamide/doxorubicin/vincristine/prednisone); AND
  - 2. The medication will be used in combination with rituximab; OR
- G. A diagnosis of marginal zone lymphoma (MZL) when the following are met:
  - Member was previously treated with at least <u>one</u> prior regimen for MZL (e.g. bendamustine + rituximab, rituximab/cyclophosphamide/doxorubicin/vincristine/prednisone, rituximab/cyclophosphamide/vincristine/prednisone); AND
  - 2. The medication will be used in combination with rituximab
- II. **Pomalidomide (Pomalyst)** may be considered medically necessary when the following criteria are met:
  - A. Medication is prescribed by, or in consultation with, an oncologist or hematologist; AND
  - B. A diagnosis of **multiple myeloma (MM)** when the following are met:
    - 1. Member has relapsed and/or refractory MM; AND
    - 2. Member has received at least <u>two</u> prior therapies for MM, including lenalidomide (Revlimid) and a proteasome inhibitor (e.g. bortezomib); **AND**
    - 3. Medication will be initiated within 60 days of completion of the last therapy; AND
    - 4. Medication will be used with dexamethasone as part of a doublet or triplet regimen
- III. **Thalidomide (Thalomid)** may be considered medically necessary when the following criteria are met:
  - A. Medication is prescribed by, or in consultation with, an oncologist or hematologist; AND
    - 1. A diagnosis of multiple myeloma (MM) when the following are met:



- Medication will be used with dexamethasone as part of a doublet or triplet regimen; OR
- B. Medication is prescribed by, or in consultation with, an infectious disease specialist
  - 1. A diagnosis of **erythema nodosum leprosum (ENL)** when the following are met:
    - Medication will be used for the acute treatment of the cutaneous manifestations of moderate to severe ENL; AND
      - a. If moderate to severe neuritis is present, the medication will be used in combination with corticosteroids; **OR**
    - ii. Medication will be used as maintenance therapy for prevention and suppression of the cutaneous manifestations of ENL recurrence
- IV. Lenalidomide (Revlimid) is considered <u>not medically necessary</u> when used for all other conditions, including but not limited to:
  - A. Chronic lymphocytic leukemia (CLL), relapsed or refractory
- V. Lenalidomide (Revlimid), pomalidomide (Pomalyst), and thalidomide (Thalomid) is/are considered investigational when used for all other conditions, including but not limited to:
  - A. Kaposi sarcoma)
  - B. Behçet syndrome
  - C. Diffuse large B-cell lymphoma (DLBCL)
  - D. Multiple myeloma (MM) when given as part of a quadruplet ("quad") regimen
  - E. Myelofibrosis
  - F. Non-Hodgkin's lymphoma (NHL)
  - G. POEMS syndrome
  - H. Systemic light chain amyloidosis (AL)

#### **Renewal Evaluation**

- I. Member has received a previous prior authorization approval for this agent through this health plan or has been established on therapy from a previous health plan; **AND**
- II. Member is not continuing therapy based off being established on therapy through samples, manufacturer coupons, or otherwise. If they have, initial policy criteria must be met for the member to qualify for renewal evaluation through this health plan; **AND**
- III. Documentation of response to treatment defined by improvement or stabilization of disease or symptoms; AND
- IV. Request is for pomalidomide (Pomalyst), thalidomide (Thalomid), or generic lenalidomide; OR
  - A. Request is for BRAND Revlimid and treatment with generic lenalidomide has been ineffective, contraindicated, or not tolerated

# **Supporting Evidence**

Multiple myeloma (MM):

Lenalidomide (Revlimid)



- Efficacy of lenalidomide (Revlimid) was established in an open-label trial comparing lenalidomide (Revlimid) with low dose dexamethasone (Rd) to melphalan, prednisone, and thalidomide (Thalomid) (MPT) in newly diagnosed MM patients who were not candidates for stem cell transplant. The primary outcome of progression free survival (PFS) was significantly longer with Rd continuous than MPT: HR 0.72 (95% CI: 0.61-0.85 p <0.0001). The improvement in median PFS time in the Rd continuous arm compared with the MPT arm was 4.3 months.</p>
- In MM patients following auto-HSCT, efficacy was established in two multicenter, randomized, double-blind, parallel group, placebo-controlled studies. In both studies, the primary analysis of PFS was significantly longer with lenalidomide (Revlimid) compared to placebo.
- Numerous regimens have been used for the treatment of MM, both in patients who
  are transplant eligible and those who are not transplant eligible.
- Three-drug regimens are the mainstay of initial therapy for most patients with newly diagnosed MM. For all patients with MM, regardless of transplant status, triplet regimens have shown to induce higher response rates and depth of response in clinical trials.
  - i. Lenalidomide (Revlimid)/bortezomib/dexamethasone
    - 1. Phase 2 and Phase 3 trials have demonstrated that initial treatment with the combination is active and well tolerated in newly diagnosed patients with MM, regardless of transplant eligibility.
    - 2. This combination is included as a preferred NCCN category 1 recommendation for primary therapy for both MM patients, regardless of transplant status.
  - ii. Lenalidomide (Revlimid)/low-dose dexamethasone
    - Two-drug regimens are typically reserved for elderly and/or frail patients.
    - Lenalidomide (Revlimid) in combination with low-dose dexamethasone is a well-tolerated and effective regimen for transplant-ineligible and elderly patients.
    - 3. This combination is included as a preferred NCCN category 1 recommendation for primary therapy for non-transplant candidates.
  - iii. Lenalidomide (Revlimid)/daratumumab (Darzalex)/dexamethasone
    - An open-label, randomized, active control Phase 3 study compared treatment with the addition of daratumumab (Darzalex) to lenalidomide (Revlimid)/dexamethasone compared to lenalidomide (Revlimid)/dexamethasone alone in 737 patients with newly diagnosed MM ineligible for transplant.
    - 2. Median PFS has not been reached in the triplet combination arm compared to 31.9 months in the control arm.
    - 3. This combination is included as a preferred NCCN category 1 recommendation for primary therapy for non-transplant candidates.



- Lenalidomide (Revlimid) is also used in previously treated MM, typically as part of similar triplet regimens.
  - i. Lenalidomide (Revlimid)/bortezomib/dexamethasone
    - The results of Phase 1 and Phase 2 studies show that the triplet combination is well tolerated and active, with durable responses in heavily pretreated patients with relapsed and/or refractory MM, including patients who have had prior lenalidomide (Revlimid), bortezomib, thalidomide, and transplant.
    - 2. After a median follow-up of 44 months, the median PFS was 9.5 months and median overall survival (OS) was 30 months.
    - 3. This combination is included as a preferred NCCN category 2A recommendation for previously treated MM
  - ii. Lenalidomide (Revlimid)/elotuzumab (Empliciti)/dexamethasone
    - 1. This combination is FDA approved for the treatment of patients with MM who have received one to three prior therapies.
    - 2. Efficacy and safety were demonstrated in a Phase 3 trial which randomized 646 patients to receive either elotuzumab (Empliciti) in combination with lenalidomide (Revlimid) and dexamethasone or lenalidomide (Revlimid)/dexamethasone alone.
    - 3. Median PFS in the elotuzumab (Empliciti)-containing regimen was 19.4 months vs 14.9 months in those receiving lenalidomide (Revlimid)/dexamethasone alone.
    - 4. This combination is included as a preferred NCCN category 1 recommendation for previously treated MM.
  - iii. Lenalidomide (Revlimid)/carfilzomib (Kyprolis)/dexamethasone
    - The combination was evaluated in a randomized, open-label trial compared to lenalidomide (Revlimid)/dexamethasone alone in patients with relapsed and/or refractory MM.
    - 2. Median PFS was 26.3 months for the triple combination therapy vs 17.6 months for lenalidomide (Revlimid)/dexamethasone.
    - 3. This combination is included as a preferred NCCN category 1 recommendation for previously treated MM.
  - iv. Lenalidomide (Revlimid)/daratumumab (Darzalex)/dexamethasone
    - A Phase 3 trial in 569 patients evaluated the addition of daratumumab (Darzalex) to lenalidomide (Revlimid)/dexamethasone vs lenalidomide (Revlimid)/dexamethasone alone.
    - 2. The overall response rate (ORR) was higher in the daratumumab group, and the estimated rate of PFS at 12 months was 83.2% compared with 60% in the control group.
    - 3. This combination is included as a preferred NCCN category 1 recommendation for previously treated MM.
  - v. Lenalidomide (Revlimid)/ixazomib (Ninlaro)/dexamethasone



- 1. The combination is FDA approved for the treatment of patients with MM who have received at least one prior therapy.
- The safety and efficacy were evaluated in a randomized, controlled trial in patients who had received at least one prior MM therapy (e.g. bortezomib-containing regimen). Patients were randomized to lenalidomide (Revlimid)/ixazomib (Ninlaro)/dexamethasone vs lenalidomide (Revlimid)/dexamethasone alone.
- 3. The triple combination resulted in a PFS of 20.6 months compared to 14.7 months for the control arm.
- 4. This combination is included as a preferred NCCN category 1 recommendation for previously treated MM.

#### Pomalidomide (Pomalyst)

- Pomalidomide (Pomalyst) is indicated for patients with multiple myeloma, in combination with dexamethasone, who have received at least two prior therapies including lenalidomide (Revlimid) and a proteasome inhibitor and have demonstrated disease progression on or within 60 days of last therapy.
- A Phase 3 randomized, open-label study compared the efficacy and safety of pomalidomide (Pomalyst) and low-dose dexamethasone vs high-dose dexamethasone in patients with relapsed MM who were refractory to both lenalidomide (Revlimid) and bortezomib. The primary endpoint, PFS, was significantly longer in patients who received pomalidomide (Pomalyst) and low-dose dexamethasone compared to those who received high-dose dexamethasone (4.0 vs 1.9 months; P < 0.0001). Overall survival was significantly longer in the pomalidomide (Pomalyst) group also (12. 7 vs 8.1 months; P = 0.0285).</p>
- A Phase 2, randomized open-label trial evaluated the safety and efficacy of pomalidomide (Pomalyst) alone or pomalidomide (Pomalyst) with low-dose dexamethasone in patients with relapsed or refractory MM. The ORR was 29.2% in patients who received combination therapy versus 7.4% in the monotherapy arm.
- Additional data regarding single agent pomalidomide (Pomalyst) therapy is available but is considered low quality. Pomalidomide (Pomalyst) monotherapy was evaluated in a Phase 1 trial of 24 patients and demonstrated an ORR of 50%. In a subsequent Phase 1 study, the ORR was much lower at 15%.
- Immunomodulatory agents are usually given in combination with dexamethasone and/or other agents, but the NCCN Multiple Myeloma Panel suggests considering pomalidomide (Pomalyst) monotherapy in patients who are steroid-intolerant.

# Thalidomide (Thalomid)

- Although thalidomide (Thalomid) was the first immunomodulatory agent to show
  efficacy in MM, other agents such as lenalidomide (Revlimid) and pomalidomide
  (Pomalyst) have since been developed and offer a more favorable safety profile.
- The efficacy and safety of thalidomide (Thalomid) plus dexamethasone vs dexamethasone alone in multiple myeloma was evaluated in two open-label studies in symptomatic patients with newly diagnosed multiple myeloma. In one study, response rates (based on serum or urine paraprotein measurements) were



- significantly higher in the combination arm (52% vs 36%). In another study, the time to progression (TTP) was statistically significantly longer in the combination arm.
- The NCCN Guideline for Multiple Myeloma does not include thalidomide
   (Thalomid)-based regimens as preferred or recommended for any setting. Regimens
   containing thalidomide (Thalomid) may be useful in certain circumstances when
   used in combination with other active multiple myeloma agents (e.g. bortezomib).
   The combination of bortezomib, thalidomide (Thalomid), and dexamethasone is a
   Category 1 recommendation as primary therapy for transplant candidates in certain
   circumstances.
- There is no evidence to support the use of thalidomide (Thalomid) as monotherapy for the treatment of multiple myeloma.

# II. Myelodysplastic syndromes (MDS):

- Lower-risk MDS with del(5q) generally has a relatively good prognosis and is highly responsive to lenalidomide (Revlimid) therapy.
  - A Phase 3 trial in 205 patients demonstrated superiority of lenalidomide (Revlimid) compared to placebo for achieving RBC transfusionindependence.
    - 1. Patients with transfusion-dependent, lower risk MDS with del(5q) were treated with low dose lenalidomide (Revlimid) (10 mg), lower dose lenalidomide (Revlimid) (5 mg), and placebo.
    - 2. The rates of transfusion-independence for greater than 26 weeks were 57%, 37%, and 2% respectively for low dose lenalidomide (Revlimid), lower dose lenalidomide (Revlimid), and placebo.
    - 3. The risk of transformation to acute myeloid leukemia (AML) was not significantly different between lenalidomide (Revlimid) and placebo.
  - ii. Additionally, a Phase 2 trial in anemic transfusion-dependent patients with del(5q) also reported similar hematologic responses in two-thirds of the 148 patients with del(5q).
- The safety and efficacy of lenalidomide (Revlimid) for lower-risk MDS without del(5q) was evaluated in a Phase 3 trial in 239 patients with transfusion-dependent MDS.
  - Patients receiving lenalidomide (Revlimid) compared to placebo had a
    higher rate of transfusion-independence (26.9% vs 2.5%; p< 0.001).

    Transfusion reduction of four or more units of packed RBCs was seen in 22%
    of lenalidomide (Revlimid)-treated patients while no reduction was seen in
    the placebo group.</li>
  - ii. Incidence of treatment-related mortality was 2.5% in both groups, but the incidence of myelosuppression was higher in the lenalidomide-treated group. Furthermore, when comparing lenalidomide (Revlimid) to placebo, the incidence of grade 3 or 4 neutropenia was 61.9% vs 12.7%, respectively, and the rate of thrombocytopenia was 35.6% vs 3.8%, respectively.

# III. Mantle cell lymphoma (MCL):



- Lenalidomide (Revlimid) is approved for the treatment of patients with MCL whose disease has relapsed or progressed after two prior therapies, one of which included bortezomib.
- The safety and efficacy of single-agent lenalidomide (Revlimid) for relapsed or refractory MCL was evaluated in a Phase 2, open-label trial in 134 patients with prior bortezomib therapy. The ORR was 28% and a median duration of response (DoR) was 16.6 months.
- An additional Phase 2 trial included 254 patients with relapsed MCL who were not candidates for intensive therapy were randomized to receive single-agent lenalidomide (Revlimid) or single-agent of the investigator's choice (e.g. rituximab, gemcitabine, fludarabine, chlorambucil, cytarabine) and were allowed to receive lenalidomide (Revlimid) at the time of progression. After a median follow-up of 15.9 months, PFS was 8.7 months for lenalidomide (Revlimid) verses 5.2 months for the control arm.
- The NCCN B-Cell Lymphomas guideline suggests the use of lenalidomide (Revlimid) outside of the relapsed/refractory setting, including as initial treatment or in the second-line setting. However, there is limited evidence to support use outside of the relapsed/refractory setting. A small Phase 2 study evaluated the use of lenalidomide (Revlimid) plus rituximab as initial therapy for patients with MCL. The ORR in the intention-to-treat population (n = 38) was 87% and 92% in the population that could be evaluated (n = 36).

# IV. Previously treated follicular lymphoma (FL)/marginal zone lymphoma (MZL):

- The efficacy of lenalidomide (Revlimid) with rituximab in patients with relapsed or refractory follicular and marginal zone lymphoma was evaluated in the AUGMENT (NCT01938001) and MAGNIFY (NCT01996865) trials.
- AUGMENT was a randomized, double-blind, multicenter trial (n=358) in patients
  with relapsed or refractory follicular or marginal zone lymphoma who received
  lenalidomide (Revlimid) and rituximab or rituximab and placebo for a maximum of
  12 cycles or until unacceptable toxicity.
  - i. Efficacy results in the follicular and marginal zone lymphoma population reported a PFS of 39.4 months in the lenalidomide (Revlimid) and rituximab arm versus 14.1 months in the rituximab plus placebo arm.
- MAGNIFY is an open-label, multicenter trial (n=232) in which patients with relapsed or refractory follicular, marginal zone, or mantle cell lymphoma received 12 induction cycles of lenalidomide (Revlimid) and rituximab.
  - i. Overall response by investigator assessment was 59% (104/177) [95% CI: 51, 66] for patients with follicular lymphoma. Median DoR was not reached within a median follow-up time of 7.9 months [95% CI: 4.6, 9.2]. With an overall response of 51% (23/45) [95% CI: 36, 66] for patients with marginal zone lymphoma and median DoR not reached within a median follow-up time of 11.5 months [95% CI: 8.0, 18.9].

# V. Erythema nodosum leprosum (ENL)

• Erythema nodosum leprosum (ENL) is a serious immunological complication of leprosy, causing inflammation of skin, nerves, other organs, and general malaise.

There is limited high-quality, prospective data supporting the use of thalidomide (Thalomid) for ENL. Data are mainly derived from small randomized trials or retrospective studies conducted by the U.S. Public Health Service. These data consistently report generally successful treatment of the cutaneous manifestations of moderate to severe ENL.

- Thalidomide (Thalomid) is not indicated as monotherapy for ENL treatment in the presence of moderate to severe neuritis. Patients who have a documented history of requiring prolonged maintenance treatment to prevent the recurrence of cutaneous ENL or who flare during tapering should be maintained on the minimum dose necessary to control the reaction. Tapering off the medication should be attempted every 3 to 6 months, in decrements of 50 mg every 2 to 4 weeks.
- Dosing with thalidomide (Thalomid) in ENL should usually continue until signs and symptoms of active reaction have subsided, usually a period of at least 2 weeks. Patients may then be tapered off medication in 50 mg decrements every 2 to 4 weeks.
- In patients with moderate to severe neuritis associated with a severe erythema nodosum leprosum reaction, corticosteroids may be started concomitantly with thalidomide (Thalomid). Steroid usage can be tapered and discontinued when the neuritis has improved.

# **Investigational or Not Medically Necessary Uses**

- I. Kaposi sarcoma
  - A. A preliminary study of thalidomide (Thalomid) has shown some activity in patients with AIDS-related KS; however, further evaluation is needed to support use of lenalidomide (Revlimid) in this setting.
  - B. Pomalidomide (Pomalyst) was studied in one ongoing, open-label, single center, single arm, Phase 1/2 trial with 28 patients with KS. There were 18 HIV-positive patients and 10 HIV-negative patients included in the trial. The HIV-positive patients continued on HAART. The primary efficacy outcome was ORR. The ORR was 71% (95% CI 51, 87) for all patients with 12 HIV-positive patients and 8 HIV-negative patients having a response. The duration of response was 12.5 months (95% CI 6.5, 24.9) for HIV-positive patients and 10.5 months (95% CI 3.9, 24.2) for HIV-negative patients. NCCN guidelines recommend pomalidomide (Pomalyst) as the preferred subsequent systemic therapy for relapsed/refractory therapy after first-line systemic options liposomal doxorubicin or paclitaxel; however, this is based on preliminary evidence from an early-phase, single center, open-label trial. Further evaluation in larger, well-controlled studies are needed to support the use of pomalidomide (Pomalyst) in the setting of KS.

#### II. Behçet syndrome

A. The efficacy of thalidomide monotherapy for mucocutaneous manifestations of Behçet syndrome was evaluated in 96 patients compared to placebo. Only a minority of thalidomide (Thalomid)-treated patients responded to treatment, and some symptoms worsened. Furthermore, 7% of thalidomide-treated patients developed peripheral neuropathy.

B. The use of thalidomide (Thalomid) for Behçet syndrome has fallen out of favor due to lack of proven efficacy and significant risk of neuropathy and teratogenicity.

# III. Chronic lymphocytic leukemia (CLL)

A. Lenalidomide (Revlimid) was studied in patients with previously treated CLL in a randomized, double-blind, placebo-controlled, Phase 3 trial (CONTINUUM). Patients included in the trial had been treated with two lines of therapy with at least a partial response after second-line therapy, had received a purine analogue, bendamustine, anti-CD20 antibody, chlorambucil, or alemtuzumab as first-line or second-line treatment; and had an Eastern Cooperative Oncology Group performance score of 0–2. Co-primary endpoints were PFS and OS; the primary endpoint was later changed to OS after the data cutoff for analysis. With a median follow-up of 31.5 months, there was no significant difference in OS between the lenalidomide (Revlimid) and the placebo groups (median 70·4 months, 95% CI 57·5–not estimable [NE] vs NE, 95% CI 62·8–NE; hazard ratio [HR] 0·96, 95% CI 0·63–1·48; p=0·86).

#### IV. Diffuse large B-cell lymphoma (DLBCL)

- A. NCCN guidelines list lenalidomide (Revlimid) maintenance for patients 60-80 years of age as a Category 2B recommendation. This is based off the results of an open-label, single-arm, Phase 2 trial in 48 adults with de novo DLBCL. Further evaluation in higher quality trials is needed to support its use.
- B. In the relapsed setting, lenalidomide (Revlimid) was studied in small, Phase 2, open-label trials consisting of low-quality evidence. Further evaluation is needed to support use of lenalidomide (Revlimid) in this setting.

# V. Multiple myeloma, as part of quadruple ("quad") regimen

A. Although triplet regimens remain the standard of care for MM, there is growing interest in quad regimens which may include the addition of monoclonal antibodies [e.g. daratumumab (Darzalex), elotuzumab (Empliciti)] to standard triplet backbone regimens. The current evidence available to support this use is limited to case series or small trials. Larger studies evaluating the safety and efficacy of these regimens are underway.

#### VI. Non-Hodgkin's lymphoma (NHL)

A. Lenalidomide (Revlimid) was evaluated in patients with relapsed or refractory aggressive NHL, in an open-label, Phase 2 trial (n=49). Treatment with lenalidomide (Revlimid) led to an ORR of 35% and a median PFS of 4 months. Further evaluation is needed to support use of lenalidomide (Revlimid) in this setting.

#### VII. Myelofibrosis

A. Lenalidomide (Revlimid) was evaluated in a small, open-label, Phase 2 trial in combination with prednisone that reported a treatment response in 10 of 42 subjects, with 37 patients reporting a grade 3 or 4 toxicity. In an analysis of three consecutive Phase 2 trials of patients with myelofibrosis (n=125), single agent lenalidomide (Revlimid) and lenalidomide (Revlimid) plus prednisone produced higher response rates than thalidomide (Thalomid), though not statistically significant (p=0.06). Further studies are warranted. An additional trial by Daver et al. that evaluated lenalidomide (Revlimid) in combination with ruxolitinib (Jakafi) was terminated early due to failure to meet the predetermined efficacy rules for treatment success.



- B. Pomalidomide (Pomalyst) has been evaluated as a treatment option for MF-associated anemia. Results from two small randomized studies produced conflicting results.
- C. Enrollment in a clinical trial should be considered for all patients with myelofibrosisassociated anemia.

### VIII. POEMS syndrome

- A. Regimens used as systemic therapy for POEMS syndrome with widespread osteosclerotic lesions or bone marrow involvement are modelled after those used in other conditions, such as MM. There are limited data to guide choice in therapy.
- B. Case reports have demonstrated clinical improvement after treatment with lenalidomide (Revlimid) with or without dexamethasone. Two small, uncontrolled studies reported responses in over 70% with 60 to 75% progression free at three years.
- C. Thalidomide (Thalomid) has also shown activity but is associated with a less favorable side effect profile.
- D. Larger, well-controlled trials are needed to confirm the safety and efficacy of these agents for POEMS syndrome.

### IX. Systemic light chain amyloidosis (AL)

A. There is insufficient evidence to support the use of lenalidomide (Revlimid) or pomalidomide (Pomalyst) for the management of AL. Both medications are listed in NCCN guidelines among several other treatment options; however, the optimal treatment of the underlying plasma cell disorder has not been identified. Treatment of AL should be in the context of a clinical trial when possible.

#### References

- 1. Revlimid [Prescribing Information]. Summit, NJ: Celgene; October 2019.
- 2. Thalomid [Prescribing Information]. Summit, NJ: Celgene; October 2019.
- 3. Pomalyst [Prescribing Information]. Summit, NJ: Celgene; October 2019.
- 4. National Comprehensive Cancer Network. NCCN Guidelines: Multiple Myeloma v3.2020. Available at: <a href="http://www.nccn.org/professionals/physician\_gls/pdf/myeloma.pdf">http://www.nccn.org/professionals/physician\_gls/pdf/myeloma.pdf</a> (Accessed on April 06, 2020).
- 5. National Comprehensive Cancer Network. NCCN Guidelines: Myelodysplastic Syndrome v2.2020. Available at: <a href="https://www.nccn.org/professionals/physician\_gls/pdf/mds.pdf">https://www.nccn.org/professionals/physician\_gls/pdf/mds.pdf</a> (Accessed on April 06, 2020).
- 6. National Comprehensive Cancer Network. NCCN Guidelines: B-Cell Lymphomas v1.2020. Available at: <a href="https://www.nccn.org/professionals/physician\_gls/pdf/b-cell.pdf">https://www.nccn.org/professionals/physician\_gls/pdf/b-cell.pdf</a> (Accessed on April 06, 2020).
- 7. National Comprehensive Cancer Network. NCCN Guidelines: Myeloproliferative Neoplasms v3.2019. Available at: https://www.nccn.org/professionals/physician\_gls/pdf/mpn.pdf (accessed on April 06, 2020).
- 8. National Comprehensive Cancer Network. NCCN Guidelines: Systemic Light Chain Amyloidosis v1.2020. Available at: https://www.nccn.org/professionals/physician\_gls/pdf/amyloidosis.pdf (accessed on April 6, 2020).
- 9. National Comprehensive Cancer Network. NCCN Guidelines: Chronic Lymphocytic Leukemia/Small Lymphocytic Lymphoma v4.2020. Available at: <a href="https://www.nccn.org/professionals/physician\_gls/pdf/cll.pdf">https://www.nccn.org/professionals/physician\_gls/pdf/cll.pdf</a> (Accessed on April 06, 2020).
- 10. Leonard JP, Trneny M, Izutsu K, et al. AUGMENT: A Phase III Study of Lenalidomide Plus Rituximab Versus Placebo Plus Rituximab in Relapsed or Refractory Indolent Lymphoma. J Clin Oncol. 2019;37(14):1188-1199.
- 11. Chanan-Khan A, Miller KC, Musial L, Lawrence D, Padmanabhan S, et al. Clinical efficacy of lenalidomide in patients with relapsed or refractory chronic lymphocytic leukemia: results of a phase II study. J Clin Oncol. 2006 Dec 1;24(34):5343-9.
- 12. Ferrajoli A, Lee BN, Schlette EJ, O'Brien SM, Gao H, et al. Lenalidomide induces complete and partial remissions in patients with relapsed and refractory chronic lymphocytic leukemia. Blood. 2008;111(11):5291-7.



- 13. Badoux XC, Keating MJ, Wen S, et al. Phase II study of lenalidomide and rituximab as salvage therapy for patients with relapsed or refractory chronic lymphocytic leukemia. J Clin Oncol 2013;31:584-591.
- 14. Wang M, Fowler N, Wagner-Bartak N, et al. Oral lenalidomide with rituximab in relapsed or refractory diffuse large cell, follicular, and transformed lymphoma: a phase II clinical trial. Leukemia 2013;27:1902-1909.
- 15. Czuczman MS, Trneny M, Davies A, et al. A phase 2/3 multicenter, randomized, open-label study to compare the efficacy and safety of lenalidomide versus investigator's choice in patients with relapsed or refractory diffuse large B-cell lymphoma. Clin Cancer Res 2017;23:4127-4137.
- 16. Ferreri AJ, Sassone M, Zaja F, et al. Lenalidomide maintenance in patients with relapsed diffuse large B-cell lymphoma who are not eligible for autologous stem cell transplantation: an open label, single-arm, multicentre phase 2 trial. Lancet Haematol. 2017;4(3):e137-e146.
- 17. Wiernik PH, Lossos IS, Tuscano JM, et al. Lenalidomide monotherapy in relapsed or refractory aggressive non-Hodgkin's lymphoma. J Clin Oncol. 2008;26(30):4952-7.
- 18. Jabbour E, Thomas D, Kantarjian H, et al. Comparison of thalidomide and lenalidomide as therapy for myelofibrosis. Blood. 2011;118(4):899-902.
- 19. Mesa RA, Yao X, Cripe LD, Li CY, Litzow M, et al. Lenalidomide and prednisone for myelofibrosis: Eastern Cooperative Oncology Group (ECOG) phase 2 trial E4903. Blood. 2010;116(22):4436-8. 24.
- 20. Daver N, Cortes J, Newberry K, et al. Ruxolitinib in combination with lenalidomide as therapy for patients with myelofibrosis. Haematologica. 2015;100(8):1058-63.
- 21. Santini V, Almeida A, Giagounidis A, et al. Randomized Phase III Study of Lenalidomide Versus Placebo in RBC Transfusion-Dependent Patients With Lower-Risk Non-del(5q) Myelodysplastic Syndromes and Ineligible for or Refractory to Erythropoiesis-Stimulating Agents. J Clin Oncol. 2016;34(25):2988-96.
- 22. Drug Facts and Comparisons. Facts & Comparisons® eAnswers [online]. 2012. Available from Wolters Kluwer Health, Inc. Accessed April 5, 2012.
- Ruan J, Martin P, Shah B, et al. Lenalidomide plus rituximab as initial treatment of mantle-cell lymphoma. N Engl J Med. 2015;373:1835-1844.
- 24. Pomalidomide. In: DRUGDEX Evaluations. Grenwood Village (CO): Thomson Healthcare; 1974- 2013 [cited February25, 2013]. Available from http://thomsonhc.com/with subscription.
- 25. Freedman AS. Treatment of relapsed or refractory mantle cell lymphoma. In: UpToDate, Lister A (Ed), UpToDate, Waltham, MA. (Accessed on February 05, 2020).
- 26. Rajkumar SV. Multiple myeloma: Regimens used for relapsed or refractory disease. In: UpToDate, Kyle RA (Ed), UpToDate, Waltham, MA. (Accessed on February 03, 2020).
- 27. Scollard DS. Leprosy: Treatment and prevention. In: UpToDate, von Reyn CF (Ed), UpToDate, Waltham, MA. (Accessed on February 07, 2020).
- 28. Schlenk RF, Stegelmann F, Reiter A, et al. Pomalidomide in myeloproliferative neoplasm-associated myelofibrosis. Leukemia 2017:31:889-895.
- 29. Tefferi A, Al-Ali HK, Barosi G, et al. A randomized study of pomalidomide vs placebo in person with myeloproliferative neoplasm-associated myelofibrosis and RBC-transfusion dependence. Leukemia 2017;31:896-902
- 30. Nozza A, Terenghi F, Gallia F, et al. Lenalidomide and dexamethasone in patients with POEMS syndrome: results of a prospective, open-label trial. Br J Haematol. 2017;179(5):748-755.
- 31. Li J, Huang XF, Cai QQ, et al. A prospective phase II study of low dose lenalidomide plus dexamethasone in patients with newly diagnosed polyneuropathy, organomegaly, endocrinopathy, monoclonal gammopathy, and skin changes (POEMS) syndrome. Am J Hematol. 2018;93(6):803-809.
- 32. Rajkumar SV, Jacobus S, Callander NS, et al. Lenalidomide plus high-dose dexamethasone verses lenalidomide plus low-dose dexamethasone as initial therapy for newly diagnosed multiple myeloma: an open-label randomised controlled trial. Lancet Oncol 2010;11:29-37
- 33. List A, Dewald G, Bennett J, et al. Lenalidomide in the myelodysplastic syndrome with chromosome 5q deletion. N Engl J Med 2006;355:1456-1465
- 34. Raza A, Reeves JA, Feldman EJ, et al. Phase 2 study of lenalidomide in transfusion-dependent, low-risk, and intermediate-1 risk myelodysplastic syndtomes with karyotypes other than deletion 5g. Blood 2008;111:86-93
- 35. Santini V, Almeida A, Giagounidis A, et al. Randomized phase III study of lenalidomide versus placebo in RBC transition-dependent patients with lower risk non-del(5q) myelodysplastic syndromes and ineligible for or refractory to erythropoiesis-stimulating agents. J Clin Oncol 2016;34:2988-2996
- 36. Hamuryudan V, Mat C, Saip S, et al. Thalidomide in the treatment of the mucocutaneous lesions of the Behçet syndrome. A randomized, double-blind, placebo-controlled trial. Ann Intern Med. 1998;128(6):443-50.

37. Little RF, Wyvill KM, Pluda JM, et al. Activity of thalidomide in AIDS-related Kaposi's sarcoma. J Clin Oncol. 2000;18(13):2593-602.

Action and Summary of Changes		
Added generic lenalidomide to policy with requirement to step through generic lenalidomide prior to use of branded Revlimid		
Addition of new indication for Kaposi Sarcoma for Pomalyst as experimental and investigational	06/2020	
<ul> <li>For multiple myeloma indications, updated language to clarify use as either monotherapy, or with dexamethasone as part of a double-drug or triple-drug regimen</li> <li>Added CLL to the not medically necessary section</li> <li>Added the following experimental/investigational indications:         <ul> <li>As part of a quadruple regimen for MM</li> <li>Systemic light chain amyloidosis</li> <li>POEMS</li> <li>Behçet syndrome</li> </ul> </li> </ul>	04/2020	
Added pomalidomide (Pomalyst) and thalidomide (Thalomid) agents to policy; removed black box warnings and precautions readily available in compendia; removed laboratory criteria.	12/2019	
Converted lenalidomide (Revlimid) to policy format. Added new indication of follicular lymphoma and marginal zone lymphoma. Allowed coverage as monotherapy in multiple myeloma maintenance following autologous hematopoietic stem cell transplant. Allowed a route to coverage in myelodysplastic syndromes without a deletion 5q abnormality following phase III trial data.	08/2019	
Excluded package insert/monitoring question and removed renewal question regarding regular hematological laboratory tests, extended initial approval from 3 months to 6 months.	01/2018	
Previous reviews	09/2012, 10/2012, 10/2014, 09/2015, 01/2016	
Policy created	08/2012	



# leniolisib (Joenja™)



Policy Type: PA/SP Pharmacy Coverage Policy: UMP282

# **Description**

Leniolisib (Joenja) is an orally administered phosphoinositide 3-kinase delta (PI3Kδ) inhibitor.

# **Length of Authorization**

Initial: Three monthsRenewal: 12 months

# **Quantity Limits**

Product Name	Indication	Dosage Form	Quantity Limit
leniolisib (Joenja)	Activated phosphoinositide 3-kinase delta (PI3Kδ) syndrome (APDS)	70 mg tablets	60 tablets/30 days

#### **Initial Evaluation**

- I. **Leniolisib (Joenja)** may be considered medically necessary when the following criteria are met:
  - A. Member is 12 years of age or older; AND
  - B. Member weighs ≥ 45 kg; AND
  - C. Medication is prescribed by, or in consultation with, an immunologist, geneticist, or a provider specializing in the management of immunodeficiencies; **AND**
  - D. Medication will not be used in combination with immunosuppressive therapy (e.g., B lymphocyte depletion therapy, rituximab); **AND**
  - E. A diagnosis of **Activated phosphoinositide 3-kinase delta (PI3Kδ) syndrome (APDS)** when the following are met:
    - Documentation of APDS-associated mutation with pathogenic variants in PIK3CD or PIK3R1 genes; AND
    - 2. Documentation of at least one measurable enlarged lymph node lesion observed by computed tomography (CT scan) or magnetic resonance imaging (MRI scan);
    - Documentation of baseline naïve B cell percentage as assessed by flow cytometry;
       AND
    - 4. Member has one of the following clinical findings and manifestations of APDS as documented in the medical records:
      - i. History of repeated infections (e.g., sinus, ear, or lung infections, herpes viral infection) requiring long-term antibiotic or antiviral prophylaxis; **OR**
      - ii. Organ dysfunction (e.g., bronchiectasis, liver impairment); OR
      - iii. History of nodal or extra-nodal lymphoproliferation; AND
    - 5. Treatment with one agent in each of the following classes has been ineffective, contraindicated, or not tolerated:
      - i. Systemic corticosteroids (e.g., prednisone, methylprednisolone, budesonide)



- ii. Immunoglobulin G (IgG) replacement therapy (IRT)
- iii. Other immunosuppressants (e.g., rituximab, sirolimus)
- II. Leniolisib (Joenja) is considered investigational when used for all other conditions except APDS

#### **Renewal Evaluation**

- I. Member has received a previous prior authorization approval for this agent through this health plan or has been established on therapy from a previous health plan; **AND**
- II. Member is not continuing therapy based off being established on therapy through samples, manufacturer coupons, or otherwise. If they have, initial policy criteria must be met for the member to qualify for renewal evaluation through this health plan; **AND**
- III. Medication will not be used in combination with immunosuppressive therapy (e.g., B lymphocyte depletion therapy, rituximab); **AND**
- IV. Documentation showing that the member has exhibited improvement or stability of disease symptoms as noted by <u>one</u> of the following:
  - Reduction in nodal or extra-nodal lymphoproliferation (lymph node size) from pretreatment baseline
  - Increase in naïve B cell percentage from pre-treatment baseline

# **Supporting Evidence**

- I. Leniolisib (Joenja) is a phosphoinositide 3-kinase delta (PI3Kδ) inhibitor FDA-approved for the treatment of activated phosphoinositide 3-kinase delta syndrome (APDS) in adult and pediatric patients (≥ 12 years of age). It is available as a 70 mg oral tablet administered twice daily. Use in patients under the age of 12 has not yet shown safety and efficacy.
- II. The recommended dosage of leniolisib (Joenja) in adult and pediatric patients 12 years of age and older, weighing 45 kg or greater, is 70 mg administered orally twice daily approximately 12 hours apart, with or without food. There is no recommended dosage for patients weighing less than 45 kg.
- III. APDS is a rare primary immunodeficiency caused by mutations in PIK3CD or PIK3R1 genes, characterized by severe, recurrent sinopulmonary infections, lymphoproliferation, bronchiectasis, cytopenias, and may progress to permanent lung damage or lymphoma. APDS affects approximately 1 to 2 persons per million in the US. Given the rarity and complexity of diagnosis and management of APDS, the treatment of APDS must be initiated by, or in consultation with, an immunologist, geneticist, or a provider specializing in the management of immunodeficiencies.
- IV. Leniolisib (Joenja) was evaluated for the treatment of APDS via a clinical trial, which enrolled patients with nodal and/or extranodal lymphoproliferation, as measured by index nodal lesion selected by the Cheson methodology on CT or MRI and clinical findings and manifestations compatible with APDS (e.g., history of repeated oto-sino-pulmonary infections, organ dysfunction). Immunosuppressive medications or PI3Kδ inhibitors (selective or non-selective) were prohibited within 6 weeks of baseline (Day -1 and the visit prior to first study drug administration) and throughout the study. In addition, patients who had previous or concurrent B cell depleters (e.g., rituximab) within 6 months of baseline were excluded from the study,

- unless absolute B lymphocytes in the blood were normal. B cell depleters were prohibited throughout the study. At this time, safety, and efficacy of leniolisib (Joenja) in combination with B cell depleting immunosuppressive therapy (e.g., rituximab) is not known. Additionally, the proposed therapeutic goal for the use of leniolisib (Joenja) is to improve the naïve B lymphocyte counts. Use of B cell depleting therapies may antagonize the effect of leniolisib (Joenja).
- V. In the absence of curative treatments, management of APDS is symptom-based and consists of non-specific therapies including ongoing antimicrobial prophylaxis, immunosuppressants (e.g., corticosteroids, rituximab, sirolimus), immunoglobulin replacement therapy (IRT), surgeries (e.g., tonsillectomy, splenectomy), and hematopoietic stem cell transplant (HSCT).
- VI. There are no treatment guidelines for the management of APDS and the pharmacotherapy approaches remain patient-specific and heterogeneous. Leniolisib (Joenja) is the first targeted PI3K $\delta$  inhibitor, and the first drug FDA-approved for the treatment of APDS. Leniolisib (Joenja) is expected to be the first-line therapy for all patients with a confirmed diagnosis of APDS with other therapeutic interventions (e.g., antibiotics, IRT, corticosteroids) being utilized as adjunct therapies.
- VII. The safety and efficacy of leniolisib (Joenja) were evaluated in a Phase 3, blinded, randomized, placebo controlled clinical trial (Study 2201-02). Patients (N=31): 12 to 75 years old with mutation in PIK3CD or PIK3R1, a history of clinical symptoms of APDS, and at least one measurable lymph node enlargement, were randomized 2:1 to receive leniolisib (Joenja) or placebo. While concurrent use of immunosuppressants was prohibited during the trial, patients were allowed to take glucocorticoids (e.g., prednisone) ≤ 25 mg per day (58%) and previously established IRT (68%). The negative change in the index lymph node diameters and the positive change in the naïve B cells percentage (baseline to day 85) were measured as co-primary endpoints. Leniolisib (Joenja) treatment for 85 days reported a baseline mean log10-sum of product diameter (SPD) reductions in the index lesions (lymph nodes) of -0.27 for leniolisib (Joenja) versus -0.02 for placebo (treatment difference of -0.25 (95%CI, -0.38, -0.12; p 0.0006). Additionally, the change in naïve B cell percentage from baseline to day 85 (only assessed in patients who had <48% baseline naïve B cells, and who were not censored during trial; n=13) showed a 37.39% increase in naïve B cell percentage in the treatment group versus a 0.09% increase in placebo (p 0.0002).
- VIII. The analysis of naïve B cell percent improvement was confounded due to the censoring of 13 patients from the treatment group and five from the placebo group (protocol deviations, ≥48% naïve B cells at baseline, and lack of baseline or day 85 data). However, in a supportive analysis inclusive of all patients (excluding those without baseline or day 85 measurements), the naïve B cells percentage improvement was consistent and showed a mean difference between leniolisib (Joenja, n = 13) and placebo (n = 8) at 27.94% (95% CI: 15.02, 40.85; p 0.0003).
- IX. Key and exploratory secondary outcomes such as improvements in spleen size, autoimmune cytopenia, and patient-reported quality of life (SF-36) at 12 weeks were not statistically significant; however, showed a favorable trend toward leniolisib (Joenja).
- X. A single-arm, open-label extension (OLE) trial (N=35) for leniolisib (Joenja) did not report additional safety signals. Further reduction of SPD of index lesions and spleen volume were reported as well as up to 32% increase in naïve B cells with up to 252 days of treatment. These outcomes remain observational. During OLE, the patient reported QoL measures (mean change from baseline of the SF-36 and the WPAI-CIQ) remained unchanged. Additionally, study participants continued to receive antibiotics at a similar rate as those in Study 2201-02.



- XI. The quality of evidence is considered low. Although objective measures, the changes in SPD index lesions and naïve B cells have not been validated or correlated with clinically meaningful outcomes in APDS such as patients' quality of life, reduction in infections, bronchiectasis, and incidence of lymphoma or death. Study 2201-02 had a small sample size, a short outcome assessment time frame, and a confounded data set due to the censoring of patients as well as the allowance of concurrent use of systemic corticosteroids and IRT. Although indicative of short-term benefits; significant hesitancy remains when considering the long-term application and the true effect of leniolisib (Joenja). Further clinical trials may help elucidate the efficacy and confirmation of the benefit of leniolisib (Joenja).
- XII. Leniolisib (Joenja) is currently being evaluated in a Phase 3 trial in children aged four to 11 years.
- XIII. Based on treatment exposure in all participants (N=31), adverse events (AEs) were reported by 85.7% of patients in leniolisib (Joenja) and in 90.0% in the placebo group; most commonly grade 1 (74.2%). Serious AEs were reported in five (16%) patients, none of whom were ascribed to the study drug. The most common AE in the treatment arm versus placebo included headache (24% vs 20%), sinusitis (19% vs 0%), and atopic dermatitis (14% vs 0%).
- XIV. There were no treatment discontinuations or deaths during the clinical trial. Although no contraindications are listed, the leniolisib (Joenja) label includes warnings related to embryofetal toxicity. The real-world safety profile of leniolisib (Joenja) remains undetermined.
- XV. Due to the lack of long-term efficacy data, and the low confidence in the clinically meaningful outcomes in APDS, true efficacy benefits and place in therapy for leniolisib (Joenja) remain relatively uncertain. Although expected to be a first-line agent, majority of the APDS patients may remain candidates for standard-of-care front-line therapies such as antibiotic and antiviral prophylaxis, use of systemic corticosteroids, Immunoglobulin G (IgG) replacement therapy (IRT), and other immunosuppressants (e.g., rituximab, sirolimus). Given the long-term safety, efficacy, real-world practice experience and therapy cost, these agents may remain practical alternatives to leniolisib (Joenja).

# **Investigational or Not Medically Necessary Uses**

I. Leniolisib (Joenja) has not been FDA-approved, or sufficiently studied for safety and efficacy for any other condition(s) than APDS

#### References

- 1. Rao VK, Webster S, et al. A randomized, placebo-controlled phase 3 trial of the PI3Kδ inhibitor leniolisib for activated PI3Kδ syndrome. Blood. 2023 Mar 2;141(9):971-983.
- 2. Joenja (leniolisib). Package Insert. Pharming Healthcare Inc, Warren NJ. March 2023.
- 3. Coulter TI, Cant AJ. The Treatment of Activated PI3Kδ Syndrome. Front Immunol. 2018 Sep 7;9: 2043.

#### **Related Policies**

Currently, there are no related policies.

Policy Implementation/Update:	Date
Policy created	08/2023





# letermovir (Prevymis™)



Policy Type: PA/SP Pharmacy Coverage Policy: UMP130

#### Description

Letermovir (Prevymis) is an orally administered antiviral agent that inhibits cytomegalovirus (CMV) deoxyribonucleic acid (DNA) terminase complex which helps prevent CMV infection in adult CMV-seropositive recipients [R+] of an allogeneic hematopoietic stem cell transplant (HSCT) and adult CMV-seronegative recipients of a kidney transplant from a seropositive donor [D+/R-].

# **Length of Authorization**

• Initial: up to 200 days post-transplant

• Renewal: no renewal

### **Quantity limits**

Product Name	Dosage Form	Indication	Quantity Limit
letermovir	240 mg tablet	Prophylaxis for CMV Infection Post-HSCT and	30 tablets/30 days
(Prevymis)	480 mg tablet		
(,)		Kidney Transplant	

#### **Initial Evaluation**

- I. Letermovir (Prevymis) may be considered medically necessary when the following criteria below are met:
  - A. Member is 18 years of age or older; AND
  - B. Medication is prescribed by, or in consultation with, an oncologist, hematologist, infectious disease, or transplant specialist; **AND**
  - C. Member will be using letermovir (Prevymis) for the <u>prevention</u> of CMV infection or disease;
  - D. Provider attestation that member is at high risk of CMV infection; AND
  - E. The request is for letermovir (Prevymis 480 mg tablet); OR
    - 1. If the request is for letermovir (Prevymis) 240 mg, it will be used in combination with cyclosporine; **AND**
  - F. A diagnosis of one of the following:
    - 1. Allogeneic hematopoietic stem cell transplant (HSCT); AND
      - i. Member is cytomegalovirus (CMV)-seropositive HSCT recipient; AND
      - ii. Documentation of transplant date has been recorded in chart notes; AND
      - iii. Provider attestation that letermovir (Prevymis) will not be used past 100days post-transplant; OR
        - a. If patient is at high-risk for late CMV infection, provider attests that letermovir (Prevymis) will not be used past 200-days posttransplant; AND



 i. Member has received, or will receive, letermovir (Prevymis) as primary prophylaxis during the first 100-days post-transplant; OR

# 2. Kidney transplant; AND

- . Member is a CMV-seronegative kidney transplant recipient; AND
- ii. Kidney donor is CMV-seropositive; AND
- iii. Documentation of transplant date has been recorded in chart notes; AND
- iv. Provider attestation that letermovir (Prevymis) will be initiated between days 0 and 7 post-transplant; **AND**
- v. Provider attestation that letermovir (Prevymis) will not be used past 200 days post-transplant; **AND**
- vi. Member has an intolerance or contraindication to valganciclovir
- II. Letermovir (Prevymis) is considered <u>investigational</u> when used for all other conditions, including but not limited to:
  - A. Prevention of CMV infection or disease settings other than HSCT or kidney transplant
  - B. Treatment for CMV infection or disease
  - C. Prevention of CMV infection beyond 200 days post-transplant
  - D. Pre-emptive therapy of CMV infection

# **Supporting Evidence**

- I. According to the prescribing information, letermovir (Prevymis) has only been FDA-approved in the setting of CMV prophylaxis in adult CMV-seropositive recipients [R+] of an allogeneic hematopoietic stem cell transplant (HSCT) and adult CMV-seronegative recipients of a kidney transplant from a CMV-seropositive donor [D+/R-]. Safety and efficacy in the pediatric population has not been established.
- II. Considering the complexity of care for patients receiving HSCT or kidney transplant, the agent requested must be prescribed by, or in consultation with, an oncologist, hematologist, infectious disease, or transplant specialist.
- III. The recommended dose of letermovir (Prevymis) according to the prescribing information is 480mg daily. If letermovir (Prevymis) is intended to be used in combination with cyclosporine as part of anti-rejection regimen, the dose of letermovir (Prevymis) should be reduced to 240mg daily due to a drug-drug interaction that causes an increase in serum blood concentrations of both drugs.

# IV. Allogeneic hematopoietic stem cell transplant (HSCT)

- The safety and efficacy of letermovir (Prevymis) was studied in a multicenter, double-blind, placebo-controlled, Phase 3 trial in adult CMV-seropositive recipients [R+] of those who have received an allogeneic hematopoietic stem cell transplant (HSCT). Of the 325 participants who received letermovir (Prevymis), 38% failed prophylaxis compared to 61% in the placebo arm [95% CI (32.5, 14.6)].
- A review by Chen et al. 2018 demonstrated that among the six antiviral therapies studied, ganciclovir and letermovir (Prevymis) were the most effective in reducing

incidence of CMV reactivation when used as universal prophylaxis agents. Results further suggest that patients undergoing allogeneic HSCT would significantly benefit from universal prophylaxis with an agent that is tolerable after HSCT. The data suggest that although effective at reducing CMV reactivation and disease, ganciclovir use cannot be recommended as a universal prophylaxis agent because of an increased risk of myelosuppression and subsequent drug discontinuation. In contrast, the data suggests that letermovir (Prevymis) has an excellent safety profile with no myelosuppression, and its use should be considered for this indication in patients at risk. Letermovir (Prevymis) was associated with a decrease in CMVrelated outcomes and all-cause mortality through 24 weeks after HSCT. Data around acyclovir found that although a delay in the onset of CMV reactivation was demonstrated, acyclovir showed nonsignificant efficacy in preventing CMV disease. Valacyclovir, which has a greater bioavailability than acyclovir was compared with acyclovir and found to be associated with a lower rate of viremia with similar rate of survival to acyclovir in CMV R+ or D+ allogeneic HCT recipients. High-dose acyclovir and valacyclovir are less myelosuppressive than ganciclovir and appear to have some efficacy for CMV prophylaxis, but these agents have inferior in vitro activity against CMV than ganciclovir. Though ganciclovir has promising efficacy, treatment is limited in this HSCT patient due to its increased risk of myelosuppression.

- Extended use of letermovir (Prevymis) post-HSCT up to 200 days was studied in a randomized, double-blind, placebo-controlled, phase 3 clinical trial of 218 patients who had been treated with 100-days of primary prophylaxis with letermovir (Prevymis). The primary efficacy endpoint of percentage of patients with clinically significant CMV infection from week 14 (~100 days) post-transplant through week 28 (~200 days) post-transplant was experienced in 2.8% of patients in the letermovir (Prevymis) group compared to 18.9% of patients in the placebo group (-16.1, 95% CI [-25.8 to -6.5]; p-value = 0.0005). Reported adverse events were in alignment with those reported in the pivotal clinical trials and no new safety concerns were observed.
- Patients enrolled in the extended use trial had high risk of CMV disease, and the
  prescribing information for letermovir (Prevymis) indicates that extended use up to
  200 days post-transplant can be used in patients at risk for late CMV infection and
  disease. IDSA guidelines suggest that risk factors for late onset CMV disease include
  [D+/R-] serostatus, shorter courses of prophylaxis, higher levels of
  immunosuppression, and allograft rejection (i.e., graft versus host disease [GVHD]).

# V. Kidney Transplant

• Letermovir (Prevymis) was evaluated in a randomized, active-controlled, double-masked, double-dummy, non-inferiority trial in 601 patients who were CMV-seronegative recipients of a kidney transplant from a CMV-seropositive donor [D+/R-]. Patients were randomized to receive letermovir (Prevymis) or valganciclovir (VGCV) for 28 weeks and were observed for 52 weeks. The primary efficacy outcome was incidence of CMV disease through week 52, which was exhibited in 10.4% of patients in the letermovir (Prevymis) group and 11.8% of patients in the VGCV group (stratum-adjusted difference, −1.4% [95% CI, −6.5% to 3.8%]). Notably,

- no patients in the letermovir (Prevymis) group developed CMV disease through week 28 compared to 5 patients (1.7%) in the VGCV group (stratum-adjusted difference, -1.7%[95%CI, -3.4%to0.1%]).
- The most commonly reported adverse events in the letermovir group were diarrhea (31.5%), tremor (18.2%), and urinary tract infection (14%), while the most common adverse event leading to discontinuation were neutropenia (1%) and leukopenia (1%). However, drug-related leukopenia and neutropenia occurred less often in the letermovir (Prevymis) group (11.3% and 2.7%, respectively) than in the VGCV group (37.0% and 16.5%, respectively). The safety profile of letermovir (Prevymis) appears to be favorable compared to VGCV.
- The Infectious Disease Society of America (IDSA) and Transplant Society guidelines on the management of CMV in solid organ transplant indicate that standard of care for CMV prevention in kidney transplant patients is extended use (200 days) of either ganciclovir (GCV) or VGCV. However, extended use of VGCV has been associated with higher rates of myelosuppression, manifesting primarily as leukopenia and neutropenia. Letermovir (Prevymis) may be considered appropriate in patients who are at a higher risk of myelosuppression given its favorable safety profile and observed lower risk of myelotoxicity.
- According to the prescribing information for letermovir (Prevymis), therapy should be initiated during the first week post-transplant and continued through day 200 post-transplant for all kidney transplant recipients.

# **Investigational or Not Medically Necessary Uses**

- I. There is a lack of strong scientific evidence from randomized controlled trials supporting safety and efficacy for the following indications below:
  - A. Prevention of CMV infection or disease in all other settings EXCEPT HSCT or kidney transplant
  - B. Treatment for CMV infection or disease
  - C. Prevention of CMV infection beyond 200 days post-transplant
  - D. Pre-emptive therapy of CMV infection

#### References

- 1. Prevymis [Prescribing Information]. Whitehouse Station, NJ: MERCK & CO, Inc. August 2023.
- Chen K, Cheng MP, Hammond SP, et al. Antiviral Prophylaxis for Cytomegalovirus Infection in Allogeneic Hematopoietic Cell Transplantation. Blood Adv. 2018 Aug 28; 2(16): 2159–2175. Available at: <a href="https://www.ncbi.nlm.nih.gov/pmc/articles/PMC6113617/">https://www.ncbi.nlm.nih.gov/pmc/articles/PMC6113617/</a>
- 3. UpToDate, Inc. Prevention of viral infections in hematopoietic cell transplant recipients. UpToDate [database online]. Waltham, MA. Last updated August 28, 2023. Available at: http://www.uptodate.com/home/index.html.
- Kotton CN, Kumar D, Caliendo AM, et al. The Third International Consensus Guidelines on the Management of Cytomegalovirus in Solid-organ Transplantation. Transplantation. 2018;102(6):900-931. doi:10.1097/TP.0000000000002191
- 5. Haidar G, Boeckh M, Singh N. Cytomegalovirus Infection in Solid Organ and Hematopoietic Cell Transplantation: State of Evidence. The Journal of Infections Diseases. 2020:221(S1):S23-31.
- 6. Limaye AP, Budde K, Humar A, et al. Letermovir vs Valganciclovir for Prophylaxis of Cytomegalovirus in High-Risk Kidney Transplant Recipients: A Randomized Clinical Trial. JAMA. 2023;330(1):33-42. doi:10.1001/jama.2023.9106

Washington State Rx Services is administered by

Action and Summary of Changes	Date
Added criteria for extended use post-HSCT and kidney transplant indications; Updated supporting evidence	09/2023
Removed requirement of valacyclovir or ganciclovir trial given reduced efficacy and/or safety in comparison to letermovir	10/2020
Policy created	11/2019



# levodopa (Inbrija®)



# Policy Type: PA/SP Pharmacy Coverage Policy: UMP044

#### Description

Levodopa (Inbrija) is an orally inhaled metabolic precursor to dopamine used to relieve symptoms of Parkinson's disease.

# **Length of Authorization**

Initial: 12 monthsRenewal: 12 months

#### **Quantity limits**

Product Name Dosage Form		Indication	Quantity Limit	
levodopa (Inbrija)	42 mg capsules	Parkinson's Disease	120 capsules/30 days*	

<sup>\*</sup>Maximally allowed does upon clinical review for medical necessity: 300 capsules/30 days

#### **Initial Evaluation**

- I. Levodopa (Inbrija) may be considered medically necessary when the following criteria below are met:
  - A. Prescribed by, or in consultation with, a neurologist; AND
  - B. Not used in combination with apomorphine (Apokyn, Kynmobi); AND
  - C. Documentation that member does <u>not</u> have a diagnosis of chronic respiratory disease (e.g. COPD, asthma, etc.); **AND**
  - D. A diagnosis of **Parkinson's Disease (PD)** when the following are met:
    - 1. Documentation that the member has moderate to severe Parkinson's disease symptoms; **AND**
    - 2. Is currently on an oral levodopa regimen at least 3 times a day for a minimum of 2 weeks prior to starting levodopa (Inbrija); **AND**
    - 3. Documentation that the member has a decrease in wearing off symptoms in response to the member's usual morning dose of levodopa; **AND**
    - 4. Prescriber attest that member will be using levodopa (Inbrija) in combination with carbidopa/levodopa; **AND**
    - 5. The quantity requested is 120 capsules per 30 days; **OR** 
      - i. Documentation of medical necessity for dose escalation; AND
      - ii. Attestation that the member has been taught how to prepare and use the inhaler system appropriately; **AND**
      - iii. Attestation that the member is able to administer the full dose of levodopa (Inbrija); AND
    - 6. Treatment with the following has been ineffective, contraindicated or not tolerated:
      - i. Carbidopa/levodopa IR up to five times a day OR carbidopa/levodopa XR;
         AND



- ii. ONE of the following:
  - a. Dopamine agonist (e.g. pramipexole, ropinirole, rotigotine)
  - b. monoamine oxide –B (MAO-B) inhibitor (e.g. selegiline, rasagiline, safinamide)
  - c. Catechol-O-methyl transferase (COMT) inhibitors (e.g. entacapone, tolcapone).
- II. Levodopa (Inbrija) is considered <u>investigational</u> when used for all other conditions, including but not limited to:
  - A. Mild Parkinson's disease symptoms
  - B. Parkinson's disease WITHOUT documentation of motor fluctuations, "wearing off" phenomenon

#### **Renewal Evaluation**

- I. Member has received a previous prior authorization approval for this agent through this health plan or has been established on therapy from a previous health plan; **AND**
- II. Member is not continuing therapy based off being established on therapy through samples, manufacturer coupons, or otherwise. If they have, initial policy criteria must be met for the member to qualify for renewal evaluation through this health plan; **AND**
- III. Prescriber attests that member will be using levodopa (Inbrija) in combination with carbidopa/levodopa; **AND**
- IV. Documentation that member has a reduction in wearing off period from baseline

# **Supporting Evidence**

- I. Moderate to severe Parkinson's disease symptoms were defined in the pivotal SPAM<sup>SM</sup>-PD trial as a modified Hoehn and Yahr (H&Y) rating 22 of stages 1-3 in the ON state and recognizable, predictable OFF episodes totaling ≥2 hours per day (excluding early-morning OFF time).
- II. A UPDRS Part III score of  $\geq$  25% after the patient's usual morning dose of levodopa reflects that the patient's wearing off motor symptoms are responsive to levodopa treatment.
- III. Patients who were taking apomorphine (Apokyn) were excluded from the SPAM<sup>SM</sup>-PD trial
- IV. Due to the safety concerns, patients with chronic respiratory disease are excluded from the SPAM<sup>SM</sup>-PD trial.
- V. Levodopa (Inbrija) has only been shown to be effective in combination with carbidopa/levodopa.
- VI. According to the American Family Physician diagnosis and treatment guideline for Parkinson's disease, the treatment algorithm for motor complication is:
  - Fractionate carbidopa/levodopa therapy five times a day and consider adding a dopamine agonist, MAO-B inhibitor, OR COMT inhibitor.
- VII. Levodopa (Inbrija) has not been studied in patients with mild Parkinson's disease or Parkinson's disease without motor fluctuations; therefore, it would be considered investigational when Inbrija is requested in those settings.



#### References

- 1. Inbrija [Prescribing Information]. Acorda Therapeutics: Ardsley, NY. December 2018.
- 2. LeWitt P, Hauser RA, Pahwa R, et al. Safety and efficacy of CVT-301 (levodopa inhalation powder) on motor function during off periods in patients with Parkinson's disease: a randomised, double-blind, placebo-controlled phase 3 trial. Lancet Neurol. 2019 Feb;18(2):145-154. doi: 10.1016/S1474-4422(18)30405-8.
- 3. UpToDate, Inc. Motor fluctuations and dyskinesia in Parkinson disease. UpToDate [Online Database]. Waltham, MA. Last updated July 12, 2018. Available from: http://uptodate.com/home/index.html. Accessed February 11, 2019.
- 4. Rao S., M.D., Hofmann L., M.D., and Shakil A., M.D. Parkinson's Disease: Diagnosis and Treatment. University of Texas Southwestern Medical School at Dallas Family Medicine Residency Program, Dallas, Texas. Am Fam Physician. 2006 Dec 15;74(12):2046-2054.

Action and Summary of Changes	
Updated formatting of QL table, improved clarity of policy requirement around previous agents trialed, added renewal requirement of continuing carbidopa/levodopa, and removed renewal requirement of 'absence of unacceptable toxicities.' Addition of new standard renewal language noting previous approvals and member is not continuing via samples.	04/2021
Policy Created	05/2019



# Iofexidine (Lucemyra™)



Policy Type: PA Pharmacy Coverage Policy: UMP195

# **Description**

Lofexidine (Lucemyra) is an orally administered alpha-2 adrenergic agonist.

# **Length of Authorization**

• Initial: 14 days

Renewal: cannot be renewed

# **Quantity Limits**

<b>Product Name</b>	Dosage Form	Indication	Quantity Limit
lofexidine	0.18 mg tablets	Mitigation of opioid withdrawal	
(Lucemyra)		symptoms to facilitate abrupt opioid	224 tablets/14 days
		discontinuation in adults	
generic	0.18 mg tablets	Mitigation of opioid withdrawal	
lofexidine		symptoms to facilitate abrupt opioid	224 tablets/14 days
		discontinuation in adults	

# **Initial Evaluation**

- I. Lofexidine (Lucemyra) may be considered medically necessary when the following criteria are met:
  - A. Member is 18 years of age or older; **AND**
  - B. Member will NOT be transitioned to buprenorphine or methadone; AND
  - C. Member will initiate therapy with naltrexone (Vivitrol) <u>prior</u> to lofexidine (Lucemyra) course completion; **AND**
  - D. Total duration of therapy will not exceed 14 days; AND
  - E. Request is for generic lofexidine; **OR** 
    - 1. If request is for brand Lucemyra, generic lofexidine has been ineffective, not tolerated, or is contraindicated; **AND**
  - F. A diagnosis of treatment for opioid use disorder needing withdrawal from opioid use when the following are met:
    - 1. History of use with clonidine; AND
    - 2. History of use with tizanidine; **OR**
    - 3. Documentation of clinical rationale for why tizanidine AND clonidine is not medically appropriate
- II. Lofexidine (Lucemyra) is considered <u>not medically necessary</u> when criteria above are not met and/or when used for:
  - A. Treatment transition to buprenorphine or methadone
  - B. Treatment duration longer than 14 days



- III. Lofexidine (Lucemyra) is considered <u>investigational</u> when used for all other conditions, including but not limited to:
  - A. Use for marijuana dependence
  - B. Use for heroin dependence
  - C. Acute opioid withdrawal symptoms

# **Supporting Evidence**

- I. A retrospective clinical review by Gregory and colleagues reviewed the use of a three-drug regimen including tizanidine, gabapentin, and hydroxyzine for the mitigation of withdrawal symptoms in 84 patients. Primary outcomes were completion of a medically supervised withdrawal and initiation of injectable extended release (ER) naltrexone treatment. Results showed that 94% of patients completed the medically supervised withdrawal phase, and 89% successfully transitioned to ER naltrexone.
- II. Use of lofexidine (Lucemyra), in combination with an opioid agonist or partial agonist, for the treatment of opioid withdrawal symptoms increases the risk of QT interval and/or reduces the efficacy of either therapy. Combination use is considered not medically necessary.

### **Investigational or Not Medically Necessary Uses**

- I. Lofexidine (Lucemyra) has not been FDA-approved, or sufficiently studied for safety and efficacy for the conditions or settings listed below:
  - A. Use for marijuana dependence
  - B. Use for heroin dependence
  - C. Acute opioid withdrawal symptoms

#### References

- 1. Lucemyra [Prescribing Information]. Louisville, KY: US WorldMeds, LLC. November 2019.
- 2. Gregory Rudolf, Jim Walsh, Abigail Plawman, Paul Gianutsos, William Alto, Lloyd Mancl & Vania Rudolf (2018) A novel non-opioid protocol for medically supervised opioid withdrawal and transition to antagonist treatment, The American Journal of Drug and Alcohol Abuse, 44:3, 302-309.

Action and Summary of Changes	Date
Added generic lofexidine to QL table, and added criteria to prefer generic formulation	09/2024
Transitioned to policy format	10/2020
Previous Reviews	07/2018



## Iomitapide (Juxtapid®)



Policy Type: PA/SP Pharmacy Coverage Policy: UMP131

#### **Description**

Lomitapide (Juxtapid) is a microsomal triglyceride transfer protein inhibitor used to reduce low density lipoprotein-cholesterol (LDL-C) in patients with homozygous familial hypercholesterolemia (HoFH).

#### **Length of Authorization**

Initial: Six monthsRenewal: 12 months

#### **Quantity Limits**

Product Name	Dosage Form	Indication	Quantity Limit
lomitapide (Juxtapid)	5 mg capsules	Homozygous familial hypercholesterolemia (HoFH)	30 capsules /30 days
	10 mg capsules		
	20 mg capsules		
	30 mg capsules		
	40 mg capsules		
	60 mg capsules		

#### **Initial Evaluation**

- Lomitapide (Juxtapid) may be considered medically necessary when the following criteria below are met:
  - A. Member is 18 years of age or older; AND
  - B. Medication is prescribed by, or in consultation with, a cardiologist, endocrinologist or lipid specialist; **AND**
  - C. Member has a diagnosis of **homozygous familial hypercholesterolemia (HoFH)** as confirmed by one of the following:
    - Genetic confirmation of two mutant alleles at the LDLR, Apo-B, PCSK9, or ARH adaptor protein 1/LDLRAP1 gene locus; OR
    - 2. Untreated LDL-C >500 mg/dL; OR
    - 3. Treated LDL-C ≥ 300 mg/dL with one of the following:
      - i. Cutaneous or tendon xanthoma before ten years of age; OR
      - ii. History of heterozygous familial hypercholesterolemia (HeFH) in both parents; **AND**
  - D. Member will be on concurrent treatment with a high dose statin <u>plus</u> another lipid lowering therapy (e.g. ezetimibe, fibrate, nicotinic acid, LDL-apheresis) unless all are contraindicated, or not tolerated; **AND**
  - E. Treatment with a PCSK-9 inhibitor [e.g. alirocumab (Praluent), evolocumab (Repatha)] has been ineffective, contraindicated, or not tolerated



II. Lomitapide (Juxtapid) is considered <u>investigational</u> when used in combination with a PCSK9 inhibitor, and for all other conditions.

#### **Renewal Evaluation**

- I. Member has received a previous prior authorization approval for this agent through this health plan; **AND**
- II. Member is not continuing therapy based off being established on therapy through samples, manufacturer coupons, or otherwise. Initial policy criteria must be met for the member to qualify for renewal evaluation through this health plan; AND
- III. Absence of unacceptable toxicity from the medication. Examples of unacceptable toxicity may include, but are not limited to: elevations in transaminases (i.e. ALT, AST), hepatic steatosis with or without concomitant increases in transaminases; **AND**
- IV. Member continues to receive other lipid-lowering therapy (e.g. statin, ezetimibe); AND
- V. Clinical documentation (e.g. chart notes, laboratory values) confirming reduction of LDL-C while on therapy; **AND**
- VI. Medication will not be used in combination with a PCSK9 inhibitor

- I. Lomitapide (Juxtapid) is indicated for the treatment of HoFH, a genetic disease marked by very high LDL-C levels.
- II. The diagnosis of HoFH is made with genetic testing or clinical criteria.
  - A causative mutation in the LDLR, APOB, or PCSK9 gene(s) confirms a HoFH diagnosis.
  - Criteria for a clinical diagnosis according, to the Simon Broome Register Group, include untreated LDL-C >500 mg/dL, treated LDL-C ≥300 mg/dL, cutaneous or tendon xanthoma before age 10 years, or elevated LDL-C levels consistent with heterozygous FH in both parents.
- III. All patients in the pivotal clinical trial for lomitapide (Juxtapid) met diagnostic criteria for HoFH based either on clinical criteria or on documented mutation(s) in both alleles of the LDL receptor or of genes known to affect LDL receptor function.
- IV. The safety and efficacy of lomitapide (Juxtapid) for HoFH was evaluated in an open-label, Phase 3, non-randomized, dose-escalating study. The study included 29 <u>adult patients</u> with HoFH where the majority of patients received concurrent high-dose statin and more than half underwent regular apheresis. After 26 weeks of treatment the LDL-C was reduced by about 50% from baseline (336 to 166 mg/dL).
- V. The safety and efficacy of lomitapide (Juxtapid) has not been established in pediatric patients.
- VI. The effect of lomitapide (Juxtapid) on cardiovascular morbidity and mortality has not been determined.
- VII. Due to the risk of hepatotoxicity, lomitapide (Juxtapid) has a REMS program to ensure safe and appropriate use, thereby limiting distribution to only certified healthcare providers and pharmacies. The requirements of the program include: limiting use to patients with a clinical or laboratory diagnosis of HoFH, excluding pregnancy and those with significant hepatic impairment (Child-Pugh B or C). Additional, elements of the program emphasize close

- monitoring of hepatic function and patient education regarding a low-fat diet. Further information is available at www.JUXTAPIDREMSProgram.com.
- VIII. Besides lomitapide (Juxtapid), other treatment options for HoFH include evolocumab (Repatha), LDL-apheresis, and standard lipid-lowering agents (e.g. statins, ezetimibe); however, treatment with these agents should be an adjunct to diet and exercise.

#### **Investigational or Not Medically Necessary Uses**

- I. The benefit of lomitapide (Juxtapid) for indications outside of HoFH have not been established and may not outweigh the rare, but serious adverse events. The FDA approved labeling for lomitapide (Juxtapid) specifically states that it should not be used in patients with hypercholesterolemia who do <u>not</u> have HoFH due to the lack of safety and efficacy outside of this setting.
- II. The safety and efficacy of these agents have not been established in combination with PCSK9 inhibitors.

#### References

- 1. Juxtapid [Prescribing Information]. Cambridge, MA: Aegerion Pharmaceuticals; August 2017
- 2. Cuchel, M, Meagher, EA, du Toit Theron, H, et al. Efficacy and safety of a microsomal triglyceride transfer protein inhibitor in patients with homozygous familial hypercholesterolaemia: a single-arm, open-label, phase 3 study. *Lancet*. 2013 Jan 5;381(9860):40-6. PMID: 23122768
- 3. FDA Approved Risk Evaluation and Mitigation Strategies (REMS): lomitapide (Juxtapid). From: <a href="https://www.accessdata.fda.gov/scripts/cder/rems/index.cfm?event=IndvRemsDetails.page&REMS=25">https://www.accessdata.fda.gov/scripts/cder/rems/index.cfm?event=IndvRemsDetails.page&REMS=25</a>
- 4. Rosenson, RS. Familial hypercholesterolemia in adults: Overview. In; UpToDate. Saperia, GM (Ed), UpToDate, Waltham, MA, 2019
- 5. Rosenson, RS. Treatment of drug-resistant hypercholesterolemia. In: UpToDate, Saperia, GM (Ed), UpToDate, Waltham, MA, 2019

Date Created	May 2013
Date Effective	May 2013
Last Updated	December 2019
Last Reviewed	11/2015, 12/2019

Action and Su	mmary of Changes	Date
<ul><li>Rem</li><li>Adde</li><li>Adde</li><li>Clari</li><li>Indic</li></ul>	isitioned to policy format soved mipomersen (Kynamro) from policy due to discontinuation status as of 5/31/2018 ed requirement for specialty prescriber ed minimum age requirement ed details regarding confirmation of a diagnosis of HoFH ified that use must be concurrent with standard lipid-lowering agents cated that combination of lomitapide (Juxtapid) with PCSK9 inhibitors or use for ercholesterolemia without HoFH is considered investigational	12/2019



# Ionafarnib (Zokinvy™)



Policy Type: PA/SP Pharmacy Coverage Policy: UMP227

#### **Description**

Lonafarnib (Zokinvy) is a farnesyltransferase inhibitor.

#### **Length of Authorization**

Initial: Four monthsRenewal: 12 months

#### **Quantity Limits**

Product Name	Dosage Form	Indication	Quantity Limit
lonafarnib	Syndrome (HGP:	Hutchinson-Gilford Progeria Syndrome (HGPS); processing-deficient Progeroid Laminopathies (PL)	<u>Initial:</u> Maximum 230mg/m²/day
(Zokinvy)	75 mg capsules		Renewal: Maximum 300mg/m²/day

#### **Initial Evaluation**

- I. Lonafarnib (Zokinvy) may be considered medically necessary when the following criteria are met:
  - A. Member is one year of age or older; AND
  - B. Medication is prescribed by, or in consultation with, a pediatrician or specialist in progeroid syndromes, genetics, or metabolic disorders; **AND**
  - C. Documentation of members body surface area (BSA); AND
  - D. Member has a BSA of 0.39m<sup>2</sup> or greater; **AND**
  - E. Provider attestation the member's cardiovascular status will be monitored [e.g., carotid-femoral pulse wave velocity (PWVcf), carotid artery ultrasonography]; **AND**
  - F. A diagnosis of one of the following:
    - 1. Hutchinson-Gilford Progeria Syndrome (HGPS); AND
      - i. Member has genetic test confirmation of a lamin A gene mutation; **OR**
    - 2. Processing-deficient Progeroid Laminopathies (PL); AND
      - Member has genetic test confirmation of:
        - a. Heterozygous LMNA mutation with progerin-like protein accumulation; **OR**
        - b. Homozygous or compound heterozygous ZMPSTE24 mutations.
- II. Lonafarnib (Zokinvy) is considered <u>experimental and investigational</u> when criteria above are not met and/or when used for:



- A. Processing-proficient Progeroid Laminopathies
- B. Other than above mentioned Progeroid Syndromes
  - i. Wiedemann-Rautenstrauch syndrome
  - ii. Werner syndrome
  - iii. Bloom syndrome
  - iv. Rothmund-Thomson syndrome
  - v. Cockayne syndrome, xeroderma pigmentosum and trichothiodystrophy
  - vi. Fanconi anaemia
- vii. Seckel syndrome
- viii. Ataxia telangiectasia
- ix. Dyskeratosis congenita and Hoyeraal-Hreidarsson syndrome

#### **Renewal Evaluation**

- I. Member has received a previous prior authorization approval for this agent through this health plan; **AND**
- II. Member is not continuing therapy based off being established on therapy through samples, manufacturer coupons, or otherwise. Initial policy criteria must be met for the member to qualify for renewal evaluation through this health plan; **AND**
- III. Medication is prescribed by, or in consultation with, a pediatrician or specialist in progeroid syndromes, genetics or metabolic disorders; **AND**
- IV. Documentation of members body surface area (BSA) measured in the past three months; AND
- V. Provider attests the member has exhibited improvement or stability of disease symptoms [e.g., cardiovascular status (e.g., carotid-femoral pulse wave velocity (PWVcf), carotid artery ultrasonography), bone mineral density].

- I. The safety and efficacy of lonafarnib (Zokinvy) has not been studied in pediatric patients less than 12 months of age. The activity of cytochrome P450 (CYP)3A4 and CYP3A5 is low in newborns, approximately 5% to 15% of that of an adult and only achieves full activity at six months of age. Considering these enzymes play a key role in the metabolism of lonafarnib (Zokinvy), it is expected that the clearance would be reduced and there is an increased risk of commonly observed treatment emergent adverse events (TEAEs).
- II. The safety and efficacy of lonafarnib (Zokinvy) has only been studied in patients with the body surface area (BSA) ranging from 0.38 m<sup>2</sup> to 0.75 m<sup>2</sup>. Due to the lack of clinical trial data on safety and efficacy, and unknown dosage strength, it is not indicated in patients with the BSA less than 0.39m<sup>2</sup>.
- III. Hutchinson-Gilford Progeria Syndrome (HPS) and processing-deficient PLs are rare and fatal genetic diseases. Considering the complexity of the disease state it is necessary for lonafarnib (Zokinvy) to be prescribed by or in consultation with a specialist in progeroid syndromes, genetics, or metabolic disorders.
- IV. Patients with HGPS and processing-deficient PLs experience hypertension, strokes, angina, enlarged heart, and heart failure. Progressive atherosclerosis is common, generally leading to

death from myocardial infarction or stroke at the age of approximately 15 years. It is crucial to monitor the cardiovascular status [e.g., carotid-femoral pulse wave velocity (PWVcf), carotid artery ultrasonography]. In a study that sought to better understand cardiovascular disease associated with HGPS, elevated PWVcf, increased intima-media and adventitia echodensity, abnormal ABI, and increased ICA mean flow velocity were identified as pervasive disease features in HGPS. Researchers noted that non-invasive measures including PWVcf, carotid wall echodensity and ICA flow velocity offer quantitative insights into accelerated vasculopathy with HGPS and may therefore, provide indicators of disease progression or remission with therapies.

- V. The safety and efficacy of lonafarnib (Zokinvy) have been studied in a observational cohort survival study, which retrospectively compared survival data from two, open-label, single-arm, Phase 2 trials (Study 1 and Study 2) in 62 patients to those from a natural history cohort in 62 patients with HGPS.
  - The primary efficacy outcome was all-cause mortality. Among the 62 patients in the treatment group four died (6.3%) and among the 62 patients in the matched untreated group 17 died (27%). None of these deaths were considered by investigators to be treatment related.
  - Through the first three years of follow up, the mean lifespan of HGPS patients treated with lonafarnib increased by three months, and increased by two and a half years through the last follow-up time (11 years) compared to untreated patients.
  - Study 1 included 28 patients (26 with classic HGPS, one with non-classic HGPS, and one with processing-deficient PL with an LMNA heterozygous mutation). Treatment was initiated with 115mg/m<sup>2</sup> twice daily and after four months of treatment patients who were tolerating treatment had a dose increase to 150 mg/m<sup>2</sup> twice daily.
    - The primary efficacy endpoint of the achievement of at least a 50% increase in the annual rate of weight gain over the rate documented at study entry by the study team, was met by eleven of 28 patients (39.3%).
    - The secondary outcome was change in carotid artery ultrasonography and corrected PWVcf. Echodensity of the carotid artery intima media (10th and 50th percentile), adventitia deep near wall (10th and 50th percentile), and adventitia luminal near wall (50th percentile) all decreased statistically significantly from baseline to end of therapy (all p<0.05). PWVcf improved with a median percent decrease from baseline of 15.3% (range: -43.6%, 34.1%; p=0.0028).
  - Study 2 consisted of two phases. In the first phase patients received lonafarnib (Zokinvy) in conjunction with zoledronic acid and pravastatin for five years. In the second phase patients received lonafarnib (Zokinvy) at a dose of 150mg/m² twice daily for three years.
    - The study enrolled 26 patients from Study 1 and 13 treatment naïve patients.
    - The primary efficacy endpoint of weight gain (at least 10% increase in the annual rate) or echodensity was met by 22 (71%) of patients.
  - The most common adverse reactions (≥25%) in the clinical trials were vomiting, diarrhea, infection, nausea, decreased appetite, fatigue, upper respiratory tract infection, abdominal pain, musculoskeletal pain, electrolyte abnormalities, decreased weight, headache, myelosuppression, increased aspartate aminotransferase, decreased blood bicarbonate, cough, hypertension, and increased alanine aminotransferase



VI. Progeroid laminopathies (PLs) are due to various mutations either in the LMNA gene and/or the ZMPSTE24 gene. The processing-deficient PLs are specifically due to heterozygous LMNA mutation with progerin-like protein accumulation or homozygous or compound heterozygous ZMPSTE24 mutations. These conditions are more rare than HGPS, and were underrepresented in the clinical trials.

#### **Investigational or Not Medically Necessary Uses**

- I. Lonafarnib (Zokinvy) has not been FDA-approved, or sufficiently studied for safety and efficacy for the conditions or settings listed below:
  - A. Progeroid syndromes (Wiedemann-Rautenstrauch syndrome, Werner syndrome, Bloom syndrome, Rothmund-Thomson syndrome, Cockayne syndrome, xeroderma pigmentosum and trichothiodystrophy, Fanconi anaemia, Seckel syndrome, Ataxia telangiectasia, Dyskeratosis congenita and Hoyeraal-Hreidarsson syndrome) are a group of very rare genetic disorders that are characterized by clinical features that mimic physiological ageing, such as hair loss, short stature, skin tightness, cardiovascular diseases and osteoporosis. But considering the mechanism of action, lonafarnib (Zokinvy) would not be effective in these populations.
  - **B.** Processing-proficient Progeroid Laminopathies considering the pathophysiology of the disease state and the mechanism of action, lonafarnib (Zokinvy) would not be effective in these populations.

#### References

- 1. Zokinvy [Prescribing Information]. Eiger BioPharmaceuticals: Palo Alto, CA. November 2020.
- 2. Leslie B Gordon, MD, PhD, et.al. Hutchinson-Gilford Progeria Syndrome. GeneReviews. 2003.
- 3. Gordon LB, et al. Clinical trial of a farnesyltransferase inhibitor in children with Hutchinson-Gilford progeria syndrome. Proc Natl Acad Sci U S A. 2012;109(41):16666-16671. doi:10.1073/pnas.1202529109
- 4. Gordon LB, et al. Clinical Trial of the Protein Farnesylation Inhibitors Lonafarnib, Pravastatin, and Zoledronic Acid in Children With Hutchinson-Gilford Progeria Syndrome. Circulation. 2016;134(2):114-125. doi:10.1161/CIRCULATIONAHA.116.022188
- 5. Gordon LB, et al. Association of Lonafarnib Treatment vs No Treatment With Mortality Rate in Patients With Hutchinson-Gilford Progeria Syndrome. JAMA. 2018;319(16):1687-1695. doi:10.1001/jama.2018.3264
- 6. Dido Carrero, et al. Hallmarks of progeroid syndromes: lessons from mice and reprogrammed cells. Disease Models & Mechanisms 2016 9: 719-735; doi: 10.1242/dmm.024711
- 7. Anderson BJ, Larsson P. A maturation model for midazolam clearance. Paediatr Anaesth. 2011 Mar;21(3):302-8.
- 8. Kodidela S, et al. Developmental pattern of hepatic drug-metabolizing enzymes in pediatric population and its role in optimal drug treatment. Arch Med Health Sci. 2017;5:115-22.
- 9. Gordon LB, et al. Hutchinson-Gilford Progeria Syndrome. GeneReviews. 2019. Available online: https://www.ncbi.nlm.nih.gov/books/NBK1121/.
- **10.** Gerhard-Herman M, Smoot LB, Wake N, et al. Mechanisms of premature vascular aging in children with Hutchinson Gilford progeria syndrome. Hypertension. 2012 January; 59(1): 92–97. doi:10.1161/HYPERTENSIONAHA.111.180919.

Action and Summary of Changes	Date
Policy created	05/2021



### Long-acting Granulocyte Colony Stimulating Factor UMP POLICY



### Policy Type: PA/SP

### Pharmacy Coverage Policy: UMP052

#### **Description**

Granulocyte-colony stimulating factors (G-CSF) act on the hematopoietic cells by binding to specific cell surface receptors thereby stimulating the production, maturation, and activation of neutrophils.

#### **Length of Authorization**

Initial: Four monthsRenewal: Four months

#### **Quantity Limits**

Product Name	Dosage Form	Indication	Quantity Limit
pegfilgrastim	6 mg/0.6 mL prefilled	Prophylactic use in patients	Two prefilled syringes per
(Neulasta)	syringe	with non-myeloid	28-day supply
pegfilgrastim (Neulasta Onpro)	6 mg/0.6 mL prefilled syringe with on-body injector kit	malignancy; Neutropenic complications	Two kits per 28-day supply
pegfilgrastim-cbqv	6 mg/0.6 mL prefilled syringe	from prior chemotherapy cycle;	Two prefilled syringes per 28-day supply
(Udenyca)	6 mg/0.6 mL autoinjector	Exposure to	Two autoinjectors per 28- day supply
pegfilgrastim-cbqv (Udenyca ON-BODY)	6 mg/0.6 mL prefilled syringe co-packaged with the on-body injector	myelosuppressive doses of radiation;	2 prefilled syringe co- packaged with the on- body injector/28 days
pegfilgrastim-jmdb (Fulphila)* pegfilgrastim-bmez (Ziextenzo) pegfilgrastim-apgf (Nyvepria)*	6 mg/0.6 mL prefilled	Bone marrow transplantation failure or engraftment delay;  Peripheral progenitor cell (PBPC) mobilization and	Two prefilled syringes per
pegfilgrastim-pbbk (Fylnetra)	syringe	transplant	28-day supply
pegfilgrastim-fpgk (Stimufend)		Warts, hypogammaglobulinemia, infections, and myelokathexis (WHIM) syndrome†	

<sup>\*</sup> There is no prior authorization required for pegfilgrastim-apgf (Nyvepria) and pegfilgrastim-jmdb (Fulphila) unless requesting above the quantity limit noted above



<sup>†</sup> Higher doses may be needed for the treatment of WHIM syndrome. Quantity limit exceptions will be reviewed on a case by case basis.

#### **Initial Evaluation**

Pegfilgrastim (Neulasta, Neulasta Onpro), pegfilgrastim-cbqv (Udenyca, Udenyca On-body), pegfilgrastim-pbbk (Fylnetra), pegfilgrastim-bmez (Ziextenzo), and pegfilgrastim-fpgk (Stimufend) may be considered medically necessary when the following criteria below are met:

pegfilgrastim-apgf (Nyvepria) and pegfilgrastim-jmdb (Fulphila) are the preferred long-acting G-CSF

 Patients must have failed, or have a contraindication, or intolerance to pegfilgrastimapgf (Nyvepria) AND pegfilgrastim-jmdb (Fulphila) prior to consideration of any other long-acting G-CSF

There is no prior authorization required for pegfilgrastim-apgf (Nyvepria) or pegfilgrastim-jmdb (Fulphila) unless requesting above the quantity limit noted above.

- A. Treatment with pegfilgrastim-jmdb (Fulphila) AND pegfilgrastim-apgf (Nyvepria) have been ineffective, contraindicated, or not tolerated; **AND**
- B. A diagnosis of the following:
  - 1. Peripheral Blood Progenitor Cell (PBPC) mobilization and transplant; OR
  - 2. A neutropenic complication from a prior cycle of the same chemotherapy; OR
  - 3. Bone Marrow Transplantation (BMT) failure or Engraftment Delay; OR
  - 4. Member acutely exposed to myelosuppressive doses of radiation (Hematopoietic Subsyndrome of Acute Radiation Syndrome); OR
  - 5. Prophylactic use in patients with non-myeloid malignancy; AND
    - i. Member is undergoing myelosuppressive chemotherapy with an expected incidence of febrile neutropenia of 20% or greater; **OR**
    - ii. Member is undergoing myelosuppressive chemotherapy with an expected incidence of febrile neutropenia of 10% or greater AND has one or more of the following:
      - Age 65 years or older AND receiving full dose intensity chemotherapy;
         OR
      - b. History of recurrent febrile neutropenia from chemotherapy; **OR**
      - c. Extensive prior exposure to chemotherapy; **OR**
      - d. Previous exposure of pelvis, or other areas of large amounts of bone marrow, to radiation; **OR**
      - e. Pre-existing neutropenia (ANC ≤ 1000/mm3) or bone marrow involvement with tumor; **OR**
      - f. Member has a condition that can potentially increase the risk of serious infection (e.g. HIV/AIDS); **OR**
      - g. Infection/open wounds; OR
      - h. Recent surgery; **OR**
      - i. Poor performance status; **OR**
      - j. Poor renal function (creatinine clearance <50mL/min); OR</li>
      - k. Liver dysfunction (elevated bilirubin >2.0mg/dL); OR
      - I. Chronic immunosuppression in the post-transplant setting including organ transplant.
  - 6. Warts, hypogammaglobulinemia, infections, and myelokathexis (WHIM) syndrome; AND



- Documented genotype-confirmed mutation of CXCR4 consistent with WHIM phenotype; AND
- ii. Documentation of severe symptoms and complications associated with WHIM syndrome (e.g., history of recurrent infections, chronic neutropenia, history of lymphopenia, history of hypogammaglobulinemia, detected myelokathexis, refractory or recalcitrant warts, etc.); AND
- iii. Documentation of absolute neutrophil count (ANC) <1500 cells/μL that is not related to medication, chemotherapy, or secondary to viral infection

#### **Renewal Evaluation**

I. Same as initial prior authorization policy criteria.

- I. Indications listed under section I are supported by FDA-labeled indication(s) or are recommended per Compendia.
- II. Quantity limits are based on usual FDA dosing of pegfilgrastim as once per chemotherapy cycle, but no sooner than 14 days before and 24 hours after chemotherapy administration. Generally, chemotherapy is administered every 2-3 weeks, whereby frequency of pegfilgrastim is not expected to be more often than every two weeks. There are insufficient data to support use of weekly pegfilgrastim. For other indications, such as transplant and WHIM syndrome, therapy is continued until adequate neutrophil recovery is achieved. Accordingly, quantity exceptions may be considered when frequent administration of pegfilgrastim is deemed medically necessary.
- III. Duration of approval is based on usual duration of chemotherapy or radiation therapy cycles. There is no guideline consensus on optimal duration of G-CSF or GM-CSF treatment or prophylaxis, therefore continued use is driven by clinical scenario and lab monitoring.
- IV. Risk of developing febrile neutropenia is related to intensity and toxicity of chemotherapy regimen, as well as patient-specific factors. Expected incidence of febrile neutropenia percentages for myelosuppressive chemotherapy regimens can be found in the NCCN Hematopoietic Growth Factors Clinical Practice Guideline at NCCN.org. NCCN and ASCO guidelines recommend use of a G-CSF for prophylaxis when risk is 20% or greater. When risk is between 10-20%, prophylactic G-CSF is recommended when patients have one or more of the risk factors listed above. Routine prophylaxis with G-CSF for febrile neutropenia when risk is less than 10% is not recommended.
- V. Warts, hypogammaglobulinemia, infections, and myelokathexis (WHIM) syndrome is a rare immunodeficiency and a congenital neutropenic disorder that results from impaired leukocyte trafficking. Warts, hypogammaglobulinemia, infections, and myelokathexis (WHIM) syndrome presents with chronic neutropenia, lymphopenia, monocytopenia, recurrent infections, and warts. Individuals with WHIM syndrome are susceptible to bacterial infections and human papillomavirus (HPV) infections and cancer risk. Warts, hypogammaglobulinemia, infections, and myelokathexis (WHIM) syndrome as an autosomal dominant condition is predominately caused by gain-of-function variants in CXCR4, which is a key regulator of the mobilization of white blood cells (neutrophils and lymphocytes) with a prevalence of less than 1 in 1,000,000. Treatment is intended to target symptoms of WHIM and includes the use of granulocyte-colony stimulating

- factor (G-CSF) to correct neutropenia, immunoglobulin (Ig) for hypogammaglobulinemia, and antibiotics for infections.
- VI. As of August 2024, WHIM syndrome does not have a specific ICD-10 code; however, ICD-10 codes of D81.8 "Other combined immunodeficiencies" or D89.9 "Disorder involving the immune mechanism, unspecified" may apply to mavorixafor (Xolremdi). The confirmation of documented genotype-confirmed mutation of *CXCR4* consistent with WHIM phenotype should be done in those presenting with common symptoms of WHIM, such as history of recurrent infections, chronic neutropenia, lymphopenia, monocytopenia, hypogammaglobulinemia, recalcitrant or recurrent warts, and presence of neutropenia based on absolute neutrophil ANC count <1500 cells/μL.
- VII. Long-term efficacy and safety of G-CSF therapy has been demonstrated in treating neutropenia and preventing infection in various conditions, including in patients who have chronic neutropenia that are not caused by cancer treatment. Several case reports have been published on the off-label use of G-CSFs in WHIM syndrome, which resulted in a correction in neutropenia; however, limited evidence to suggest efficacy in treating lymphopenia. While their use is off-label, the correction for neutropenia with G-CSF therapy has been the standard in treating patients with severe neutropenia in absence of clinical guidelines or guidance on therapy sequencing, the use of G-CSF therapy is considered an appropriate first step in the treatment of severe neutropenia as it provides an efficacious and cost-effective treatment option for patients with WHIM syndrome.
- VIII. While G-CSF have not been directly compared to mavorixafor (Xolremdi), they have been studied against a CXCR4 inhibitor in WHIM syndrome (NCT02231879) in patients with ANC <1500cells/µL and a history of severe infection. In a Phase 3 crossover trial of plerixafor versus G-CSF for the treatment of WHIM syndrome (N = 19), twice daily plerixafor was non-superior to twice daily G-CSF for total infection severity score (P = 0.54). The study was not designed to answer whether plerixafor is non-inferior to G-CSF for infection severity; however, no differences between the G-CSF and plerixafor arms were found for any infection outcome measures. In exploratory endpoints, plerixafor was non-inferior to G-CSF for maintaining neutrophil counts of >500 cells/ $\mu$ L (P = 0.023) and was superior to G-CSF for maintaining lymphocyte counts >1000cells/µL (p <0.0001). Complete regression of a subset of large wart areas occurred on plerixafor in 5 of 7 patients with major wart burdens at baseline. There were no significant differences in drug preference or quality of life or the incidence of drug failure or serious adverse events. The exploratory endpoints suggested that plerixafor may be non-inferior to G-CSF for durably increasing the ANC and may have an advantage over G-CSF for elevating the ALC, for wart regression, and for limiting bone pain. Given the above, the risks of mavorixafor (Xolremdi) are generally comparable to those of approved G-CSF and CXCR4 antagonists.
- IX. All FDA-approved biosimilars undergo a rigorous testing process to compare safety, purity, and potency between the proposed biosimilar and the parent or originator product, otherwise known as the reference product, to ensure there are no clinically meaningful differences. Only minor differences between products are allowed, such as in clinically inactive components. Biosimilars may be approved for all, or a subset, of the indications for the reference product. It is not uncommon for biosimilars to have fewer labeled indications if the reference product has remaining patent or exclusivity rights. It can be expected that biosimilar products will have the same clinical efficacy and safety profile as the reference product due to thorough FDA testing. With a goal to increase access to high-quality, cost-effective care, biosimilars may fill an unmet need as a more affordable alternative to brand biologic therapies. Notably, NCCN Guidelines

similarly recommend that FDA-approved biosimilars be used as substitutes for originator filgrastim and pegfilgrastim. In addition, ASCO recommends that pegfilgrastim, filgrastim and biosimilars be considered therapeutically equivalent, with product selection being based on convenience, cost and clinical situation (i.e., chemotherapy frequency). As such, trial of preferred biosimilars pegfilgrastim-apgf (Nyvepria) and pegfilgrastim-jmdb (Fulphila) is required prior to approval of non-preferred pegfilgrastim products.

#### References

- 1. Neulasta [Prescribing Information]. Amgen Inc. Thousand Oaks, CA. February 2021.
- 2. Fulphila [Prescribing Information]. Mylan GmbH. Zurich, Switzerland. June 2018.
- 3. Udenyca [Prescribing Information]. Coherus Biosciences, Inc. Redwood City, CA. April 2019.
- 4. Ziextenzo [Prescribing Information]. Sandoz Inc. Princeton, NJ. November 2019.
- 5. Nyvepria [Prescribing Information]. Hospira, Inc., a Pfizer Company. Lake Forest, IL. October 2021.
- 6. Fylnetra [Prescribing Information]. Kashiv BioSciences, LLC. Piscataway, NJ. May 2022.
- 7. Stimufend [Prescribing Information]. Fresenius Kabi USA, LLC. Lake Zurich, IL. September 2022.
- 8. Smith TJ, Bohlke K, Lyman GH, et al. Recommendations for the use of wbc growth factors: American Society of Clinical Oncology clinical practice guideline update. JCO. 2015;33(28):3199-3212.
- 9. Wisconsin Physicians Service Insurance Corporation. Local Coverage Determination (LCD): Human Granulocyte/Macrophage Colony Stimulating Factors (L34699). Centers for Medicare & Medicaid Services, Inc. Updated on 1/23/2018 with effective date 02/1/2018. Accessed March 2018.
- First Coast Service Options, Inc. Local Coverage Determination (LCD): G-CSF (Neupogen®, Granix™, Zarxio™) (L34002).
   Centers for Medicare & Medicaid Services, Inc. Updated on 6/10/2016 with effective date 7/5/2016. Accessed March 2018.
- 11. National Government Services, Inc. Local Coverage Article: Filgrastim, Pegfilgrastim, Tbofilgrastim, Filgrastim-sndz (e.g., Neupogen®, Neulasta™, Granix™, Zarxio™) Related to LCD L33394 (A52408). Centers for Medicare & Medicaid Services, Inc. Updated on 9/23/2016 with effective date 10/1/2016. Accessed March 2018.
- 12. Palmetto GBA. Local Coverage Determination: White Cell Colony Stimulating Factors (L37176). Centers for Medicare & Medicaid Services, Inc. Updated on 12/7/2017 with effective date 2/26/2018. Accessed March 2018.
- 13. National Comprehensive Cancer Network. NCCN Clinical Practice Guidelines in Oncology for Hematopoietic Growth Factors, Version 1.2022. Updated December 22, 2021.
- 14. U.S. Food and Drug Administration. Biosimilars Healthcare provider materials. Updated July 28, 2021. https://www.fda.gov/drugs/biosimilars/health-care-provider-materials?utm\_campaign=cder-factsheets&utm\_content=&utm\_medium=social&utm\_source=linkedin
- 15. Biologics and Biosimilars Collective Intelligence Consortium. Biosimilar facts. https://www.bbcic.org/resources/biosimilars-facts
- 16. Dale DC, Bonilla MA, Davis MW, et al. A randomized controlled phase III trial of recombinant human granulocyte colony-stimulating factor (filgrastim) for treatment of severe chronic neutropenia. *Blood*. 1993;81(10):2496-2502.
- 17. National Organization for Rare Diseases (NORD). WHIM Syndrome. January 16, 2024. Accessed May 23, 2024. https://rarediseases.org/rare-diseases/whim-syndrome

#### **Related Policies**

Policies listed below may be related to the current policy. Related policies are identified based on similar indications, similar mechanisms of action, and/or if a drug in this policy is also referenced in the related policy.

Policy Name	Disease state
	Bone marrow transplant
	Peripheral progenitor cell (PBPC) mobilization and transplant
Short-acting Granulocyte-colony	Prophylactic use in patients with non-myeloid malignancy
stimulating factor (CSF) and	Treatment of chemotherapy-induced febrile neutropenia
Granulocyte macrophage-CSF (GM-	Neutropenic complications from prior cycle
CSF)	Acute myeloid leukemia (AML) patient following induction or
	consolidation chemotherapy
	Bone marrow transplantation failure or engraftment delay



	Severe chronic neutropenia
	Myelodysplastic syndrome
	Exposure to myelosuppressive doses of radiation
Mavorixafor (Xolremdi)	WHIM syndrome

Action and Summary of Changes	Date
Added pathway to coverage in the setting of WHIM syndrome. Updated supporting evidence, quantity limits table, references, and related policies sections.	08/2024
Added Udenyca On-Body to the policy	04/2024
Updated policy to reflect new preferred product strategy (pegfilgrastim-apgf (Nyvepria) and pegfilgrastim-jmdb (Fulphila) [Effective 01/01/2024]	12/2023
Added Udenyca autoinjector to QL table	03/2023
Added new product pegfilgrastim-fpgk (Stimufend) after trial of pegfilgrastim-jmdb (Fulphila) AND pegfilgrastim-bmez (Ziextenzo)	09/2022
Updated policy supporting evidence and references. Added related policies table. Added new product Fylnetra (pegfilgrastim-pbbk) after trial of pegfilgrastim-jmdb (Fulphila) AND pegfilgrastim-bmez (Ziextenzo)	08/2022
Updated policy name from "pegfilgrastim (Neulasta®; Neulasta Onpro®; Fulphila®; Udenyca®; Ziextenzo®, Nyvepria™)" to "Long-acting Granulocyte colony stimulating factor"	04/2022
Updated pegfilgrastim-jmdb (Fulphila) as preferred product; removed pegfilgrastim-cbqv (Udenyca) from preferred products. (Effective 7/1/2021)	05/2021
Updated preferred products to add Ziextenzo (effective 1/1/2021) and move Neulasta/Neulasta Onpro to non-preferred (effective 1/1/2021). Added Nyvepria, biosimilar to Neulasta.	11/2020
Updated policy to allow for 28 days supply	02/2020
Added Ziextenzo, biosimilar to Neulasta; update quantity limits to allow for 30 days supply	12/2019
Added Udenyca, biosimilar to Neulasta	01/2019
Neulasta, Neulasta Onpro preferred GCSF	12/2018
Added Fulphila, biosimilar to Neulasta	07/2018
Policy created	02/2018



# mannitol (Bronchitol®)



Policy Type: PA/SP Pharmacy Coverage Policy: UMP219

Split Fill Management\*

#### Description

Mannitol (Bronchitol) is an orally administered sugar alcohol inhalation powder.

#### **Length of Authorization**

Initial: Six monthsRenewal: 12 months

#### **Quantity Limits**

Product Name	Dosage Form	Indication	Quantity Limit
mannitol	40 mg consulos	Cystic Fibrasis	ECO consulas /20 days
(Bronchitol)	40 mg capsules	Cystic Fibrosis	560 capsules/28 days

#### **Initial Evaluation**

- I. Mannitol (Bronchitol) may be considered medically necessary when the following criteria are met:
  - A. Member is 18 years of age or older; AND
  - B. Medication is prescribed by, or in consultation with, a pulmonologist; AND
  - C. A diagnosis of **Cystic Fibrosis** when the following are met:
    - 1. Provider attestation member has passed mannitol (Bronchitol) tolerance test;
    - Treatment with hypertonic saline has been ineffective, contraindicated, or not tolerated
- II. Mannitol (Bronchitol) is considered <u>investigational</u> when used for all other conditions, including but <u>not limited to</u>:
  - A. Bronchiectasis
  - B. Parkinson's Disease
  - C. Chronic Obstructive Pulmonary Disease (COPD)

#### **Renewal Evaluation**

I. Member has received a previous prior authorization approval for this agent through this health plan; **AND** 



- II. Member is not continuing therapy based off being established on therapy through samples, manufacturer coupons, or otherwise. Initial policy criteria must be met for the member to qualify for renewal evaluation through this health plan; **AND**
- III. Member has exhibited improvement or stability of disease symptoms [e.g., improvement in FEV1, decrease in pulmonary exacerbations, decrease in hospitalization rate, improved quality of life].

- I. FDA approval for mannitol (Bronchitol) is based on three international, Phase 3, randomized, double blind, 26-week trials [CF301 (n=324), CF302 (n=318), CF303 (n=423)] which evaluated mannitol (Bronchitol) compared to subtherapeutic mannitol (control) in CF.
  - CF301 and CF302 included patients six years of age and older.
  - CF303 included adult patients only.
- II. Trials CF301 and CF303 met their primary outcome of a change in FEV1 over 26 weeks. However, none of the trials met statistically significant differences in pulmonary exacerbation rates nor in quality of life improvements.
  - CF301 Treatment difference: 92.9 mL (95% CI: Not Reported; P < 0.001)
  - CF303 Treatment difference: 54 mL (95% CI: 8-100; P= 0.02)
- III. Patients in the three clinical trials were able to continue use of dornase alfa (Pulmozyme); however, use of hypertonic saline was not permitted. To date, no studies have been conducted using mannitol (Bronchitol) concomitantly with hypertonic saline and there are no head-to-head trials comparing the two therapies. Safety and efficacy of concomitant use of mannitol (Bronchitol) and hypertonic saline has not been established.
- IV. Although mannitol (Bronchitol) was evaluated in two trials that included pediatric patients (CF301 and CF302), safety and efficacy in this population remains uncertain. The manufacturer submitted data from pediatric trials CF301 and CF302 to the FDA in 2012 seeking approval in patients six years of age and older. The FDA issued a complete response letter due to inadequate efficacy as trial CF302 did not meet its primary endpoint, coupled with an increased risk of hemoptysis, especially in the pediatric population. The FDA then recommended a third study be completed to show efficacy evidence in adult patients and confirm an acceptable safety profile. Additionally, per the package insert, mannitol (Bronchitol) is not indicated for use in children and adolescents. The safety and effectiveness of mannitol (Bronchitol) has not been established in pediatric patients for cystic fibrosis. Patients aged six to 17 years were included in two 26-week, double-blind clinical trials (Trials CF301 and CF302). In these trials, 154 patients under 18 years of age received mannitol (Bronchitol) and 105 patients received control (50 mg inhaled mannitol). Hemoptysis was reported in 12 of 154 (7.8%) patients who received mannitol (Bronchitol) and in 2 of 105 (1.9%) patients who received control.
- V. Guidelines recommend chronic use of hypertonic saline in CF patients regardless of lung disease severity (*Grade B, moderate recommendation*). Dornase alfa (Pulmozyme) is also recommended as maintenance therapy for all levels of lung disease severity (*Grade B, moderate recommendation*), with a strong recommendation (*Grade A*) in those with moderate to severe disease. Guidelines have not been updated to include mannitol (Bronchitol) in the treatment CF.
- VI. Given current guideline recommendations for use of hypertonic saline to improve lung function and quality of life and reduce exacerbations, coupled with lack of head-to-head trials comparing mannitol (Bronchitol) to hypertonic saline and lack of statistically significant differences in pulmonary exacerbation rates nor in quality of life improvements with mannitol (Bronchitol) use



in CF301, CF302, or CF303 studies, use of hypertonic saline prior to mannitol (Bronchitol) is required.

#### **Investigational or Not Medically Necessary Uses**

- I. Mannitol (Bronchitol) has not been FDA-approved, or sufficiently studied for safety and efficacy for the conditions or settings listed below:
  - A. Bronchiectasis
    - i. A Phase 3 trial (NCT00669331) evaluating mannitol (Bronchitol) to control (50 mg mannitol) found use of mannitol (Bronchitol) in patients with clinically significant bronchiectasis did not significantly reduce exacerbation rates. Further evaluation is needed to confirm use of mannitol (Bronchitol) in this population.
  - B. Parkinson's Disease
    - i. As of December 2020, trials are currently recruiting in this setting.
  - C. COPD
    - *i.* Clinical trials evaluating mannitol (Bronchitol) in COPD were withdrawn due to recruitment failures.

#### References

- 1. Bronchitol [Prescribing Information]. Chiesi USA, Inc.: Cary, NC. October 2020.
- 2. Bilton D, Robinson P, Cooper P, et al. Inhaled dry powder mannitol in cystic fibrosis: an efficacy and safety study. Eur Respir J. 2011;38(5):1071-1080.
- 3. Aitken ML, Bellon G, De Boeck K, et al. Long-term inhaled dry powder mannitol in cystic fibrosis: an international randomized study. Am J Respir Crit Care Med. 2012;185(6):645-652.
- 4. Flume P, Amelina E, Krasko V, Carryer B, Charlton B, Leadbetter J, et al. The efficacy and safety of inhaled mannitol in adults with cystic fibrosis. Poster presented at: 31st North American Cystic Fibrosis Conference; 2017 Nov 2-4th; Indianapolis, IN
- Mogayzel PJ, Naureckas ET, Robinson KA, et al. Cystic fibrosis pulmonary guidelines. Chronic medications for maintenance of lung health. Am J Respir Crit Care Med. 2013;187(7):680-689.
- 6. Nevitt SJ, Thornton J, Murray CS, Dwyer T. Inhaled mannitol for cystic fibrosis. Cochrane Cystic Fibrosis and Genetic Disorders Group, ed. Cochrane Database of Systematic Reviews. Published online May 1, 2020.
- 7. National Institute for Health and Care Excellence. Mannitol dry powder for inhalation for treating cystic fibrosis: Technology appraisal guidance. Published November 28, 2012. Available at: https://www.nice.org.uk/guidance/ta266/resources/mannitol-dry-powder-for-inhalation-for-treating-cystic-fibrosis-pdf-82600555351237
- 8. Bilton D, Tino G, Barker AF, et al. Inhaled mannitol for non-cystic fibrosis bronchiectasis: a randomised, controlled trial. Thorax. 2014;69(12):1073-1079.

Action and Summary of Changes	Date
Policy created	02/2021



<sup>\*</sup> The Moda Split Fill program is a physician-centric, patient engagement program intended to provide enhanced patient and physician support while accomplishing the goals of minimizing waste and avoiding incremental healthcare costs due to medication intolerance and unexpected change or termination of therapy regimen. Under the Split Fill program, the identified medications are programmed for fills of up to a 14 or 15-day supply for the duration of the first three months (86 or 90 days) of therapy. This program affords additional interactions with a specialty pharmacist, allowing more frequent assessments of side effects and barriers to adherence. Each fill is administered at half of the member cost-share, thereby reducing the economic burden if they must discontinue therapy mid-month.



# maribavir (Livtencity™)



Policy Type: PA/SP Pharmacy Coverage Policy: UMP249

#### **Description**

Maribavir (Livtencity) is an orally administered benzimidazole riboside.

#### **Length of Authorization**

Initial: Eight weeksRenewal: Eight weeks

#### **Quantity Limits**

Product Name	Dosage Form	Indication	Quantity Limit
maribavir		Post-transplant CMV	
	200 mg tablets	infection/disease that is	112 tablets/28 days
(Livtencity)		refractory to other treatments	

#### **Initial Evaluation**

- I. Maribavir (Livtencity) may be considered medically necessary when the following criteria are met:
  - A. Member is 12 years of age or older; AND
  - B. Medication is prescribed by, or in consultation with, an oncologist, hematologist, infectious disease, or transplant specialist; **AND**
  - C. Medication is prescribed for the treatment of cytomegalovirus (CMV) infection or disease; **AND** 
    - 1. Member is seropositive for CMV; AND
    - 2. Member has received a solid organ transplant (SOT) or hematopoietic stem cell transplant (HSCT); **AND**
    - 3. Medication will not be used in combination with other medications for CMV (e.g., valganciclovir, ganciclovir, foscarnet, cidofovir, letermovir [Prevymis]); **AND**
    - 4. The member is resistant or refractory to at least one of the following medications, unless all are contraindicated;
      - i. Valganciclovir
      - ii. Ganciclovir
      - iii. Foscarnet
      - iv. Cidofovir
- II. Maribavir (Livtencity) is considered <u>not medically necessary</u> when criteria above are not met and/or when used for:
  - A. CMV infection that is not resistant or refractory to other conventional therapies (e.g., valganciclovir, ganciclovir, foscarnet, cidofovir)



- III. Maribavir (Livtencity) is considered <u>investigational</u> when used for all other conditions, including but not limited to:
  - A. Maribavir (Livtencity) used in combination with other CMV therapies
  - B. CMV prophylaxis
  - C. HIV AIDS-related CMV

#### **Renewal Evaluation**

- I. Member has received a previous prior authorization approval for this agent through this health plan or has been established on therapy from a previous health plan; **AND**
- II. Member is not continuing therapy based off being established on therapy through samples, manufacturer coupons, or otherwise. If they have, initial policy criteria must be met for the member to qualify for renewal evaluation through this health plan; **AND**
- III. Medication is prescribed by, or in consultation with, an oncologist, hematologist, infectious disease or transplant specialist; **AND**
- IV. Medication is prescribed for cytomegalovirus (CMV) infection or disease; AND
  - A. Provider attests to all of the following:
    - a. Member experienced a positive response to an initial treatment course, as indicated by CMV viremia clearance or resolution of CMV disease symptoms; **AND**
    - b. There has been a gap in therapy following the initial eight-week treatment course; **AND**
    - A blood and/or plasma test has been completed, showing an increase in CMV viremia level following the end of the last treatment course of maribavir (Livtencity);
       AND
    - d. Testing has been done, following the most recent treatment course, confirming the member is not resistant to maribavir (Livtencity)

- I. Cytomegalovirus (CMV) is an infection associated with immunosuppression. In the setting of solid organ transplant (SOT) and hematopoietic stem cell transplant (HSCT), CMV is a serious complication. Patients may experience CMV syndrome (e.g., fever, malaise, myalgias, arthralgias, leukopenia, thrombocytopenia), end-organ disease (retinitis, pneumonitis, hepatitis), and mortality. CMV infection is a significant risk factor for mortality, development of graft vs. host disease, graft loss, and organ dysfunction if not treated appropriately. Therapy for CMV is complex and may be administered prophylactically, preemptively, or may be reserved for the treatment of CMV syndrome or disease. Treatment approach varies depending on transplant type, serostatus, risk profile, and organ function; thus, management and oversight from a specialist to guide and monitor therapy is warranted.
- II. Ganciclovir (IV), valganciclovir, foscarnet (IV), and cidofovir (IV) are used off-label for post-transplant CMV, and have known safety and efficacy; however, all target viral protein UL54, and are susceptible to cross resistance. Maribavir (Livtencity) is a benzimidazole riboside with inhibition against UL97 that has activity and efficacy in patients that are resistant to conventional therapies. It is FDA-approved for post-transplant CMV infection/disease in those resistant or refractory to at least one conventional therapy.

- III. Maribavir (Livtencity) was evaluated in a pivotal Phase 3 clinical trial that was a randomized, open-label study against investigator assigned therapy (IAT) for eight weeks. Patients were adults with confirmed CMV viremia, were resistant or refractory to one or more conventional therapies (i.e., ganciclovir, valganciclovir, foscarnet, cidofovir), and had received HSCT or SOT. The clinical trial allowed enrollment of patients 12 years of age and older; however, no patients under the age of 18 enrolled in the trial. Maribavir (Livtencity) is FDA-approved for patients 12 years of age and older (weighing at least 35 kg). The exposure of drug therapy is expected to be similar to that of adult patients, and support for use in patients 12-18 years of age is based on the fact that course of disease is expected to be similar in pediatric and adult populations and pharmacokinetic data indicates drug exposure is expected to be similar. Use of therapy in the 12-18 age population likely has benefits that outweigh the risks given patients will be resistant/refractory to other treatment options.
- IV. Maribavir (Livtencity) showed statistical and clinical superiority to the IAT treatment arm in CMV DNA levels at the end of eight weeks of treatment, as well as maintenance of treatment effect at week 16 (with an eight-week treatment free period following the eight weeks of therapy). There was no difference in all-cause mortality. Limitations of the clinical trial were the high discontinuation rate in the IAT treatment arm and variety of regimens included in the IAT treatment arm. This limits the ability to conclude true superiority of maribavir (Livtencity) over any or all conventional therapies, notably in the refractory population. It is predicted that maribavir (Livtencity) would be superior in those that are resistant to conventional therapies; however, the population included in the trial was a mix of patients that were resistant and refractory. Of note, therapy has not been correlated with a survival benefit, and for the majority of patients this medication does not maintain clearance long-term (i.e., beyond 16 weeks after treatment initiation with an eight-week therapy course). There is a high rate of CMV recurrence, partially due to resistance. Virologic relapse generally occurs four-to-eight weeks after treatment discontinuation. Furthermore, use of therapy in the first-line setting may confer resistance to valganciclovir and ganciclovir, and may then limit available effective treatment options in the second-line setting.
- ٧. It is unknown if maribavir (Livtencity) will be efficacious in the prophylactic setting or outside of post-transplant related CMV infection. There are other medications FDA-approved and recommended in these settings. Use of conventional therapies, and guidance from treatment guidelines should be followed as untreated or inappropriately treated CMV may lead to serious complications including graft-loss and/or mortality. Confirmed CMV viremia via seropositive status is indicative of CMV infection, and should be confirmed prior to use of this therapy. Maribavir (Livtencity) continues to be evaluated in the first-line setting (not relapsed or refractory); however, given the known safety, efficacy, ability to overcome UL54 resistance, and cost effectiveness of conventional agents, maribavir (Livtencity) should be reserved for the relapsed/refractory population. Although the safety profile of maribavir (Livtencity) differs from that of conventional therapies, conventional therapies (e.g., valganciclovir, ganciclovir, foscarnet, cidofovir) should be considered for all patients that lack contraindication to them given extensive clinical experience, more established safety profile, and cost effectiveness. The known adverse effects from valganciclovir, ganciclovir, foscarnet, and cidofovir are predictable and have known management strategies to mitigate toxicities and maximize treatment. In the setting of contraindication to all conventional therapies (i.e., valganciclovir, ganciclovir, foscarnet, and cidofovir), treatment with maribavir (Livtencity) is a reasonable option. In a Phase 2 clinical trial, therapy showed efficacy, as well as a similar safety profile compared to the Phase 3 pivotal trial for the relapsed/refractory population. A Phase 3 trial is underway to confirm.

- VI. Maribavir (Livtencity) has not been evaluated in combination with other CMV therapies. When used in combination with therapies such as valganciclovir and ganciclovir, maribavir (Livtencity) may antagonize the effects of other medications. Given the reduced efficacy and potential additive safety concerns, concomitant use is not allowed.
- VII. Maribavir (Livtencity) was evaluated for an eight-week treatment course in clinical trials. Safety and efficacy with a longer course of therapy has not been evaluated. It is unknown at this time if extended therapy would impact duration of viremia clearance and/or reduce the rate/risk of recurrence; thus, duration of therapy is limited to that which has shown clinical value in controlled clinical trials. A favorable response to therapy includes clearance of CMV DNA (<137 IU/mL), or a significant reduction in CMV DNA coupled with resolution and/or improvement in CMV disease symptoms. If adherence is achieved, failure to meet these treatment goals is indicative of resistance or refractory to maribavir (Livtencity). After eight weeks of therapy, maribavir (Livtencity) should be discontinued and patients should have a gap in therapy to determine success of treatment. If CMV DNA levels rapidly increase following an eight-week treatment course, further therapy may be warranted. Subsequent treatment courses of maribavir (Livtencity) have not been evaluated for safety and efficacy; however, retreatment could be reasonable if an initial treatment course was successful, there are rapidly increasing CMV DNA levels following a prior successful treatment course, and if resistance testing has been done which indicates the patient has not conferred resistance to maribavir (Livtencity). Similar to conventional treatment options, maribavir (Livtencity) has a high rate of resistance, and resistance mutations result in failure to meet CMV viremia clearance.

#### **Investigational or Not Medically Necessary Uses**

- I. Maribavir (Livtencity) is considered not medically necessary for treatment of CMV in the first-line setting given availability of several conventional treatment options with known efficacy, known safety profile, and superior cost-effectiveness. Therapy should ideally be reserved for patients with UL54 resistance, as maribavir (Livtencity) has the ability to overcome this; however, if maribavir (Livtencity) is utilized as a first-line treatment, UL97 resistance-associated substitutions may confer cross-resistance to ganciclovir and valganciclovir rendering fewer effective treatment options in the second-line setting.
- II. Maribavir (Livtencity) has not been FDA-approved, or sufficiently studied for safety and efficacy for the conditions or settings listed below:
  - A. Maribavir (Livtencity) used in combination with other CMV therapies
  - B. CMV prophylaxis
  - C. HIV AIDS-related CMV

#### **References**

- 1. Sundberg A, Alain S, Avery R, et al. A phase 3 active-controlled study or maribavir for the treatment of transplant recipients with refractory/resistant cytomegalovirus: study design. Poster presented at Transplantation & Cellular Therapy Meetings; February 19-23, 2020; Orlando, FL.
- Maertens J, Cordonnier C, Jaksch P, et al. Maribavir for preeptive treatment of cytomegalovirus reactivation. N Engl Med. 2019;381(12): 1136-1147.
- 3. Papanicolaou GA, Silveira FP, Langston AA, et al. Maribavir for refractory or resistant cytomegalovirus infections in hematopoietic-cell or solid-organ transplant recipients: a randomized, dose-ranging, double-blind, phase 2 study. Clin Infect Dis. 2019;68(8):1255-1264.

- 4. Kotton CN, Kumar D, Caliendo AM, et al. The third international consensus guidelines on the management of cytomegalovirus in solid-organ transplantation. Transplantation. 2018;102(6):900-931.
- 5. Razonable RR, Humar A. Cytomegalovirus in solid organ transplant recipients-guidelines of the american society of transplantation infectious diseases community of practice. Clin Transplant. 2019;33(9):e13512.
- 6. Livtencity [Prescribing Information]. Takeda Pharmaceuticals, Lexington, MA. November 2021.

Action and Summary of Changes	Date
Policy created	02/2022



### marstacimab (Hympavzi™) **#** ArrayRx



**UMP POLICY** 

Policy Type: PA/SP Pharmacy Coverage Policy: UMP316

#### Description

Marstacimab (Hympavzi) is a subcutaneous tissue factor pathway inhibitor (TFPI) antagonist.

#### **Length of Authorization**

Initial: 12 months Renewal: 12 months

#### **Quantity Limits**

Product Name	Indication	Dosage Form	Quantity Limit
marstacimab	Routine prophylaxis to prevent or reduce the frequency of bleeding episodes in patients 12	150 mg/mL	First Month: 5 pens (5 mL)/28 days Maintenance: 4 pens (4 mL)/ 28 days
(Hympavzi)	years of age and older with Hemophilia A or Hemophilia B without factor inhibitors	prefilled pen	Maintenance (dose escalation): 8 pens (8 mL)/ 28 days*

<sup>\*</sup>When dose escalation criteria are met

#### **Initial Evaluation**

- Marstacimab (Hympavzi) may be considered medically necessary when the following criteria are
  - A. Member is 12 years of age or older; AND
  - B. Medication is prescribed by, or in consultation with, a hematologist; AND
  - C. Medication will not be used in combination with other agents for routine prophylaxis [e.g., factor replacement (Advate, Eloctate, BeneFIX, etc.), bypassing agent (NovoSeven, FEIBA, Sevenfact), non-factor replacement therapy (emicizumab-kxwh (Hemlibra)), etc.]; AND
  - D. Marstacimab (Hympavzi) will be used as routine prophylaxis to reduce the frequency of bleeding episodes; AND
  - E. Clinical documentation confirming that the member does not have history of inhibitors [i.e., documented high-titer inhibitor (≥5 BU/mL)]; AND
  - F. A diagnosis of one of the following:
    - 1. Hemophilia A; AND
      - i. Member has severe hemophilia A (defined as factor VIII level of <1%); OR
        - a. Member has had two or more documented episodes of spontaneous bleeding; AND
      - ii. Clinical documentation that prior prophylaxis with factor VIII (e.g., Advate, Eloctate, Nuwiq, etc.) was ineffective for prevention of bleeding episodes; AND
      - iii. Clinical documentation of intolerance or contraindication to emicizumabkxwh (Hemlibra); OR



#### 2. Hemophilia B; AND

- i. Member has moderate to severe hemophilia B (defined as factor IX level of less than or equal to 5%); **OR** 
  - a. Member has had two or more documented episode of spontaneous bleeding; **AND**
- ii. Clinical documentation that <u>prior prophylaxis</u> with factor IX (e.g., BeneFIX, Idelvion, etc.) was ineffective for the prevention of bleeding episodes
- II. Marstacimab (Hympavzi) is considered <u>investigational</u> when used for all other conditions, including but <u>not limited to</u>:
  - A. Marstacimab (Hympavzi) used in combination with other agents for routine prophylaxis [e.g., factor replacement (Advate, Eloctate, BeneFIX, etc.), bypassing agent (NovoSeven, FEIBA, Sevenfact), non-factor replacement therapy (emicizumab-kxwh (Hemlibra)), etc.]
  - B. Pediatric patients <12 years of age with hemophilia A or B
  - C. Hemophilia A with inhibitors
  - D. Hemophilia B with inhibitors
  - E. Mild-to-moderate hemophilia A (Factor activity level  $\geq$  1% of normal and < 40% of normal ( $\geq$  0.01 and < 0.40 IU/mL)
  - F. Mild hemophilia B (Factor activity level >5% of normal and < 40% of normal (> 0.05 and < 0.40 IU/mL)
  - G. Von Willebrand disease

#### **Renewal Evaluation**

- I. Member has received a previous prior authorization approval for this agent through this health plan or has been established on therapy from a previous health plan; **AND**
- II. Member is not continuing therapy based off being established on therapy through samples, manufacturer coupons, or otherwise. If they have, initial policy criteria must be met for the member to qualify for renewal evaluation through this health plan; **AND**
- III. Member has exhibited improvement or stability of disease symptoms (e.g., decreased incidence of bleeding episodes or stability of bleeding episodes relative to baseline); **AND**
- IV. Medication will not be used in combination with other agents for routine prophylaxis [i.e., factor replacement (Advate, Eloctate, BeneFIX, etc.), bypassing agent (NovoSeven, FEIBA, Sevenfact), non-factor replacement therapy (emicizumab-kxwh (Hemlibra)), etc.]; **AND**
- V. If the request is for marstacimab (Hympavzi) dose escalation to 300 mg per week:
  - A. Member has demonstrated an initial response to therapy at a dose of 150 mg weekly (i.e., decreased incidence of bleeding episodes or stability of bleeding episodes relative to baseline); **AND**
  - B. Current weight is greater than or equal to 50 kg; AND
  - C. Member has experienced two or more breakthrough bleeds while on marstacimab (Hympavzi) 150 mg weekly; **AND**
  - D. Dose escalation must not exceed 300 mg per week.



- I. Marstacimab (Hympavzi) is a tissue factor pathway inhibitor (TFPI) antagonist FDA-approved for routine prophylaxis to prevent or reduce the frequency of bleeding episodes in patients 12 years of age and older with hemophilia A and B without inhibitors. Tissue factor pathway inhibitor (TFPI) is an anticoagulation protein that regulates the extrinsic coagulation cascade by inactivating the protease functions of FXa/FVIIa/TF complex. When TFPI activity is blocked, the extrinsic coagulation cascade continues to work without requiring amplification by FVIII/FIX whose normal plasma levels are reduced in hemophilia.
- II. The efficacy and safety of marstacimab (Hympavzi) has not been studied in a pediatric population less than 12 years of age. Current FDA approval is limited to those 12 years of age and older.
- III. Hemophilia A (factor VIII deficiency) and hemophilia B (factor IX) are X-linked inherited coagulation factor deficiencies that result in lifelong bleeding disorders. The availability of factor replacement products has dramatically improved care for those with hemophilia A and B. The severity of an individual's hemophilia is determined by the amount of clotting factor present. Plasma levels of FVIII or FIX < 40% are indicative of hemophilia; however, hemophilia A and B are classified moderate when factor levels are 1% to < 5%, and severe when factor levels are < 1%. Joint bleeds are the most frequent bleeding experienced by people with hemophilia of all severities (70-80%) which can lead to deformity, arthropathy, and irreversible joint damage leading to decreased mobility. Given the complexities of diagnosis and treatment of hemophilia A and B, supervision of treatment by a hematologist is required.
- IV. The World Federation of Hemophilia (WFH) guidelines recommend use of agents for both bleeding prophylaxis and control of acute breakthrough bleeds. Therapy recommendations are not sequential, but rather cite the need for individualized care considering a patient's bleeding phenotype, joint status, pharmacokinetic profile, and preference. Medications include factor replacement with clotting factor concentrates (CFCs) (i.e., standard half-life (SHLs) for FVIII for hemophilia A and FIX for hemophilia B), long-acting CFCs (i.e., extended half-life (EHLs)), non-factor, and gene therapies. The frequency of injections varies but overall injection burden is high. Guidelines have not been updated to include marstacimab (Hympavzi).
- V. There are varying severities of hemophilia A and B depending on the level of factor produced by the patient, these are divided into the following per the International Society on Thrombosis and Hemostasis (ISTH):
  - Severe: <1% factor activity (<0.01 IU/mL)
  - Moderate: Factor activity level ≥ 1% of normal and ≤ 5% of normal (≥ 0.01 and ≤ 0.05 IU/mL)
  - Mild: Factor activity level >5% of normal and < 40% of normal (> 0.05 and < 0.40 IU/mL)</li>
- VI. There is a lack of strong scientific evidence from randomized controlled trials supporting the efficacy and safety of multiple agents for routine prophylaxis used in combination. Therefore, use of marstacimab (Hympavzi) in combination with other agents for routine prophylaxis [i.e., factor replacement (Advate, Eloctate, BeneFIX, etc.), bypassing agent (NovoSeven, FEIBA, Sevenfact), non-factor replacement therapy (emicizumab-kxwh (Hemlibra)), etc.] is not allowable per policy. There is a lack of head-to-head trials showing superior safety or efficacy comparing marstacimab (Hympavzi) to other prophylactic agents for the treatment of hemophilia A or B. Given the known safety, established efficacy, and cost-effectiveness of these therapies, prior prophylaxis with factor VIII and emicizumab-kxwh (Hemlibra), or factor IX

- remains the preferred specialty agents by this plan due to efficacy, safety, and cost. Marstacimab (Hympavzi) is specifically more costly than other agents, despite not having any evidence of improved clinical efficacy or safety.
- VII. Marstacimab (Hympavzi) was studied in the BASIS trial, a Phase 3, one-way, crossover, openlabel, study in adolescent and adult participants with severe hemophilia A (coagulation FVIII activity < 1%) or moderate to severe hemophilia B (coagulation FIX activity  $\le 2\%$ ). Patients in the routine FVIII/FIX prophylaxis (RP) group were required to have demonstrated at least 80% compliance while participants in the on-demand (OD) treatment group were required to have ≥6 acute bleeding episodes requiring factor infusion during the six months prior to enrollment. Those using a bypassing agent, non-coagulation non-factor replacement therapy, or any previous gene therapies were excluded. The primary outcome was reduction in the annualized bleeding rate (ABR) for treated patients compared to their own current standard treatment versus a 12-month active phase of participants receiving prophylaxis treatment with marstacimab (Hympavzi). Among the 116 patients treated with marstacimab (Hympavzi), the mean age was 32 years (range 13 to 66), 91 (78%) with hemophilia A and 25 (22%) with hemophilia B. All patients in the OD cohort had one or more target joints at study entry and 36% had three or more target joints at study entry. Whereas in the RP cohort, 57% of the patients had one or more target joints at study entry and 16% had three or more target joints at study entry.
- VIII. The results of the BASIS clinical trial showed that marstacimab (Hympavzi) prophylaxis demonstrated statistical superiority over OD treatment and noninferiority over RP treatment with factor-based therapies, as measured by the ABR of bleed events. It is unknown how marstacimab (Hympavzi) compared to prophylaxis with bypassing or subcutaneous non-factor therapies [e.g., (emicizumab-kxwh (Hemlibra)] as participants treated with these agents were excluded under the protocol. The bias of an open-label treatment design may be mitigated as bleed events are objective and each participant went through the observation phase with their own standard therapy before crossing over to marstacimab (Hympavzi). While not statistically evaluated in the hierarchical testing procedure, marstacimab (Hympavzi) numerically improved Hemophilia Joint Health Scores; however, the minimal clinically important difference was not achieved. Long term safety and efficacy is still relatively unknown and will be realized in the real-world setting. Therefore, the quality of evidence is considered moderate.
- IX. Marstacimab (Hympavzi) was not directly compared with to prophylaxis with bypassing or subcutaneous non-factor therapies for the treatment of hemophilia A or B. Balancing long-term safety data, efficacy, and costs of alternative therapies compared to marstacimab (Hympavzi), treatment with prior prophylactic factor therapies and emicizumab-kxwh (Hemlibra), when applicable, is required.
- X. For individuals who have had more than one bleeding episode (e.g., two or more bleeds into a target joint, evidence of joint disease by physical exam or radiography), prophylaxis may be appropriate to prevent further morbidity, regardless of factor activity level. Use of on demand therapy in those with mild-to-moderate disease with less than two instances of spontaneous bleeding is considered clinically appropriate for the management of hemophilia.
- XI. Dose escalation from a starting dose of 150 mg to 300 mg of marstacimab (Hympavzi) once weekly was permitted in the clinical trial setting and is an FDA approved dosing regimen. Those participants weighing ≥50 kg and experiencing two or more breakthrough bleeds after undergoing six months of treatment were eligible for dose escalation. While use of prophylactic therapies reduces the number of bleed events patients with hemophilia will still experience bleeds. Therefore, dose escalation should be considered for those most at risk of bleed events.



#### **Investigational or Not Medically Necessary Uses**

- I. Marstacimab (Hympavzi) has not been FDA-approved, or sufficiently studied for safety and efficacy for the conditions or settings listed below:
  - A. Marstacimab (Hympavzi) used in combination with other agents for routine prophylaxis [i.e., factor replacement (Advate, Eloctate, BeneFIX, etc.), bypassing agent (NovoSeven, FEIBA, Sevenfact), non-factor replacement therapy (emicizumab-kxwh (Hemlibra)), etc.]
    - i. Use of dual therapies for routine prophylaxis have not been evaluated for safety and efficacy.
  - B. Pediatric patients <12 years of age with hemophilia A or B
    - i. Clinical trial data is currently limited to adult and adolescent patients 12 years of age and older. BASIS KIDS, an open-label study investigating the safety and efficacy of marstacimab in children 1 to <18 years of age with severe hemophilia A or moderately severe to severe hemophilia B with or without inhibitors is still ongoing.
  - C. Hemophilia A & B with inhibitors
    - i. The published efficacy data from the BASIS trial only consisted of the without inhibitor cohort. Clinical trials are still ongoing to determine the safety and efficacy of marstacimab (Hympavzi) in those without inhibitors. The inhibitor cohort of the BASIS trial is ongoing, with results expected in the third quarter of 2025.
  - D. Mild-to-moderate hemophilia A (Factor activity level ≥ 1% of normal and < 40% of normal (≥ 0.01 and < 0.40 IU/mL) and Mild hemophilia B (Factor activity level >5% of normal and < 40% of normal (> 0.05 and < 0.40 IU/mL)
    - i. Data from the BASIS clinical trial program is limited to those with severe hemophilia A (defined as factor VIII level of <1%) or moderate to severe hemophilia B (defined as factor IX level of less than or equal to 2% in clinical trials). Use for the treatment of mild to moderate disease has not been evaluated in clinical trials.

#### References

- 1. Hympavzi. Package Insert. Pfizer Inc; October 2024.
- 2. Matino D, Acharya S, Palladino A, et al. Efficacy and safety of the anti-tissue factor pathway inhibitor marstacimab in participants with severe hemophilia without inhibitors: results from the phase 3 BASIS trial. *Blood*. 2023;142 (suppl 1):abstr 285. <a href="https://doi.org/10.1182/blood-2023-181263">https://doi.org/10.1182/blood-2023-181263</a>
- 3. Srivastava A, Santagostino E, Dougall A, et al. WFH Guidelines for the Management of Hemophilia, 3rd edition. Haemophilia. 2020: 26(Suppl 6): 1-158.
- 4. Hympavzi product dossier. Pfizer. October 17, 2024.

#### **Related Policies**

Policies listed below may be related to the current policy. Related policies are identified based on similar indications, similar mechanisms of action, and/or if a drug in this policy is also referenced in the related policy.

Policy Name	Disease state
emicizumab-kxwh (Hemlibra®) – Hemophilia A	Routine prophylaxis to prevent or reduce the frequency of bleeding episodes in adult and pediatric patients ages newborn and older with hemophilia A with or without factor VIII inhibitors



Standard Half-life Factor VIII Products –	On-demand Treatment
Hemophilia A	Routine Prophylaxis
	Perioperative Management
Standard Half-life Factor IX Products – Hemophilia B	Control and prevention of bleeding episodes
	Perioperative management
	Routine Prophylaxis
	Control and prevention of bleeding – Hemophilia A or B with
	inhibitors
	Routine prophylaxis – Hemophilia A or B with inhibitors
	Perioperative management – Hemophilia A or B with inhibitors
	Control and prevention of bleeding episodes – Acquired hemophilia
Bypassing Agents – Hemophilia A & B	Control and prevention of bleeding episodes – Factor VII deficiency
	Control and prevention of bleeding episodes – Glanzmann's
	Thrombasthenia
	Perioperative management – acquired hemophilia
	Perioperative management – factor VII deficiency
	Perioperative management – Glanzmann's Thrombasthenia
Futured ad Half life Factor VIII Draducts	On-demand Treatment
Extended Half-life Factor VIII Products – Hemophilia A	Routine Prophylaxis
	Perioperative Management
Extended Half-life Factor IX Products – Hemophilia B	On-demand Treatment
	Routine Prophylaxis
	Perioperative Management

Action and Summary of Changes	Date
Policy created	02/2025



### mavacamten (Camzyos™) UMP POLICY



Policy Type: PA/SP Pharmacy Coverage Policy: UMP253

#### **Description**

Mavacamten (Camzyos) is an orally administered selective allosteric inhibitor of cardiac myosin ATPase.

#### **Length of Authorization**

Initial: Six monthsRenewal: 12 months

#### **Quantity Limits**

<b>Product Name</b>	Dosage Form	Indication	Quantity Limit
	2.5 mg capsule	Support a paratic NIVI IA Class II	
mavacamten	5 mg capsule	Symptomatic NYHA Class II- III obstructive hypertrophic cardiomyopathy (oHCM)	30 capsules/30 days
(Camzyos)	10 mg capsule		
	15 mg capsule	cardiomyopathy (oncivi)	

#### **Initial Evaluation**

- I. Mavacamten (Camzyos) may be considered medically necessary when the following criteria are met:
  - A. Member is 18 years of age or older; AND
  - B. Medication is prescribed by, or in consultation with, a cardiologist who practices at or consults with a Center of Excellence for hypertrophic cardiomyopathy; **AND**
  - C. A diagnosis of symptomatic NYHA Class II-III obstructive hypertrophic cardiomyopathy (oHCM) when the following are met:
    - Provider attestation the member has undergone a comprehensive cardiac workup to diagnose hypertrophic cardiomyopathy (e.g., physical exam, ECG, ECHO, CMR, etc.); AND
    - 2. Provider attestation that baseline obstruction by left ventricular outflow tract (LVOT) gradient is 50 mm Hg or greater; **AND**
    - Provider attestation that member has NYHA Class II-III symptoms of heart failure, including but not limited to, fatigue, dyspnea, chest pain, palpitations, and syncope; AND
  - D. Treatment with one of the following regimens has been ineffective, contraindicated, or not tolerated:
    - 1. Beta-blocker (e.g., metoprolol, carvedilol, bisoprolol, etc.) in combination with non-dihydropyridine calcium channel blocker (e.g., verapamil, diltiazem); **OR**
    - 2. Disopyramide in combination with beta-blocker and/or non-dihydropyridine calcium channel blocker.



- II. Mavacamten (Camzyos) is considered <u>investigational</u> when used for all other conditions, including but not limited to:
  - A. Asymptomatic oHCM
  - B. Non-obstructive hypertrophic cardiomyopathy
  - C. Dilated, arrhythmogenic or restrictive cardiomyopathy
  - D. Cardiac amyloidosis or amyloid cardiomyopathy
  - E. Fabry disease

#### **Renewal Evaluation**

- I. Member has received a previous prior authorization approval for this agent through this health plan or has been established on therapy from a previous health plan; **AND**
- II. Member is not continuing therapy based off being established on therapy through samples, manufacturer coupons, or otherwise. If they have, initial policy criteria must be met for the member to qualify for renewal evaluation through this health plan; **AND**
- III. Member has exhibited improvement or stability of disease [e.g., improved fatigue, dyspnea, chest pain, palpitations, and/or syncope, improved exercise capacity, reduction in LVOT gradient, etc.].

- Length of authorization for initial approval is six months as clinical benefits of mavacamten were realized in clinical trials as early as 18 weeks and were evaluated at 30 weeks of therapy.
   Treatment response is expected to be realized at six months duration.
- II. Hypertrophic cardiomyopathy (HCM) is a genetic disease of the sarcomeres in cardiac muscle that causes structural and hemodynamic abnormalities of the heart. The disease typically manifests as left ventricular hypertrophy which can lead to LVOT obstruction, diastolic or systolic dysfunction, myocardial ischemia, and mitral regurgitation. Diagnosis of HCM is made by a cardiologist through a comprehensive cardiac workup, including, but not limited to, an electrocardiogram (ECG) and echocardiograph (ECHO) or cardiac magnetic resonance imaging (CMR). The LVOT gradient, an indicator of obstruction, is measured by ECHO, CMR, or invasive assessment through cardiac catheterization; a value of 30 mm Hg or greater indicates obstruction, while resting or provoked gradients at or greater than 50 mm Hg represent a threshold for septal reduction therapy in patients who have drug-refractory symptoms. Symptoms of HCM include fatigue, dyspnea, chest pain, palpitations, and syncope. Several disease-related complications may also occur, including atrial fibrillation, ventricular arrhythmia, progressive heart failure, and embolic stroke. Given the specialized monitoring this condition entails, a specialist prescriber who practices at or consults with a Center of Excellence designed to care for HCM patients is required.
- III. Current guidelines (2014 European Society of Cardiology, 2020 American Heart
  Association/American College of Cardiology) provide treatment recommendations for HCM
  based on presence of heart failure symptoms, obstruction, and disease-related comorbidities.
  Treatment is not recommended for asymptomatic patients. In patients with symptoms of heart

failure and obstruction (oHCM), BB (metoprolol, carvedilol, bisoprolol) or non-dihydropyridine calcium CCB (verapamil, diltiazem), monotherapy is recommended. Second-line therapies include combination BB plus CCB, or addition of antiarrhythmic disopyramide to BB and/or CCB. If symptoms persist despite maximal pharmacologic therapy, septal reduction therapy (SRT) is indicated in the form of surgical myectomy or alcohol ablation; SRT may also be considered as an alternative to escalation of pharmacologic therapy if symptoms are severe. In patients with symptomatic HCM without obstruction, treatment includes BB, CCB, ACE-inhibitors and angiotensin-receptor blockers (ARB), and diuretics. Treatment of comorbid atrial fibrillation, ventricular arrhythmia, and thromboembolic risk includes rate and rhythm control strategies and anticoagulants; cardioversion, ICD placement, catheter ablation, and heart transplant may also be used if symptoms are severe or drug-refractory.

- Treatment Summary: In patients refractory to single-agent BB or CCB, escalation to combination BB plus CCB or addition of disopyramide to one or both of these therapies are viable treatment options. Given the known efficacy, established safety profile, and cost effectiveness of these medications, at least one dual therapy regimen is required prior to mavacamten.
- The FDA-approval of mavacamten (Camzyos) for oHCM was based on the results of one 30-week IV. international, randomized, double-blind, placebo-controlled Phase 3 study: EXPLORER-HCM. A total of 251 adults with symptomatic oHCM were enrolled, as defined by unexplained left ventricular hypertrophy and at least one peak LVOT gradient 50 mm Hg or greater at rest, after Valsalva, or post-exercise, NYHA class II or III symptoms, left ventricular ejection fraction (LVEF) 55% or greater, and LVOT at screening of 30 mm Hg or greater. Population characteristics were as follows: 73% NYHA class II, 75% on BB, 16.5% on CCB, 14% with atrial fibrillation, 7.5% previous septal reduction procedure, average LVEF 74%. Mavacamten doses were titrated as guided by ECHO to achieve a target left ventricular outflow tract (LVOT) gradient of less than 30 mm Hg and drug plasma concentration of 350-700 ng/mL. The primary endpoint was the number of patients who achieved a clinical response composite at week 30, as defined by  $a \ge 1.5$ mL/kg/min increase in peak oxygen consumption (pVO<sup>2</sup>) and  $\geq$  1 NYHA class improvement or  $\geq$  3 mL/kg/min increase in pVO2 and no worsening of NYHA class; this was met in 37% of the mavacamten group compared to 17% of the placebo group, with a clinically meaningful and statistically significant difference relative to placebo. Key secondary endpoints included change from baseline to week 30 in post-exercise left ventricular outflow tract (LVOT) gradient, pVO2, patient reported outcome measure of symptom reduction and physical function (Kansas City Cardiomyopathy Questionnaire-Clinical Summary Score, KCCQ-CSS) and number of patients with at least one NYHA class improvement; all secondary endpoints were met with a clinically meaningful difference relative to placebo. The most common adverse events were nasopharyngitis, dizziness, headache, and dyspnea.
- V. Consistent with the mechanism of action, mavacamten (Camzyos) reduces LVEF and can cause systolic dysfunction, which can also be exacerbated when taken with certain cytochrome P450 inhibitors/inducers. As a result, mavacamten carries a warning for heart failure and is only available through a restricted REMS program called Camzyos REMS. ECHO assessments are required before and during treatment with mavacamten (Camzyos).

#### **Investigational or Not Medically Necessary Uses**

- I. Mavacamten (Camzyos) has not been FDA-approved, or sufficiently studied for safety and efficacy for the conditions or settings listed below:
  - A. Asymptomatic oHCM
  - B. Non-obstructive hypertrophic cardiomyopathy
  - C. Dilated, arrhythmogenic or restrictive cardiomyopathy
  - D. Cardiac amyloidosis or amyloid cardiomyopathy
  - E. Fabry disease

#### References

- 1. Olivotto I, Oreziak A, Barriales-Villa R, et al. Mavacamten for treatment of symptomatic obstructive hypertrophic cardiomyopathy (EXPLORER-HCM): a randomised, double-blind, placebo-controlled, phase 3 trial. *Lancet*. 2020;396(10253):759-769.
- 2. Ho CY, Olivotto I, Jacoby D, et al. Study design and rationale of EXPLORER-HCM: evaluation of mavacamten in adults with symptomatic obstructive hypertrophic cardiomyopathy. *Circ: Heart Failure*. 2020;13(6).
- 3. Rader F, Choudhury L, Saberi S, et al. Long-term safety of Mavacamten in patients with obstructive hypertrophic cardiomyopathy: interim results of the MAVA-long term extension (LTE) study. *J AM Coll Cardiol*. 2021;77(18):532.
- Institute for Clinical and Economic Review. Mavacamten for Hypertrophic Cardiomyopathy: Effectiveness and Value. October 7, 2021. Accessed November 9, 2021. <a href="https://icer.org/wp-content/uploads/2021/04/ICER">https://icer.org/wp-content/uploads/2021/04/ICER</a> HCM Revised Report 100721.pdf
- Ommen SR, Mital S, Burke MA, et al. 2020 AHA/ACC guideline for the diagnosis and treatment of patients with hypertrophic cardiomyopathy: executive summary: a report of the American College of Cardiology/American Heart Association joint committee on clinical practice guidelines. J Am Coll Cardiol. 2020;76(25):3022-3055.
- 2014 ESC guidelines on diagnosis and management of hypertrophic cardiomyopathy: the task force for the diagnosis and management of hypertrophic cardiomyopathy of the European Society of Cardiology (ESC). Eur Heart J. 2014;35(39):2733-2779.

Action and Summary of Changes	Date
Policy created.	02/2022



### mavorixafor (Xolremdi™)



Policy Type: PA/SP Pharmacy Coverage Policy: UMP307

#### **Description**

Mavorixafor (Xolremdi) is an oral selective CXC chemokine receptor 4 (CXCR4) antagonist.

#### **Length of Authorization**

Initial: 6 monthsRenewal: 12 months

#### **Quantity Limits**

<b>Product Name</b>	Indication	Dosage Form	Quantity Limit
mavorixafor (Xolremdi)	Warts, hypogammaglobulinemia, infections, and myelokathexis (WHIM) syndrome	100 mg tablets	Weight > 50 kg: 120 tablets/30 days  Weight ≤ 50 kg: 60 tablets/20 days

#### **Initial Evaluation**

- I. Mavorixafor (Xolremdi) may be considered medically necessary when the following criteria are met:
  - A. Member is 12 years of age or older; AND
  - B. Documentation of member's weight is provided (kg); AND
  - C. Medication is prescribed by, or in consultation with, a hematologist or immunology specialist; **AND**
  - D. Medication will not be used in combination with another CXCR4 antagonist (e.g., plerixafor (Mozobil), motixafortide (Aphexda)); AND
  - E. Member has a diagnosis of warts, hypogammaglobulinemia, infections, and myelokathexis (WHIM) syndrome when the following are met:
    - 1. Documentation of genotype-confirmed mutation of *CXCR4* consistent with warts, hypogammaglobulinemia, infections, and myelokathexis (WHIM) phenotype; **AND**
    - Documentation of severe symptoms and complications associated with warts, hypogammaglobulinemia, infections, and myelokathexis (WHIM) syndrome (e.g., history of recurrent infections, chronic neutropenia, history of lymphopenia, history of hypogammaglobulinemia, detected myelokathexis, refractory or recalcitrant warts, etc.); AND
    - 3. Documentation of absolute neutrophil count (ANC) < 500 cells/ $\mu$ L that is not related to medication, chemotherapy, or secondary to viral infections; **AND**
  - F. Treatment with a granulocyte-colony stimulating factor (G-CSF) (e.g., filgrastim-sndz (Zarxio), pegfilgrastim-apgf (Nyvepria), pegfilgrastim-jmdb (Fulphila) etc.) has been ineffective, contraindicated, or not tolerated.



- II. Mavorixafor (Xolremdi) is considered <u>investigational</u> when used for all other conditions, including but not limited to:
  - A. Chronic neutropenia (congenital, acquired primary autoimmune, and idiopathic)
  - B. Melanoma
  - C. Renal Cell Carcinoma
  - D. Waldenstrom macroglobulinemia
  - E. Alzheimer's and Parkinson's diseases
  - F. HIV-1

#### **Renewal Evaluation**

- I. Member has received a previous prior authorization approval for this agent through this health plan or has been established on therapy from a previous health plan; **AND**
- II. Member is not continuing therapy based off being established on therapy through samples, manufacturer coupons, or otherwise. If they have, initial policy criteria must be met for the member to qualify for renewal evaluation through this health plan; **AND**
- III. Documentation of weight is provided (kg); AND
- IV. Medication will not be used in combination with another CXCR4 antagonist (e.g., plerixafor (Mozobil), motixafortide (Aphexda)); **AND**
- V. Member has exhibited sustained improvement in absolute neutrophile count (ANC) and/or absolute lymphocyte count (ALC); **OR** 
  - A. Member has exhibited improvement or stability of disease symptoms [e.g., reduced incidence or severity of infections from baseline, reduction from baseline or severity of warts, etc.]

- I. Warts, hypogammaglobulinemia, infections, and myelokathexis (WHIM) syndrome is a rare immunodeficiency and a congenital neutropenic disorder that results from impaired leukocyte trafficking. Warts, hypogammaglobulinemia, infections, and myelokathexis (WHIM) syndrome presents with chronic neutropenia, lymphopenia, monocytopenia, recurrent infections, and warts. Individuals with WHIM syndrome are susceptible to bacterial infections, human papillomavirus (HPV) infections, and cancer. Warts, hypogammaglobulinemia, infections, and myelokathexis (WHIM) syndrome as an autosomal dominant condition is predominately caused by gain-of-function variants in CXCR4, which is a key regulator of the mobilization of white blood cells (neutrophils and lymphocytes) with a prevalence of less than 1 in 1,000,000.
- II. Mavorixafor (Xolremdi) is a selective CXC chemokine receptor 4 (CXCR4) antagonist and the first FDA-approved treatment specifically indicated in patients with WHIM syndrome. Historically, treatment targeted symptoms of WHIM and included the use of granulocyte-colony stimulating factor (G-CSF), Immunoglobulin (Ig), and antibiotics requiring coordination between specialists, such as hematologists and immunologists. Confirmation of documented genotype-confirmed mutation of *CXCR4* consistent with WHIM phenotype should be done in those presenting with common symptoms of WHIM, such as history of recurrent infections, chronic neutropenia, lymphopenia, monocytopenia, hypogammaglobulinemia, recalcitrant or recurrent warts, etc.
- III. As of August 2024, WHIM syndrome does not have a specific ICD-10 code; however, ICD-10 codes of D81.8 "Other combined immunodeficiencies" or D89.9 "Disorder involving the immune mechanism, unspecified" may apply to mavorixafor (Xolremdi). The prescriber must confirm

- that the member has a specific diagnosis of WHIM syndrome based on confirmation of the *CXCR4* gene, documentation of personal history of severe symptoms and complications associated with WHIM syndrome, and neutropenia based on absolute neutrophil count (ANC) count.
- IV. The absolute neutrophil count (ANC) is the absolute number of segmented neutrophils (also called polys or segs) and band forms ([WBC count per microliter]  $\times$  [percentage of neutrophils + band forms]). An ANC below 1000 cells/ $\mu$ L is defined as neutropenia and associated with increased risk of infection.
- V. Approval for mavorixafor (Xolremdi) was based on results of the Phase 3, randomized, double-blind, placebo-controlled, 52-week multicenter study (4WHIM) that evaluated the efficacy and safety of mavorixafor (Xolremdi) in 31 participants. Patients 12 years of age and older were randomized in a 1:1 ratio to receive mavorixafor (N=14) based on weight (>50 kg, 400mg; ≤ 50 kg, 200mg) or placebo (N=17) orally once daily. Patients all had a genotype-confirmed variant of *CXCR4* consistent with WHIM syndrome, confirmed absolute neutrophil count (ANC) ≤400 cells/μL, and were eligible to continue on IVIG therapy. The primary endpoint was defined as number of hours above ANC threshold (500 cells/μL) over a 24-hour period, assessed every 3 months for 52 weeks. Mavorixafor (Xolremdi) achieved a mean time of 15.04 hours versus placebo at 2.75 hours (p<0.0001). The key secondary endpoint of number of hours above absolute lymphocyte count (ALC) of ≥1000 cells/μL over a 24-hour period was also met with mavorixafor (Xolremdi) having a mean time of 15.80 hours versus placebo at 4.55, (p<0.0001).
- VI. Mavorixafor (Xolremdi) showed positive trends in secondary endpoints demonstrating less severe and fewer number of infections, a statistically significant reduction (~60%) in annualized infection rate versus placebo (p<0.01), 71% less time with infection, and lower rate of antibiotic usage compared with placebo. The use of mavorixafor (Xolremdi) on warts has uncertain benefit as there was no difference in total wart change scores between treatment arms; however, minor reduction in wart score occurred in both mavorixafor and placebo groups. Additionally, no new warts were observed in mavorixafor (Xolremdi) group for participants without warts at baseline.
- VII. The safety was established by all patients receiving at least one dose of mavorixafor (Xolremdi). Seven (50%) of patients in mavorixafor (Xolremdi) compared to 3 (18%) patients in placebo experienced treatment-related adverse events (TEAEs). The most common adverse reactions (≥10% and at a frequency higher than placebo) in the mavorixafor (Xolremdi) arm were thrombocytopenia, pityriasis, rash, rhinitis, epistaxis, vomiting, and dizziness. The placebo arm had increased infections/infestations and respiratory disorders. Serious adverse reactions of thrombocytopenia occurred in 3 of the 14 patients who received mavorixafor (Xolremdi), two of which occurred in the setting of infection or febrile neutropenia. There were no TEAEs that led to discontinuations or death. Mavorixafor (Xolremdi) carries an embryo-fetal toxicity, QTc interval prolongation warning, and is contraindicated with drugs highly dependent on CYP2D6 for clearance.
- VIII. Long-term efficacy and safety of G-CSF therapy has been demonstrated in treating neutropenia and preventing infection in various conditions, including in patients who have chronic neutropenia that are not caused by cancer treatment. Several case reports have been published on the off-label use of G-CSFs in WHIM syndrome, which resulted in a correction in neutropenia, however limited evidence to suggest efficacy in treating lymphopenia. While their use is off-label, the correction for neutropenia with G-CSF therapy has been the standard in treating

- patients with severe neutropenia; in absence of clinical guidelines or guidance on therapy sequencing, the use of G-CSF therapy is considered an appropriate first step in the treatment of severe neutropenia as it provides an efficacious and cost-effective treatment option for patients with WHIM syndrome.
- IX. While G-CSF's have not been directly compared to mavorixafor (Xolremdi), they have been studied against another CXCR4 inhibitor, plerixafor, in WHIM syndrome (NCT02231879). In a Phase 3 crossover trial of plerixafor versus G-CSF (N = 19), no differences between the G-CSF and plerixafor arms were found for any infection outcome measures. In exploratory endpoints, plerixafor was noninferior to G-CSF for maintaining neutrophil counts of >500 cells/ $\mu$ L (P = 0.023) and was superior to G-CSF for maintaining lymphocyte counts >1000cells/ $\mu$ L (P < 0.0001). There were no significant differences in drug preference, quality of life, or the incidence of drug failure or serious adverse events.
- X. Mavorixafor (Xolremdi) has not been studied in combination with other CXCR4 antagonists such as plerixafor (Mozobil) or motixafortide (Aphexda). The combination use of these agents for safety and efficacy remains unknown at this time.
- XI. There is moderate confidence that the medication provides a clinically objective and meaningful benefit as the medication provides a similar overall treatment profile balancing safety and efficacy relative to comparable treatment options, which include G-CSFs and other CXCR4 antagonists. Results from the 4WHIM trial demonstrate the ability for mavorixafor (Xolremdi) to raise and maintain ANC and ALC levels over a period of time. Absolute neutrophil count (ANC) and ALC values are used to predict the risk of serious bacterial infections in patients with neutropenia and lymphopenia. Mavorixafor (Xolremdi) provides a statistically significant difference in increasing the number of circulating mature neutrophils and lymphocytes in patients with WHIM syndrome. Furthermore, mavorixafor (Xolremdi) showed positive trends in secondary endpoints compared with placebo. The full extent of efficacy and utility of mavorixafor (Xolremdi) will be realized in the real-world setting. An ongoing extension study is evaluating the long-term safety and efficacy of mavorixafor (Xolremdi).

#### **Investigational or Not Medically Necessary Uses**

- I. Mavorixafor (Xolremdi) has not been FDA-approved, or sufficiently studied for safety and efficacy for the conditions or settings listed below:
  - A. Chronic neutropenic disorders (congenital, acquired primary autoimmune, and idiopathic)
    - i. Phase 3, 4WARD trial (NCT06056297) aims to evaluate the efficacy, safety, and tolerability of oral once-daily mavorixafor (Xolremdi) with or without granulocyte colony-stimulating factor (G-CSF) in participants with congenital or acquired primary autoimmune and idiopathic chronic neutropenia. The trial started enrolling 2024 and results are expected end of 2025. The current standard of care for treating severe chronic neutropenia is G-CSF therapy.
  - B. Melanoma
  - C. Renal Cell Carcinoma
  - D. Waldenstrom macroglobulinemia
  - E. Alzheimer's and Parkinson's diseases
  - F. HIV-1



#### **Appendix**

- I. Mavorixafor (Xolremdi) dosing:
  - a. Weight >50 kg: 400 mg orally once daily
  - b. Weight ≤50 kg: 300 mg orally once daily
- Mavorixafor (Xolremdi) is contraindicated with drugs that are highly dependent on CYP2D6 for clearance.
- II. Examples of G-CSF therapies:

Short-acting G-CSF	Long-acting G-CSF
filgrastim-sndz (Zarxio)*	pegfilgrastim-apgf (Nyvepria)*
filgrastim (Neupogen)	pegfilgrastim-jmdb (Fulphila)*
filgrastim-aafi (Nivestym)	Pegfilgrastim (Neulasta, Neulasta Onpro)
tbo-filgrastim (Granix)	pegfilgrastim-cbqv (Udenyca, Udencyca ON-BODY)
filgrastim-ayow (Releuko)	pegfilgrastim-bmez (Ziextenzo)
sargramostim (Leukine)	Pegfilgrastim (Neulasta)
	pegfilgrastim-pbbk (Fylnetra)
	pegfilgrastim-fpgk (Stimufend)

<sup>\*</sup>as of July 2023, is a preferred G-CSF and does not require a prior authorization unless requesting above the plan's set quantity limits

#### **References**

- 1. Xolremdi. Package insert. X4 Pharmaceuticals Inc; April 2024.
- whatifitswhim. Understanding whim syndrome: diagnosis, management, and resources. Accessed July 10, 2024. https://www.whatifitswhim.com/diagnosis-and-management/
- 3. Badolato R, Alsina L, Azar A, et al. Phase 3 randomized trial of mavorixafor, CXCR4 antagonist, in WHIM syndrome. *Blood.* 2024; https://doi.org/10.1182/blood.2023022658
- 4. Badolato R, et al; WHIM Research Group. How I treat warts, hypogammaglobulinemia, infections, and myelokathexis syndrome. *Blood*. 2017;130(23):2491-2498. doi:10.1182/blood-2017-02-708552
- 5. National Organization for Rare Diseases (NORD). WHIM Syndrome. January 16, 2024. Accessed May 23, 2024. https://rarediseases.org/rare-diseases/whim-syndrome
- 6. Dale DC, Firkin F, Bolyard AA, et al. Results of a phase 2 trial of an oral CXCR4 antagonist, mavorixafor, for treatment of WHIM syndrome [published correction appears in Blood. 2023 Jun 29;141(26):3232]. *Blood*. 2020;136(26):2994-3003. doi:10.1182/blood.2020007197
- 7. McDermott DH, Velez D, Cho E, et al. A phase III randomized crossover trial of plerixafor versus G-CSF for treatment of WHIM syndrome. *J Clin Invest*. 2023;133(19):e164918. Published 2023 Oct 2. doi:10.1172/JCI164918
- 8. Sermer D, Sarosiek S, Branagan AR, Treon SP, Castillo JJ. SOHO State of the Art Updates and Next Questions: Targeted therapies and emerging novel treatment approaches for Waldenström Macroglobulinemia. *Clin Lymphoma Myeloma Leuk*. 2022;22(8):547-556. doi:10.1016/j.clml.2022.02.005
- 9. Tripathi R, Kumar P. Preliminary study to identify CXCR4 inhibitors as potential therapeutic agents for Alzheimer's and Parkinson's diseases. *Integr Biol (Camb)*. 2023;15:zyad012. doi:10.1093/intbio/zyad012

#### **Related Policies**

Policies listed below may be related to the current policy. Related policies are identified based on similar indications, similar mechanisms of action, and/or if a drug in this policy is also referenced in the related policy.

Policy Name	Disease state
Short-acting Granulocyte-colony	Severe chronic neutropenia
stimulating factor (CSF)	WHIM syndrome
Long-acting Granulocyte Colony Stimulating Factor (G-CSF)	WHIM syndrome



Action and Summary of Changes	Date
Policy created	08/2024



## mecamylamine (Vecamyl®)



### Policy Type: PA

### Pharmacy Coverage Policy: UMP232

### Description

Mecamylamine (Vecamyl) is an orally administered sympathetic ganglionic blocker, which blocks cholinergic stimuli at nicotinic receptors leading to blood vessels dilation and reduction in blood pressure.

### **Length of Authorization**

Initial: 12 monthsRenewal: 12 months

### **Quantity Limits**

<b>Product Name</b>	Dosage Form	Indication	Quantity Limit
		Moderately severe to	
Mecamylamine	2.5 mg tablet	severe hypertension	300 tablets/30 days
(Vecamyl)	2.5 mg tablet	Uncomplicated malignant	300 tablets/30 days
		hypertension	

### **Initial Evaluation**

- Mecamylamine (Vecamyl) may be considered medically necessary when the following criteria are met:
  - A. Member is 18 years of age or older; AND
  - B. Medication is prescribed by, or in consultation with, a cardiologist; AND
  - C. A diagnosis of **Moderately severe to severe hypertension OR Uncomplicated malignant hypertension** when the following are met:
    - 1. Treatment with at least one agent from <u>FIVE</u> of the following classes of antihypertensive agents has been ineffective or not tolerated (Note, if a class of agents is contraindicated, a trial and failure of at least five agents or combinations thereof from the remaining groups is required):
      - i. Thiazide diuretics (e.g. hydrochlorothiazide)
      - ii. Angiotensin-converting enzyme inhibitors (e.g. lisinopril, captopril, benazepril)
      - iii. Angiotensin II receptor antagonists (e.g. losartan, valsartan)
      - iv. Beta blockers (e.g. metoprolol)
      - v. Calcium channel blockers (e.g. amlodipine, diltiazem)
      - vi. Direct renin inhibitors (e.g. aliskiren)
      - vii. Other (e.g. clonidine, hydralazine, doxazosin) AND



- 2. Treatment with at least one parenteral antihypertensive agent (e.g. IV nitroprusside, nicardipine, clevidipine, labetalol) has been ineffective, contraindicated, or not tolerated.
- II. Mecamylamine (Vecamyl) is considered <u>investigational</u> when used for all other conditions, including but not limited to:
  - A. Major depressive disorder (MDD)
  - B. Giles de la Tourette's syndrome
  - C. Hyperreflexia
  - D. Nicotine dependence

### **Renewal Evaluation**

- I. Member has received a previous prior authorization approval for this agent through this health plan or has been established on therapy from a previous health plan; **AND**
- II. Member is not continuing therapy based off being established on therapy through samples, manufacturer coupons, or otherwise. If they have, initial policy criteria must be met for the member to qualify for renewal evaluation through this health plan; **AND**
- III. Member has exhibited improvement or stability of disease symptoms [e.g. reduction in blood pressure].

### **Supporting Evidence**

- I. Mecamylamine (Vecamyl) is a nicotinic parasympathetic ganglionic blocker, which prevents stimulation of postsynaptic receptors by acetylcholine released from presynaptic nerve endings. The hypotensive effect of mecamylamine (Vecamyl) is attributed to reduction in sympathetic tone, vasodilation, and reduced cardiac output. It is considered a nonselective antagonist that easily passes through the blood-brain barrier, and thus, having the potential to affect nicotinic acetylcholine receptors in the central nervous system.
- II. Mecamylamine (Vecamyl) is FDA approved for use in patients 18 years of age and older. Efficacy and safety of this drug are not established in the pediatric population.
- III. Mecamylamine (Vecamyl) should be given with great discretion, if at all, when renal insufficiency is manifested by a rising or elevated BUN. The drug is contraindicated in uremia. Patients receiving antibiotics and sulfonamides should generally not be treated with ganglion blockers. Other contraindications are glaucoma, organic pyloric stenosis, or hypersensitivity to the product.
- IV. The package insert for mecamylamine (Vecamyl) does not include any clinical trials as it was approved using an abbreviated new drug application (ANDA) of the innovator product, mecamylamine (Inversine). Approved on March 1, 1956, Inversine was available prior to the 1962 amendments to the Federal Food, Drug, and Cosmetic Act, which led to inclusion of Inversine as an approved DESI drug; however, the distribution of Inversine was discontinued in 2009.



- V. An observational clinical study (N=17) in 1957 examined the effects of mecamylamine monotherapy for blood pressure reduction from baseline (>150/100 mm Hg). Each patient was initiated on mecamylamine 2.5mg twice daily before undergoing a set dose titration. Treatment response was defined as a decrease in mean blood pressure by at least 20 mm Hg or a reduction of blood pressure to the normotensive level (defined by the investigators as less than 150/100 mm Hg). Response rate to mecamylamine was reported to be 52% at average 34 mg/day dose, while the other half of subject population (non-responders) had no blood pressure reductions despite doubling the average dose.
- VI. Mecamylamine (Vecamyl) is not an acceptable alternative agent to consider for supplemental use after first-line antihypertensive agents have failed to provide adequate response. More predictably effective agents with proven effects on morbidity and mortality and with safer side effect profiles have replaced mecamylamine for use in both essential and accelerated hypertension.
- VII. It should be noted that parenteral antihypertensives (e.g. IV nitroprusside, nicardipine, clevipine, labetalol etc.) are most often used in the initial treatment of malignant hypertension due to their faster onset of action. Trial of a parenteral antihypertensive agent is warranted before consideration of mecamylamine (Vecamyl) as the next therapeutic agent.
- VIII. The Clinical Practice Guidelines from the American College of Cardiology/American Heart Association Task Force (2017) do not include ganglionic blockers (e.g. mecamylamine (Vecamyl)) as a recommended primary or secondary treatment option. The Evidence-Based Guideline for the Management of High Blood Pressure in Adults from the panel members of the eighth joint national committee (2014) advise selection among four specific medication classes (thiazide type diuretics, calcium channel blockers, angiotensin-converting enzyme inhibitors, or angiotensin receptor blockers) as initial treatment and inclusion of other classes (e.g. beta blockers, direct renin inhibitors, alpha1 blockers, centrally acting drugs and direct vasodialator) as secondary choices in treatment.

### **Investigational or Not Medically Necessary Uses**

- I. Major depressive disorder (MDD)
  - A. The principal focus of research on mecamylamine largely involves its potent blockade of nicotinic receptors in central nervous system at doses that do not have a significant effect on parasympathetic function (2.5-10 mg/day). Recently mecamylamine was studied via two short-term, phase III clinical trials, as an add-on treatment to existing antidepressant agents. These trials did not show significant difference in treatment groups compared to a placebo.
- II. Giles de la Tourette's syndrome and Hyperreflexia
  - A. Use of mecamylamine for the treatment of Giles de la Tourette's syndrome and hyperreflexia has been studied in retrospective case studies and the quality of evidence in these settings is considered low.
- III. Nicotine dependence
  - A. A randomized, double-blind, placebo controlled clinical trial (N=48) assessed efficacy of mecamylamine in combination with transdermal nicotine patches as compared to placebo in combination with nicotine patch. Although this study reported greater abstinence rates

in treatment group at week 7 (50% versus 16%), the trial was not adequately powered to analyze effect size and the primary outcome assessment was based on patient self-reporting. Additionally, all subjects received transdermal nicotine, which confounded the outcomes assessment. Mecamylamine has not been FDA-approved in this setting.

### References

- 1. Vecamyl [Prescribing Information]. Fort Collins, CO: Manchester Pharmaceuticals; July 2015.
- 2. Shytle RD, Penny, E, et. al. Mecamylamine (Inversine): an old antihypertensive with new research directions. Journal of Human Hypertension. 2002; (16): 453-457.
- 3. The Death of TC-5214. Kefauver-Harris Amendments Revolutionized Drug Development. Updated on October 10, 2012. Available at <a href="http://www.fda.gov/ForConsumers/Consumer-Updates/ucm322856">http://www.fda.gov/ForConsumers/Consumer-Updates/ucm322856</a>.
- 4. Moyer, John; Heider, Charles; Dennis, Edward. Mecamylamine (Inversine) in the treatment of hypertension. JAMA. 1957;164(17):1879-1886.
- 5. 2017 ACC/AHA/AAPA/ABC/ACPM/AGS/APhA/ASH/ASPC/NMA/PCNA Guideline for the Prevention, Detection, Evaluation, and Management of High Blood Pressure in Adults. JACC,. 2018; 71, e127-248.

Action and Summary of Changes	Date
Transition of old criteria document to the policy format; added requirement of drug being prescribed by a	
specialist; removed criteria for validation of contraindications before treatment start; added E/I uses;	05/2021
added supporting evidence	
Criteria created	09/2013



## mecasermin (Increlex®)



### Policy Type: PA/SP

### Pharmacy Coverage Policy: UMP133

### Description

Mecasermin (Increlex) is an injection that is indicated for the treatment of growth failure in children with severe primary insulin-like growth factor (IGF-1) deficiency or with growth hormone (GH) gene deletion who have developed neutralizing antibodies to GH.

### **Length of Authorization**

Initial: Six monthsRenewal: 12 months

### **Quantity limits**

<b>Product Name</b>	Dosage Form	Indication	Quantity Limit
mecasermin (Increlex)	40 mg/4 mL multiple dose vial	Severe primary insulin-like growth factor (IGF-1) deficiency; Growth hormone (GH) gene deletion with neutralizing antibodies to GH	7.2 mg/kg/30 days

### **Initial Evaluation**

- I. Mecasermin (Increlex) may be considered medically necessary when the following criteria below are met:
  - A. Member is a between 2-18 years of age; AND
  - B. Medication is prescribed by, or in consultation with, a pediatric endocrinologist or a pediatric nephrologist; **AND**
  - C. Member has evidence of non-closure of the epiphyseal plate confirmed by radiograph;

    AND
  - D. A diagnosis of one of the following:
    - 1. Severe primary insulin-like growth factor (IGF-1) deficiency
      - i. Member meets ALL of the following:
        - a. Height standard deviation score ≤ -3.0; AND
        - b. Basal IGF-1 standard deviation score ≤ -3.0; AND
        - Normal or elevated growth hormone (GH) level, [serum growth hormone level of ≥ 10 ngm/mL to at least two stimuli (insulin, levodopa, arginine, clonidine, or glucagon)]; OR

### 2. Growth hormone (GH) gene deletion

- i. Member has developed neutralizing antibodies to GH; AND
- ii. Member has normal thyroid function (TSH in the range of 0.5-6 uIU/mL); **AND**



- iii. Member is not malnourished (BMI < 18 kg/m²); AND
- iv. Member does <u>not</u> have active or suspected neoplasia (e.g. cancer)
- II. Mecasermin (Increlex) is considered <u>investigational</u> when used for all other conditions, including but not limited to:
  - A. Secondary forms of IGF-1 deficiency such as:
    - 1. GH deficiency
    - 2. Malnutrition
    - 3. Hypothyroidism
    - 4. Chronic treatment with pharmacologic doses of anti-inflammatory steroids

### **Renewal Evaluation**

- I. Member has received a previous prior authorization approval for this agent through the health plan; **AND**
- II. Member has shown a response in the first 6 months of the IGF-1 therapy (e.g. increase in height, increase in height velocity); **AND**
- III. Member has evidence of non-closure of the epiphyseal plate, confirmed by radiograph

### **Supporting Evidence**

- I. Mecasermin (Increlex) is for the long-term treatment of growth failure in children with severe primary insulin-like growth factor-1 (IGF-1) deficiency (primary IGFD) or with growth hormone (GH) gene deletion who have developed neutralizing antibodies to GH. Severe primary IGFD is defined by:
  - Height standard deviation score ≤ -3.0
  - Basal IGF-1 standard deviation score ≤ -3.0
  - Normal or elevated GH
- II. Insulin-like growth factor (IGF-1) is the principal hormonal mediator of statural growth. Under normal circumstances, growth hormone (GH) binds to its receptor in the liver and other tissues, and stimulates the synthesis/secretion of IGF-1.
  - In target tissues, the type 1 IGF-1 receptor, which is homologous to the insulin receptor, is activated by IGF-1, leading to intracellular signaling, which stimulates multiple processes leading to statural growth.
  - The metabolic actions of IGF-1 are, in part, directed at stimulating the uptake of glucose, fatty acids, and amino acids so that metabolism supports growing tissues.
- III. Severe primary IGF-1 deficiency includes members with mutations in the GH receptor (GHR), post-GHR signaling pathway, and IGF-1 gene defects; they are not GH deficient; therefore, they cannot be expected to respond adequately to exogenous GH treatment.
- IV. Mecasermin (Increlex) is not a substitute to growth hormone (GH) for approved GH indication.
- V. Mecasermin (Increlex) is not indicated for use after epiphyseal closure.





I. Mecasermin (Increlex) is <u>not</u> intended for use in members with secondary forms of IGF-1 deficiency, such as GH deficiency, malnutrition, hypothyroidism, or chronic treatment with pharmacologic doses of anti-inflammatory steroids.

### References

- 1. Increlex [package insert]. Cambridge, MA: Ipsen Biopharmaceuticals, Inc;2019.
- 2. UpToDate, Inc. Growth hormone insensitivity syndromes. UpToDate [database online]. Waltham, MA. Updated March 8, 2019. Available at: <a href="http://www.uptodate.com/home/index.html">http://www.uptodate.com/home/index.html</a>. Accessed November 9, 2019.

Date Created	September 2008
Date Effective	October 2008
Last Updated	November 2019
Last Reviewed	12/2008, 11/2019

Action and Summary of Changes	Date
Criteria updated to new policy format. Specific changes include: removal of bone age requirement (If male, bone age is less than 16 years of age; or if female, bone age is less than 14 years of age) and update on child 2 years of age or older.	11/2019



# mechlorethamine (Valchlor®) UMP POLICY



Policy Type: PA/SP Pharmacy Coverage Policy: UMP134

### **Description**

Mechlorethamine (Valchlor) is a topical nitrogen analog of sulfur mustard and is a biologic alkylating agent.

### **Length of Authorization**

Initial: Three monthsRenewal: 12 months

### **Quantity limits**

Product Name	Dosage Form	Indication	Quantity Limit
mechlorethamine (Valchlor)	0.016% topical gel/jelly	Mycosis fungoides-type cutaneous T-cell lymphoma, in those that have received prior skin- directed therapy	60 grams (1 tube)/30 days

### **Initial Evaluation**

- I. Mechlorethamine (Valchlor) may be considered medically necessary when the following criteria below are met:
  - A. Member is 18 years of age or older; AND
  - B. Medication is prescribed by, or in consultation with an oncologist or dermatologist; AND
  - C. Will not be used in combination with bexarotene (Targretin); AND
  - D. A diagnosis of cutaneous T-cell lymphoma when the following are met:
    - 1. The disease is stage IA or IB (i.e., limited, localized); AND
    - 2. The member is relapsed, refractory, or intolerant to at least one other skindirected therapy (e.g., corticosteroids, phototherapy, imiquimod, topical retinoids, carmustine, local radiation).
- II. Mechlorethamine (Valchlor) is considered <u>investigational</u> when used for all other conditions, including but not limited to:
  - A. Contact dermatitis
  - B. Non-Hodgkin lymphoma
  - C. Lichen planopilaris



### **Renewal Evaluation**

- I. Member has received a previous prior authorization approval for this agent through this health plan; **AND**
- II. Member is not continuing therapy based off being established on therapy through samples, manufacturer coupons, or otherwise. Initial policy criteria must be met for the member to qualify for renewal evaluation through this health plan; AND
- III. Medication is prescribed by, or in consultation with, an oncologist or dermatologist; AND
- IV. Member has exhibited response to therapy such as improvement in CAILS score, decrease in affected surface area, or decrease in plaque/scale elevation or severity.

### **Supporting Evidence**

- Mechlorethamine (Valchlor) gel was assessed in a randomized, observer-blinded, activecontrolled (versus compounded mechlorethamine ointment), non-inferiority clinical trial of subjects with stage IA, IB, and II A mycosis fungoides-type cutaneous T-cell lymphoma. Subjects had received at least one prior skin-directed therapy, including the following: topical corticosteroids, phototherapy, bexarotene (Targretin) gel, topical nitrogen mustard. The median number of prior therapies was two. Mechlorethamine (Valchlor) was applied topically on a daily basis for 12 months. Subjects were evaluated for a response on a monthly basis for the first six months and then every two months for the last six months using the Composite Assessment of Index Lesion Severity (CAILS) score. This score is obtained by adding the severity score of each of the following categories for up to five index lesions: erythema, scaling, plaque elevation, and surface area. Response was defined by a 50% or greater reduction in baseline score. A complete response was defined as achieving a score of 0. Subjects were also evaluated using the Severity Weighted Assessment Tool (SWAT). The SWAT score is derived by measuring each involved area as a percentage of total body surface area (% BSA) and multiplying it by a severity weighting factor. Response was defined as a 50% or greater reduction in baseline SWAT score. Sixty percent of subjects achieved a response in CAILS score versus 48% with the comparator arm. For the SWAT score, 50% in the mechlorethamine (Valchlor) arm met criteria for response versus 46% of the comparator arm. Mechlorethamine (Valchlor) statistical non-inferiority was met.
- II. The mean average daily use in the trial was 1-2 tubes per month. The cost of one tube of mechlorethamine (Valchlor) is \$4,000-\$5,000 per month; thus for a quantity exception to be considered, clinical review of body surface area affected, application amount, frequency, adherence, etc. is warranted.

### **Investigational or Not Medically Necessary Uses**

- I. Mechlorethamine (Valchlor) has not been sufficiently evaluated for safety and/or efficacy in the following settings:
  - A. Contact dermatitis
  - B. Non-Hodgkin lymphoma
  - C. Lichen planopilaris



### References

- 1. Valchlor [Prescribing Information]. Malvern, PA: Ceptaris Therapeutics, Inc. August 2013.
- 2. Lessin SR, Duvic M, Guitart J, et al. Topical chemotherapy in cutaneous T-cell lymphoma: positive results of a randomized, controlled, multicenter trial testing the efficacy and safety of a novel mechlorethamine, 0.02%, gel in mycosis fungoides. JAMA Dermatol. 2013;149(1):25-32.

Date Created	January 2014
Date Effective	March 2014
Last Updated	November 2019
Last Reviewed	11/2019

Action and Summary of Changes	Date
Prior authorization criteria transitioned to policy format. Criteria updated to allow for oncologist prescribing. Renewal criteria changed to require specialist prescriber and specified parameters for improvement.	11/2019



## Medications for Colonoscopy Preparation UMP POLICY



### Policy Type: QE

### Pharmacy Coverage Policy: UMP233

### Description

All medications covered by this policy work to induce catharsis by the osmotic effects of the unabsorbed sulfate salts and polyethylene glycol (PEG) in the GI tract. Specifically, sulfate salts provide sulfate anions, which are poorly absorbed, and PEG, which is primarily unabsorbed, causes water to be retained in the GI tract resulting in watery diarrhea.

### **Length of Authorization**

Initial: One time with each request\*

\*Can be approved multiple times, as requested by provider, if policy is met

• Renewal: See "Initial" Authorization

### **Medications Included in this Policy**

Product Name	Dosage Form	Indication
All therapies with the FDA approval for use in colonoscopy preparation	Multiple	Colonoscopy preparation

### **Initial Evaluation**

- I. **Colonoscopy preparation medications** may be considered medically necessary when the following criteria are met:
  - A. Medication requested is being used as bowel preparation for colonoscopy
- II. Colonoscopy preparation medications are excluded when the following criteria is met:
  - A. Use is for treatment of constipation

### **Renewal Evaluation**

I. See initial evaluation.

### **Supporting Evidence**

I. In compliance with the United States Preventative Services Task Force (USPSTF), FDA-approved bowel preparations (<u>non-OTC</u>) are covered at a zero-cost share for up to 2 fills per year for members between the ages of 50-75 years with a valid prescription. The purpose of this policy is to review requests exceeding 2 fills per year to ensure use in preparation for a colonoscopy before allowing payment at a zero-cost share.



### References

- 1. United States Department of Labor. FAQ About Affordable Care Act Implementation (Part 31). April 20, 2016. Accessed via https://www.dol.gov/ebsa/faqs/faq-aca31.html on July 30, 2016.
- 2. Facts & Comparisons. Bowel Evacuants. Accessed via http://online.factsandcomparisons.com/MonoDisp.aspx?monoid=fandc-hcp10331&book=DFC on July 30, 2016.

Action and Summary of Changes	Date
Updated requirement for medication used to cover all use for colonoscopy prep instead of just in the setting of colorectal cancer screening	08/2021
Criteria transitioned to policy format	05/2021
Criteria created	07/2016



## mepolizumab (Nucala®)



Policy Type: PA/SP Pharmacy Coverage Policy: UMP046

### **Description**

Mepolizumab (Nucala) is a subcutaneously administered monoclonal antibody (IgG1 Kappa) that antagonizes interleukin-5 (IL-5).

### **Length of Authorization**

Initial: Six monthsRenewal: 12 months

### **Quantity limits**

Product Name	Dosage Form	Indication	Quantity Limit
		Asthma (severe)	1 syringe/autoinjector/28 days
	100 mg/mL syringe,	Eosinophilic granulomatosis with polyangiitis	3 syringes/autoinjectors/28 days
mepolizumab	100 mg/mL autoinjector	Hypereosinophilic Syndrome	3 syringes/autoinjectors/28 days
(Nucala)	automjector	Chronic Rhinosinusitis with Nasal Polyps	1 syringe/autoinjector/28 days
	40mg/0.4mL prefilled syringe	Asthma (severe)	1 syringe/28 days
	Pro	vider Administered Agents*,**	
		Asthma (severe)	1 vial/28 days
mepolizumab (Nucala)	I IOO mg/y/al	Eosinophilic granulomatosis with polyangiitis	3 vials/28 days
		Hypereosinophilic Syndrome	3 vials/28 days
		Chronic Rhinosinusitis with Nasal Polyps	1 vial/28 days

<sup>\*</sup>Medical drug that requires administration by a healthcare professional and is not available for self-administration by the member, considered one of the excluded classes under the prescription benefit.

### **Initial Evaluation**

- I. Mepolizumab (Nucala) may be considered medically necessary when the following criteria below are met:
  - A. Medication is prescribed by, or in consultation with, a dermatologist or a physician specializing in allergy, pulmonology, immunology, rheumatology, or ENT (ear, nose, throat);

    AND
  - B. Must <u>not</u> be used in combination with another monoclonal antibody (e.g., benralizumab, dupilumab, omalizumab, reslizumab, etc.); **AND**
  - C. A diagnosis of one of the following:
    - 1. Asthma (severe); AND



<sup>\*\*</sup>Certain groups have opted into the pharmacy benefit optimization (PBO) program in which case selected infused specialty medications will only be covered under the pharmacy benefit, and claims submitted under the medical benefit will be denied as provider liability. For more details, please reference: <a href="https://www.modahealth.com/medical/injectables/">https://www.modahealth.com/medical/injectables/</a>

- i. Member is six years of age or older; AND
- ii. Member has **SEVERE** asthma as defined by one of the following:
  - a. Symptoms throughout the day
  - b. Nighttime awakenings, often 7x/week
  - c. SABA (e.g. albuterol, levalbuterol) use for symptom control occurs several times per day
  - d. Extremely limited normal activities
  - e. Lung function (percent predicted FEV1) <60%
  - f. Exacerbations requiring oral systemic corticosteroids are generally more frequent and intense relative to moderate asthma; **AND**
- iii. Member must have asthma with an eosinophilic phenotype defined as blood eosinophils ≥300 cells/μL within previous 12 months OR ≥150 cells/μL within 6 weeks of dosing; **AND**
- iv. Member must have two or more exacerbations in the previous year requiring daily oral corticosteroids for at least 3 days (in addition to the regular maintenance therapy defined below); **OR**
- v. Member is dependent on oral corticosteroids for asthma control; AND
- vi. Member is currently being treated with:
  - a. A medium- to high-dose, or maximally tolerated inhaled corticosteroid (ICS) [e.g., budesonide, fluticasone, mometasone];
     AND
    - One additional asthma controller medication (e.g., longacting beta-2 agonist [LABA] {e.g., Serevent Diskus}, longacting muscarinic antagonist [LAMA] {e.g., Spiriva Respimat}, leukotriene receptor antagonist [e.g., Singular], or theophylline); OR
  - b. A maximally tolerated ICS/LABA combination product (e.g., Advair, Airduo, Breo, Dulera, Symbicort); **AND**
- vii. Background controller medications (e.g., Advair, Airduo, Breo, Dulera, Symbicort) will be continued with the use of mepolizumab (Nucala), unless contraindicated; **OR**
- 2. Eosinophilic Granulomatosis with Polyangiitis (EGPA); AND
  - i. Member is 18 years of age or older; AND
  - ii. Member has a confirmed diagnosis of EGPA (aka Churg-Strauss Syndrome) as defined by <u>ALL</u> of the following:
    - a. History or presence of asthma; AND
    - Blood eosinophil level 10% or an absolute eosinophil count >1000 cells/mm3; AND
    - c. TWO or more of the following:
      - i. Histopathologic evidence of eosinophilic vasculitis, perivascular eosinophilic infiltration or eosinophil rich granulomatous inflammation
      - ii. Neuropathy
      - iii. Pulmonary infiltrates



- iv. Sinonasal abnormalities
- v. Cardiomyopathy
- vi. Glomerulonephritis
- vii. Alveolar hemorrhage
- viii. Palpable purpura
- ix. Antineutrophil Cytoplasmic Antibody (ANCA) positivity;AND
- iii. History of ONE of the following:
  - a. At least one confirmed EGPA relapse within the past two years
  - Failure to attain remission following induction treatment with a standard regimen (e.g., high-dose glucocorticoids with or without immunosuppressive agents [e.g., methotrexate, mycophenolate mofetil, etc.]
  - Recurrence of EGPA symptoms while tapering oral corticosteroid;
     AND
  - iv. Member has been on stable doses of concomitant oral corticosteroid therapy for at least 4 weeks (i.e., prednisone or prednisolone at a dose of 7.5 mg/day); AND
  - v. Physician has assessed baseline disease severity utilizing an objective measure/tool (e.g., Birmingham Vasculitis Activity Score [BVAS], history of asthma symptoms and/or exacerbations duration of remission or rate of relapses, etc.); **OR**
- 3. Hypereosinophilic Syndrome (HES); AND
  - i. Member is 12 years of age or older; AND
  - ii. Provider attests to ALL of the following:
    - a. Member has been diagnosed with HES for at least 6 months <u>prior</u> to starting treatment; **AND**
    - b. Member is confirmed to have F1P1L1-PDGFR $\alpha$  kinase-negative disease; **AND**
    - Member does NOT have non-hematologic secondary HES (e.g., drug hypersensitivity, parasitic helminth infection, HIV infection, non-hematologic malignancy); AND
    - d. Background HES therapy (e.g., oral corticosteroid, immunosuppressive, and/or cytotoxic therapy) will be continued with the use of mepolizumab (Nucala), unless contraindicated;
       AND
  - iii. Member must have ALL of the following:
    - a. Two or more HES flares (see Supporting Evidence below) in the previous year; **AND**
    - b. Blood eosinophils >1000 cells/μL within 4 weeks of dosing; AND
    - c. Has been on stable doses of at least one other HES therapy (e.g., oral corticosteroids, immunosuppressive agents [hydroxyurea, cyclosporine, methotrexate, tacrolimus, azathioprine], cytotoxic therapy [imatinib], etc) for at least 4 weeks; **OR**



- 4. Chronic Rhinosinusitis with Nasal Polyps (CRSwNP); AND
  - i. Member is 18 years of age or older; AND
  - ii. Provider attests that the member has ALL of the following:
    - a. Diagnosis of bilateral sinonasal polyposis as evidenced by an endoscopy or computed tomography (CT); **AND**
    - Member has impaired Health-Related Quality of Life due to ongoing nasal congestion, blockage, or obstruction with moderate to severe symptom severity; AND
    - c. Member has at least **one** of the following symptoms:
      - i. Nasal discharge
      - ii. Facial pain or pressure
      - iii. Reduction or loss of smell; AND
  - iii. Provider attestation or clinical documentation of current persistent symptomatic nasal polyps despite maximal treatment with an intranasal corticosteroid, unless ineffective, not tolerated, or contraindicated; AND
  - iv. Background intranasal corticosteroids (e.g., beclomethasone [Qnasl], budesonide [Rhinocort], ciclesonide [Omnaris; Zetonna], flunisolide, fluticasone [Flonase], mometasone [Nasonex], triamcinolone [Nasacort]) will be continued with the use of Nucala, unless contraindicated
- II. Mepolizumab (Nucala) is considered <u>investigational</u> when used for all other conditions, including but not limited to:
  - A. Non-severe, non-eosinophilic phenotype asthma
  - B. GPA (Wegener's granulomatosis) with polyangiitis
  - C. MPA (microscopic polyangiitis)
  - D. HES (hypereosinophilic syndrome) with F1P1L1-PDGFRα kinase-positive disease
  - E. Acute rhinosinusitis or Chronic Rhinosinusitis WITHOUT nasal polyps

### **Renewal Evaluation**

- I. Member has received a previous prior authorization approval for this agent through this health plan or has been established on therapy from a previous health plan; **AND**
- II. Member is not continuing therapy based off being established on therapy through samples, manufacturer coupons, or otherwise. If they have, initial policy criteria must be met for the member to qualify for renewal evaluation through this health plan; **AND**
- III. Must <u>not</u> be used in combination with another monoclonal antibody (e.g., benralizumab, dupilumab, omalizumab, reslizumab, etc.); **AND**
- IV. A diagnosis of one of the following:
  - A. Asthma (severe); AND
    - Member has exhibited improvement or stability of disease symptoms (e.g., reduced asthma exacerbations, FEV1, reduced systemic corticosteroid requirements, reduced hospitalizations); AND
    - Background controller medications (e.g., Advair, Airduo, Breo, Dulera, Symbicort)
       will be continued with the use of mepolizumab (Nucala), unless contraindicated; OR
  - B. Eosinophilic Granulomatosis with Polyangiitis; AND



- 1. Member has exhibited improvement or stability of disease symptoms as evidenced in one or more of the following:
  - Member is in remission [defined as a Birmingham Vasculitis Activity Score (BVAS) score=0 and a prednisone/prednisolone daily dose of ≤ 7.5 mg]
  - 2. Decrease in maintenance dose of systemic corticosteroids
  - 3. Improvement in BVAS score compared to baseline
  - 4. Improvement in asthma symptoms or asthma exacerbations
  - 5. Improvement in duration of remission or decrease in the rate of relapses; **OR**

### C. Hypereosinophilic Syndrome; AND

 Member has exhibited improvement or stability of disease symptoms (e.g., reduction in HES flares, improved fatigue, reduced oral corticosteroid requirements, decreased eosinophil levels); OR

### D. Chronic Rhinosinusitis with Nasal Polyps (CRSwNP); AND

- Member has exhibited improvement or stability of disease symptoms (e.g., improvement in nasal congestion/obstruction severity, reduction in nasal polyps, improvement in sense of smell); AND
- 2. Background intranasal corticosteroids (e.g., beclomethasone [Qnasl], budesonide [Rhinocort], ciclesonide [Omnaris; Zetonna], flunisolide, fluticasone [Flonase], mometasone [Nasonex], triamcinolone [Nasacort]) will be continued with the use of Nucala, unless contraindicated.

### **Supporting Evidence**

- I. There is a lack of evidence supporting treatment with dual use of biologic therapies and a potential for increased risk of side effects.
- II. Mepolizumab (Nucala) is indicated as an add-on maintenance treatment for members 6 years and older with a diagnosis of severe eosinophilic asthma (SEA), treatment for adult members with eosinophilic granulomatosis with polyangiitis, and treatment for members 12 years and older with hypereosinophilic syndrome for at least 6 months without an identifiable non-hematologic secondary cause. The age expansion approval by the FDA from 12 years of age to 6 years of age in children with a diagnosis of SEA was based on an open-label study that was conducted in children age 6 to 11 years of age with SEA. In this study, pharmacokinetics, pharmacodynamics, and long-term safety were evaluated and determined consistent with the known safety profile associated with members aged 12 years and older.
- III. The FDA approval of mepolizumab (Nucala) in the setting of <u>severe eosinophilic asthma</u> were evaluated in 3 randomized, placebo controlled, multicenter trials of 24 to 52 weeks in duration. The primary outcome was the rate of exacerbation, and it was reduced by 47% (95% confidence interval [CI], 28 to 60) among members receiving intravenous mepolizumab and by 53% (95% CI, 36 to 65) among those receiving subcutaneous mepolizumab, as compared with those receiving placebo (P<0.001 for both comparisons). The members enrolled in this trial were 12 to 82 years of age.
  - Trial inclusion criteria required patients to have a history of 2 or more exacerbations requiring systemic corticosteroids in the previous year despite regular use of highdose ICS plus additional controller(s) with, or without, oral corticosteroids (OCS).

Patients were required to have at least 1 of the following 4 prespecified criteria in the previous 12 months: blood eosinophil count  $\geq$ 300 cells/mcL, sputum eosinophil count  $\geq$ 3%, exhaled nitric oxide concentration  $\geq$ 50 ppb, or deterioration of asthma control after  $\leq$ 25% reduction in regular maintenance ICS/OCS.

- IV. The FDA approval of mepolizumab (Nucala) in the setting of eosinophilic granulomatosis with polyangiitis was evaluated in a multicenter, double-blind, parallel-group, phase 3 trial. The two primary end points were the accrued weeks of remission over a 52-week period, according to categorical quantification, and the proportion of participants in remission at both week 36 and week 48. In the mepolizumab treatment arm, there was significantly more accrued weeks of remission than placebo (28% vs. 3% of the participants had ≥24 weeks of accrued remission; odds ratio, 5.91; 95% confidence interval [CI], 2.68 to 13.03; P<0.001) and a higher percentage of participants in remission at both week 36 and week 48 (32% vs. 3%; odds ratio, 16.74; 95% CI, 3.61 to 77.56; P<0.001). The members that were enrolled in this trial were at least 18 years of age.
- V. The FDA approval of mepolizumab (Nucala) in the setting of <a href="https://nxpercosinophilic.syndrome">https://nxpercosinophilic.syndrome</a> was evaluated in a phase 3, randomized, double-blind, placebo-controlled, parallel-group, multicenter trial. Patients were randomized 1:1 to receive mepolizumab (Nucala) or placebo, plus an existing HES therapy. The primary endpoint evaluated the proportion of patients who experienced a flare during the 32-week study period compared to placebo, which was 28% compared to 56% (OR 0.28, 95% CI 0.12- 0.64, p=0.002). The patients enrolled in this trial were at least 12 years of age.
  - Trial inclusion criteria required patients to have F1P1L1-PDGFRA-negative HES for at least 6 months, uncontrolled HES (defined as a history of at least 2 flares within the past 12 months and blood eosinophil count >1500 cells/μL and/or tissue eosinophilia), blood eosinophil count >1000 cells/μL, on stable background HES therapy (includes, but not limited to, oral corticosteroid [OCS], immunosuppressive, and/or cytotoxic therapy) for at least 4 weeks before randomization.
  - HES flare defined as:
    - i. An HES-related clinical manifestation, based on a physician-documented change in clinical signs or symptoms, necessitating an increase in the maintenance OCS dose >10 mg prednisone equivalent/day for 5 days OR an increase in/addition of any cytotoxic and/or immunosuppressive HES therapy.OR
    - ii. Receipt of 2+ courses of blinded OCS during the treatment period
- VI. The Global Initiative for Asthma (GINA) 2020 update recommends the addition of respiratory biologics, with respect to their allergic biomarkers after inadequate asthma control despite good adherence and inhaler technique on maximized Step 4 (medium dose ICS-LABA) or Step 5 (high dose ICS-LABA) therapy. Other controller options for Step 4 include high dose ICS-LABA, add-on tiotropium, or add-on leukotriene receptor antagonist (LTRA). Other controller options for Step 5 include add-on anti-IL5 or add-on low dose OCS, although guidelines note to consider side effects.
- VII. Chronic rhinosinusitis (CRS) is defined as an inflammatory condition involving the paranasal sinuses and linings of the nasal passages, which persists for 12 weeks or longer per both the American Academy of Allergy Asthma and Immunology (AAAA-I) and the American Academy of



Otolaryngology-Head and Neck (AAO-HN) guidelines. The diagnosis requires at least two of four cardinal signs/symptoms (mucopurulent drainage, nasal obstruction, facial pain/pressure/fullness, and decreased sense of smell). Goals of therapy include control of mucosal inflammation and edema, maintenance of adequate sinus ventilation and drainage, treatment of colonizing or infection micro-organisms, if present, and reduction in the number of acute exacerbations. A significant proportion of patients also have nasal polyps (CRSwNP), roughly 25-30% of those with just CRS, and the standard of care includes intranasal corticosteroids, intranasal saline, oral corticosteroids in short burst therapy, and oral antibiotics if needed.

- VIII. A total of 407 patients with CRSwNP were evaluated in one randomized, placebo-controlled, multicenter, 52-week treatment trial (SYNAPSE Study). Patients received mepolizumab (Nucala) 100 mg or placebo subcutaneously once every 4 weeks. Patients had recurrent and symptomatic CRSwNP and had at least one surgery for the removal of nasal polyps within the previous 10 years. Patients were required to have nasal obstruction symptoms with a visual analog scale (VAS) score of >5 out of a maximum score of 10. Patients were also required to have an endoscopic bilateral nasal polyp score (NPS) of ≥5 out of 8 with NPS ≥2 in each nasal cavity. Of the patients enrolled, 35% were female, 93% were White, with ages ranged from 18 to 82 years, a mean VAS score of 9 on a scale of 0-10, and a mean bilateral endoscopic NPS of 5.5 on a scale of 0-8. The co-primary endpoints were change from baseline to Week 52 in total endoscopic NPS (0 to 8 scale) as graded by independent blinded assessors and change from baseline in nasal obstruction VAS score (0 to 10 scale) during Weeks 49 to 52. The key secondary endpoint was the time to first nasal surgery (nasal polypectomy) up to Week 52 in this trial.
- IX. Patients who received mepolizumab (Nucala) 100 mg met a statistically significant improvement (decrease) in bilateral NPS at Week 52 and nasal obstruction VAS score from Weeks 49 to 52 at the end of the 52-week treatment period. See below table.

Scores	Placebo n=201		Mepolizumab (Nucala) n=206		Mean Difference vs.
(range)	Baseline	Mean	Baseline	Mean Change	Placebo (95% CI)
	Mean (SD)*	Change (SE)°	Mean (SD)*	(SE)∘	
NPS (0-8)	5.6 (1.41)	0.06 (0.14)	5.4 (1.17)	-0.87 (0.14)	-0.93 (-1.31, -0.55)
Nasal	9.02 (0.83)	-2.54 (0.25)	8.92 (0.83)	-4.40 (0.25)	-1.86 (-2.53, 1.19)
obstruction					
VAS (0-10)					

<sup>\*</sup> SD- standard deviation; • SE- standard error

X. The AAAA-I, AAO-HN, and the European Position Paper on Rhinosinusitis and Nasal Polyps (EPOS) 2020, recommend intranasal corticosteroids to be continued and mepolizumab (Nucala) to be add-on therapy.

### **Investigational or Not Medically Necessary Uses**

- I. Mepolizumab (Nucala) has not been adequately studied for the following conditions and does not have established safety and efficacy in these populations:
  - A. Non-severe, non-eosinophilic phenotype asthma
    - i. Mepolizumab (Nucala) has not been studied in members with non-severe, noneosinophilic phenotype asthma; therefore, it would be considered investigational when Nucala is requested in that setting.
  - B. GPA (Wegener's granulomatosis) with polyangiitis and MPA (microscopic polyangiitis)

- Both GPA and MPA diagnoses were excluded in the phase 3 trial (A Study to Investigate Mepolizumab in the Treatment of Eosinophilic Granulomatosis with Polyangiitis).
- C. HES (hypereosinophilic syndrome) with F1P1L1-PDGFRα kinase-positive disease
  - i. Mepolizumab (Nucala) has not been studied in members with F1P1L1-PDGFR $\alpha$  kinase-positive disease; therefore, it would be considered investigational when Nucala is requested in this setting.

### References

- 1. Nucala [Prescribing Information]. Philadelphia, PA: GlaxoSmithKline LLC. Updated Sept 2020. Accessed Jan 2021.
- 2. Ortega HG, Liu MC, Pavord ID, et al. Mepolizumab Treatment in Members with Severe Eosinophilic Asthma. N Engl J Med 2014; 371:1198-1207. DOI: 10.1056/NEJMoa1403290.
- 3. Wechsler ME, Akuthota P, Jayne D, et al. Mepolizumab or Placebo for Eosinophilic Granulomatosis with Polyangiitis. N Engl J Med 2017; 376:1921-1932. DOI: 10.1056/NEJMoa1702079.
- 4. Global Initiative for Asthma (GINA). Global Strategy for Asthma Management and Prevention. 2020 Update. Available from: http://www.ginasthma.org. Accessed January 2021.
- Roufosse F, Kahn JE, Rothenberg ME, et al. Efficacy and safety of mepolizumab in hypereosinophilic syndrome: A
  phase III, randomized, placebo-controlled trial. J Allergy Clin Immunol 2020;146(6):1397-1405. DOI:
  10.1016/j.jaci.2020.08.037.
- 6. Han JK, Bachert C, Fokkens W, ,et al. Mepolizumab for chronic rhinosinusitis with nasal polyps (SYNAPSE): a randomised, double-blind, placebo-controlled, phase 3 trial. *Lancet Respir Med*. 2021 Apr 16:S2213-2600(21)00097-7. doi: 10.1016/S2213-2600(21)00097-7. Epub ahead of print. PMID: 33872587.
- 7. American Academy of Otolaryngology- Head and Neck Surgery Adult Sinusitis Guidelines: <u>Adult Sinusitis Clinical Practice Guideline</u> (aafp.org)
- 8. European Position Paper on Rhinosinusitis and Nasal Polyps 2020. Rhinology. 2020 Feb 20;58(Suppl S29):1-464. doi: 10.4193/Rhin20.600. PMID: 32077450. <a href="https://epos2020.com/Documents/supplement">https://epos2020.com/Documents/supplement</a> 29.pdf
- 9. American Academy of Allergy Asthma and Immunology Rhinitis 2020 Clinical Update: Rhinitis 2020: A practice parameter update (aaaai.org)

Action and Summary of Changes	Date
Added relapse history criteria for EGPA. Removed oral steroid requirement for CRSwNP. Removed blood eosinophil level requirement for EGPA. Added path to coverage for oral steroid dependence in severe asthma.	03/2025
Added 40mg prefilled syringe	02/2022
Policy updated to reflect the new CRSwNP indication.	09/2021
Policy updated to reflect the new HES indication. Updated renewal length of authorization from 6 month to 12 months. Also added prescribed by or in consultation with a specialist requirement. For initial criteria: asthma: revised "severe eosinophilic asthma" verbiage to "asthma (severe)" in attempts to align with other respiratory biologic policies, revised verbiage for add-on maintenance treatment requirements to mediumto high-dose, or maximally tolerated ICS and one additional asthma controller medication OR maximally tolerated ICS/LABA combination, added requirement of continued use with background controller medications. For renewal criteria: removed criteria requirement confirming lack of toxicity to therapy; added "member has received a previous prior authorization approval for this agent through this health plan; AND member is not continuing therapy based off being established on therapy through samples, manufacturer coupons, or otherwise."; asthma: reformatted renewal criteria and added member exhibition of "stability" in addition to improvement of disease symptoms, added environmental triggers and continued background controller medications for asthma renewal criteria; EPGA: updated verbiage to "member has exhibited improvement or stability of disease symptoms". For supporting evidence: for asthma, added trial inclusion criteria and GINA 2020 guideline recommendations.	03/2021
Policy updated to reflect the newly approved age expansion for SEA from members 12 years and older to 6	10/2019
years or older. Also added leukotriene modifiers as an example of a controller medication per GINA	8

guidelines. To the EGPA section, examples of an objective measure/tool were added to align with renewal	
criteria and changed classification criteria for eosinophils to > 10% per ACR classification.	
New Policy	06/2019



## metoclopramide (Gimoti™) UMP POLICY



Policy Type: PA Pharmacy Coverage Policy: UMP205

### **Description**

Metoclopramide (Gimoti) is nasally administered dopamine (D2) antagonist.

### **Length of Authorization**

Initial: Three monthsRenewal: Three months

### **Quantity Limits**

Product Name	Dosage Form	Indication	Quantity Limit
metoclopramide (Gimoti)	15 mg intranasal spray	Acute and recurrent diabetic gastroparesis	10 ml/28 days

### **Initial Evaluation**

- I. Metoclopramide (Gimoti) may be considered medically necessary when the following criteria are met:
  - A. Member is 18 years of age or older; AND
  - B. Member is diagnosed with diabetic gastroparesis; AND
  - C. Treatment with oral metoclopramide has been ineffective, contraindicated (e.g., member has inability to swallow), or not tolerated
- II. Metoclopramide (Gimoti) is considered <u>investigational</u> when used for all other conditions, including but <u>not limited to</u>:
  - A. Gastroparesis in nondiabetic patients
  - B. Nausea and/or vomiting
  - C. Chemotherapy-induced nausea and vomiting, prophylaxis
  - D. Dyspepsia
  - E. Migraine

### **Renewal Evaluation**

- I. Member has received a previous prior authorization approval for this agent through this health plan; **AND**
- II. Member is not continuing therapy based off being established on therapy through samples, manufacturer coupons, or otherwise. Initial policy criteria must be met for the member to qualify for renewal evaluation through this health plan; AND
- III. Member has exhibited initial improvement of disease symptoms [e.g., reduction in nausea, abdominal pain, bloating, or improvement in early satiety early satiety] **AND**

Washington State Rx Services is administered by

IV. Provider attests that member continues to have symptoms and benefit of repeated therapy outweighs the risks

### **Supporting Evidence**

- I. Per the American College of Gastroenterology, initial recommended pharmacological approaches to treatment should include prokinetic therapy with oral metoclopramide (cited as the first line agent).
- II. The effectiveness of metoclopramide (Gimoti) has been established based on studies of oral metoclopramide.
- III. Per FDA label, the use of metoclopramide (all dosage forms and routes of administration) for longer than 12 weeks should be avoided due to risk of developing tardive dyskinesia with long-term use.
- IV. Per FDA label, metoclopramide (Gimoti) is not recommended as initial therapy in patients 65 years and older. Geriatric patients receiving an alternative metoclopramide product at a stable dosage of 10 mg four times daily can be switched to metoclopramide (Gimoti).
- V. There is a lack of strong scientific evidence from randomized controlled trials supporting safety and efficacy for using metoclopramide (Gimoti) for indications other than for the relief of symptoms in adults with acute and recurrent diabetic gastroparesis.
- VI. Metoclopramide (Gimoti) was studied in three multicenter, randomized clinical trials. There is variance in the dose and outcomes studied, but clinically significant results defined by improvement in symptom severity from moderate to mild were seen in all clinical trials.
- VII. Individual clinical trials of metoclopramide (Gimoti) are considered low quality due to open-label trial design, small sample sizes, and applicability concerns given underrepresentation of type 1 diabetic patients; however, the overall quality of the evidence is considered moderate at this time due to collection of data available through metoclopramide trials and metoclopramide (Gimoti) trials.
- VIII. The safety profile of metoclopramide (Gimoti) is similar to that of metoclopramide tablets.

### **Investigational or Not Medically Necessary Uses**

- I. Metoclopramide (Gimoti) has not been FDA-approved, or sufficiently studied for safety and efficacy for the conditions or settings listed below:
  - A. Nondiabetic gastroparesis
  - B. Nausea and/or vomiting
  - C. Chemotherapy-induced nausea and vomiting, prophylaxis
  - D. Dyspepsia
  - E. Migraine

### References

- 1. Gimoti [Prescribing Information]. Solana Beach, California: Evoke Pharma. June 2020.
- 2. Camilleri M, Parkman HP. Clinical Guideline: Management of Gastroparesis. Am J Gastroenterol. 2013. 108(1):18-38.
- 3. Bharucha, Adil E. "Epidemiology and natural history of gastroparesis." Gastroenterology clinics of North America vol. 44,1 (2015): 9-19.

- 4. Parkman HP, Carlson MR, Gonyer D. Metoclopramide Nasal Spray Reduces Symptoms of Gastroparesis in Women, but not Men, With Diabetes: Results of a Phase 2B Randomized Study. Clin Gastroenterol Hepatol. 2015;13(7):1256-1263.e1.
- 5. Parkman HP, Carlson MR, Gonyer D. Metoclopramide nasal spray is effective in symptoms of gastroparesis in diabetics compared to conventional oral tablet. Neurogastroenterol Motil. 2014;26(4):521-528. doi:10.1111/nmo.12296
- 6. McCallum RW, Fass R, Bhandari BR. Symptom severity influences drug efficacy in women with diabetic gastroparesis: results of a phase 3 study with metoclopramide nasal spray. Gastroenterology. 2017;152(5):S1313.

Action and Summary of Changes	Date
Policy created	11/2020



## metreleptin (Myalept®)



Policy Type: PA/SP

Pharmacy Coverage Policy: UMP093

### Description

Metreleptin (Myalept) is a leptin analog that binds to and activates the human leptin receptor as replacement therapy to treat generalized lipodystrophy due to congenital or acquired generalized lipodystrophy.

### **Length of Authorization**

Initial: Three monthsRenewal: 12 months

### **Quantity limits**

Product Name	Dosage Form	Indication	Quantity Limit
metreleptin (Myalept)	11.3 mg powder (5 mg/mL) vial	Congenital Lipodystrophy; Acquired Generalized Lipodystrophy	60 mL/30 days

### **Initial Evaluation**

- I. Metreleptin (Myalept) may be considered medically necessary when the following criteria below are met:
  - A. Member is one year of age or older; AND
  - B. Medication is prescribed by, or in consultation with, an endocrinologist; AND
  - C. A diagnosis of **Congenital Lipodystrophy OR Acquired Generalize Lipodystrophy** when the following are met:
    - Provider attests that the fasting leptin concentration at baseline is below the normal range; AND
    - 2. Member has a diagnosis of type 2 diabetes mellitus (T2DM) or insulin resistance; **AND**
    - Member has a persistent hemoglobin A1c (HbA1c) > 7% despite dietary intervention and medication management (e.g., metformin) for T2DM; AND
    - 4. Member has a diagnosis of hypertriglyceridemia; AND
    - Member has persistent triglyceride levels > 250 mg/dL despite dietary intervention and medication management for hypertriglyceridemia (e.g., fibrates, omega-3 fatty acids); AND
    - 6. Member does not have any hematologic abnormalities (e.g., leukopenia, neutropenia, bone marrow abnormalities, lymphadenopathy).
- II. Metreleptin (Myalept) is considered <u>investigational</u> when used for all other conditions, including but <u>not limited to</u>:



- A. Partial lipodystrophy
- B. Localized lipodystrophy
- C. Liver disease (e.g., nonalcoholic steatohepatitis [NASH])
- D. Human Immunodeficiency Virus (HIV) related lipodystrophy
- E. Metabolic disease (e.g., T2DM, hypertriglyceridemia)

### **Renewal Evaluation**

- I. Member has received a previous prior authorization approval for this agent through the health plan; **AND**
- II. The member is not continuing therapy based off established therapy through samples, manufacturer coupons, or otherwise. Initial policy criteria must be met for the member to qualify for continuation through this health plan; **AND**
- III. Member has exhibited improvement or stability of disease symptoms as defined by, a reduction from baseline for **one** of the following parameters:
  - A. HbA1c
  - B. Fasting glucose
  - C. Triglycerides; AND
- IV. Member does not have any hematologic abnormalities (e.g., leukopenia, neutropenia, bone marrow abnormalities, lymphadenopathy).

### **Supporting Evidence**

- I. Although the guideline states that there is no age limit for initiation of metreleptin (Myalept), and there were reported case studies where children as young as six months have been treated, the actual pediatric inclusion population in the FDA approval of metreleptin (Myalept) was 1 to 17 years of age.
- II. According to the guideline (The Diagnosis and Management of Lipodystrophy Syndromes: A Multi-Society Practice Guideline), there is no defined serum leptin levels that have established to rule out the diagnosis of lipodystrophy. Therefore, specific lab values may not be very informative for the diagnosis of congenital or acquired generalized lipodystrophy.
- III. Members with congenital or acquired generalized lipodystrophy and T2DM, metformin is a first-line agent for diabetes and insulin resistance, along with, other considerations for antihyperglycemia agents: insulin is effective for hyperglycemia, and thiazolidinediones, which should be used with caution in generalized lipodystrophy as their efficacy has not been established in that setting.
- IV. Members with congenital or acquired generalized lipodystrophy and hypertriglyceridemia, fibrates and/or long-chain omega-3 fatty acids should be used for hypertriglyceridemia.
- V. As part of the metreleptin (Myalept) Risk Evaluation and Mitigation Strategy (REMS) program, provider will need to evaluate members with acquired generalized lipodystrophy for significant hematologic abnormalities due to the reported risk of T-cell lymphoma in that population.

### **Investigational or Not Medically Necessary Uses**

- I. There is limited evidence to suggest the safety and efficacy of metreleptin (Myalept) outside of the FDA-approved indications of congenital or acquired generalized lipodystrophy. Additionally, the following indications listed below were denoted to have a "limitation of use" in the metreleptin (Myalept) package insert.
  - A. Partial lipodystrophy
  - B. Liver disease (e.g., nonalcoholic steatohepatitis [NASH])
  - C. Human Immunodeficiency Virus (HIV) related lipodystrophy
  - D. Metabolic disease (e.g., T2DM, hypertriglyceridemia)

### References

- 1. Myalept [Prescribing Information]. Cambridge, MA: Aegerion Pharmaceuticals, Inc. August 2015.
- 2. Brown RJ, Araujo-Vilar D, Cheung PT, et al. The Diagnosis and Management of Lipodystrophy Syndromes: A Multi-Society Practice Guideline. The Journal of Clinical Endocrinology & Metabolism, Volume 101, Issue 12, 1 December 2016, Pages 4500–4511. Available at: https://doi.org/10.1210/jc.2016-2466

Date Created	September 2014
Date Effective	September 2014
Last Updated	October 2019
Last Reviewed	10/2019

Action and Summary of Changes	Date
Criteria transitioned into policy with the following updates: addition of supporting evidence, addition of investigational section along with supporting evidence, inserted lab values for type 2 diabetes and hypertriglyceridemia, added sample language to the renewal section, and assess for stability parameters upon renewal.	10/2019



## metyrosine (Demser®)



Policy Type: PA/SP Pharmacy Coverage Policy: UMP201

### **Description**

Metyrosine (Demser, generic) is an orally administered tyrosine hydroxylase inhibitor.

### **Length of Authorization**

Initial: Three monthsRenewal: 12 months

### **Quantity Limits**

Product Name	Indication	Dosage Form	Quantity Limit
metyrosine (Demser, generic)	pheochromocytoma	250 mg capsule	480 capsules/30 days

#### **Initial Evaluation**

- Metyrosine (Demser, generic) may be considered medically necessary when the following criteria are met:
  - A. Member is 12 years of age or older; AND
  - B. Medication is prescribed by, or in consultation with, an endocrinologist; AND
  - C. The request is for generic metyrosine; OR
    - 1. Treatment with **generic** metyrosine has been ineffective, not tolerated, or contraindicated; **AND**
  - D. A diagnosis of **pheochromocytoma** when the following are met:
    - Member has a surgical resection planned; AND
      - Treatment with an alpha blocker (e.g., phenoxybenzamine, prazosin, terazosin, doxazosin) in combination with a beta blocker (e.g., propranolol, metoprolol, atenolol) was ineffective, contraindicated, or not tolerated; OR
    - Member has a contraindication to surgery, or has malignant pheochromocytoma;AND
      - i. Treatment with the following has been ineffective, contraindicated, or not tolerated:
        - a. A selective alpha blocker (e.g., doxazosin, terazosin or prazosin); AND
        - b. Generic phenoxybenzamine
- II. Metyrosine is considered <u>investigational</u> when used for all other conditions, including but <u>not</u> limited to:
  - A. Velocardiofacial syndrome-associated psychosis
  - B. Bipolar disorder
  - C. Schizophrenia
  - D. Gilles de la Tourette's syndrome
  - E. Sarcoma

### **Renewal Evaluation**



- I. Member has received a previous prior authorization approval for this agent through this health plan; **AND**
- II. Member is not continuing therapy based off being established on therapy through samples, manufacturer coupons, or otherwise. Initial policy criteria must be met for the member to qualify for renewal evaluation through this health plan; AND
- III. Member requires long-term pharmacologic treatment following surgery or has malignant pheochromocytoma; **AND**
- IV. Treatment with the following has been ineffective, contraindicated, or not tolerated:
  - A. A selective alpha blocker (e.g., doxazosin, terazosin or prazosin); AND
  - B. Generic phenoxybenzamine; AND
- V. Member has exhibited improvement or stability of disease symptoms [e.g., hypertension, diaphoresis, headache, palpitations, tachycardia, syncope, anxiety] while on therapy; **AND**
- VI. The request is for **generic** metyrosine; **OR** 
  - A. Treatment with generic metyrosine has been ineffective, not tolerated, or contraindicated

### **Supporting Evidence**

- I. Pheochromocytoma is a rare neuroendocrine tumor that hypersecrete one or more catecholamines (epinephrine, norepinephrine, and dopamine) and if left untreated, cardiovascular morbidity and mortality are high. Once diagnosed, patients should undergo surgical resection of the pheochromocytoma following appropriate medical preparation. Preop medications are used for volume expansion and to control hypertension and preventing hypertensive crisis during surgery. Patients with undiagnosed pheochromocytomas who undergo surgery for other reasons (and therefore have not undergone preoperative medical therapy), have an increased surgical mortality rate due to lethal hypertensive crises, malignant arrhythmias, and multiorgan failure. No randomized, controlled trials have compared the different approaches, and there is no universally accepted method of preparation for surgery in patients with pheochromocytoma.
- II. Guidelines recommend preoperative combined alpha and beta blockade to prevent perioperative cardiovascular complications. Both selective (e.g. phenoxybenzamine) and non-selective (e.g. doxazosin, terazosin, prazosin) alpha-blockers have been used, there is insufficient evidence to recommend one over the other. After adequate alpha blockade has been achieved, beta blockade is initiated, which typically occurs two to three days preoperatively. Metyrosine can be considered an alternative treatment option in patients who cannot be treated with the typical combined alpha and beta blockade protocol because of intolerance or cardiopulmonary reasons. Preoperative medical treatment is recommended for 7 to 14 days to allow adequate time to normalize blood pressure and heart rate.
- III. Metyrosine is FDA approved for preoperative preparation of patients for surgery, management of patients when surgery is contraindicated, or chronic treatment of patients with malignant pheochromocytoma.
- IV. The recommended initial dose of metyrosine for adults and children 12 years of age or older is 250 mg four times daily. Treatment is dosed based on clinical symptoms and catecholamine excretion and may be increased by 250 to 500 mg every day to a maximum of 4.0 grams per day in divided doses.



- V. There are no curative treatments for metastatic pheochromocytoma, unless the sites of disease are surgically resectable. Even in the metastatic setting standard treatment consists of surgery and palliative care. If all identifiable disease is resectable, including a limited number of distant metastases, surgery can provide occasional long-term remission. If disease is unresectable, surgical debulking will not improve survival; however, it is occasionally indicated for symptom relief. Per UptoDate, selective alpha-1-adrenergic blocking agents (e.g., prazosin, terazosin, or doxazosin) are utilized in many centers or are preferred to phenoxybenzamine when long-term pharmacologic treatment is indicated (e.g., for metastatic pheochromocytoma), due to their more favorable side-effect profiles and lower financial cost.
- VI. Most patients with pheochromocytoma treated with metyrosine experience decreased frequency and severity of hypertensive attacks with their associated headache, nausea, sweating, and tachycardia.
- VII. The maximum biochemical effect usually occurs within two to three days, and the urinary concentration of catecholamines and their metabolites usually returns to pretreatment levels within three to four days after treatment is discontinued. In some patients the total excretion of catecholamines and catecholamine metabolites may be lowered to normal or near normal levels (less than 10 mg/24 hours). In most patients, the duration of treatment has been two to eight weeks, but several patients have received metyrosine for periods of 1 to 10 years. Per the package insert, the total human experience with the drug is quite limited and few patients have been studied long term.

### **Investigational or Not Medically Necessary Uses**

- I. Metyrosine has not been FDA-approved, or sufficiently studied for safety and efficacy for the conditions or settings listed below:
  - A. Velocardiofacial syndrome-associated psychosis
    - Clinical evidence available is limited to case reports. There was a phase 2 trial (N=2) sponsored by Bausch Health (NCT01127503). However, results were not completed as the study was terminated due to enrollment, study-design and execution challenges.
  - B. Bipolar disorder
    - i. Ten patients with psychotic diseases were given metyrosine, up to 4 grams/day. Of the 7 patients with mania, 5 improved while receiving metyrosine and 3 continued to improve after the metyrosine was discontinued. All 3 patients who were being treated for depression became worse and later improved after the metyrosine was discontinued. Further evidence is needed to further evaluate and support this off label use in a space with several treatment options.
  - C. Schizophrenia
    - i. In a double-blind, crossover, placebo study severe schizophrenic symptoms could not be managed by metyrosine (2.75 grams/day). Use in this setting is not supported by available clinical evidence.
  - D. Gilles de la Tourette's syndrome
    - i. Metyrosine in doses of 1750 to 3000 milligrams/day was not an effective treatment for Giles de la Gilles de la Tourette's syndrome. In only 2 out of 6



patients were movements greatly diminished with high doses of metyrosine. Use in this setting is not supported by available clinical evidence.

#### E. Sarcoma

i. Combination therapy with a metyrosine derivative is subject of ongoing trials, currently recruiting, in this setting.

#### References

- 1. Demser [package insert]. Bridgewater, NJ. Valeant Pharmaceuticals International, Inc. December 2017
- 2. Uptodate. Treatment of pheochromocytoma in adults. Updated 04/22/2024.
- 3. Uptodate. Paraganglioma and pheochromocytoma: Management of malignant disease. Updated 02/01/2024.
- 4. Lenders JWM, Duh Q-Y, Eisenhofer G, et al. Pheochromocytoma and paraganglioma: an endocrine society clinical practice guideline. J Clin Endocrinol Metab. 2014;99(6):1915-1942.
- PDQ® Adult Treatment Editorial Board. PDQ Pheochromocytoma and Paraganglioma Treatment. Bethesda, MD: National Cancer Institute. Updated 10/16/2020. Available at: https://www.cancer.gov/types/pheochromocytoma/hp/pheochromocytoma-treatment-pdq. [PMID: 26389312]
- 6. Metyrosine. Micromedex Solutions. Truven Health Analytics, Inc. Ann Arbor, MI. Available at: http://www.micromedexsolutions.com.
- 7. Carandang CG, Scholten MC. Metyrosine in psychosis associated with 22q11.2 deletion syndrome: case report. J Child Adolesc Psychopharmacol. 2007;17(1):115-120.
- 8. Bausch Health Americas, Inc. Metyrosine (Demser®) for the Treatment of Psychotic Disorders in Patients with Velocardiofacial Syndrome. Available from: http://www.clinicaltrials.gov/ct2/show/NCT01127503. NLM identifier: NCT01127503.
- 9. Fishbein L, Del Rivero J, Else T, et al. The North American Neuroendocrine Tumor Society Consensus Guidelines for Surveillance and Management of Metastatic and/or Unresectable Pheochromocytoma and Paraganglioma. Pancreas. 2021;50(4):469-493. doi:10.1097/MPA.000000000001792
- 10. Fassnacht M, Tsagarakis S, Terzolo M, et al. European Society of Endocrinology clinical practice guidelines on the management of adrenal incidentalomas, in collaboration with the European Network for the Study of Adrenal Tumors. Eur J Endocrinol. 2023;189(1):G1-G42. doi:10.1093/ejendo/lvad066

Action and Summary of Changes	Date
Annual review; updated references	06/2024
Added step through generic metyrosine prior to branded Demser	03/2024
Policy created	11/2020



## midostaurin (Rydapt®)



Policy Type: PA/SP Pharmacy Coverage Policy: UMP094

### **Description**

Midostaurin (Rydapt) is an orally administered tyrosine kinase inhibitor (TKI) targeting FLT3 and KIT D816V receptors to induce cell apoptosis.

### **Length of Authorization**

Initial: Six months

Renewal:

i. AML: Cannot be renewed

ii. Systemic mast cell disease: 12 months

### **Quantity limits**

<b>Product Name</b>	Dosage Form	Indication	<b>Quantity Limit</b>
midostaurin (Rydapt)	25 mg capsule	Acute myeloid leukemia, newly diagnosed, FLT3 mutation-positive, in combination with cytarabine/daunorubicin induction and cytarabine consolidation	56 capsules/28 days
		Systemic mast cell disease: aggressive systemic mastocytosis, systemic mastocytosis with hematological neoplasm, mast cell leukemia	224 capsules/28 days

### **Initial Evaluation**

- I. Midostaurin (Rydapt) may be considered medically necessary when the following criteria below are met:
  - A. Member is 18 years of age or older; AND
  - B. Medication is prescribed by, or in consultation with, an oncologist; AND
  - C. A diagnosis of one of the following:
    - 1. Acute myeloid leukemia (AML); AND
      - i. The member has FLT3 mutation-positive AML; AND
      - ii. Will be used in combination with standard cytarabine and daunorubicin induction AND cytarabine consolidate therapy; AND
      - iii. Will not be used with any other oncolytic therapy outside of cytarabine and daunorubicin; **AND**
      - iv. The member has received no prior therapy for AML; OR



### 2. Systemic mast cell disease; AND

- Systemic mast cell disease is characterized by one of the following: aggressive systemic mastocytosis (ASM), systemic mastocytosis with associated hematological neoplasm (SM-AHN), or mast cell leukemia (MCL); AND
- ii. Midostaurin (Rydapt) will not be used in combination with any other oncolytic medication.
- II. Midostaurin (Rydapt) is considered <u>investigational</u> when used for all other conditions, including but <u>not limited to</u>:
  - A. Pediatric leukemia
  - B. Rectal cancer
  - C. Acute myeloid leukemia in absence of FLT3 mutation

### **Renewal Evaluation**

- I. Member has received a previous prior authorization approval for this agent through this health plan: **AND**
- II. Member is not continuing therapy based off being established on therapy through samples, manufacturer coupons, or otherwise. Initial policy criteria must be met for the member to qualify for renewal evaluation through this health plan; AND
- III. Midostaurin (Rydapt) is prescribed by, or in consultation with an oncologist; AND
  - A. For acute myeloid leukemia:
    - a. No renewal, one 6-month (initial) approval per lifetime.
  - B. For systemic mast cell disease;
    - a. Midostaurin (Rydapt) will not be used in combination with any other oncolytic medication; **AND**
    - b. Clinical documentation of response to treatment, such as stabilization or improvement of disease, and absence of unacceptable toxicity from the medication.

### **Supporting Evidence**

- I. Midostaurin (Rydapt) was evaluated in three trials. Trial 1: in combination with chemotherapy in a randomized, double-blind, placebo-controlled trial in adults with FLT3-mutated AML. Subjects received 50 mg twice daily on days 8-21 for up to two cycles, followed by up to 12 months of midostaurin (Rydapt) therapy. Although evaluated for up to one year of therapy, the FDA-approval for midostaurin (Rydapt) indicates combination therapy with cytarabine and daunorubicin for two cycles of induction and four cycles of consolidation for a complete total of six 28-day cycles. The primary outcome was overall survival (OS) which was statistically in favor of midostaurin (Rydapt) [HR 0.77; 95% CI 0.63-0.95, p=0.016]; however, OS data plateaued before reaching the median. Median survival could not be reliably estimated.
- II. Midostaurin (Rydapt) has not been sufficiently evaluated for safety and/or efficacy in combination with any other oncolytic medication outside of cytarabine and daunorubicin in the setting of AML.

- III. In Trial 2, midostaurin (Rydapt) was evaluated in a single-arm, open-label trial in ASM, SM-AHN, and MCL, collectively referred to as advanced SM. The trial included 116 adult subjects that had relapsed or progressed on or after 0-2 prior therapies. The primary outcome was complete remission (CR) plus incomplete remission (ICR) by six cycles via the Valent criteria for ASM and SM-AHN, with twenty-one percent of subjects meeting the primary endpoint (16-38%, depending on the specific type of SM). The median duration of CR+ICR was not reached at time of evaluation, and the median time to CR+ICR was 0.5 months.
- IV. Trial 3 was a single-arm, open-label trial of 26 subjects with advanced SM. By Valent criteria, 10 achieved a response by two cycles that was sustained for at least eight weeks.
- V. Midostaurin (Rydapt) is available in 25 mg capsules to be given as 50 mg twice daily on days 8-21 of each 28-day cycle for a total of six cycles in AML or, given as 100 mg twice daily continuously for SM.

### **Investigational or Not Medically Necessary Uses**

- I. The safety and efficacy of midostaurin (Rydapt) has not been sufficiently established in the following settings:
  - A. Pediatric leukemia
  - B. Rectal cancer
  - C. Acute myeloid leukemia in absence of FLT3 mutation

### References

- 1. Rydapt [Prescribing Information]. East Hanover, NJ. Novartis Pharmaceuticals Corporation. 2017.
- 2. Gotlib J., Kluin-Nelemans HC, George TI, et al. Efficacy and safety of midostaurin in advanced systemic mastocytosis. N Engl J Med. 2016. June 30;374(26): 2530-2541.
- 3. NCCN Clinical Practice Guidelines in Oncology. Acute Myeloid Leukemia. Version 2.2020. Updated September 2019. Available at: <a href="https://www.nccn.org/professionals/physician\_gls/default.aspx">https://www.nccn.org/professionals/physician\_gls/default.aspx</a>
- 4. Stone RM, Mandrekar SJ, Sandfor BL, et al. Midostaurin plus chemotherapy for acute myeloid leukemia with a FLT3 mutation. N Engl J Med. 2017. Aug 3;377(5): 454-464.

Date Created	July 2017
Date Effective	August 2017
Last Updated	November 2019
Last Reviewed	November 2019

Action and Summary of Changes	Date
Prior authorization criteria transitioned to policy. Age requirement added. Clarification of appropriate line of therapy required for approval. Renewal allowance removed for AML and extended to six months for SM.	11/2019





## migalastat (Galafold®)



### Policy Type: PA/SP

### Pharmacy Coverage Policy: UMP096

### Description

Migalastat (Galafold) is a pharmacologic chaperone that binds to and stabilizes specific mutant forms of alfa-galactosidase, thereby facilitating proper trafficking of the enzyme to lysosomes and increasing enzyme activity

### **Length of Authorization**

Initial: Six monthsRenewal: 12 months

### **Quantity limits**

Product Name	Dosage Form	Indication	Quantity Limit
migalastat (Galafold)	123 mg capsule	Fabry disease	15 capsules/30 days

#### **Initial Evaluation**

- I. Migalastat (Galafold) may be considered medically necessary when the following criteria below are met:
  - A. Member is 18 years of age or older; AND
  - B. Medication is prescribed by, or in consultation with an endocrinologist or a specialist in genetics; **AND**
  - C. Medication will not be used in combination with Enzyme Replacement Therapy (ERT); AND
  - D. A diagnosis of **Fabry disease** when the following are met:
    - Documentation of a confirmed diagnosis with mutation of alpha-galactosidase A (alpha-Gal A) gene; AND
    - Documentation that member has a mutation in the gene encoding galactosidase alpha gene (GLA) resulting in a mutant protein that would respond to migalastat (Galafold) (i.e. member has an <u>amenable</u> GLA variant); AND
    - Documentation of the member's baseline value of GL-3 inclusions per kidney interstitial capillary; AND
    - Member does not have an eGFR <30 mL/minute/1.73 m2 OR ESRD requiring dialysis; AND
    - Member is ERT-naïve and is not a candidate for ERT (due to contraindication, etc.); OR
    - **6.** Member is ERT-experienced and not able to continue ERT therapy



- Member has <u>not</u> been established on therapy by the use of free samples, manufacturer coupons, or otherwise; **AND**
- II. Member has received a previous prior authorization approval for this agent; AND
- III. Member does not have an eGFR <30 mL/minute/1.73 m2 OR ESRD requiring dialysis; AND
- IV. Evidence of disease response with treatment as defined by a 50% reduction in GL-3 inclusions per kidney interstitial capillary compared to pre-treatment baseline; **AND**
- V. Documentation by chart notes of disease stability or improvement in clinical symptoms

#### **Supporting Evidence**

- I. Safety and efficacy of migalastat (Galafold) has not been established in pediatric patients.
- II. Eligible patients in the pivotal study (Study 011) had either never received ERT or had not received ERT for at least 6 months. Efficacy and safety of migalastat (Galafold) in combination with ERT is currently in early clinical trial stages.
- III. Migalastat is only suitable for people with specific amenable mutations. Only mutations for which migalastat produced substantial increases in enzyme activity were judged amenable. Migalastat does not work in people with non-amenable mutations. Patients with non-amenable GLA variants within the clinical study had no change from baseline in the primary endpoint of number of GL-3 inclusions per kidney interstitial capillary. Per the package insert, consultation with a clinical genetics professional is strongly recommended in cases where the amenable GLA variant is of uncertain clinical significance or may be benign (not causing Fabry disease). Refer to the table in the package insert listing specific GLA gene variants that are amenable to treatment with migalastat (Galafold) or listed within the following search tool found at: <a href="http://www.fabrygenevariantsearch.com">http://www.fabrygenevariantsearch.com</a>. Additionally, Fabrazyme (ERT) can be used in all variants of Fabry disease for the treatment of both adults and children. Migalastat (Galafold) is only indicated in the subset of adult patients with a confirmed amenable GLA mutation.
- IV. The primary endpoint in Galafold trials was the percentage of patients who had a response (≥50% reduction in the number of globotriaosylceramide inclusions per kidney interstitial capillary) at 6 months. Baseline values are needed as this was the outcome measured used in clinical trials to assess treatment effect.
- V. Use of migalastat (Galafold) is not recommended in patients with severe renal impairment (eGFR <30 mL/minute/1.73 m2) or with ESRD requiring dialysis, these patients were excluded from clinical trials.
- VI. Migalastat (Galafold) has not been demonstrated in clinical trials to have a clinically meaningful benefit in patients with Fabry disease relative to placebo. While one trial concluded it has "comparable" effects on renal function relative to ERT, "comparable" was not well defined and ERT also has limited evidence for efficacy in Fabry disease. The pivotal trial for migalastat (Galafold) failed to meet its primary endpoint and its outcome measure is of unknown significance as the relationship of GL-3 inclusion reduction to specific clinical manifestations of Fabry disease has not been established. Though ERT therapy also assessed GL-3 inclusion reduction and provides low quality evidence, Fabrazyme is not specific to amendable variants and can be used in all variants of Fabry disease for the treatment of both adults and children.

#### References



- 1. Galafold [Prescribing Information]. Cranbury, NJ: Amicus Therapeutics; August 2018.
- 2. UpToDate, Inc. Fabry disease: Clinical features and diagnosis. UpToDate [Online Database]. Waltham, MA. Last updated July 13, 2018. Available from: http://uptodate.com/home/index.html. Accessed September 25, 2018.
- 3. UpToDate, Inc. Fabry disease: Treatment. UpToDate [Online Database]. Waltham, MA. Last updated August 8, 2017. Available from: http://uptodate.com/home/index.html. Accessed September 25, 2018.
- 4. NORD (National Organization for Rare Disorders). Fabry Disease. Available from: https://rarediseases.org/rarediseases/fabry-disease/. Accessed September 25, 2018.
- 5. Ortiz A, Germain DP, Desnick RJ et al. Fabry disease revisited: Management and treatment recommendations for adult patients. Mol Genet Metab. 2018;123:416-27.
- 6. Eng CM, Germain DP, Banikazemi M et al. Fabry disease: Guidelines for the evaluation and management of multiorgan system involvement. Genet Med. 2006;8:539-48.
- 7. ClinicalTrials.gov. Study of the Effects of Oral AT1001 (Migalastat Hydrochloride) in Patients With Fabry Disease. Available from: https://clinicaltrials.gov/ct2/show/NCT00925301. Accessed September 26, 2018.
- 8. Germain DP, Hughes DA, Nicholls K, et al. Treatment of Fabry's Disease with the Pharmacologic Chaperone Migalastat. N Engl J Med. 2016;375(6):545-55.
- 9. Hughes DA, Nicholls K, Shankar SP, et al. Oral pharmacological chaperone migalastat compared with enzyme replacement therapy in Fabry disease: 18-month results from the randomised phase III ATTRACT study. J Med Genet. 2017;54(4):288-296.

Date Created	September 2018
Date Effective	November 2018
Last Updated	November 2019
Last Reviewed	09/2019

Action and Summary of Changes	Date
Specified mutation needed to have a genetically confirmed diagnosis. Added requirement for agent to be prescribed by or in consultation with an endocrinologist or a specialist in genetics.	11/2019



# miglustat (Zavesca®); miglustat (Opfolda™) eliglustat (Cerdelga®) UMP POLICY



Policy Type: PA/SP Pharmacy Coverage Policy: UMP135

# Description

Miglustat (Zavesca, Opfolda, Yargesa) and eliglustat (Cerdelga) are orally administered glucosylceramide synthase inhibitors.

# **Length of Authorization**

Initial: 12 monthsRenewal: 12 months

#### **Quantity Limits**

<b>Product Name</b>	Indication	Dosage Form	Quantity Limit
miglustat (generic)	Mild to moderate type 1 Gaucher disease for whom enzyme replacement therapy is not a therapeutic option	100 mg canculos	90 capsules/30 days
miglustat (Zavesca) miglustat (Yargesa)	Niemann-Pick disease type C (NPC)*	100 mg capsules	180 capsules/30 days
miglustat (Opfolda)	Late-onset Pompe disease (lysosomal acid alpha- glucosidase [GAA] deficiency) weighing ≥40 kg and who are not improving on their current enzyme replacement therapy (ERT)	65 mg capsules	8 capsules/28 days
	Niemann-Pick disease type C (NPC)*		252 capsules/28 days
eliglustat (Cerdelga)	Type 1 Gaucher disease; CYP2D6 extensive metabolizers (EMs) or intermediate metabolizers (IMs)	84 mg capsules	56 capsules/28 days
	Type 1 Gaucher disease; CYP2D6 poor metabolizers (PMs)		28 capsules/28 days

<sup>\*</sup>Off-label use; See appendix below for dosing recommendations

# **Initial Evaluation**

- I. **Miglustat (generic, Zavesca, or Yargesa) or eliglustat (Cerdelga)** may be considered medically necessary when the following criteria are met:
  - A. Member is 18 years of age or older; AND



- B. Medication is prescribed by, or in consultation with, a provider that specializes in the treatment of Gaucher disease (e.g., endocrinologist, geneticist, hematologist, etc.); **AND**
- C. Will not be used in combination with other medications used to treat type 1 Gaucher disease [e.g., imiglucerase (Cerezyme), taliglucerase (Elelyso), velaglucerase (Vpriv), other agents listed in this policy, etc.]; AND
- D. A diagnosis of **type 1 Gaucher disease** when the following are met:
  - 1. Diagnosis is confirmed by **one** of the following:
    - i. Deficiency of glucocerebrosidase (acid  $\beta$ -glucosidase) enzyme activity in peripheral blood leukocytes or cultured fibroblasts; **OR**
    - ii. Genetic testing confirming mutation in glucocerebrosidase (GBA) gene; AND
  - 2. The request is for generic miglustat or brand miglustat (Zavesca) or branded generic miglustat (Yargesa); **AND** 
    - Treatment with <u>one</u> enzyme replacement therapy (ERT) [e.g., imiglucerase (Cerezyme), taliglucerase (Elelyso), velaglucerase (Vpriv)] has been ineffective, contraindicated, or not tolerated; AND
    - ii. If the request is for brand miglustat (Zavesca), the member has an intolerance or contraindication to generic miglustat\*; **OR**
  - 3. The request is for eliglustat (Cerdelga); AND
    - The member has undergone CYP2D6 genotyping by an FDA-cleared test and is classified as one of the following: [Note: eliglustat (Cerdelga) is not indicated for ultra-rapid metabolizers]
      - a. Poor Metabolizer (PM); OR
      - b. Intermediate Metabolizer (IM); OR
      - c. Extensive Metabolizer; OR
- E. Medication is prescribed by, or in consultation with, a provider that specializes in the treatment of Niemann-Pick disease type C (e.g., neurologist, geneticist, endocrinologist, etc.); **AND**
- F. Body surface area (BSA in m<sup>2</sup>) or height (cm) and weight (kg) is documented; **AND**
- G. A diagnosis of **Niemann-Pick disease type C** when the following are met:
  - 1. The diagnosis is established by a genetic test showing biallelic pathogenic variants in either the NPC1 gene or NPC2 gene; **OR** 
    - Presence of a mutation in one allele AND either a positive filipin-staining or elevated cholestane triol/oxysterols (>2x the upper limit of normal); AND
  - 2. Member has one or more neurological symptom(s) of Niemann-Pick disease type C (e.g., loss of motor function, swallowing, and speech and cognitive impairment, etc.); **AND**
  - 3. Member can walk independently or with assistance; AND
  - 4. Documentation that treatment with brand Opfolda\* has not been tolerated or is contraindicated.

- II. Miglustat (Opfolda) may be considered medically necessary when the following criteria are met:
  - A. Member is 18 years of age or older; AND



<sup>\*</sup>Please note: medications notated with an asterisk may require additional review

- B. Medication is prescribed by, or in consultation with, a provider that specializes in the treatment of Pompe disease (e.g., neurologist, geneticist, pulmonologist, etc.); **AND**
- C. Medication will not be used in combination with any other enzyme replacement therapies [i.e., alglucosidase-alfa (Lumizyme), avalglucosidase-alfa (Nexviazyme)]; **AND**
- D. A diagnosis of late-onset Pompe disease [Acid Alpha-Glucosidase (GAA) deficiency] when the following are met:
  - 1. Diagnosis is confirmed by one of the following:
    - i. Enzyme assay showing a deficiency of acid alpha-glucosidase (GAA) activity in the blood, skin, or muscle; **OR**
    - ii. Detection of biallelic pathogenic variants in the GAA gene by molecular genetic testing; **AND**
  - 2. Attestation member has an actual body weight of at least 40 kilograms; AND
  - 3. Documentation of baseline values for percent predicted forced vital capacity (FVC) and/or 6-minute walk test (6MWT); AND
  - 4. Treatment with enzyme replacement therapy [i.e., alglucosidase-alfa (Lumizyme), avalglucosidase-alfa (Nexviazyme) has been ineffective or not tolerated; **AND**
  - Medication will be used in combination with cipaglucosidase alfa-atga (Pombiliti);OR
- E. Medication is prescribed by, or in consultation with, a provider that specializes in the treatment of Niemann-Pick disease type C (e.g., neurologist, geneticist, endocrinologist, etc.); **AND**
- F. Body surface area (BSA in m<sup>2</sup>) or height (cm) and weight (kg) is documented; AND
- G. A diagnosis of **Niemann-Pick disease type C** when the following are met:
  - 1. The diagnosis is established by a genetic test showing biallelic pathogenic variants in either the NPC1 gene or NPC2 gene; **OR** 
    - i. Presence of a mutation in one allele AND either a positive filipin-staining or elevated cholestane triol/oxysterols (>2x the upper limit of normal); AND
  - 2.Member has one or more neurological symptom(s) of Niemann-Pick disease type C (e.g., loss of motor function, swallowing, and speech and cognitive impairment, etc.); AND
- H. Member can walk independently or with assistance
- III. Miglustat (Zavesca, Opfolda, Yergesa), and/or eliglustat (Cerdelga) are considered <u>investigational</u> when used for all other conditions, including but <u>not limited to</u>:
  - A. Type 3 Gaucher disease
  - B. Gangliosidases (GM1 and GM2)
  - C. Cystic Fibrosis
  - D. Infantile Pompe Disease
  - E. HIV Infection
  - F. Tay-Sachs Disease
  - G. Sandhoff Disease



#### **Renewal Evaluation**

- I. Member has received a previous prior authorization approval for this agent through this health plan or has been established on therapy from a previous health plan; **AND**
- II. Member is not continuing therapy based off being established on therapy through samples, manufacturer coupons, or otherwise. Initial policy criteria must be met for the member to qualify for renewal evaluation through this health plan; AND
  - A. For a diagnosis of type 1 Gaucher disease:
    - 1. Miglustat (Zavesca) or eliglustat (Cerdelga) will not be used in combination with other medications used for the treatment of type 1 Gaucher disease (i.e. will be used as monotherapy); AND
    - 2. Member has exhibited improvement or stability of disease manifestations [e.g., improvements in mean liver volume and/or spleen volumes, changes in hemoglobin levels and platelet count, etc.] and/or symptoms [e.g., fatigue, bleeding episodes, bruising, bone pain, etc.]; **OR**
  - B. For a diagnosis of late-onset Pompe disease [Acid Alpha-Glucosidase (GAA) deficiency; AND
    - Medication will not be used in combination with any other enzyme replacement therapies [i.e., alglucosidase-alfa (Lumizyme), avalglucosidase-alfa (Nexviazyme)];
    - Medication will be used in combination with cipaglucosidase alfa-atga (Pombiliti);
       AND
    - 3. Member has exhibited improvement or stability of disease manifestations [e.g., improvements in 6MWT, FVC, etc.]
  - C. For a diagnosis of **Niemann-Pick disease type C (NPC):** 
    - 1. Body surface area (BSA in m<sup>2</sup>) or height (cm) and weight (kg) is documented; AND
    - 2. Member has experienced benefit from treatment defined as disease stabilization or slowed disease progression and treatment provides clinical benefit to the member (e.g., improvement in gait, sitting, stance, speech, fine motor skills, etc.)

# **Supporting Evidence**

#### **Gaucher Disease**

I. Miglustat (Zavesca) obtained FDA approval for treatment of type 1 Gaucher disease in 2003 based on the result of two open-label, uncontrolled studies and one randomized, open-label, active-controlled study. In the uncontrolled open-label trials, patients experienced a significant mean reduction in liver and spleen volume from baseline and non-significant change in platelet counts and hemoglobin concentration. These results were maintained or further decreased during the extension period of both trials. In the randomized, active-controlled study, patients were randomized to receive miglustat (Zavesca) alone, imiglucerase (Cerezyme) alone, or miglustat (Zavesca) in combination with imiglucerase (Cerezyme). There were no significant differences between the groups for mean absolute changes in liver and spleen volume and hemoglobin concentration. However, there was a significant reduction in platelet counts between the miglustat (Zavesca) and imiglucerase (Cerezyme) monotherapy groups. During the open-label extension period, all patients were transitioned to miglustat (Zavesca) monotherapy



- and no significant changes liver volume, spleen volume, or hemoglobin concentration were observed.
- II. Eliglustat (Cerdelga) obtained FDA approval for treatment of type 1 Gaucher disease under priority review in 2014 based on the results of one randomized, double-blind, placebo-controlled study in treatment naïve patients and one randomized, open-label, active-controlled, non-inferiority study in patients transitioning from enzyme replacement therapy.
- III. A randomized, double-blind, placebo-controlled trial investigated eliglustat (Cerdelga) against placebo in type 1 Gaucher disease treatment naive patients. The results showed a statistically significant improvement in percentage change in spleen volume and liver volume, absolute change in hemoglobin level, and percentage change in platelet count from baseline to nine months compared to placebo. During the open label extension phase, improvements in spleen and liver volume, hemoglobin level, and platelet count continued through the two-year trial duration and through four years in a separate uncontrolled trial.
- IV. A randomized, open-label, active-controlled, non-inferiority study evaluated eliglustat (Cerdelga) versus imiglucerase in patients who were previously treated with enzyme replacement therapy. The primary composite endpoint required stability in all four component domains (hemoglobin level, platelet count, liver volume and spleen volume) based on changes between baseline and 12 months according to pre-specified thresholds of change. Eliglustat (Cerdelga) met the criteria to be declared non-inferior to imiglucerase in maintaining patient stability. During the open-label extension phase, patients continued to show stability, as previously defined in the initial 12 months of the trial, at two years of treatment.
- V. Patients enrolled in the studies for miglustat (Zavesca) and eliglustat (Cerdelga) were 18 and older. The safety and/or efficacy of use in pediatric and adolescent patients has not been evaluated.
- VI. Miglustat (Zavesca) and eliglustat (Cerdelga) have largely been studied as monotherapy, with the exception of one treatment arm in a single study involving miglustat (Zavesca). Long-term safety and efficacy of either agent used in combination with enzyme replacement therapy, or other agents used to treat type 1 Gaucher disease has not been evaluated.
- VII. Gaucher disease is a rare autosomal recessive lysosomal storage disorder (LCD) that is caused by mutations in the glucocerebrosidase enzyme (*GBA*) and/or deficiency of the enzyme glucocerebrosidase. Diagnosis of Gaucher disease type 1 should be confirmed by a physician specializing in the treatment of Gaucher disease via blood tests to confirm deficiency of the glucocerebrosidase enzyme (acid β-glucosidase) in peripheral leukocytes or cultured fibroblasts or genetic testing to confirm mutation in *GBA* prior. Treatment is not necessary for all patients with Gaucher disease type 1, as some patients are asymptomatic. However, treatment is generally lifelong for symptomatic patients once treatment is initiated.
- VIII. According to recent guidelines, treatment with enzyme replacement therapy (ERT) remains first-line treatment for type 1 Gaucher disease and is delivered intravenously. Miglustat (Zavesca) is a second line oral treatment indicated when ERT is no longer accepted by the patient or cannot be tolerated. Eliglustat (Cerdelga) may be used as a first-line treatment alternative to ERT.
- IX. Miglustat (Zavesca) is commonly discontinued due to adverse effects including diarrhea (observed in over 85% of patients during clinical trials), weight loss (~65%), tremor and peripheral neuropathy. Eliglustat (Cerdelga) is generally better tolerated with the most common



- adverse events comprising of arthralgia (45%), back pain (12%), fatigue (14%) and headache (13 to 40%).
- X. Miglustat (Zavesca) is contraindicated in women who are or may become pregnant. Providers should discuss the risks of teratogenicity when administered to women of reproductive potential.
- XI. Eliglustat (Cerdelga) was found to be heavily affected by a patient's CYP2D6 metabolizer status and therefore requires CYP2D6 genotyping before prescribing. Recommended dosing differs between poor metabolizers and intermediate/extensive metabolizers. Eliglustat (Cerdelga) is not recommended for ultra-rapid metabolizers due to difficulty obtaining reliable blood levels of the drug. Concurrent use of strong CYP2D6 inhibitors (e.g., bupropion, fluoxetine, paroxetine, quinidine, etc.) is not recommended and these agents should be discontinued prior to initiating therapy with eliglustat (Cerdelga).

#### **Late-onset Pompe Disease**

- I. Pompe disease (acid alpha-glucosidase deficiency) is characterized by the accumulation of glycogen within the lysosomes of all tissues. The defect in the lysosomal GAA enzyme affects lysosomal-mediated degradation of glycogenesis. Therapies for Pompe disease aim to mimic the GAA enzyme [i.e., enzyme replacement therapy (ERT)].
- II. Pompe disease manifests in one of two forms: infantile-onset disease, also known as classic disease which presents within the first few months of life, or late-onset disease which can present at any age. The course of late-onset disease is variable and progresses differently for each individual patient ranging from asymptomatic to severe progressive myopathy. In late-onset Pompe disease, the primary clinical finding is skeletal myopathy, with a more protracted course leading to respiratory failure. Adults may also progress with progressive, proximal weakness in a limb-girdle distribution which impacts the ability to walk. This weakness can affect the diaphragm leading to respiratory insufficiency early in the course of disease. In untreated patients with late-onset disease, the estimated five-year survival rate from the time of diagnosis was 95 percent and dropped to 40 percent at 30 years post-diagnosis.
- III. GAA deficiency can be confirmed via enzyme assay from the blood, skin, or muscle. Additionally, pathogenic variants of the GAA gene can be identified via molecular genetic testing. The late-onset form of GAA deficiency should be suspected in children and adults with progressive proximal weakness in a limb-girdle distribution. Additionally, the forced vital capacity (FVC) on pulmonary function testing typically is reduced substantially in adults. GAA enzyme activity can be measured in white blood cells or dried blood spots. Though gene sequencing is the preferred test to confirm the diagnosis since it is routinely available, is less invasive, may provide genotype-phenotype information, and may help predict cross-reactive immunologic material (CRIM) status (amount of residual endogenous GAA production) in some cases. The finding of two pathogenic variants in trans in the GAA gene is considered confirmatory.
- IV. Miglustat (Opfolda) in combination with cipaglucosidase alfa-atga (Pombiliti) was FDA approved in 2023 for the treatment of adults living with late-onset Pompe disease (LOPD) weighing ≥40 kg and who are not improving on their current enzyme replacement therapy (ERT). The combination has not been approved for use as a front-line ERT. Miglustat (Opfolda) is to be administered approximately one hour before the intravenous (IV) administration of cipaglucosidase alfa-atga (Pombiliti). As cipaglucosidase alfa-atga (Pombiliti) is an IV infusion it is coverable under the medical benefit.

- V. The combination acts together by joint mechanisms. Cipaglucosidase alfa-atga (Pombiliti) is a recombinant human GAA enzyme (rhGAA) designed for increased uptake into muscle cells. Once in the cell, cipaglucosidase alfa-atga (Pombiliti) can be properly processed into its most active and mature form to break down glycogen. Miglustat (Opfolda) is an enzyme stabilizer designed to stabilize the enzyme in the blood. Miglustat (Opfolda) itself is not an ERT, its use as an enzyme stabilizer has not been studied in combination with other ERT therapies [i.e., alglucosidase-alfa (Lumizyme), avalglucosidase-alfa (Nexviazyme)].
- VI. Cipaglucosidase alfa-atga (Pombiliti) and miglustat (Opfolda) are not FDA approved for the treatment of those under the age of 18 or for those less than 40 kilograms. Given the complexities of the treatment of Pompe disease treatment under the care of a specialist is required (e.g., neurologist, geneticist, pulmonologist, etc.).
- VII. Miglustat (Opfolda) in combination with cipaglucosidase alfa-atga (Pombiliti) was approved based on the result of a phase III, randomized, double-blind, parallel-group trial. Miglustat (Opfolda) in combination with cipaglucosidase alfa-atga (Pombiliti) was studied against alglucosidase-alfa plus placebo. Both regimens were administered in blinded dosage forms every two weeks. Both ERT-experienced and ERT-naïve patients were included. All patients were required to have a sitting forced vital capacity (FVC) of at least 30% of the predicted value for healthy adults and to have performed two valid 6-min walk tests (both 6-min walk test screening values had to be ≥75 m and ≤90% of the predicted value for healthy adults).
- VIII. In the overall population, at week 52, mean change from baseline in 6MWD was 20.8 m (SE 4.6) in the cipaglucosidase alfa (Pombiliti) plus miglustat (Opfolda) group versus 7.2 m (6.6) in the alglucosidase alfa plus placebo group using last observation carried forward (between-group difference 13.6 m [95% CI –2·8 to 29.9]); however, the difference did not reach statistical significance (trial was powered for superiority). The relationship of this improvement in 6MTD is only an indirect measure as compared to other marketed products as the result was not statistically significant. The change from baseline at week 52 for FVC was measured as -0.9% in the treatment group as compared to -4.0% in the comparator group. While there are numerical differences between the treatment groups, statistical analyses of secondary endpoints were not performed as the primary endpoint did not achieve statistical significance. As such, numerical comparisons may be made, but the applicability of these results should be used with caution.
- IX. Twelve serious adverse events occurred in eight patients in the cipaglucosidase alfa plus miglustat group; only one event (anaphylaxis) was deemed related to study drug. One serious adverse event (stroke) occurred in the alglucosidase alfa plus placebo group, which was deemed unrelated to study drug. Common adverse effects included fall (29% vs 39%), headache (24% vs 24%), nasopharyngitis (22% vs 8%), myalgia (16% vs 13%), and arthralgia (15% vs 13%) in the cipaglucosidase alfa (Pombiliti) + miglustat (Opfolda) and alglucosidase alfa + placebo groups respectively.

### Niemann-Pick disease type C (NPC)

X. Niemann-Pick disease type C (NPC) is a rare, inherited lysosomal storage disorder characterized by the abnormal accumulation of cholesterol and other lipids in the cells. These genetic mutations impair the intracellular trafficking of lipids, leading to progressive neurological and hepatic dysfunction. Biomarker profile genetic testing identifying two alleles with known disease-causing mutations in either NPC1 or NPC2 gene confirms the diagnosis of NPC, and is the most reliable way to confirm the diagnosis of NPC. As a neurodegenerative disease with a

very heterogeneous presentation, symptoms typically appear in childhood and can include developmental delay, ataxia, seizures, and progressive liver enlargement, with later stages often involving cognitive decline, motor impairment, and difficulty swallowing. The age of onset of neurological symptoms predicts the severity of the disease and determines life expectancy. The prevalence of NPC is estimated to be approximately 1 in 100,000 to 150,000 live births, and it is estimated that there are 900 people in the United States with NPC. The spectrum of NPC ranges from a neonatal rapidly progressive fatal disorder to an adult-onset chronic neurodegenerative disease. The late-infantile and juvenile-onset forms account for the majority of NPC cases. Across all phenotypes, the median age of death is 13 years most often due to respiratory failure.

- XI. Therapeutic management of NPC primarily focuses on symptom management and slowing disease progression, as there is no cure. Supportive therapies, such as physical and occupational therapy, anti-seizure medications, and interventions to manage liver complications, are often recommended to address specific symptoms. Early diagnosis and intervention are crucial for improving the quality of life and prolonging survival, but the overall prognosis remains poor, particularly in later stages of the disease. Regular monitoring and a multidisciplinary care approach are essential to optimize treatment and manage complications.
- XII. Miglustat has been approved in the European Union, Canada, and Japan and is considered a standard of care for treating progressive neurological complications in NPC. Niemann-Pick Type C Guidelines Working Group and the International Niemann-Pick Disease Alliance 2018 consensus clinical management guidelines for Niemann-Pick disease type C, recommend miglustat (Yargesa, Zavesca, Opfolda), as an effective and recommended treatment option in the management of existing neurologic manifestations of NPC in children and adults who exhibit symptoms of neurological decline (Strength of recommendation: 2; Level of evidence: C). Data from a randomized, controlled trial and a retrospective, observational cohort study support the use of miglustat in the treatment of NPC disease in adults and children 12 years and older. Clinical evidence suggests that miglustat can help slow the progression of the disease, particularly in patients with moderate symptoms or in the early stages of the disease, though it does not cure NPC or reverse damage. The drug may be beneficial in delaying neurological deterioration, with effects noted on motor and cognitive functions. Administered orally, miglustat's dosage depends on the patient's age and weight, with treatment often beginning in early childhood for those with signs of neurological involvement. However, common side effects, including gastrointestinal issues such as diarrhea, nausea, and weight loss require careful monitoring. Dose adjustments are often necessary to manage these side effects. Despite miglustat's position as a standard of care, there has been no significant change in the survival of patients with NPC.
- XIII. From the 2018 International NPC guidelines, "miglustat therapy is not appropriate for patients who have profound neurological disease, which, in the opinion of the attending physician, would make it difficult to assess for any improvements with therapy. Such symptoms may include but are not limited to:
  - a. Profound dementia resulting in the need for 24 h care
  - b. Inability to ambulate without a wheelchair
  - c. Complete lack of verbal communication
  - d. Swallowing difficulties profound enough to require tube feeding through a percutaneous gastrostomy..."

Additionally, the guidelines do not recommend miglustat therapy in the following situations: patients who are pre-symptomatic or only have spleen/liver enlargement, patients with another



- life-threatening illness with estimated life span less than 1 year (Strength of recommendation: 2; Level of evidence: C).
- XIV. As of September 2014, there are two FDA-approved therapies for NPC: arimoclomol (Miplyffa) and levacetylleucine (Agneursa). Arimoclomol (Miplyffa) is an orally administered capsule that was studied and is indicated for use in combination with miglustat for the treatment of neurological manifestations of NPC in adult and pediatric patients two years of age and older and weigh >8kg. Levacetylleucine (Agneursa) is available as orally dosed unit packets given three times daily to treat neurological manifestations of NPC in adults and pediatric patients weighing ≥15 kg. Although the FDA label does not mandate the concurrent administration of miglustat with levacetylleucine (Agneursa), it is probable that healthcare providers will choose to continue miglustat therapy when prescribing levacetylleucine (Agneursa) as a majority of participants in the pivotal clinical trial were on concomitant miglustat (85%). There are limited data to determine the efficacy of arimoclomol (Miplyffa) without miglustat. Both trial inclusion criteria required the participants to have one or more neurological symptoms) of NPC (e.g., loss of motor function, swallowing, and speech and cognitive impairment, etc.). Both treatments are backed by a single small, relatively short randomized clinical trial, with each demonstrating a statistically significant but modest difference in the primary outcome. However, even a 1- to 2point difference on each scale can lead to a meaningful improvement in a patient's quality of life.
- XV. Arimoclomol (Miplyffa) and levacetylleucine (Aqneursa) have distinct mechanisms of action, although the exact ways in which they produce clinical effects in NPC are not fully understood. There is currently no evidence to support a synergistic effect, additive benefits, or assess safety when arimoclomol (Miplyffa) and levacetylleucine (Aqneursa) are used combination.
- XVI. There is a lack of head-to-head trials showing superior safety or efficacy comparing the different formulations of miglustat (generic, Opfolda, Yargesa, Zavesca). Given the known safety, established efficacy, and cost-effectiveness, Opfolda formulation requires to be tried and failed first. Generic miglustat, brand Yargesa and Zavesca are 6 8 times more costly than Opfolda, without any evidence of improved clinical efficacy or safety. Opfolda is available in 65-mg capsules, which may not allow for exact dosing (195 mg vs. 200 mg); however, given the dosing discrepancy (~2.5%), it is anticipated that the minor difference has a similar and/or negligible clinical impact.

# **Investigational or Not Medically Necessary Uses**

- I. Miglustat (Opfolda, Yargesa, Zavesca) and/or eliglustat (Cerdelga) have not been FDA-approved, or sufficiently studied for safety and efficacy for the conditions or settings listed below:
  - A. Type 3 Gaucher disease
  - B. Gangliosidases (GM1 and GM2)
  - C. Cystic Fibrosis
  - D. Infantile Onset Pompe Disease
  - E. HIV Infection
  - F. Tay-Sachs Disease
  - G. Sandhoff Disease

# **Appendix**

I. While not FDA-approved, miglustat dosing is based on the doses studied in clinical trials/compendia and dose approved in the European Union for NPC. Miglustat use requires

careful monitoring for side effects and regular treatment adjustments to optimize patient outcomes. Some forms of miglustat (Opfolda) are available in 65-mg capsules, therefore certain treatment regimens may not allow for exact dosing. *Please refer to updated clinical compendia for dosing recommendations*.

Table 1. Off-label dosing for miglustat based on clinical compendia				
Patient population	BSA	Miglustat dose		
	BSA ≤0.47 m2	100 mg once daily		
	BSA >0.47 to 0.73 m2	100 mg 2 times daily		
<12 years of age	BSA >0.73 to 0.88 m2	100 mg 3 times daily		
	BSA >0.88 to 1.25 m2	200 mg 2 times daily		
	BSA >1.25 m2	200 mg 3 times daily		
>12 years of age and older	-	200 mg 3 times daily		

II. BSA (m<sup>2</sup>) = 
$$\sqrt{\frac{\text{height (cm) x weight (kg)}}{3600}}$$

#### References

- 1. Stirnemann J, Belmatoug N, Camou F, et al. A Review of Gaucher Disease Pathophysiology, Clinical Presentation and Treatments. *Int. J. Mol. Sci.* 2017, 18, 441; doi: 10.3390/ijms18020441
- 2. Gary SE, Ryan E, et al. Recent advances in the diagnosis and management of Gaucher disease. *Expert Rev Endocrinol Metab*. 2018 March; 13(2):107-118. Doi:10.1080/17446651.2018.1445524.
- 3. Wang RY, Bodamer OA, et al. Lysosomal storage diseases: Diagnostic confirmation and management of presymptomatic individuals. ACMG Standards and Guidelines. *Genetics in Medicine*. 2011 May; 13(5).
- 4. Miglustat [Prescribing Information]. Actelion Pharmaceuticals US, Inc. South San Francisco, CA. November 2017.
- 5. Eliglustat [Prescribing Information]. Genzyme Ireland, Ltd.: Waterford, Ireland. August 2018.
- 6. Safety and efficacy of cipaglucosidase alfa plus miglustat versus alglucosidase alfa plus placebo in late-onset Pompe disease (PROPEL): an international, randomised, double-blind, parallel-group, phase 3 trial Schoser B, Roberts M, Byrne BJ, et al. Safety and efficacy of cipaglucosidase alfa plus miglustat versus alglucosidase alfa plus placebo in late-onset Pompe disease (PROPEL): an international, randomised, double-blind, parallel-group, phase 3 trial [published correction appears in Lancet Neurol. 2023 Oct;22(10):e11]. Lancet Neurol. 2021;20(12):1027-1037.
- 7. Schoser B, Kishnani PS, Bratkovic D, et al. 104-week efficacy and safety of cipaglucosidase alfa plus miglustat in adults with late-onset Pompe disease: a phase III open-label extension study (ATB200-07). J Neurol. 2024;271(5):2810-2823.
- 8. Opfolda [Prescribing Information]. Amicus Therapeutics US, LLC. Philadelphia, PA. September 2023.
- 9. Pombiliti [Prescribing Information]. Amicus Therapeutics US, LLC. Philadelphia, PA. September 2023.
- 10. Miglustat [Prescribing Information]. Actelion Pharmaceuticals US, Inc. South San Francisco, CA. November 2017.
- 11. Opfolda [Prescribing Information]. Amicus Therapeutics US, LLC. Philadelphia, PA. September 2023.
- 12. Geberhiwot T, Moro A, Dardis A, et al. Consensus clinical management guidelines for Niemann-Pick disease type C. *Orphanet J Rare Dis.* 2018;13(1):50.
- 13. Burton BK, et al. Estimating the prevalence of Niemann-Pick disease type C (NPC) in the United States. *Mol Genet Metab.* 2021;134(1-2):182–187.
- 14. Cortina-Borja M, et al. Annual severity increment score as a tool for stratifying patients with Niemann-Pick disease type C and for recruitment to clinical trials. *Orphanet J Rare Dis.* 2018;13(1):143.
- 15. Mengel E, et al. Efficacy and safety of arimoclomol in Niemann-Pick disease type C: results from a double-blind, randomized, placebo-controlled, multinational phase 2/3 trial of a novel treatment. *J Inheri Metab Dis.* 2021;44(6):1463–1480.
- 16. Patterson MC, et al. Validation of the 5-domain Niemann-Pick type C clinical severity scale. *Orphanet J Rare Dis*. 2021;16(79):1–9.
- 17. Bremova-Ertl T, Ramaswami U, Brands M, et al. Trial of N -Acetyl- I -Leucine in Niemann–Pick Disease Type C. N Engl J Med. 2024;390(5):421-431.
- 18. Martakis K, et al. Long-term findings of N-acetyl-L-leucine for Niemann-Pick disease type C. *Neuropediatrics*. 2024;55(S01):S1–S25.



# **Related Policies**

Policies listed below may be related to the current policy. Related policies are identified based on similar indications, similar mechanisms of action, and/or if a drug in this policy is also referenced in the related policy.

Policy Name									Disease state		
arimoclomol (Mi	olyffa™)	and le	evace	tylleuci	ne (Ad	qneurs	a™) Pol	licy	Niemann-Pick diseas	e type C	

Action and Summary of Changes	Date
Updated criteria to include a path to coverage for miglustat in Niemann Pick type C (NPC). Removed NPC from Experimental and Investigational section. Updated appendix, supporting evidence, references, and related policies.	02/2025
Updated criteria to include Miglustat (Opfolda) in combination with cipaglucosidase alfa-atga (Pombiliti) for the treatment of late-onset Pompe disease. Updated E/I criteria from Pompe disease to include the infantile-onset subtype of Pompe disease specifically. Updated formatting of the supporting evidence.	06/2024
Transitioned criteria to new policy format and combined previous miglustat and eliglustat criteria into one policy and added the following requirements: age 18 and older, prescribed by or in consultation with specialist, used as monotherapy and diagnosis confirmed by genetic and/or blood testing	11/2020
Miglustat (Zavesca) criteria created	05/2018
Eliglustat (Cerdelga) criteria created	11/2014



# Migraine Abortive Therapies, Quantity Exception UMP POLICY



# Policy Type: QE

# Pharmacy Coverage Policy: UMP160

# **Description**

Migraine abortive therapies, or acute treatments, include triptans, CGRP antagonists, and lasmiditan (Reyvow) which is a selective serotonin agonist.

# **Length of Authorization**

Initial: 12 monthsRenewal: 12 months

# **Quantity Limits**

Product Name	Dosage Form	Quantity Limit	Quantity Exception	
almotrintan	6.25 mg tablet	9 tablets/30 days	20 tablets/30 days	
almotriptan	12.5 mg tablet	12 tablets/30 days	20 tablets/30 days	
almotriptan (Axert)	12.5 mg tablet	12 tablets/30 days	20 tablets/30 days	
olotrintan	20 mg tablet	0 tablets /20 days	20 tablets/30 days	
eletriptan	40 mg tablet	9 tablets/30 days	20 tablets/30 days	
olotrintan (Polnay)	20 mg tablet	9 tablets/30 days	20 tablets/20 days	
eletriptan (Relpax)	40 mg tablet	9 tablets/30 days	20 tablets/30 days	
frovatriptan	2.5 mg tablet	9 tablets/30 days	27 tablets/30 days	
frovatriptan (Frova)	2.5 mg tablet	9 tablets/30 days	27 tablets/30 days	
naratrintan	1 mg tablet	0 tablets /20 days	20 to blots /20 dovs	
naratriptan	2.5 mg tablet	9 tablets/30 days	20 tablets/30 days	
naratriptan	1 mg tablet	O tablets /20 days	20 tablets/20 days	
(Amerge)	2.5 mg tablet	9 tablets/30 days	20 tablets/30 days	
	5 mg tablet		30 tablets/30 days	
rizatrintan	5 mg ODT	12 tablets/20 days		
rizatriptan	10 mg tablet	12 tablets/30 days		
	10 mg ODT			
rizatrintan (Mayalt)	5 mg tablet	12 tablets/20 days	20 tablets/20 days	
rizatriptan (Maxalt)	10 mg tablet	12 tablets/30 days	30 tablets/30 days	
rizatriptan (Maxalt-MLT)	10 mg tablet	12 tablets/30 days	30 tablets/30 days	
	25 mg tablet			
sumatriptan (oral)	50 mg tablet	9 tablets/30 days	20 tablets/30 days	
	100 mg tablet			
	25 mg tablet			
sumatriptan	50 mg tablet	9 tablets/30 days	20 tablets/30 days	
(Imitrex) (oral)	100 mg tablet			
sumatriptan/ naproxen (oral)	85-500 mg tablet	9 tablets/30 days	20 tablets/30 days	
sumatriptan/	85-500 mg tablet	9 tablets/30 days	20 tablets/30 days	



naproxen (Treximet) (oral)			
sumatriptan (nasal)	5 mg spray 20 mg spray	6 doses (1 box)/30 days	18 doses (3 boxes)/30 days
sumatriptan (Imitrex) (nasal)	5 mg spray 20 mg spray	6 doses (1 box)/30 days	18 doses (3 boxes)/30 days
sumatriptan (Onzetra Xsail) (nasal)	11 mg powder	16 nosepieces (1 kit/8 doses)/30 days	32 nosepieces (2 kits/16 doses)/30 days
sumatriptan (Tosymra) (nasal)	10 mg spray	6 doses (1 box)/30 days	18 doses (3 boxes)/30 days
sumatriptan (SQ)	4 mg/0.5 mL 6 mg/0.5mL	4 mL (4 kits, 8 doses)/30 days	8 mL (8 kits, 16 doses)/30 days
sumatriptan (Imitrex) (SQ)	4 mg/0.5 mL Kit 6 mg/0.5 mL solution	4 mL (4 kits, 8 doses)/30 days	8 mL (8 kits, 16 doses)/30 days
sumatriptan (Imitrex Statdose) (SQ)	4 mg/0.5 mL solution 6 mg/0.5 mL refill 6mg/0.5 ML system	4 mL (4 kits, 8 doses)/30 days	8 mL (8 kits, 16 doses)/30 days
sumatriptan (Zembrace Symtouch) (SQ)	3 mg/0.5 mL solution	4 mL (4 kits, 8 doses)/30 days	8 mL (8 kits, 16 doses)/30 days
zolmitriptan (oral)	2.5 mg tablet 5 mg tablet 2.5 mg ODT 5 mg ODT	9 tablets/30 days	20 tablets/30 days
zolmitriptan (Zomig/ZMT) (oral)	2.5 mg tablet 5mg tablet 2.5 mg ODT 5 mg ODT	9 tablets/30 days	20 tablets/30 days
zolmitriptan (Zomig) (nasal)	2.5 mg spray 5 mg spray	6 doses/30 days	18 doses (3 boxes)/30 days
lasmiditan (Reyvow)	50 mg tablet	4 tablets/30 days	8 tablets/30 days
	100 mg tablet	8 tablets/30 days	16 tablets/30 days
ubrogepant	50 mg tablet	10 tablets/30 days	16 tablets/30 days
(Ubrelvy)	100 mg tablet	10 tablets/30 days	32 tablets/30 days
celecoxib (Elyxyb)	120 MG/4.8ML oral solution	43.2 mL (9 doses)/30 days	56.4 mL (18 doses)/30 days
diclofenac potassium (Cambia)	50 mg packet	9 packets/30 days	18 packets/30 days
zavegepant (Zavzpret) (nasal)	10mg spray	6 doses/30 days	12 doses/30 days
ergotamine (Ergomar) (SL tab)	2 mg sublingual tablet	12 tablets/30 days	20 tablets/30 days

#### **Initial Evaluation**

- I. A quantity exception may be considered medically necessary when the following criteria below are met:
  - A. Member has tried and failed prophylactic therapy with at least <u>one</u> agent listed in <u>EACH</u> of the <u>three groups</u> (these specific agents required). Please note, if a group is contraindicated, a trial and failure of three remaining agent is required:
    - 1. Group 1: propranolol, metoprolol, atenolol, timolol, nadolol
    - 2. Group 2: amitriptyline, venlafaxine
    - 3. Group 3: topiramate, sodium valproate, divalproex sodium; AND
  - B. The member has tried each of the prophylactic therapies for at least <u>three months</u>, or did not tolerate therapy with an adequate trial; **AND**
  - C. Provider attestation that medication overuse headache has been ruled out as the cause or contributor to the member's migraines.
- II. Triptans, lasmiditan (Reyvow), and ubrogepant (Ubrelvy) are considered <u>investigational</u> when used for all other conditions, including but <u>not limited to</u>:
  - A. Migraine prophylaxis

#### **Renewal Evaluation**

- I. Member has exhibited improvement or stability of disease symptoms (e.g., reduction in migraine symptom severity, duration, etc.) with the quantity previously allowed; **AND**
- II. Provider attestation that the member is being monitored for medication overuse headache and the requested therapy is not causing or adding to medication overuse headache; **AND**
- III. Provider attestation that the member is still in need of the quantity being requested and the member stockpiling is not occurring.

### **Supporting Evidence**

- I. This policy aims to ensure appropriate use of prescription abortive migraine therapies, limit overuse, occurrence of rebound headache, and direct members to migraine prevention therapy when appropriate.
- II. Triptans have an established safety and efficacy profile for the abortive treatment of migraine; however, overuse of these therapies may result in exacerbation of migraine (i.e., medication overuse headache). Medication overuse headache (MOH) may occur with other therapies for abortive migraine treatment including, but not limited to: acetaminophen, NSAIDS, opioids, and ergot derivatives. After lifestyle modifications, non-pharmacologic therapies, and avoidance of triggers have been employed, pharmacologic therapy may be necessary. Triptans are the mainstay of therapy and are recommended as first-line treatment by governing bodies and treatment guidelines such as American Academy of Neurology, American Family Physician, and American Headache Society. Avoidance of MOH may be employed by using triptans less than two days per week on average, and package inserts for many triptan therapies recommend using less than 10 days per month. Prior to use of this frequency of triptans, prophylactic therapy for prevention of migraine may be warranted. Triptans are not indicated for the continual prophylactic treatment of migraine.

- III. As of March 2020, MOH had not been noted for CGRP-antagonists or ubrogepant (Ubrelvy); however, long term safety data in treating more than 15 or eight migraines per month, respectively, has not been evaluated. These therapies are not indicated for prevention of migraine. For ubrogepant (Ubrelvy) the daily maximum dose is 200 mg.
- IV. Lasmiditan (Reyvow) has warnings for MOH in the prescribing information. The label indicates treatment of more than four migraine days per months has not been evaluated and treating 10 or more migraines per month with this or other abortive migraine therapies may contribute to worsening of migraines. The daily maximum dose is 200 mg per day.
- V. The agents listed in the policy are recommended by guidelines with Level A and B recommendations (i.e., efficacious or probably efficacious). There is no available evidence, or evidence to suggest against, use of any other agent not in the list above (e.g., gabapentin, nortriptyline, calcium channel blockers, SSRIs). These agents should not be considered for an adequate trial of prophylactic therapy given the negative or no evidence.
- VI. Guidelines label a "treatment success" with prophylactic therapy as a 50% reduction in migraine after three months. Additionally, some agents take one-to-three months to show efficacy. If the prophylactic therapy has not been trialed for three months, the trial is not considered adequate for prophylactic efficacy; however, many migraine sufferers are unable to tolerate the recommended prophylactic therapies.
- VII. The quantity limits are based on maximum daily dose, as recommended per the FDA, as well as treating with migraine therapies ten or less days per month, package size considerations as well as safety of therapies contained in this policy.

# **Investigational or Not Medically Necessary Uses**

I. Triptans, lasmiditan (Reyvow), and ubrogepant (Ubrelvy) have not been FDA-approved, or sufficiently studied for safety and efficacy for migraine prophylaxis.

#### References

- 1. Oregon Health & Sciences University (OHSU). Drug Class Review on Triptans Final Report Update 3. November 2005
- 2. Eras M., Gursoy AE., Prophylactic treatment of migraine. Noro Psikiyatr Ars. 2013;50(1):30-35.
- 3. Miller S. The acute and preventative treatment of episodic migraine. Ann Indian Acad Neurol. 2012;15(1):33-39.
- 4. Modi S., Lowder D. Medications for migraine prophylaxis. Am Fam Physician. 2006;73(1):72-78.
- 5. Silberstein S., Tfelt-Hansen P., Dodick DW., et al. Guidelines for controlled trials of prophylactic treatment of chronic migraine in adults. Cephalalgia. 2008;28:484-495.
- 6. Lenz R., Bonafede M., Maiese B., et al. Prophylaxis and acute medication treatment patters in migraine patient initiating migraine prophylactic therapy. Amer Acad Neurol. 2016;86(1):206.
- 7. Marmura MJ, Silberstein SD, Schwedt TJ. The acute treatment of migraine in adults: the American Headache Society evidence assessment of migraine pharmacotherapies. Headache. 2015;55(1):3-20.
- 8. Gilmore G., Geffen D., Michael M., et al. Treatment of acute migraine headaches. Am Fam Physician. 2011;83(3):271-280.
- 9. Ubrelvy [Prescribing Information]. Allergan. Madison, NJ. 2019.
- 10. Reyvow [Prescribing Information]. Eli Lilly. Indianapolis, IN. 2020.

Action and Summary of Changes	Date
Added ergotamine (Ergomar) (SL tab) to the policy	02/2025
Updated Ubrelvy 50mg and 100mg quantity limit to 10 per 30 days	07/2024
Updated wording on sumatriptan (Onzetra Xsail) (nasal) quantity limit for clarity	01/2024

Added zavegepant (Zavzpret) nasal spray and respective quantity limits	06/2023
Added in celecoxib (Elyxyb) oral solution and Cambia oral packets and respective quantity limits	12/2021
Removed Nurtec from current policy as this was moved to Aimovig, Emgality, Ajovy/CGRP policy instead	04/2021
Corrected quantity limit for Nurtec to reflect manufacturer guidance and allowance of 8/30 or 16/30	07/2020
New FDA-approved migraine therapies added to policy: lasmiditan (Reyvow), ubrogepant (Ubrelvy), rimegepant (Nurtec ODT).	04/2020
Prior authorization criteria transitioned to policy format. Addition of requirement to rule out medication overuse headache, inclusion of new agents and removal of obsolete products.	12/2019
Update to delete step therapy questions to align with current processes, created tables for QLL, changed question on prophylactic therapy options to fit with current evidence and guidelines, added duration of therapy question to ensure appropriate trial of prophylactic therapy, updated agent chart.	05/2018
Updated with clinical note regarding pediatric strength of Treximet.	10/2016
Updated with Onzentra Xsail.	05/2016
Reviewed and Updated: validated and updated product availability and quantity limit lists. Criteria updated to include trial of three therapeutic categories, removal of questions on daily triptan use and specialty provider.	01/2016
Previous Reviews	08/2014,
	01/2013,
	08/2012,
	04/2012
Policy created	09/2011



# miltefosine (Impavido®)



Policy Type: PA/SP Pharmacy Coverage Policy: UMP097

#### **Description**

Miltefosine (Impavido) is an orally administered antileishmanial medication that induces apoptosis-like cell death and stops the growth of specific *Leishmania* species.

# **Length of Authorization**

Initial: 28 days

Renewal: No renewal

#### **Quantity limits**

Product Name	Dosage Form	Indication	Quantity Limit
		Visceral leishmaniasis	
miltefosine (Impavido)	50 mg capsules	Cutaneous leishmaniasis	30 to 44 kg: 56 capsules/28 days OR ≥ 45 kg: 84 capsules/28ays
		Mucosal leishmaniasis	

#### **Initial Evaluation**

- I. Miltefosine (Impavido) may be considered medically necessary when the following criteria below are met:
  - A. Member is 12 years of age or older; AND
  - B. Member weighs at least 30 kg (66 lbs); AND
  - C. Medication is prescribed by, or in consultation with an infectious disease specialist; AND
  - D. A diagnosis of one of the following:
    - 1. Visceral leishmaniasis due to Leishmania donovani; OR
    - 2. Cutaneous leishmaniasis due to the following: *Leishmania braziliensis, Leishmania guyanensis*, or *Leishmania panamensis*; **OR**
    - 3. Mucosal leishmaniasis due to Leishmania braziliensis; AND
  - E. Laboratory confirmation of leishmaniasis species were identified following **ONE** of the recommended tests provided by the Centers for Disease Control and Prevention (CDC) listed here:
    - 1. Stained slides (using tissue from biopsy specimens, impression smears or dermal scrapings)
    - 2. Culture medium
    - 3. Polymerase chain reaction (PCR)
    - 4. Serologic testing (e.g., rK39 Rapid Test); AND
  - F. For the diagnosis of <u>visceral leishmaniasis</u>, treatment with liposomal amphotericin B (Ambisome) has been ineffective, contraindicated, or not tolerated.



- II. Miltefosine (Impavido) is considered <u>not medically necessary</u> when criteria above are not met and/or when used for:
  - A. The treatment of leishmaniasis outside of the visceral/cutaneous/mucosal settings, and not due to the species associated with visceral/cutaneous/mucosal leishmaniasis.

# **Supporting Evidence**

- Miltefosine (Impavido) is FDA-approved in the adolescents and adults ≥ 12 years and older weighing ≥ 30 kg (66lbs).
- II. For the treatment of visceral leishmaniasis, the safety and efficacy was studied in one randomized, open-label, active-controlled (amphotericin B) trial in Bihar, India. The final cure rates for miltefosine (Impavido) and amphotericin B were 94% and 97%, respectively. Final cure was defined as initial cure at end of therapy plus absence of signs and symptoms of visceral leishmaniasis at six months follow up.
- III. For the treatment of cutaneous leishmaniasis, the safety and efficacy was studied in a placebo controlled study in Colombia, Guatemala and Brazil. The finally cure rates at 95% CI with P-value <0.0001 were reported:
  - A. Colombia: 82% miltefosine (Impavido) vs 30% placebo
  - B. Guatemala: 48% miltefosine (Impavido) vs 20% placebo
  - C. Brazil: 76.3% miltefosine (Impavido), placebo was not reported.
- IV. For the treatment of mucosal leishmaniasis, the safety and efficacy was studied in a single-arm study in Bolivia that included 79 patients. At the end of therapy, reported at 12 months, 49 patients (62%) had complete resolution of edema, erythema, infiltration, and erosion from the involved mucosal sites.
- V. The CDC has specific guidelines for leishmaniasis confirmation test. They can be found here: <a href="https://www.cdc.gov/parasites/leishmaniasis/resources/pdf/cdc diagnosis guide leishmaniasis">https://www.cdc.gov/parasites/leishmaniasis/resources/pdf/cdc diagnosis guide leishmaniasis</a> <a href="https://www.cdc.gov/parasites/leishmaniasis/resources/pdf/cdc diagnosis guide leishmaniasis/2016.pdf">https://www.cdc.gov/parasites/leishmaniasis/resources/pdf/cdc diagnosis guide leishmaniasis/resources/pdf/cdc diagnosis guide leishmaniasis/2016.pdf</a>.

# **Investigational or Not Medically Necessary Uses**

- I. The treatment of leishmaniasis outside of the visceral/cutaneous/mucosal settings, and not due to the species associated with visceral/cutaneous/mucosal leishmaniasis.
  - A. There is limited evidence to suggest the safety and efficacy of miltefosine (Impavido) outside of the FDA approved leishmaniasis settings and the specific species accordingly.

#### References

- 1. Impavido [Prescribing Information]. Wilmington, DE: Paladin Therapeutics, Inc. March 2014.
- 2. Centers for Disease Control and Prevention. Diagnosis and Treatment of Leishmaniasis: Clinical Practice Guidelines by the Infectious Disease Society (IDSA) and the American Society of Tropical Medicine and Hygiene (ASTMH). October 2018. Available at: https://www.cdc.gov/parasites/leishmaniasis/health\_professionals/index.html#dx



Date Created	April 2016
Date Effective	August 2016
Last Updated	October 2019
Last Reviewed	4/2016, 10/2019

Action and Summary of Changes	Date
Transitioned criteria into policy with the following additions: supporting evidence, investigational section and CDC diagnostic recommendations.	10/2019



# mitapivat (Pyrukynd®)



Policy Type: PA/SP Pharmacy Coverage Policy: UMP255

# **Description**

Mitapivat (Pyrukynd) is an orally administered pyruvate kinase activator.

# **Length of Authorization**

Initial: Three monthsRenewal: 12 months

# **Quantity Limits**

Product Name	Indication	Dosage Form	Quantity Limit
	Hemolytic anemia in patients with pyruvate kinase deficiency	5 mg tablets	
		20 mg tablets	56 tablets/28 days
mitapivat (Pyrukynd)		50 mg tablets	
		5 mg tablet taper pack	7 tablets/7 days*
		20 mg and 5 mg taper pack	14 tablets/14 days*
		50 mg and 20 mg taper	14 tablets/14 days*
		pack	14 tablets/ 14 days

<sup>\*</sup>In patients established on treatment and are discontinuing treatment, one fill of one of the taper packs will be allowed.

#### **Initial Evaluation**

- I. Mitapivat (Pyrukynd) may be considered medically necessary when the following criteria are met:
  - A. Member is 18 years of age or older; AND
  - B. Medication is prescribed by a hematologist; AND
  - C. A diagnosis of pyruvate kinase deficiency (PKD) when the following are met:
    - 1. Provider attestation to all of the following;
      - Diagnosis is confirmed via genetic testing (documentation of results required); AND
      - ii. Presence of two mutant alleles in the PKLR gene; AND
      - iii. At least one missense mutation (i.e., presence of two non-missense mutations does not qualify for therapy); **AND**
      - iv. Member is NOT homozygous for the R479H mutation; AND
    - 2. Hemoglobin level is less than 10 mg/dL, measured within the past three months; **AND**
    - Documentation of baseline hemoglobin level (for renewal assessment); AND
    - 4. Member has symptoms of hemolytic anemia (e.g., fatigue, weakness, dizziness, jaundice) that negatively impact quality of life; **AND**
    - 5. The member has been regularly transfused or transfusion-dependent for at least 12 months (e.g., five or more blood transfusions over the past year); **OR**



- i. The member is unable to tolerate blood transfusions and/or is not a candidate for blood transfusions. Documentation of rationale required.
- II. Mitapivat (Pyrukynd) is considered <u>not medically necessary</u> when criteria above are not met and/or when used for:
  - A. Patients with pyruvate kinase deficiency that have two non-missense mutations or are homozygous for R479H mutation.
  - B. Hemolytic anemia in patients with PKD that do not have symptoms or symptoms severe enough to impact quality of life.
- III. Mitapivat (Pyrukynd) is considered <u>investigational</u> when used for all other conditions, including but not limited to:
  - A. Pediatric patients with PKD
  - B. Sickle cell disease
  - C. Thalassemia

#### **Renewal Evaluation**

- I. Member has received a previous prior authorization approval for this agent through this health plan or has been established on therapy from a previous health plan; **AND**
- II. Member is not continuing therapy based off being established on therapy through samples, manufacturer coupons, or otherwise. If they have, initial policy criteria must be met for the member to qualify for renewal evaluation through this health plan; **AND**
- III. Documentation that hemoglobin level (measured within the past three months) has increased compared to baseline; **AND**
- IV. Documentation that the member's symptoms have improved compared to baseline.

# **Supporting Evidence**

- I. Mitapivat (Pyrukynd) is a pyruvate kinase (PK) activator for hemolytic anemia in adults with PKD. Safety and efficacy have not been established in pediatrics, but ongoing clinical trials are evaluating. Evidence for use is limited to a small adult-only population; it is unknown if the results are applicable to pediatrics. Pediatrics utilizing mitapivat (Pyrukynd) are best monitored under a clinical trial setting until therapy is FDA-approved for patients under the age of 18.
- II. Individuals with PKD have two PKLR gene mutations, either homozygous for a single mutation or compound heterozygotes for two different mutations. Individuals with one mutation are generally not affected by PKD symptoms and do not require treatment. Mitapivat (Pyrukynd) has not been evaluated and has unknown clinical value in this population.
- III. Diagnostics for PKD include biochemical measurement of red blood cell PK activity, and genetic testing. PKD is rare and may be misdiagnosed. Additionally, in clinical trials patients homozygous for R479H or those with two non-missense mutations did not respond to treatment. Thus, genetic testing is required to determine appropriate diagnosis with responsive mutations prior to coverage consideration. Agios Pharmaceuticals Inc. offers a complimentary genetic test.

Washington State Rx Services is administered by

- Biochemical testing (e.g., PK activity, etc.) is insufficient to determine a diagnosis of PKD, and does not provide present mutations. Given the genetic, symptomatic, and management complexities of this condition, prescription by a specialist provider is required.
- IV. PKD management is based on symptom severity, which varies between patients even when Hb levels are comparable. When patients are experiencing symptoms that impact quality of life (QOL), supportive management/treatment may be warranted. Management strategies include:
  - Blood transfusions, often coupled with iron chelation therapy to prevent iron overload.
  - Splenectomy, which may reduce transfusion burden and improve symptoms; however, is not curative. Optimal timing of splenectomy is between 5-18 years of age given risks.
  - Folic acid may be administered in those with a deficiency.
- V. The National Cancer Institute classified anemia into five grades: Grade 1 (mild): hemoglobin (Hb) of 10 g/dL to the lower limit of normal for member age and gender, Grade 2 (moderate): Hb between 8-10 g/dL, Grade 3 (severe), Grade 4 (life-threatening), and Grade 5 is death. Mitapivat (Pyrukynd) was evaluated in patients with a Hb of 10 g/dL or less (i.e., at least moderate anemia), and this is the patient population expected to have symptoms that negatively impact QOL. Unmanaged patients with Hb above 10 g/dL are near normal levels and unlikely require treatment. A Hb level measured within the past three months is required to ensure treatment is appropriate. Documentation of baseline Hb is required upon initiation to determine objective therapeutic effect upon renewal. Not all patients in clinical trials responded to treatment. Additionally, documented symptom response is required given that PKD is managed/treated on the basis of symptoms and not target Hb levels, especially as positive long-term impact on the disease has not been demonstrated for this therapy. In absence of patient-reported symptom improvement, use of mitapivat (Pyrukynd) should not be continued.
- VI. Mitapivat (Pyrukynd) was evaluated in two Phase 3 trials. Objective hematopoiesis measures and subjective patient reported outcomes (PROs) were evaluated. The Pyruvate Kinase Deficiency Diary (PKDD) and the Pyruvate Kinase Deficiency Impact assessment (PKDIA) measure daily signs of symptoms of PKD and impact on daily social and physical activities, respectively. Meaningful changes are predicted to be 5-8 points for PKDD and 6-10 points for PKDIA.
  - ACTIVATE-T: Single-arm trial, over 24 weeks in regularly transfused patients (≥ 6/year). Baseline Hb: 9.1 g/dL. Outcomes: proportion of patients with transfusion response (33% reduction in transfusion burden), transfusion-free patients, and those achieving a normal Hb. Nine patients (33%) met transfusion response, 6 (22%) became transfusion-free, and 3 (11%) achieved normal Hb levels. Although not powered or evaluated for significance, the average PKDD average score decreased by -2.4 points (baseline was 51.9), and the PKDIA score decreased by -9.1 on average (baseline 52.6).
  - ACTIVATE: An open-label, placebo-controlled trial over 12 weeks in patients not regularly transfused (≤ 4/year). Baseline Hb was 8.5-8.6 g/dL. Outcomes: Hb response (Hb change of ≥ 1.5 g/dL), and PROs. Hb response was seen in 16 (40%) of patients on mitapivat (Pyrukynd) vs. no patients in the placebo group, and the average change in Hb was +1.7 g/dL compared to -0.1 g/dL for the placebo group, both of which were statistically and clinically significant. The PKDD score at week 24 had decreased by 5.16 points on average compared to baseline for mitapivat (Pyrukynd) which was statistically significant over placebo. The PKDIA scores reached statistical superiority over placebo but did not meet clinically relevant thresholds.

- VII. In ACTIVATE, serious adverse events (AE) occurred in 10% of patients on mitapivat (Pyrukynd), including atrial fibrillation, gastroenteritis, rib fracture, musculoskeletal pain. Common AE that occurred in at least 5% of patients and higher than placebo included decrease estrone (56%) and decreased estradiol (12%) in males only, increased urate, back pain, arthralgia, dyslipidemia, gastroenteritis, hot flush, oropharyngeal pain, hypertension, arrhythmia, breast discomfort, constipation, dry mouth and paresthesia. Around 155 patients have been treated with mitapivat (Pyrukynd) to date; thus, the full safety profile is likely not well understood.
- VIII. Transfusions may place a high burden on patients. In the ASH publication, Management of Pyruvate Kinase Deficiency in Children and Adults (Grace, Barcellini, 2020), regularly transfused patients are those that receive six or more transfusions per year, where those that are not regularly transfused are those that have received four or fewer. Mitapivat (Pyrukynd) has shown to increase Hb levels and reduce transfusion burden, likely providing clinical value in those that have a high-transfusion burden, need treatment but are unable to tolerate transfusions (e.g., previous immune or hemolytic transfusion reaction), or where risks of transfusion outweigh the benefits. Long term implications on patient-perceived burden of disease, improved survival, positive impacts on bone mineral density, prevention of iron overload, etc. have not been shown. Furthermore, very few patients in the clinical trials were able to become transfusionfree. It is likely that transfusions will need to be continued in some capacity for most patients even after starting mitapivat (Pyrukynd). Mitapivat (Pyrukynd) has questionable value over transfusions in those that could be managed with transfusions intermittently. In the not regularly transfused population, improvement in markers of hemolysis and Hb were seen; however Hb level is not strongly correlated with symptom severity and thus need for treatment. The PKDD diary assessment met the minimally important clinical change; however, PKDIA scores, which measure QOL and physical functioning, did not meet clinically meaningful thresholds. In summary, mitapivat (Pyrukynd) may be a valuable therapy in those that are not candidates for current management strategies or where transfusion-burden is high. Therapy is determined as medically necessary in those beyond the definition of not regularly transfused (i.e., those eligible are those with five or more transfusions over the past year).
- IX. In clinical trials, increases in Hb occurred rapidly in responders, with average increases in Hb by week eight of therapy. The max dose will be reached by the start of the third month; thus, a three-month initial duration of approval is sufficient to determine treatment response. Thereafter, Hb level within the past three months is required to confirm continued treatment benefit. In clinical trials not all patients responded to therapy or responded long-term. In the long-term extension trial, duration of response up to 19.5 months occurred in some patients, but many patients do not have extended duration of response. When subjective response or objective Hb response lapse, therapy should be discontinued.

#### **Investigational or Not Medically Necessary Uses**

- I. Mitapivat (Pyrukynd) is considered not medically necessary:
  - A. For patients with pyruvate kinase deficiency that have two non-missense mutations or are homozygous for R479H mutation. In a Phase 2, DRIVE-PK study of mitapivat (Pyrukynd) patients with these mutational characteristics were non-responders. Thus, the pivotal Phase 3 trials excluded these patients from enrollment.

- B. For patients that are not experiencing symptoms severe enough to impact QOL. Decision to treat in PKD is based on symptom severity, rather than objective markers (e.g., Hb). The currently known value of mitapivat (Pyrukynd) is to improve symptoms of disease by increasing Hb. There are no data to show an impact on long-term outcomes of disease.
- II. Mitapivat (Pyrukynd) has not been FDA-approved, or sufficiently studied for safety and efficacy for the conditions or settings listed below. Clinical trials are underway to investigate:
  - A. Pediatric patients with PKD
  - B. Sickle cell disease
  - C. Thalassemia

#### **References**

- 1. Grace RF, Rose C, Layton DM, et al. Safety and efficacy of mitapivat in pyruvate kinase deficiency. New England Journal of Medicine. 2019;381(10):933-944.
- 2. Pyrukynd [Prescribing Information]. Agios Pharmaceuticals Inc. Cambridge, MA. February 2022.
- 3. Agios Pharmaceuticals, Inc. A Phase 3, Randomized, Double-Blind, Placebo-Controlled Study to Evaluate the Efficacy and Safety of Ag-348 in Not Regularly Transfused Adult Subjects with Pyruvate Kinase Deficiency. clinicaltrials.gov; 2020.
- 4. Agios Pharmaceuticals, Inc. An Open-Label Study to Evaluate the Efficacy and Safety of Ag-348 in Regularly Transfused Adult Subjects with Pyruvate Kinase (Pk) Deficiency. clinicaltrials.gov; 2021.
- 5. Grace RF, Barcellini W. Management of pyruvate kinase deficiency in children and adults. Blood. 2020;136(11):1241-1249.

#### **Related Policies**

There are no related policies.

Action and Summary of Changes	
Policy created	05/2022



# mobocertinib (Exkivity™)



Policy Type: PA/SP Pharmacy Coverage Policy: UMP242

Split Fill Management\*

# **Description**

mobocertinib (Exkivity) is an orally administered EGFR tyrosine kinase inhibitor.

# **Length of Authorization**

N/A

### **Quantity Limits**

<b>Product Name</b>	Dosage Form	Indication	Quantity Limit
mobocertinib (Exkivity)	40 mg capsules	Metastatic non-small-cell lung cancer with exon 20 insertion mutation after progression on platinum-based chemotherapy	120 capsules/30 days

#### **Initial Evaluation**

 Mobocertinib (Exkivity) is considered <u>not medically necessary</u> when used for all other conditions, including but not limited to non-small cell lung cancer (NSCLC).

#### **Renewal Evaluation**

I. N/A

#### **Supporting Evidence**

- I. Mobocertinib (Exkivity) is an oral EGFR tyrosine kinase inhibitor (TKI) that is being evaluated for exon 20 insertion mutant-positive NSCLC (EGFRex20ins-NSCLC) in those that have had disease progression on platinum-based chemotherapy. This specific type of NSCLC is thought to account for 2-3% of NSCLC cases annually, and is more commonly seen in those that do not have a smoking history.
- II. Mobocertinib (Exkivity) is the second therapy specifically FDA-approved for EGFRex20ins-NSCLC. Amivantamab-vmjw (Rybrevant), an IV human antibody, was FDA-approved in May 2021. Approval was based off of the Phase 1 CHYRSALIS trial, a single-arm, open-label trial in 81 patients that previously progressed on platinum chemotherapy.
- III. Platinum-based chemotherapy is utilized first-line for this condition, and is considered standard of care. Mobocertinib (Exkivity) is the first TKI specifically FDA-approved for this mutation. Other EGFR TKIs (e.g., osimertinib [Tagrisso]) have been used in this setting off-label; however, most cases of EGFRex20ins-NSCLC are resistant to those therapies.
- IV. Interim results of the Phase 1/2 trial are being used to support accelerated FDA-approval.

  Mobocertinib (Exkivity) was granted Priority Review, as well as Breakthrough Therapy, Fast



Track and Orphan Drug designations. Continued approval may be contingent upon verification and description of clinical benefit in confirmatory trials. Continued Phase 2, as well as Phase 3 trials are underway to assess safety and efficacy. Both of these therapies are expected to be utilized in the second-line treatment setting; however, given expected preference for the targeted indication — use in the first-line setting may appeal to patients and providers. Mobocertinib (Exkivity) is being evaluated in a Phase 3, open-label trial versus platinum-based chemotherapy in patients with advanced or metastatic EGFRex20ins-NSCLC. Per ClinicalTrials.gov, the study is recruiting; however, there have been potential pauses in recruitment due to futility analyses.

- V. Mobocertinib (Exkivity) is being evaluated in a Phase 1/2, single-arm, open-label trial in 114 patients with metastatic EGFRex20ins-NSCLC that were previously treated with platinum chemotherapy. Interim results showed an overall response rate (ORR). Other trial outcomes include duration of response (DoR), and progression-free survival (PFS). The quality of the evidence is low given the open-label and single-arm trial design, and small sample size. True medication efficacy is unknown due to the observational nature of the data. Additionally, the endpoints evaluated have not been correlated with meaningful outcomes such as improved survival or quality of life. The results are similar to those seen for amivantamab-vmjw (Rybrevant). Use of this therapy in any treatment setting is considered experimental and investigational at this time given the unknown clinical benefit and ongoing clinical trials to evaluate safety and efficacy.
- VI. The safety profile is based on the 114 patients that have received therapy to date. Treatment related adverse events (AE) occurred in 99% of patients. Common AE: diarrhea 91%, rash (45%), paronychia (38%), decreased appetite (35%), nausea (34%), dry skin (31%), vomiting (30%), increased creatinine (25%), stomatitis (24%), pruritus (21%). Grade 3-4 AE occurred in 47% and 49% of patients were documented to have serious AE. Dose reduction due to AE occurred in 25% of patients, and AE leading to treatment discontinued occurred in 17% of patients. One patient experienced cardiac failure, a TRAE leading to death. Given the observational nature of the data in a small population, the severity and extent of AE that are due to the drug versus the disease are unknown at this time.
- VII. NCCN guidelines for advanced or metastatic EGFRex20ins-NSCLC recommend platinum-based combination chemotherapy for first-line treatment, this is a Category 1 recommendation. Mobocertinib (Exkivity) and amivantamab-vmjw (Rybrevant) have been added as subsequent therapy options (Category 2A recommendation). The recommendations are specific to patients with an ECOG score 0-2, and for those with PS 3-4, best supportive care is recommended (Category 2A recommendation). Clinical trials are highly encouraged for all settings. ASCO provides similar recommendations for platinum-based combination chemotherapy in the first-line setting; however, have not been updated to include the targeted therapies. Guidelines do not recommend conventional EGFR TKIs for this mutation, and ASCO recommends platinum chemotherapy after progression on a conventional EGFR TKI if one was utilized.
- VIII. Due to lack of conclusive clinical data to direct a path to curative therapies, NCCN guidelines for NSCLC notes that the best management for any patient with cancer is in a clinical trial setting, and participation in trial is especially encouraged. Patients participating in clinical trials receive regular care, often at leading health care facilities with experts in the field while participating in important medical research and further advancements in treatment, with close safety monitoring and follow-up. Participation in a clinical trial remains the most favorable treatment option for patients with advanced NSCLC.

#### **Investigational or Not Medically Necessary Uses**

I. Mobocertinib (Exkivity) is being withdrawn from the market based on the outcome of the Phase 3 EXCLAIM-2 confirmatory trial in the setting of metastatic non-small-cell lung cancer with exon 20 insertion mutation after progression on platinum-based chemotherapy which did not meet its primary endpoint and thus did not fulfill the confirmatory data requirements of the Accelerated Approval granted by the U.S. FDA nor the conditional marketing approvals granted in other countries. Takeda is working with the FDA towards the withdrawal of Exkivity from the U.S. market and will also withdrawal Exkivity globally where approved.

#### References

- Riely GJ, Neal JW, Camidge DR, et al. Activity and safety of mobocertinib (TAK-788) in previously treated nonsmall cell lung cancer with egfr exon 20 insertion mutations from a phase I/II trial. Cancer Discov. 2021;11(7):1688-1699.
- National Comprehensive Cancer Network. Clinical Practice Guidelines in Oncology, Non-Small Cell Lung cancer. V6.2021. Updated September 30,2021. Accessed October 6, 2021. Available at: <a href="https://www.nccn.org/guidelines/guidelines-detail?category=1&id=1450">https://www.nccn.org/guidelines/guidelines-detail?category=1&id=1450</a>
- 3. Hanna NH, Robinson AG, Temin S, et al. Therapy for stage iv non-small-cell lung cancer with driver alterations: ASCO and OH (CCO) joint guideline update. J Clin Oncol. 2021;39(9):1040-1091.
- 4. Rybrevant [Prescribing Information]. Janssen Pharmaceuticals. Horsham, PA. May 2021.
- 5. American Cancer Society. Treatment non-small cell lung cancer. Accessed August 23, 2021. https://www.cancer.org/cancer/lung-cancer/treating-non-small-cell.html.

Action and Summary of Changes		
Updated from E/I to not medically necessary following withdrawal from U.S. market	02/2024	
Policy created	11/2021	

<sup>\*</sup> The Moda Split Fill program is a physician-centric, patient engagement program intended to provide enhanced patient and physician support while accomplishing the goals of minimizing waste and avoiding incremental healthcare costs due to medication intolerance and unexpected change or termination of therapy regimen. Under the Split Fill program, the identified medications are programmed for fills of up to a 14 or 15-day supply for the duration of the first three months (86 or 90 days) of therapy. This program affords additional interactions with a specialty pharmacist, allowing more frequent assessments of side effects and barriers to adherence. Each fill is administered at half of the member cost-share, thereby reducing the economic burden if they must discontinue therapy mid-month.



# momelotinib (Ojjaara™)



Policy Type: PA/SP Pharmacy Coverage Policy: UMP287

# **Description**

Momelotinib (Ojjaara) is an orally administered inhibitor of Janus Associated Kinase (JAK1 and JAK2) and Activin Type I receptor (ACVR1).

# **Length of Authorization**

Initial: Six monthsRenewal: 12 months

#### **Quantity Limits**

Product Name	Indication	Dosage Form	Quantity Limit
m am alatinih	Intermediate or high-risk	200 mg tablets	
momelotinib	myelofibrosis with anemia	150 mg tablets	30 tablets/30 days
(Ojjaara)		100 mg tablets	

#### **Initial Evaluation**

- I. Momelotinib (Ojjaara) may be considered medically necessary when the following criteria are met:
  - A. Member is 18 years of age or older; AND
  - B. Medication is prescribed by, or in consultation with an oncologist, or hematologist; AND
  - C. Medication will not be used in combination with another JAK inhibitor [e.g., ruxolitinib (Jakafi), fedratinib (Inrebic), pacritinib (Vonjo)]; **AND**
  - D. A diagnosis of **myelofibrosis** (MF; including primary MF, post-polycythemia vera MF, or post-essential thrombocythemia MF) when the following are met:
    - Member's condition is classified as intermediate (Int-1, Int-2) or high-risk myelofibrosis; AND
    - Member is not a candidate for allogeneic hematopoietic cell transplant (HCT);
       AND
    - 3. Provider attests that the member has significant splenomegaly (increased spleen volume or size); **AND**
    - 4. Documentation of pre-treatment platelet counts showing that the member has a platelet count greater than or equal to  $50 \times 10^9$  /L; **AND**
    - Member has significant symptomatic anemia (defined as hemoglobin (Hgb) less than 10 g/dL); AND
    - 6. Treatment with a first-line JAK inhibitor [e.g., ruxolitinib (Jakafi), fedratinib (Inrebic)] led to the development of anemia (defined as hemoglobin (Hgb) less than 10 g/dL); **OR** 
      - i. Treatment with a different JAK inhibitor [e.g., ruxolitinib (Jakafi), fedratinib (Inrebic)] has been deemed inappropriate due to pre-existing anemia (Hgb < 10 g/dL) prior to the initiation of therapy</li>



- II. Momelotinib (Ojjaara) is considered <u>investigational</u> when used for all other conditions, including but not limited to:
  - A. Low-risk myelofibrosis
  - B. Polycythemia vera
  - C. Essential thrombocythemia
  - D. Anemia correction in the setting of chronic kidney disease (CKD)
  - E. Anemia correction in the setting of MDS or any other hematological condition
  - F. Graft versus host disease
  - G. Lymphoproliferative neoplasms
  - H. Solid tumors (e.g., prostate, colorectal, lung)
  - I. Acute myeloid leukemia (AML)

#### **Renewal Evaluation**

- I. Member has received a previous prior authorization approval for this agent through this health plan or has been established on therapy from a previous health plan; **AND**
- II. Member is not continuing therapy based off being established on therapy through samples, manufacturer coupons, or otherwise. If they have, initial policy criteria must be met for the member to qualify for renewal evaluation through this health plan; **AND**
- III. Medication will not be used in combination with another JAK inhibitor [e.g., ruxolitinib (Jakafi), fedratinib (Inrebic), pacritinib (Vonjo)]; **AND**
- IV. Member has exhibited improvement or stability of disease symptoms [e.g., transfusion independence, improvement in total symptom score (TSS), correction of splenomegaly]

#### **Supporting Evidence**

- I. Momelotinib (Ojjaara) is a Janus Kinase (JAK1, JAK2) and Activin Type I receptor (ACVR1) inhibitor, expected to be FDA-approved for adult patients with myelofibrosis (MF), who were previously treated with a JAK inhibitor and had hematologic suppression (anemia). It is orally administered at 200 mg once daily. Efficacy and safety of momelotinib (Ojjaara) has not been studied in pediatric population.
- II. Myelofibrosis (MF) is a cancer of the bone marrow. It is a rare myeloproliferative neoplasm (MPN) where scar-like tissue replaces functional bone marrow, leading to abnormal blood cells. MF may progress to acute myeloid leukemia. The incidence of MF is 1/100,000 people per year, with roughly 21,000 cases in the US. An estimated 54% of these are anemic [hemoglobin (Hgb) <10 g/dL] requiring blood transfusions. At onset and throughout disease progression, MF may present high symptom burden with non-specific constitutional symptoms (e.g., fatigue, shortness of breath, bleeding, bone pain, abdominal pain) and splenomegaly. Over time MF may progress to acute myeloid leukemia (AML) and current incidence of such leukemic transformation is one in five patients (up to 20%).
- III. There are five risk levels of disease that correlate with prognosis of MF, and treatment is based on risk stratification. When patients are not eligible for allogeneic stem cell transplant, symptom targeted therapy may be used in those with intermediate or higher risk MF. Treatment goals include reduction of spleen size and symptom burden. Symptomatic therapies include hydroxyurea and JAK inhibitors: ruxolitinib (Jakafi), fedratinib (Inrebic), pacritinib (Vonjo).



- IV. JAK inhibitors have only been sufficiently evaluated in patients with at least intermediate-risk MF and have unknown clinical value for lower risk disease. JAK inhibitors do not reverse fibrosis or prolong survival but may reduce spleen size and improve disease-related symptoms. In absence of splenomegaly and symptoms, these medications have unknown application. Given the specialized diagnosis, treatment, and monitoring, prescribing by or in consultation with a specialist is required.
- V. Notably, JAK inhibitor therapy may exacerbate anemia and thrombocytopenia. Pacritinib (Vonjo) is recommended as NCCN Category 1 recommended agent for patients with severe thrombocytopenia (platelets < 50x10<sup>9</sup>/L), while for those with anemia (Hgb <10 g/dL), erythropoietin alfa (Epogen), danazol, and lenalidomide (Revlimid) are guideline-directed therapies along with RBC transfusions. Notably, patients with erythropoietin (EPO) levels < 500 mU/mL may be good candidates for erythropoiesis stimulating agents (ESA, e.g., Retacrit, Procrit), while those with EPO> 500 mU/mL require therapy with danazol or lenalidomide.
- VI. Momelotinib (Ojjaara) is the fourth JAK inhibitor in the MF therapy landscape, but the first agent with ACVR1 activity. It is expected to be specifically approved in those with severe anemia due to first-line therapies [e.g., HU, Jakafi, Inrebic], and may serve as an alternative to danazol and lenalidomide (Revlimid). It may also be considered a first-line agent for treatment-naïve MF patients with severe anemia at the onset. NCCN guidelines have not been updated to include momelotinib (Ojjaara).
- VII. Momelotinib (Ojjaara) was studied in phase 3, randomized (2:1), double-blind, double-dummy clinical trial (MOMENTUM; N= 195) to assess the superiority of momelotinib (Ojjaara) versus danazol in symptomatic, anemic patients with a history of JAK inhibitor therapy. Patients: transplant-ineligible adults with intermediate or high-risk MF, palpable splenomegaly, JAK inhibitor therapy (≥ 90 days) complicated by anemia (Hgb ≤ 10 g/dL) and RBC transfusion ≥4 units in eight weeks; and mean (SD) Myelofibrosis Symptom Assessment Form- Total Symptom Score (MFSAF-TSS) of 25 (12.8).
- VIII. The MOMENTUM clinical trial reported superiority of momelotinib (Ojjaara) to danazol with respect to TSS response rate showing a statistically significant treatment difference of 16% in favor of momelotinib (Ojjaara) (p 0.00095). Additionally, higher percentage of patients in momelotinib arm reported transfusion independence rates (13.58%, p0.0064, non-inferior to danazol). Additional secondary endpoints, namely, >25% splenic response rate (34% treatment difference, p<0.0001), mean (SD) absolute TSS change from baseline to week 24 (-6.5, p 0.0014), and rate of zero transfusion at week 24 (18% treatment difference, p 0.0012) were in favor of momelotinib (Ojjaara) versus danazol establishing statistically significant superiority in the clinical trial setting.
- IX. Exploratory secondary endpoints of the MOMENTUM trial, overall survival, and leukemia-free survival were not statistically significant but showed numeric favorability to momelotinib (Ojjaara) with hazard ratios (HR) of 0.73 and 0.65, respectively. Additional phase 3 non-inferiority trials of momelotinib (Ojjaara): versus ruxolitinib (Jakafi) in JAK inhibitor-naïve anemic patients (SIMPLIFY-1; N= 432); and versus beast available therapy in JAK-inhibitor experienced patients (SIMPLIFY-2; N= 156) failed to achieve non-inferiority of momelotinib (Ojjaara) with the comparator. However, participants in both trials achieved favorable transfusion independence for ≥ 12 weeks.
- X. It should be noted that momelotinib (Ojjaara), when compared with ruxolitinib (Jakafi) in JAK inhibitor naïve population with MF (SIMPLIFY-1 clinical trial) did not exhibit statistically significant non-inferiority assessed via TSS response rate. At this time, magnitude of efficacy of

- momelotinib (Ojjaara) as a first-line therapy for MF in JAK-inhibitor naïve population, is unknown.
- XI. MOMENTUM clinical program demonstrated the superiority of momelotinib (Ojjaara) versus danazol in JAK inhibitor refractory population across multiple key endpoints demonstrating disease morbidity advantage. TSS response rate is a validated measure of treatment response and reflects constitutional improvement in quality of life. Momelotinib (Ojjaara) therapy led to a higher transfusion independence rate and reduction in splenomegaly, which supports the clinical value of momelotinib (Ojjaara). At this time, the long-term efficacy of momelotinib (Ojjaara) in reducing leukemic transformation, improving overall survival, as well as achieving long-term disease stability remains undetermined.
- XII. During the MOMENTUM trial, the safety profile for momelotinib (Ojjaara) was comparable to that of danazol. Overall, severe (grade ≥3), adverse events (AEs) between arms were 53.8% and 64.6%, respectively. The most common hematological AE included anemia (99% vs 100%), thrombocytopenia (76% vs 61%), and neutropenia (29% vs 26%). Common AE for momelotinib versus danazol respectively, included diarrhea (22% vs 9%), nausea (16% vs 9%), asthenia (13% vs 9%), pruritis (11% for both arms), and acute kidney injury (4.6% vs 12%).
- XIII. During the treatment phase, 23 (18%) patients in the momelotinib (Ojjaara) arm and 15 (23%) in the danazol arm discontinued therapy due to AE. The long-term safety of momelotinib (Ojjaara) remains undetermined.
- XIV. Current clinical evidence for momelotinib (Ojjaara) provides indicators of efficacy and supports its place in therapy as an applicable therapeutic alternative in transplant-ineligible anemic patients with palpable splenomegaly when front-line JAK inhibitor therapy is complicated by anemia. The majority of patients, who are intolerant to first-line JAK inhibitors (e.g., ruxolitinib, fedratinib) due to the development of symptomatic anemia, may be candidates for second-line therapy with momelotinib (Ojjaara). Additionally, patients, who have pre-existing symptomatic anemia (Hgb < 10 g/dL) and for whom first-line JAK inhibitor therapy would be deemed inappropriate, may benefit from the anemia correction potential of this drug.

# **Investigational or Not Medically Necessary Uses**

- I. Momelotinib (Ojjaara) has not been FDA-approved, or sufficiently studied for safety and efficacy for the conditions or settings listed below:
  - A. Low-risk myelofibrosis
  - B. Polycythemia vera
  - C. Essential thrombocythemia
  - D. Anemia correction in the setting of chronic kidney disease (CKD)
  - E. Anemia correction in the setting of MDS or any other hematological condition
  - F. Graft versus host disease
  - G. Lymphoproliferative neoplasms
  - H. Solid tumors (e.g., prostate, colorectal, lung)
  - I. Acute myeloid leukemia (AML)

<sup>\*</sup> The Moda Split Fill program is a physician-centric, patient engagement program intended to provide enhanced patient and physician support while accomplishing the goals of minimizing waste and avoiding incremental healthcare costs due to medication intolerance and unexpected change or termination of therapy regimen. Under the Split Fill program, the identified medications are programmed for fills of up to a 14 or 15-day supply for the duration of the first three months (86 or 90 days) of therapy. This program affords additional interactions with a specialty pharmacist, allowing more frequent assessments of side



effects and barriers to adherence. Each fill is administered at half of the member cost-share, thereby reducing the economic burden if they must discontinue therapy mid-month.

#### References

- 1. Ojjaara [Prescribing Information]. GlaxoSmithKline, Durham, NC. September 2023.
- 2. Verstovsek S, Gerds AT, et al. Lancet. 2023 Jan 28;401(10373):269-280. Erratum in: Lancet. 2023 Apr 29;401(10386):1426.
- 3. Mesa RA, Kiladjian JJ, et al. J Clin Oncol. 2017 Dec 1;35(34):3844-3850.
- 4. Harrison CN, Vannucchi AM, et al. Lancet Haematol. 2018 Feb;5(2):e73-e81.

#### **Related Policies**

Policies listed below may be related to the current policy. Related policies are identified based on similar indications, similar mechanisms of action, and/or if a drug in this policy is also referenced in the related policy.

Policy Name	Disease state	
fedratinib (Inrebic) Policy Myelofibrosis		
ruxolitinib (Jakafi, Opzelura)	Myelofibrosis, polycythemia vera, GVHD	
pacritinib (Vonjo)	Myelofibrosis with severe thrombocytopenia (platelet count below 50 x $10^9/L$	

Action and Summary of Changes	
Removed split fill from policy	05/2025
Policy created	09/2023



# Multiple Sclerosis



# Policy Type: PA/SP Pharmacy Coverage Policy: UMP047

# **Description**

Medications included in this policy are subcutaneous and oral disease modifying therapies for the treatment of multiple sclerosis.

# **Length of Authorization**

# Cladribine (Mavenclad) only

Initial: 12 months

• Renewal: Two months, maximum of one renewal per lifetime

# All other agents

Initial: Six monthsRenewal: 12 months

# **Quantity limits**

Product Name	Indication	Dosage Form	Quantity Limit
	Relapsing forms of multiple sclerosis (MS)	10 mg tablets (box of 4 tablets)	1 box (4 tablets)/26 days*
		10 mg tablets (box of 5 tablets)	1 box (5 tablets)/26 days*
		10 mg tablets (box of 6 tablets)	1 box (6 tablets)/26 days*
cladribine (Mavenclad)		10 mg tablets (box of 7 tablets)	1 box (7 tablets)/26 days*
		10 mg tablets (box of 8 tablets)	1 box (8 tablets)/26 days*
		10 mg tablets (box of 9 tablets)	1 box (9 tablets)/26 days*
		10 mg tablets (box of 10 tablets)	1 box (10 tablets)/26 days*
daclizumab (Zinbryta)		150mg/mL single-dose PFS <sup>±</sup>	1 syringe/28 days
dimethyl fumarate		30 day starter pack	1 starter pack/30 days (60 capsules/30 days)
(Tecfidera, dimethyl fumarate)		120 mg capsule	60 capsules/30 days
rumarate)		240 mg capsule	60 capsules/30 days
monomethyl fumarate (Bafiertam)		95 mg capsule	120 capsules/30 days
diroximel fumarate (Vumerity)		231 mg capsule	120 capsules/30 days



fingolimod (Gilenya,		0.25 mg capsule	30 capsules/30 days
fingolimod)		0.5 mg capsule	30 capsules/30 days
fingolimod lauryl sulfate		0.25 mg tablet disintegrating	30 tablets/30 days
(Tascenso ODT)		5 mg tablet disintegrating	30 tablets/30 days
glatiramer acetate (Copaxone, Glatopa, glatiramer acetate)		20 mg/mL single dose PFS	30 syringes per/30 days
glatiramer acetate (Copaxone, Glatopa, glatiramer acetate)		40 mg/mL single dose PFS	12 syringes/28 days
interferon beta-1a	Relapsing forms of	30 mcg/0.5mL PFS	4 syringes (1 kit)/28 days
(Avonex)	multiple sclerosis	30 mcg/0.5mL pen	4 pens/28 days
interferon beta-1a	(MS)	Starter Pack – (Pen Injector or PFS)	1 starter pack/28 days
(Plegridy)		125 mcg/0.5mL (Pen Injector or PFS)	2 pens (or PFS)/28 days
		22 mcg/0.5mL (Auto-injector or PFS)	12 syringes/28 days
interferon beta-1a (Rebif)		44 mcg/0.5mL (Auto-injector or PFS)	12 syringes/28 days
		Titration Pack (PFS or Solution)	1 pack (12 syringes)/28 days
interferon beta-1b (Betaseron)		0.3 mg powder for reconstitution	14 syringes/28 days
interferon beta-1b (Extavia)		0.3 mg powder for reconstitution	15 syringes/30 days
ofatumumab (Kesimpta)		20 mg/0.4mL Auto- injector	Initial: 3 pens/28 days Maintenance: 1 pen/28 days
	Relapsing forms of multiple sclerosis (MS); Ulcerative colitis**	7-Day Starter Pack (0.23 mg, 0.46 mg)	7 capsules/7 days
ozanimod (Zeposia)		Starter Kit (7-day starter pack and 0.92 mg 30-count bottle)	37 capsules/37 days
		Starter Kit (7-day starter pack and 0.92 mg 21-count bottle)	28 capsules/28 days
		0.92 mg capsules	30 tablets/30 days
ponesimod (Ponvory)		2-10 mg starter pack 20 mg tablet	Initial: 14 tablets/14 days
	I	0	

			Maintenance: 30 tablets/30 days
		0.25 mg starter pack (Titrate to 2 mg dose)	12 tablets/5 days
	(MS)	0.25 mg tablets	28 tablets/28 days
(Mayzent)		0.25 mg starter pack (Titrate to 1 mg dose)	7 tablets/4 days
		1 mg tablet	28 tablets/28 days
		2 mg tablets	30 tablets/30 days
teriflunomide		7 mg tablets	28 tablets/28 days
(Aubagio, teriflunomide)		14 mg tablets	28 tablets/28 days

<sup>\*</sup>Maximum of 2 boxes/331 days

#### **Initial Evaluation**

generic dimethyl fumarate, generic fingolimod, glatiramer acetate (Glatopa), generic glatiramer acetate, and generic teriflunomide are the preferred generic agents.

• There is no prior authorization\* required on these preferred agents, unless requesting over the allowed quantity limits noted above.

interferon beta-1a (Avonex; Rebif), diroximel fumarate (Vumerity), and ofatumumab (Kesimpta) are preferred agents.

• There is no prior authorization required on these preferred agents, unless requesting over the allowed quantity limits noted above. Step therapy may apply.

- I. Cladribine (Mavenclad), daclizumab (Zinbryta), fingolimod lauryl sulfate (Tascenso ODT), interferon beta-1a (Plegridy), interferon beta-1b (Betaseron), interferon beta-1b (Extavia), monomethyl fumarate (Bafiertam), ozanimod (Zeposia), and ponesimod (Ponvory) may be considered medically necessary when the following criteria below are met:
  - A. Medication is prescribed by, or in consultation with, a neurologist; AND
  - B. Medication will be used as monotherapy for multiple sclerosis; AND
  - Multiple sclerosis (MS) diagnosis is confirmed and documented by laboratory report (e.g. MRI); AND
  - D. A diagnosis of one of the following:
    - 1. Relapsing-Remitting MS (RRMS) or Clinically Isolated Syndrome (CIS); OR
    - 2. Active Secondary Progressive MS (SPMS); AND
      - Active disease confirmed by clinical relapses or MRI evidence of contrast enhancing lesions and/or new or unequivocally enlarging T2 lesions; AND
  - E. Documentation of treatment with at least three of the following have been ineffective or not tolerated, or ALL are contraindicated: interferon beta-1a (Avonex; Rebif), generic dimethyl fumarate, generic fingolimod, glatiramer acetate/Glatopa, generic teriflunomide, diroximel fumarate (Vumerity), or ofatumumab (Kesimpta).



<sup>\*</sup>PFS: Prefilled Syringe

<sup>\*\*</sup>For ozanimod (Zeposia) in ulcerative colitis: Reference Chronic Inflammatory Disease policy

<sup>\*</sup>Brand Aubagio, Copaxone, Gilenya, and Tecfidera are noncovered drugs given generic availability, nonformulary multisource brand requirements apply

- II. **Brand Aubagio, Brand Gilenya, Brand Tecfidera and Brand Copaxone** may be considered medically necessary when the following criteria below are met:
  - A. Criteria I(A)-I(D) above are met; AND
  - B. In the absence of a drug shortage, coverage of the multi-source brand drug is to be considered medically necessary when the prescriber is requesting the multi-source brand drug due to a documented adverse reaction to the generic equivalent; **AND**
  - C. If the provider has not reported this reaction to MedWatch, please acknowledge the Health Plan or Specialty Pharmacy may report the reaction to MedWatch and may need to contact the provider for more information regarding reaction details for adequate reporting; **AND** 
    - 1. The prescriber must document one or more of the following, indicating that the reaction:
      - i. Was life-threatening; OR
      - ii. Required hospitalization; **OR**
      - iii. Required intervention to prevent impairment or damage; OR
    - The prescriber is requesting the brand name drug due to a documented <u>allergy</u> to the generic equivalent [i.e. skin rashes (particularly hives), itching, respiratory compilations and angioedema] that required medical intervention to prevent impairment or damage; **OR**
    - The prescriber is requesting the brand name drug due to a documented intolerance to the generic equivalent which caused disability, rendering the patient unable to perform activities of daily living OR documentation of disease progression indicative of ineffectiveness; AND
      - More than one generic equivalent has been tried, or there is only one generic equivalent for the prescribed brand drug; AND
  - D. **For Brand Aubagio:** Documentation of treatment with all six (1, 2, 3, 4, 5, and 6) of the following have been ineffective, contraindicated, or not tolerated:
    - 1. interferon beta-1a (Avonex; Rebif)
    - 2. glatiramer acetate (Glatopa) or generic glatiramer acetate
    - 3. generic dimethyl fumarate
    - 4. generic fingolimod
    - diroximel fumarate (Vumerity);
    - 6. ofatumumab (Kesimpta); OR
  - E. **For Brand Gilenya:** Documentation of treatment with all six (1, 2, 3, 4, 5, and 6) of the following have been ineffective, contraindicated, or not tolerated:
    - 1. interferon beta-1a (Avonex; Rebif)
    - 2. glatiramer acetate (Glatopa) or generic glatiramer acetate
    - 3. generic dimethyl fumarate
    - 4. generic teriflunomide
    - 5. diroximel fumarate (Vumerity);
    - 6. ofatumumab (Kesimpta); **OR**
  - F. **For Brand Tecfidera:** Documentation of treatment with all six (1, 2, 3, 4, 5, and 6) of the following have been ineffective, contraindicated, or not tolerated:
    - 1. interferon beta-1a (Avonex; Rebif)
    - 2. generic fingolimod



- 3. glatiramer acetate (Glatopa) or generic glatiramer acetate
- 4. generic teriflunomide
- 5. diroximel fumarate (Vumerity);
- 6. ofatumumab (Kesimpta); OR
- G. **For Brand Copaxone:** Documentation of treatment with all six (1, 2, 3, 4, 5, and 6) of the following have been ineffective, contraindicated, or not tolerated:
  - 1. interferon beta-1a (Avonex; Rebif)
  - 2. generic fingolimod
  - 3. generic dimethyl fumarate
  - 4. generic teriflunomide
  - 5. diroximel fumarate (Vumerity)
  - 6. ofatumumab (Kesimpta);
- III. **Siponimod (Mayzent)** may be considered medically necessary when the following criteria below are met:
  - A. Criteria I(A)-I(E) above are met; AND
  - B. CYP2C9 genotype has been confirmed; AND
  - C. Member does not have a CYP2C9\*3/\*3 genotype
- IV. Medications listed above are considered <u>investigational</u> when used for all other conditions, including but <u>not limited to</u>:
  - A. Primary Progressive MS (PPMS)

#### **Renewal Evaluation**

- I. Member has received a previous prior authorization approval for this agent through this health plan or has been established on therapy from a previous health plan; **AND**
- II. Member is not continuing therapy based off being established on therapy through samples, manufacturer coupons, or otherwise. If they have, initial policy criteria must be met for the member to qualify for renewal evaluation through this health plan; **AND**
- III. Prescriber attestation that the patient has demonstrated a clinical benefit with therapy, as defined by no relapses, less than two unequivocally new MRI-detected lesions, or lack of increased disability on examination over a one-year period; **AND**
- IV. If the request is for Brand Aubagio, Brand Gilenya, Brand Tecfidera, or Copaxone:
  - A. In the absence of a drug shortage, coverage of the multi-source brand drug is to be considered medically necessary when the prescriber is requesting the multi-source brand drug due to a documented adverse reaction to the generic equivalent; **AND**
  - B. If the provider has not reported this reaction to MedWatch, please acknowledge the Health Plan or Specialty Pharmacy may report the reaction to MedWatch and may need to contact the provider for more information regarding reaction details for adequate reporting; **AND** 
    - a. The prescriber must document one or more of the following, indicating that the reaction:
      - i. Was life-threatening; OR
      - ii. Required hospitalization; OR
      - iii. Required intervention to prevent impairment or damage; **OR**



- b. The prescriber is requesting the brand name drug due to a documented <u>allergy</u> to the generic equivalent [i.e. skin rashes (particularly hives), itching, respiratory compilations and angioedema] that required medical intervention to prevent impairment or damage; **OR**
- The prescriber is requesting the brand name drug due to a documented intolerance to the generic equivalent which caused disability, rendering the patient unable to perform activities of daily living OR documentation of disease progression indicative of ineffectiveness; AND
  - i. More than one generic equivalent has been tried, or there is only one generic equivalent for the prescribed brand drug; **OR**
- V. If the request is for **siponimod (Mayzent)** and treatment has been interrupted for four or more consecutive daily doses, a re-titration starter package is covered by the manufacturer

#### **Supporting Evidence**

- Siponimod (Mayzent): Per the package label, if treatment with siponimod (Mayzent) is interrupted for FOUR or more consecutive daily doses after completion of initial titration, treatment should be reinitiated with Day 1 of the titration regimen, including first-dose monitoring when appropriate. Siponimod (Mayzent) manufacturer, Novartis, confirmed 5-day titration packs/starter pack will be shipped from HomeScripts mail order pharmacy at no charge to commercial plans. Even in cases where the member needs to re-titrate the starter pack is covered by Novartis via HomeScripts.
- II. American Academy of Neurology (AAN) guidelines recommend clinicians should offer DMTs to people with relapsing forms of MS with recent clinical relapses or MRI activity, guidelines do not contain treatment sequencing recommendations.
- III. AAN guidelines recommend clinicians should discuss switching from one DMT to another in people with MS who have been using a DMT long enough for the treatment to take full effect and are adherent to their therapy when they experience one or more relapses, two or more unequivocally new MRI-detected lesions, or increased disability on examination over a one-year period of using a DMT.
- IV. DMTs take a variable amount of time to become clinically active, and new lesion formation may occur after initiation but before the time of full efficacy, confounding interpretation of follow-up MRI scans. Consequently, many clinicians obtain new baseline MRI three to six months after initiating DMTs to monitor from a treated baseline. The optimal interval for ongoing monitoring is uncertain, as short-term stability as evidenced by clinical and MRI criteria may not consistently predict long-term stability.
- V. Per Lublin, et al. 2014, disease activity is determined by clinical relapses assessed at least annually and/or MRI activity (contrast-enhancing lesions; new or unequivocally enlarging T2 lesions).
- VI. The FDA Summary Review for Regulatory Action on the NDA for siponimod (Mayzent) states the following: In the active secondary progressive phase of the disease, patients can accrue disability both from acute relapses and from the progressive component of the disease. Active secondary progressive disease and relapsing-remitting disease overlap in evolution. Categorization as secondary progressive disease is based on clinical judgment; there are no clinical findings or biomarkers that meaningfully define or predict the phenotypes of relapsing

forms of MS. A continued progression of disability with no concurrent inflammatory activity and no clinical relapses is described a non-active secondary progressive MS. Importantly, to support an indication for the treatment of secondary progressive MS (as distinct from active secondary progressive MS), it is critical that efficacy be established in patients who have non-active secondary progressive MS (SPMS), and that the drug effect be clearly distinguished from an effect on inflammatory demyelination and clinical relapses that are present in patients with active SPMS (a relapsing form of MS). Multiple drugs have been approved for the treatment of relapsing forms of MS. Conversely, there is a significant unmet medical need for the treatment of non-active SPMS..... The indication supported by the submitted data is therefore for the treatment of relapsing forms of MS, to include clinically isolated syndrome, relapsing-remitting disease, and active secondary progressive disease, in adults. It must be emphasized that thirteen different therapies have been approved to treat relapsing forms of multiple sclerosis, and that the population for which siponimod will be indicated is the same as for those drugs. The siponimod labeling will be the first explicitly describing that relapsing forms of multiple sclerosis include clinically isolated syndrome, relapsing-remitting disease, and active secondary progressive disease, but all sponsors of the drugs approved for the treatment of relapsing forms of multiple sclerosis will be requested to update their indication statements to conform with this contemporary nomenclature.

- VII. In the United States, the Office of Generic Drugs at the Food and Drug Administration (FDA) follows a rigorous review process to make sure that, compared to the brand name (or innovator) medications, the proposed generic medications:
  - Contain the same active/key ingredient
  - Have the same strength
  - Use the same dosage form (for instance, a table, capsule, or liquid) and
  - Use the same route of administration (for instance, oral, topical, or injectable)
- VIII. The FDA's review process also ensures that generic medications perform the same way in the human body and have the same intended use as the name brand medication. Healthcare professionals and consumers can be assured that FDA-approved generic drug products have met the same rigid manufacturing standards as the innovator drug. In addition, FDA inspects facilities to make certain the generic manufacturing, packaging, and testing sites pass the same quality standards as those of brand-name drugs.
  - Thus, when an adverse reaction or allergy occurs to any medication (brand or generic), it is important to report to MedWatch.
  - In order to keep effective medical products available on the market, the FDA relies on the voluntary reporting of these events. This information is used to maintain safety surveillance and to monitor if modifications in use or design of the product are warranted to increase patient safety.
- IX. It can be difficult to distinguish an allergy from a distinct adverse event related to the generic, therefore any event thought to be related to the medication should be reported to MedWatch.
  - As defined by the American Academy of Allergy, Asthma, and Immunology, an allergic reaction occurs when the immune system overreacts to a substance, triggering an allergic reaction. Sensitivities to drugs may produce similar symptoms, but do not involve the immune system. Only 5-20% of adverse reactions to drugs are considered true allergic reactions. The chances of developing an allergy are

higher when you take the medication frequently or when it is rubbed on the skin or given by injection, rather than taken by mouth. The most frequent types of allergic symptoms to medications include skin rashes (particularly hives), itching, respiratory complications and angioedema. The most severe form of immediate allergic reactions is anaphylaxis, and symptoms include hives, facial or throat swelling, wheezing, light-headedness, vomiting and shock.

#### X. Tools used in diagnosis of MS:

#### MS with a relapsing-remitting course

 Based upon two separate areas of damage (dissemination in space) in the CNS that have occurred at different points in time (dissemination in time). Unless contraindicated, MRI should be obtained

	should be obtained.		
	Dissemination in <u>time</u>		Dissemination in space
	(Development/appearance of new CNS		(Development of lesions in distinct
	lesions over time)		anatomical locations within the CNS)
•	≥ 2 clinical attacks; OR	•	≥ 2 lesions; OR
•	1 clinical attack AND one of the following:	•	1 lesion AND one of the following:
	<ul> <li>MRI indicating simultaneous</li> </ul>		<ul> <li>Clear-cut historical evidence of a</li> </ul>
	presence of gadolinium-enhancing		previous attack involving a lesion in
	and non-enhancing lesions at any		a distinct anatomical location
	time or by a new T2-hyperintense or		<ul> <li>MRI indicating ≥ 1 T2-hyperintense</li> </ul>
	gadolinium-enhancing lesion on		lesions characteristic of MS in ≥ 2 of
	follow-up MRI compared to baseline		4 areas of the CNS (periventricular,
	scan		cortical or juxtacortical,
	<ul> <li>CSF-specific oligoclonal bands</li> </ul>		infratentorial, or spinal cord)

#### Secondary progressive MS course

- MS course characterized by steadily increasing objectively documented neurological disability independent of relapses. Fluctuations, periods of stability, and superimposed relapses might occur. Secondary progressive multiple sclerosis, is further distinguished as a progressive course following an initial relapsing-remitting course.
- Diagnosed retrospectively based on previous year's history.

#### **Investigational Uses or Not Medically Necessary Uses**

- I. Primary Progressive MS
  - A. All agents included in this policy have not been evaluated in or have not been found to have a positive effect on progression in the setting of PPMS.

#### References

- 1. daclizumab (Zinbryta)[Prescribing Information]. Biogen Inc. Cambridge, MA. May 2016
- 2. terifulnomide(Aubagio)[Prescribing Information]. Sanofi. Cambridge, MA. January 2016
- 3. Interferon beta-1a (Avonex) [Prescribing Information]. Biogen IdecInc. Cambridge, MA. May 2006
- 4. Interferon beta-1a (Rebif) [Prescribing Information]. Serono, Inc. September 2005
- 5. Peginterferon beta-1a (Plegridy) [Prescribing Information]. Biogen Idec Inc. Cambridge, MA. Revised July 2016
- 6. Interferon beta-1b (Betaseron) [Prescribing Information]. Berlex Laboratories. Revised October2006
- 7. Interferon beta-1b (Extavia) [Prescribing Information]. Bayer Health Care Pharmaceuticals Inc. Whippany, NJ. Revised November 2017
- 8. glatiramer acetate (Copaxone) [Prescribing Information]. Teva Pharmaceuticals, Inc., Revised February 2004



- 9. glatiramer acetate (Glatopa) [Prescribing Information]. Sandoz Inc., Princeton, NJ. Revised June 2015
- 10. Generic glatiramer acetate [Prescribing Information]. Mylan Pharmaceuticals Inc. Morgantown, WV. April 2017
- 11. fingolimod (Gilenya) [PrescribingInformation]. East Hanover, NJ: Novartis Corp. Revised August 2015
- 12. dimethyl fumarate (Tecfidera) [Prescribing Information]. Biogen Idec Inc. Cambridge, MA. January 2013
- 13. Mayzent [Prescribing Information]. Novartis Pharmaceuticals Corporation: East Hanover, NJ. March 2019.
- 14. ozanimod (Zeposia) [Prescribing Information]. Celgene Corporation. Summit, NJ. March 2020.
- 15. Kappos L, Bar-Or A, Cree BAC, et al. Siponimod versus placebo in secondary progressive multiple sclerosis (EXPAND): a double-blind, randomised, phase 3 study. The Lancet. 2018;391(10127):1263-1273.
- 16. Siponimod for the Treatment of Secondary Progressive Multiple Sclerosis: Effectiveness and Value: Draft Evidence Report. Institute for Clinical and Economic Review. 2019. Available at: https://icer-review.org/wp-content/uploads/2018/10/ICER MS Draft Evidence Report 031419.pdf
- 17. American Academy of Neurology. Practice Guideline: Disease-modifying Therapies for Adults with Multiple Sclerosis. 2018; https://www.aan.com/Guidelines/home/GetGuidelineContent/900. Accessed April 18, 2019.
- 18. UpToDate, Inc. Clinical presentation, course, and prognosis of multiple sclerosis in adults. UpToDate [database online]. Waltham, MA. Last updated Sept 28, 2018 Available at: http://www.uptodate.com/home/index.html.
- 19. UpToDate, Inc. Treatment of progressive multiple sclerosis in adults. UpToDate [database online]. Waltham, MA. Last updated Nov 28, 2018 Available at: http://www.uptodate.com/home/index.html.
- 20. UpToDate, Inc. Evaluation and diagnosis of multiple sclerosis in adults. UpToDate [database online]. Waltham, MA. Last updated Apr 05, 2019 Available at: http://www.uptodate.com/home/index.html.
- 21. Thompson AJ, Banwell BL, Barkhof F, et al. Diagnosis of multiple sclerosis: 2017 revisions of the McDonald criteria. Lancet Neurol. 2018;17(2):162-173.
- 22. Lublin FD, Reingold SC, Cohen JA, et al. Defining the clinical course of multiple sclerosis: the 2013 revisions. Neurology. 2014;83(3):278-86.
- Center for Drug Evaluation and Research. Application Number 209884Orig1s000 Summary Review. Summary Review for Regulatory Action: NDA209884. Updated March 26, 2019. Available at: <a href="https://www.accessdata.fda.gov/drugsatfda">https://www.accessdata.fda.gov/drugsatfda</a> docs/nda/2019/209884Orig1s000SumR.pdf
- 24. Hauser SL, Bar-or A, Cohen JA, et al. Ofatumumab versus Teriflunomide in Multiple Sclerosis. N Engl J Med. 2020;383(6):546-557.
- 25. ofatumumab (Kesimpta) [Prescribing Information]. East Hanover, NJ; Novartis. August 2020.
- 26. Kappos L, Burcklen M, Freedman MS, et al. Efficacy and safety of ponesimod compared to teriflunomide in patients with relapsing multiple sclerosis: results of the randomized, active-controlled, double-blind, parallel-group phase 3 OPTIMUM study [oral presentation]. Presented at: The 35th European Committee for Treatment and Research in Multiple Sclerosis (ECTRIMS) Congress; September 11-13, 2019; Stockholm, SE.
- 27. monomethyl fumarate (Bafiertam) [Prescribing Information]. High Point, NC; Banner Life Sciences LLC. April 2020.

#### Policy Implementation/Update:

Action and Summary of Changes		
Updated criteria to allow for brand use when there is an intolerance	03/2025	
Live 12/1/2024: Removed PA and added Kesimpta and Rebif to preferred agents with single step. Updated step requirement for non-preferred brands from trial of 2 to requiring trial of 3 preferred agents. Addition of Rebif and Kesimpta to MSB step/criteria. Removed criteria for Extavia that required trial of Betaseron, aligned with non-preferred brand products.	11/2024	
Live 07/01/2023: Updated box around preferred agents not requiring prior authorization. Added new Zeposia formulations to QL table.	06/2023	
Included new generic teriflunomide. Branded product updated to align with requirements for other multi-source brands (i.e., Gilenya Copaxone, Tecfidera).	03/2023	
Added Tascenso ODT 5mg disintegrating tablet to QL table	01/2023	
Effective 01/01/2023 - Updated diroximel fumarate (Vumerity) as a preferred product	12/2022	
Included newly available generic fingolimod as preferred product, replacing brand formulation. Branded product updated to align with requirements for other multi-source brands (i.e., Copaxone, Tecfidera).	11/2022	
Added Tascenso ODT to policy	09/2022	
Added 0.25 (1mg) starter pack and 1 mg dose of Mayzent to policy	04/2022	



Added renewal of brand Copaxone into policy aligning with requirements for brand Tecfidera requiring medical necessity for brand over generic; Updated teriflunomide (Aubagio) as a preferred product effective 1/1/2022.	11/2021
Update to initial requests for brand Tecfidera or brand Copaxone to require trial of Avonex, Gilenya, and glatiramer acetate (Glatopa)/generic glatiramer acetate for brand Tecfidera requests; and trial of Avonex, Gilenya, and generic dimethyl fumarate for brand Copaxone requests	05/2021
Adding loading dose to QL table for Kesimpta	02/2021
Addition of brand Copaxone into policy aligning with requirements for brand Tecfidera requiring medical necessity for brand over generic.	12/2020
Addition of ofatumumab (Kesimpta) and ponesimod to policy within non-preferred position. Addition of brand Tecfidera criteria requiring medical necessity for brand over generic.	11/2020
Updated preferred products to specify generic dimethyl fumarate upon new generic availability (effective 10/2020). Removed criteria specific to branded Copaxone. Addition of monomethyl fumarate (Bafiertam) to policy within non-preferred position.	09/2020
Updated to include ozanimod (Zeposia) as a non-preferred product	04/2020
Updated fingolimod (Gilenya) as a preferred product effective 4/1/2020 per WA PDL update	03/2020
Updated to add non-preferred Vumerity	11/2019
Updated to include box around preferred agents not requiring prior authorization	10/2019
Updated to new policy format. Added newly approved drugs Mayzent and Mavencald. Added question requiring diagnosis confirmed and documented by laboratory report (e.g., MRI).	08/2019
Policy created from criteria	11/2017



# Multi-Targeted Tyrosine Kinase Inhibitors (Multi-TKI) UMP POLICY



Policy Type: PA/SP Pharmacy Coverage Policy: UMP166

Split Fill Management\*

#### **Description**

Lenvatinib (Lenvima), pazopanib (Votrient), and sorafenib (Nexavar) are orally administered multi-tyrosine kinase inhibitors (multi-TKIs), which limit angiogenesis via the inhibition of the bindings of multiple tyrosine kinase enzymes to cell surface receptors (e.g., VEGF, FGFR, IL-2 receptor)

#### **Length of Authorization**

Initial: Six monthsRenewal: 12 months

#### **Quantity Limits**

Product Name	Indication	Dosage Form	Quantity Limit
	Unresectable Hepatocellular	4 mg capsule	30 capsules/30
	Carcinoma;	therapy pack	days*
	Advanced Renal Cell Carcinoma;	10 mg capsule	30 capsules/30
	Recurrent, High-risk or Metastatic	therapy pack	days*
	Endometrial Carcinoma; Locally	14 mg capsule	60 capsules/30
	Recurrent or Metastatic Progressive	therapy pack	days*
	Thyroid Cancer	. , ,	·
		8 mg capsule	60 capsules/30
lenvatinib (Lenvima)	Unresectable Hepatocellular	therapy pack	days*
	Carcinoma	12 mg capsule	90 capsules/30
		therapy pack	days*
	Advanced Denal Call Carcinoma	18 mg capsule	90 capsules/30
	Advanced Renal Cell Carcinoma; Recurrent, High-risk or Metastatic	therapy pack	days*
	Endometrial Carcinoma	20 mg capsule	60 capsules/30
	Endometrial caremonia	therapy pack	days*
	Locally Recurrent or Metastatic	24 mg capsule	90 capsules/30
	Progressive Thyroid Cancer	therapy pack	days*
pazopanib (Votrient)	Advanced Renal Cell Carcinoma;	200 mg tablets	120 tablets/30
generic pazopanib	Advanced Soft Tissue Sarcoma	200 mg tablets	days
	Desmoid Tumors	200 mg tablets	60 tablets/30 days
sorafenib (Nexavar)	Unresectable Liver Carcinoma;		
	Advanced Renal Cell Carcinoma;	200 mg tablets	120 tablets/30
ganaria carafanih	Locally Recurrent or Metastatic	200 mg tablets	days
generic sorafenib tosylate	Progressive Thyroid Cancer		
lusyiale	Desmoid Tumors	200 mg tablets	60 tablets/30 days

<sup>\*</sup>Quantity limits are based on recommended daily dose of lenvatinib (Lenvima) for each indication; QL exceptions allowed only for dose reductions



#### **Initial Evaluation**

- I. Lenvatinib (Lenvima), pazopanib (Votrient), generic pazopanib, sorafenib (Nexavar), or generic sorafenib tosylate may be considered medically necessary when the following criteria are met:
  - A. The member is 18 years of age or older; AND
  - B. The medication is prescribed by, or in consultation with, an oncologist; AND
  - C. The member has <u>not</u> experienced disease progression while on other multi-TKIs [e.g., lenvatinib (Lenvima), pazopanib (Votrient), sorafenib (Nexavar)] unless outlined below (e.g., Renal Cell Carcinoma); **AND**
  - D. A diagnosis of one of the following:
    - 1. Renal Cell Carcinoma (RCC); AND
      - The member has advanced (relapsed, stage III) or metastatic (stage IV) disease; AND
      - ii. The request is for first-line systemic therapy; AND
        - a. Lenvatinib (Lenvima) is being requested in <u>combination</u> with pembrolizumab (Keytruda); **OR**
      - iii. The request is for subsequent-line systemic therapy; AND
        - a. The member has had disease progression on, or intolerance to, one anti-angiogenic therapy unless all are contraindicated (e.g., axitinib [Inlyta], bevacizumab [Avastin], cabozantinib [Cabometyx]);
           AND
          - i. The request is for Lenvatinib (Lenvima) in <u>combination</u> with everolimus (Afinitor); **OR**
          - ii. The request is for monotherapy with pazopanib (Votrient);AND
            - 1. Request is for generic pazopanib; **OR** 
              - Treatment with generic pazopanib is contraindicated or was not tolerated; OR
          - iii. The request is for monotherapy with generic sorafenib tosylate; **OR** 
            - Request for brand sorafenib tosylate (Nexavar) and documentation of intolerance or contraindication to generic sorafenib tosylate; OR
    - 2. Hepatocellular Carcinoma (HCC); AND
      - The member has unresectable, advanced (stage III) or metastatic (stage IV) disease; AND
      - ii. The medication will be used as monotherapy; AND
      - iii. The request is for generic sorafenib tosylate; AND
        - a. Provider attests the member is Child-Pugh Class A or Class B7; OR
      - iv. Request for brand sorafenib tosylate (Nexavar) and documentation of intolerance or contraindication to generic sorafenib tosylate; **AND** 
        - a. Provider attests the member is Child-Pugh Class A or Class B7; OR
        - v. The request is for lenvatinib (Lenvima); AND
          - a. Provider attests the member has Child-Pugh Class A; OR
    - 3. Thyroid Carcinoma; AND
      - i. The member has locally recurrent or metastatic (stage IV) disease; AND
      - ii. The member has one of the following subtypes of differentiated thyroid carcinoma:

Washington State Rx Services is administered by

- a. Papillary thyroid carcinoma; OR
- b. Follicular thyroid carcinoma; OR
- c. Hurthle cell thyroid carcinoma; AND
- iii. The disease is refractory to radioactive iodine treatment (RAI); AND
- iv. The request is for monotherapy with lenvatinib (Lenvima); OR
- v. The request is for monotherapy with generic sorafenib tosylate; **OR** 
  - a. Request for brand sorafenib tosylate (Nexavar) and documentation of intolerance or contraindication to generic sorafenib tosylate; **OR**

#### 4. Soft Tissue Sarcoma (STS); AND

- i. The member has advanced (unresectable) or metastatic (stage IV) soft tissue sarcoma (STS); **AND**
- ii. The diagnosis of soft tissue sarcoma (STS) does <u>not</u> include the following histological subtypes:
  - a. Gastrointestinal Stromal Tumors (GIST); OR
  - b. Adipocytic Sarcoma (Liposarcoma); AND
- iii. The request is for pazopanib (Votrient); AND
  - a. The medication will be used as monotherapy; AND
  - The member has had disease progression on at least <u>one</u> anthracycline-based chemotherapy regimen unless all are contraindicated (e.g., doxorubicin, epirubicin, ifosfamide); **AND**
    - i. Request is for generic pazopanib; OR
      - Treatment with generic pazopanib has been ineffective, contraindicated, or not tolerated; OR

#### 5. Endometrial Carcinoma (EC); AND

- i. The member has advanced, or metastatic endometrial carcinoma (EC);
- ii. The disease is <u>not microsatellite</u> instability-high (MSI-H) or mismatch repair deficient (dMMR); **AND**
- iii. The member had disease progression on, or after, at least ONE platinumbased systemic chemotherapy in the first-line setting; **AND**
- iv. The request is for lenvatinib (Lenvima); AND
  - a. Lenvatinib (Lenvima) will be used in <u>combination</u> with pembrolizumab (Keytruda); **OR**

#### 6. Desmoid Tumors (DT); AND

- i. The member has a diagnosis of desmoid tumors confirmed by:
  - An image-guided (CT or ultrasound) core needle or surgical biopsy of the tumor site; AND
  - b. Confirmation of diagnosis by a soft tissue pathologist; AND
  - c. Provider attestation that other germline mutation syndromes (i.e., familial adenomatous polyposis [FAP], Gardner syndrome) and/or myofibroblastic diseases (e.g., sarcoma, gastrointestinal stromal tumor, nodular fasciitis, leiomyoma) have been ruled out; AND
- ii. The member has documentation of tumor progression within the last 6 months; **OR** 
  - a. There is documentation of potential for morbidity (e.g., impairing, or threatening function, physical deformity); **OR**
  - There is documentation of significant symptoms (e.g., severe pain)
     AND;

- iii. The medication is not used in combination with any other oncology therapy; **AND**
- iv. The request is for generic sorafenib tosylate; OR
  - Request for brand sorafenib tosylate (Nexavar) and there is documentation of intolerance or contraindication to generic sorafenib tosylate.
- II. Sorafenib (Nexavar) is considered <u>not medically necessary</u> when criteria above are not met and/or when used for:
  - A. Sorafenib (Nexavar) in combination with erlotinib for Hepatocellular Carcinoma
- III. Lenvatinib (Lenvima), pazopanib (Votrient), sorafenib (Nexavar) are considered <u>investigational</u> when used for all other conditions, including but not limited to:
  - A. Gastrointestinal Stromal Tumor
  - B. Adipocytic Sarcoma/Liposarcoma

#### **Renewal Evaluation**

- I. Member has received a previous prior authorization approval for this agent through this health plan; **AND**
- II. Member is not continuing therapy based off being established on therapy through samples, manufacturer coupons, or otherwise. If they have, initial policy criteria must be met for the member to qualify for renewal evaluation through this health plan; **AND**
- III. Disease response to treatment defined by stabilization of disease or decrease in tumor size or spread; **AND**
- IV. For <u>brand</u> sorafenib tosylate (Nexavar): documentation of intolerance or contraindication to generic sorafenib tosylate; **OR**
- V. For brand pazopanib (Votrient): documentation of intolerance or contraindication to generic pazopannib

#### **Supporting Evidence**

- I. Multi-kinase inhibitors [lenvatinib (Lenvima), pazopanib (Votrient), sorafenib (Nexavar)] exert their actions by inhibiting activities of multiple tyrosine kinases by depriving access to the Cdc37-Hsp90 molecular chaperone unit. This inhibitory activity leads to limiting angiogenesis via various cell surface receptors (e.g., VEGF, FGFR, IL-2 receptor). Multi-kinase inhibitors (multi-TKI) listed under this policy have received FDA-approval for patients 18 years and older. Efficacy and safety of these agents have not been established in the pediatric population.
- II. Many treatment options exist for the conditions listed in this policy (e.g., renal cell carcinoma, hepatocellular carcinoma, thyroid carcinoma and soft tissue carcinoma). Initial and further line therapies in these settings are contingent upon patient specific characteristics. Given the complexities surrounding diagnosis and treatment choices, targeted drug therapies such as multi-kinase inhibitors must be prescribed by, or in consultation with, an oncologist.



III. Multi-kinase inhibitors are considered medically necessary when used as monotherapy. Efficacy and safety of these agents has not been studied in combination with other agents, with the following exceptions: lenvatinib in combination with everolimus for the treatment of renal cell carcinoma, and lenvatinib in combination with pembrolizumab for the treatment of endometrial carcinoma and first-line therapy of renal cell carcinoma.

#### IV. Renal Cell Carcinoma (RCC):

- Sorafenib (Nexavar) was studied in one randomized, double-blind, placebo-controlled, multicenter, Phase 3 trial and one randomized, Phase 2 discontinuation trial. The Phase 2 trial enrolled 202 patients with advanced RCC and included patients with no prior therapy and tumor histology other than clear cell carcinoma. Patients were on therapy for 12 weeks and then randomized to continue sorafenib (Nexavar) or switch to placebo. Sorafenib (Nexavar) had a progression free survival (PFS) of 163 days compared to 41 days for placebo (p=0.0001). The Phase 3 trial included 769 patients with advanced RCC who had received on prior systemic therapy. The primary endpoints included OS and PFS. The median PFS was 167 days for sorafenib (Nexavar) compared to 84 days for placebo with a HR of 0.44 (95% CI 0.35, 0.55).
- Recently, the NCCN guidelines have been updated to favor the use of multi-TKI in combination with immune checkpoint inhibitors (e.g., nivolumab, pembrolizumab). Lenvatinib (Lenvima) in combination with pembrolizumab (Keytruda) was recently studied in a phase 3, randomized, open-label trial (CLEAR study, N=1069) in comparison with lenvatinib (Lenvima) + everolimus (Afinitor), and sunitinib (1:1:1 randomization). PFS was longer with lenvatinib plus pembrolizumab than with sunitinib (median, 23.9 vs. 9.2 months; HR 0.39; 95% CI, 0.32 to 0.49; P<0.001) and was longer with lenvatinib plus everolimus than with sunitinib (median, 14.7 vs. 9.2 months; HR 0.65). Additionally, overall survival (OS) was longer with lenvatinib plus pembrolizumab than with sunitinib (HR 0.66; 95% CI, 0.49 to 0.88; P = 0.005). However, OS was not statistically different in lenvatinib plus everolimus when compared to sunitinib (HR 1.15; 95% CI, 0.88 to 1.50; P = 0.30).
- Additionally, lenvatinib (Lenvima) was studied in combination with everolimus (Afinitor) as a second-line regimen in one randomized, open-label, active-controlled, multicenter, Phase 1b/2 trial with 153 patients with advanced or metastatic RCC who had previously received anti-angiogenic therapy. The PFS for lenvatinib (Lenvima) in combination with everolimus (Afinitor) was 14.6 months compared to 5.5 months for everolimus (Afinitor) alone with a HR of 0.37 (95% CI 0.22, 0.62).
- Current NCCN guideline recommends pazopanib (Votrient) as 'other recommended regimen' in the first-line treatment setting, while sorafenib (Nexavar) has moved to 'useful in certain circumstances' as a subsequent-line option only with a category 3 recommendation. Circumstances for the use of sorafenib (Nexavar) are not defined in the NCCN guideline. Meta-analysis of clinical trials involving head-to-head comparison between multi-TKI shows that newer multi-TKI have better efficacy profile compared to sorafenib (Nexavar). Clinical trial for sorafenib (Nexavar) included patients with previous trials of interferon or cytokine-based regimens only, which are no longer used in the first-line setting.

#### V. Hepatocellular Carcinoma (HCC):



- Sorafenib (Nexavar) was studied in one randomized, double-blind, placebo-controlled, multicenter, Phase 3 trial in 602 patients with unresectable hepatocellular carcinoma (HCC). The primary endpoint was OS. Sorafenib (Nexavar) had an OS of 10.7 months compared to 7.9 months for placebo with a hazard ratio (HR) of 0.69 (95% CI 0.55, 0.87). The median time to progression was 5.5 months for sorafenib (Nexavar) and 2.8 months for placebo with a HR of 0.58 (95% CI 0.45, 0.74).
- Lenvatinib (Lenvima) was studied in one randomized, open-label, active-controlled, non-inferiority, Phase 3 trial in patients with previously untreated unresectable HCC (N=954). The primary efficacy endpoint was OS. Lenvatinib (Lenvima) had a median OS of 13.6 months compared to 12.3 months for sorafenib (Nexavar) with a HR of 0.92 (95% CI 0.79, 1.06). Lenvatinib (Lenvima) had a median PFS of 7.3 months compared to 3.6 months for sorafenib (Nexavar) with a HR of 0.64 (95% CI 0.55, 0.75).
- NCCN guideline for HCC was recently updated to include atezolizumab (Tecentriq) and bevacizumab (Avastin) as the preferred first-line therapy (category 1 recommendation). Sorafenib (Nexavar) and lenvatinib (Lenvima) are other recommended monotherapy options for first-line therapy (category 1) in patients with a Child-Pugh Class A score [or class A/ B7 for sorafenib (Nexavar)], and those who are treatment naïve in the first-line setting. Additionally, lenvatinib (Lenvima) and sorafenib (Nexavar) are also recommended as second-line agents with category 2A NCCN recommendations should there be progression on first-line therapy with atezolizumab (Tecentriq) and bevacizumab (Avastin). Additionally, it should be noted that incidence of hematological, respiratory, and hepatic adverse reactions is significant with a Tecentriq/Avastin regimen. In many situations, members discontinue the regimen due to adverse reactions and transition to multi-TKI agents without having progressed on the first-line therapy.
- NCCN guideline notes that sorafenib (Nexavar) may be used after disease progression on lenvatinib (Lenvima). However, there is no clinical data to support the use of lenvatinib (Lenvima) after disease progression with sorafenib (Nexavar). Neither of these therapies have been studied in large scale clinical trials to support the use after progression on the other. NCCN guidelines for HCC advise caution while using sorafenib (Nexavar) in patients with Child-Pugh Class B7. More than 95% of participants enrolled in the studies of sorafenib (Nexavar) as well as lenvatinib (Lenvima) had Child-Pugh score class A liver function. Safety data for patients with Child-Pugh score classes B or C are limited, and the recommended dose is uncertain. Additionally, in a systematic review meta-analysis of 8678 patients treated with first-line sorafenib therapy for advanced HCC, Child-Pugh B liver function was associated with a significantly worse OS compared with Child-Pugh A liver function (HR, 2.82 [95% CI, 2.04 to 3.92]; 4 studies). Estimated median OS was 7.2 months for the entire cohort, 8.8 months in patients with Child-Pugh A, and 4.6 months in patients with Child-Pugh B7.

#### VI. Thyroid Carcinoma:

• In the setting of thyroid carcinoma, sorafenib (Nexavar) was studied in one randomized, double-blind, placebo-controlled, multicenter, Phase 3 trial with 417 patients, who had locally recurrent or metastatic, progressively differentiated thyroid carcinoma. All participants were refractory to radioactive iodine (RAI) regimen. The primary efficacy



- outcome was PFS. Sorafenib (Nexavar) had a median PFS of 10.8 months compared to 5.8 months for placebo with a HR of 0.59 (95% CI 0.46, 0.76).
- Lenvatinib (Lenvima) was studied in one randomized, double-blind, placebo-controlled Phase 3 trial in patients with locally recurrent or metastatic differentiated thyroid cancer refractory to RAI (N=392). The primary efficacy endpoint was PFS. Lenvatinib (Lenvima) had a median PFS of 18.3 months compared to 3.6 months for placebo with a HR of 0.21 (95% CI 0.16, 0.28).
- NCCN guidelines recommend lenvatinib (Lenvima) as the preferred regimen and sorafenib (Nexavar) as other recommended regimen for advanced and metastatic thyroid carcinoma (category 2A recommendations). NCCN considers lenvatinib (Lenvima) to be the preferred agent due to its response rate of 65% compared to 12% for sorafenib (Nexavar), although these agents have never been compared in head-to-head trials. Additionally, lenvatinib (Lenvima) and sorafenib (Nexavar) have not been studied in the settings of medullary and anaplastic thyroid carcinomas.

#### VII. Soft Tissue Sarcoma (STS):

Pazopanib (Votrient) was studied as a targeted therapy option for the treatment of advanced Soft Tissue Sarcoma (STS) in one randomized, double-blind, placebo-controlled, multicenter, Phase 3 trial (N=369). Enrolled patients had metastatic STS who had failed at least one anthracycline-based chemotherapy regimen. Although patients with most histological subtypes of STS were included in this trial, patients with gastrointestinal stromal tumors (GIST) and adipocyte tumors (liposarcoma) were excluded (of note, there are around 50 histological subtypes of STS). Histological subtype patient distribution for this trial consisted of 47% leiomyosarcoma, 10% synovial sarcoma, and 47% other soft tissue sarcomas. The primary endpoint was PFS. Pazopanib (Votrient) significantly prolonged PFS at 4.6 months vs 1.6 months for placebo (p<0.0001). There was no statistical difference between pazopanib (Votrient) and placebo for OS. NCCN guidelines recommend pazopanib (Votrient) as an option for palliative therapy for patients with progressive, unresectable, or metastatic STS with a category 2A recommendation.</p>

#### VIII. Endometrial Carcinoma (EC):

- Advanced endometrial carcinomas have a poor prognosis, continued annual increase in incidence and disease related mortality. Nearly 84% of patients with recurrent endometrial carcinoma (EC) have microsatellite stable (MSS) or microsatellite-indeterminate tumors. Based on historical clinical trial data, although pembrolizumab is effective for microsatellite instability-high (MSI-H) disease (objective response rate (ORR), 57.1%), it appears less effective for MSS disease (best response was PR, 2/18 patients). Similarly, in a phase II study of lenvatinib monotherapy for advanced, previously treated, endometrial cancer, the ORR was 14.3% and the median PFS was 5.4 months. Thus, as monotherapy, lenvatinib and pembrolizumab do not have substantial evidence of efficacy for advanced EC. However, a novel approach to use these two agents in combination has been considered. Subsequent to FDA-approval, NCCN guideline for uterine carcinoma has provided a category 2A recommendation to the use of above combination, for the treatment of recurrent, high-risk and metastatic EC as a subsequent-line treatment option.
- Surgery is often the initial treatment for early-stage endometrial cancer and consists of a hysterectomy, often along with a salpingo-oophorectomy, and removal of lymph nodes.



- In some cases, depending on localized metastases, debulking may be required. Post-surgical adjuvant regimens may utilize radiation therapy and/ or platinum-based chemotherapy as preferred treatment options. For advanced stage (stage III or IV) EC, or when a member is not a candidate for surgery, systemic chemotherapy (platinum-based regimen preferred), and hormone therapy (e.g., tamoxifen, fulvestrant) are first-line treatment options.
- In a pivotal trial leading to US-FDA approval, Lenvatinib (Lenvima) was studied in combination with pembrolizumab (Keytruda) in a single-arm, open-label, Phase 1b/2 trial (Keynote146/ Study111; N=108) in patients with metastatic endometrial carcinoma after progression on at least one prior systemic therapy. All patients in this trial were exposed to platinum-based chemotherapy in the first-line setting. The primary efficacy outcome, ORR at week 24, was 38.3% (95% CI, 28.8, 47.8). Median duration of response (DoR) for responding participants was 21.2 months (95%CI; 7.6-NR). Additionally, a median PFS of 7.4 months (95% CI; 5.3-8.7) and a median OS of 16.7 months (95% CI; 15.0-NE) were reported. This led to an accelerated FDA approval of lenvatinib (Lenvima) for the treatment of EC in combination with pembrolizumab (Keytruda).
- As of August 2021, efficacy and safety outcomes from a follow-up single-arm, open-label, randomized, active-controlled phase 3 trial have been reported. Keynote-775 / Study 309 (N=827) compared efficacy and safety of the combination therapy with lenvatinib (Lenvima) and pembrolizumab (LEN+Pembro), with a treatment of physician's choice (TPC; doxorubicin or paclitaxel) via a 1:1 randomization. Randomization was further stratified by DNA mismatch repair (MMR) status (i.e., pMMR versus dMMR) and microsatellite stability (MSI-H versus MSS). Primary efficacy outcomes were PFS and OS. All participants had prior progression on or after a platinum-based chemotherapy and no previous exposure to PD-1/ PD-L1 therapy. At median 12.2 months of follow-up, PFS was significantly improved with LEN + pembro versus TPC in pMMR advanced EC (median 6.6 vs 3.8 months: HR 0.60). OS in this population subset was significantly longer with LEN + pembro versus TPC (median 17.4 vs 12.0 months; HR 0.68). Additionally, efficacy outcomes in the overall trial population (both pMMR and dMMR EC) also favored LEN+ Pembro over TPC [median OS 18.3 vs 11.4 months (HR 0.62) and median PFS 7.2 vs 3.8 months (HR 0.56)]. However, given the majority participants in this clinical trial had MSS/pMMR EC (n=697 out of 827), the FDA approval is limited to the treatment of MSS/pMMR EC.

#### IX. Desmoid Tumors (DT):

- Desmoid tumors (DT) are rare, noncancerous growths, that are unable to metastasize and occur as a result of mutations in fibroblasts of connective tissue. DT can arise anywhere in the body, but most commonly appear in the abdominal/intra-abdominal area. The clinical course is variable, often with an initial growth phase followed by long periods of arrest and regression. Symptoms commonly include pain, fatigue, deformity, and functional impairment. Although non-malignant, DT can progress in size if left untreated and increase the risk of invasion into local organs.
- Sorafenib (Nexavar) for the treatment of DT was studied in one Phase 3, double-blind, placebo-controlled trial. Eligible patients were required to have newly diagnosed DT, or progressive DT and either had not received previous treatment for progressing DT that were not amenable to surgery or had refractory or recurrent DT after at least one line of

- therapy. Median subject age was 37 years, majority female (69%), and extra-abdominal tumor-location (57%). Fifty four percent of the subjects in the sorafenib (Nexavar) group were newly diagnosed with DT, while the remaining 46% had recurrent disease after at least one form of previous treatment. The treatment experienced sofenib (Nexavar) group treatments included surgery (46%), radiation therapy (12%), and systemic therapy (36%). The primary outcome was progression-free survival (PFS). Secondary endpoints included objective response rate (ORR) and overall survival (OS). Results showed a statistically significant 87% reduction of disease risk progression in subjects who received sorafenib (Nexavar) versus subjects who received placebo (hazard ratio [HR] = 0.13; p< 0.001).
- A definitive diagnosis of DT requires histopathologic analysis of a biopsy sample of the tumor which is examined for presence of desmoid cells. Both DTWG (2020) and NCCN soft tissue sarcoma (2023) guidelines recommend a histological diagnosis of DT via an image-guided (CT or ultrasound) core needle or surgical biopsy of the tumor site. Due to rarity of disease and association with other germline mutation syndromes (i.e., familial adenomatous polyposis [FAP], Gardner syndrome), it is essential to rule out potential for differential diagnosis without association to desmoid tumors (e.g., Gardner syndrome). DT also shares similarities with other myofibroblastic diseases (e.g., sarcoma, gastrointestinal stromal tumor, nodular fasciitis, leiomyoma) with 30% to 40% of DT cases reported to be misdiagnosed following histologic analysis. NCCN guidelines recommend evaluation and treatment by a multidisciplinary team with expertise and experience in desmoid tumors; however, DTWG guidelines require confirmation of diagnosis by a soft tissue pathologist.
- Both DTWG (2020) and NCCN (V 2.2023) guidelines recommend active surveillance/observation alone until the tumor has shown progression and is accompanied by significant symptom burden, at which point, active treatment is pursued. NCCN guidelines also recommend active treatment if progression of DT is accompanied by potential for morbidity. Guidelines recommend earlier active treatment in the case of nonprogressive DT in anatomical locations where progression of the tumor would be morbid. The Phase 3, placebo-controlled study included patients with either newly diagnosed or progressing desmoid tumors within 6 months of registration. Inclusion criteria encompassed patients who had symptomatic, progressive, or morbid disease unresectable to surgery. There is currently sufficient evidence to support the use of sorafenib (Nexavar) in subjects with nonprogressive DT.
- The use of sorafenib (Nexavar) has not been studied in combination with other chemotherapy agents (e.g., methotrexate and vinorelbine) or tyrosine kinase inhibitors (TKI's) such as pazopanib for use in desmoid tumors. Due to the lack of safety and efficacy data with a combination regimen, use of sorafenib (Nexavar) is not recommend with any other oncology therapy for the management of desmoid tumors.

#### **Investigational or Not Medically Necessary Uses**

- I. Lenvatinib (Lenvima), pazopanib (Votrient), sorafenib (Nexavar) have not been FDA-approved, or sufficiently studied for safety and efficacy for the conditions or settings listed below:
  - A. Gastrointestinal Stromal Tumor
  - B. Adipocytic Sarcoma/Liposarcoma



- i. Pazopanib (Votrient) was studied as a targeted therapy option for the treatment of advanced Soft Tissue Sarcoma (STS) in one randomized, double-blind, placebocontrolled, multicenter, Phase 3 trial (N=369). Enrolled patients had metastatic STS who had failed at least one anthracycline-based chemotherapy regimen. Although patients with most histological subtypes of STS were included in this trial, patients with gastrointestinal stromal tumors (GIST) and adipocyte tumors (liposarcoma) were excluded.
- C. Sorafenib (Nexavar) in combination with erlotinib for Hepatocellular Carcinoma
  - i. Sorafenib (Nexavar) in combination with erlotinib, was studied in a randomized, placebo-controlled, Phase 3 trial in 720 patients with advanced HCC. Results found that the combination did not significantly improve survival relative to sorafenib (Nexavar) in combination with placebo. The combination had a significantly lower disease control rate (p=0.021) and a shorter treatment duration of 86 days compared to 123 days for sorafenib/erlotinib and sorafenib/placebo, respectively.

#### **References**

- 1. Lenvima [Prescribing Information]. Woodcliff Lake, NJ: Eisai, Inc. July 2021.
- 2. Votrient [Prescribing Information]. East Hanover, NJ: Novartis Pharmaceuticals. August 2020.
- 3. Nexavar [Prescribing Information]. Whippany, NJ: Bayer Healthcare Pharmaceuticals, Inc. July 2020.
- Motzer R, Alekseev B, et al. Lenvatinib plus Pembrolizumab or Everolimus for Advanced Renal Cell Carcinoma. N Engl J Med. 2021 Apr 8;384(14):1289-1300.
- 5. Makker V, Rasco D et al. Lenvatinib plus pembrolizumab in patients with advanced endometrial cancer: an interim analysis of a multicenter, open-label, single-arm, phase 2 trial. Lancet Oncol. 2019 May;20(5):711-718.
- Gilbert JA. Pazopanib for advanced liposarcoma. Lancet Oncol. 2017 Oct;18(10): e564. doi: 10.1016/S1470-2045(17)30663-0.
- 7. Chamberlain FE, et al. Pazopanib in patients with advanced intermediate-grade or high-grade liposarcoma. Expert Opin Investig Drugs. 2019 Jun;28(6):505-511.
- 8. Olivier Mir MD et al. PAZOGIST trial, Lancet Oncology; 2016; 17 (55) 632-641.
- 9. National Comprehensive Cancer Network. NCCN Guidelines: Soft Tissue Sarcoma. Version 2.2021. Updated April 28, 2021.
- 10. National Comprehensive Cancer Network. NCCN Guidelines: Kidney Cancer. Version 1.2022. Updated July 1, 2021.
- 11. National Comprehensive Cancer Network. NCCN Guidelines: Hepatobiliary Cancers. Version 3.2021. Updated June 15, 2021.
- 12. National Comprehensive Cancer Network. NCCN Guidelines: Thyroid Carcinoma. Version 1.2021. Updated April 9, 2021.
- 13. National Comprehensive Cancer Network. NCCN Guidelines: Uterine Neoplasms. Version 3.2021. Updated June 6,
- 14. Gounder MM, Mahoney MR, et al. Sorafenib for Advanced and Refractory Desmoid Tumors. N Engl J Med. 2018 Dec 20;379(25):2417-2428.
- 15. Makker V, Taylor MH, et al. Lenvatinib Plus Pembrolizumab in Patients With Advanced Endometrial Cancer. J Clin Oncol. 2020 Sep 10;38(26):2981-2992.
- 16. Makker V et al. 2021; A multicenter, open-label, randomized, phase III study to compare the efficacy and safety of lenvatinib in combination with pembrolizumab versus treatment of physician's choice in patients with advanced

<sup>\*</sup> The Moda Split Fill program is a physician-centric, patient engagement program intended to provide enhanced patient and physician support while accomplishing the goals of minimizing waste and avoiding incremental healthcare costs due to medication intolerance and unexpected change or termination of therapy regimen. Under the Split Fill program, the identified medications are programmed for fills of up to a 14 or 15-day supply for the duration of the first three months (86 or 90 days) of therapy. This program affords additional interactions with a specialty pharmacist, allowing more frequent assessments of side effects and barriers to adherence. Each fill is administered at half of the member cost-share, thereby reducing the economic burden if they must discontinue therapy mid-month.

- endometrial cancer; Soc. Gyn. Oncol. SGO2021 Virtual Annual Meeting on Women's Cancers; mar 19 2021; abstract 11512; https://157slyoyo4y17zpa538hczs1-wpengine.netdna-ssl.com/wp-content/uploads/2021/01/FRIDAY 2021-Virtual-Annual-Meeting-on-Womens-Cancer.pdf
- 17. National Comprehensive Cancer Network. Soft Tissue Sarcoma (Version 3.2023). NCCN. Updated December 12, 2023. Accessed December 18, 2023. https://www.nccn.org/professionals/physician\_gls/pdf/sarcoma.pdf
- 18. Desmoid Tumor Working Group. The management of desmoid tumours: A joint global consensus-based guideline approach for adult and paediatric patients. Eur J Cancer. 2020;127:96-107. doi:10.1016/j.ejca.2019.11.013

#### **Related Policies**

Policies listed below may be related to the current policy. Related policies are identified based on similar indications, similar mechanisms of action, and/or if a drug in this policy is also referenced in the related policy.

Policy Name	Disease state		
	Differentiated Thyroid Carcinoma (DTC)		
cabozantinib (Cabometyx)	Renal Cell Carcinoma (RCC)		
	Hepatocellular Carcinoma (HCC)		
	Angiomyolipoma of the kidney, tuberous sclerosis syndrome		
	Breast cancer, advanced, HR+, HER2 -, in combination with exemestane after failure with letrozole or anastrozole		
everolimus (Afinitor, Afinitor Disperz)	Neuroendocrine tumor, gastrointestinal, lung or pancreatic, unresectable locally advanced or metastatic		
	Renal Cell Carcinoma (RCC)		
	Subependymal giant cell astrocytoma		
	Partial seizure, adjunct, tuberous sclerosis syndrome		
fedratinib (Inrebic®) Policy	Myelofibrosis		
nirogacestat (Ogsiveo™) Policy	Desmoid tumors		
	Colorectal Cancer		
regorafenib (Stivarga)	Gastrointestinal Stromal Tumor		
	Hepatocellular Carcinoma		
vandetanib (Caprelsa)	Locally advanced or metastatic medullary thyroid cancer		
	Gastrointestinal stromal tumor		
sunitinib (Sutent)	Renal Cell Carcinoma (RCC)		
	Neuroendocrine pancreatic tumor		

#### **Policy Implementation/Update:**

Action and Summary of Changes	Date		
Added requirement to trial generic pazopanib prior to branded Votrient			
Added desmoid tumors as a covered indication to generic and brand sorafenib (Nexavar)	02/2024		
Added requirement to trial generic pazopanib prior to branded Votrient	11/2023		
Added requirement to trial generic sorafenib tosylate prior to branded Nexavar	06/2022		
Rearranged and updated Lenvima dosing and quantity limits based on recommended maximum dose for each indication; QL exceptions would be allowed only for dose reductions			
Moved "Sorafenib (Nexavar) for the treatment of desmoid tumors (aggressive fibromatosis)" out of the "Not Medically Necessary" section to "Investagtional Use" section; Changed policy name from "lenvatinib (Lenvima™), pazopanib (Votrient®), sorafenib (Nexavar®)" to "Multi-Targeted Tyrosine Kinase Inhibitors (Multi-TKI)"	10/2021		
Updated policy to include Lenvima and pembrolizumab combination therapy for endometrial carcinoma and as first-line therapy for RCC; In the HCC setting: removed criteria requiring member being treatment-naïve allowing coverage in first-line as well as 2 <sup>nd</sup> -line settings, added requirement for Child-Pugh class A/B7. Updates to supporting evidence sections.	09/2021		

Added clinical trial data for sorafenib (Nexavar) in the setting of desmoid tumors to the supporting evidence (investigational and not medically necessary uses: C.ii)	04/2021	
Updated supporting evidence for investigational indication of endometrial carcinoma for Lenvima	12/2020	
Transitioned criteria to policy format and merged into one policy; Updated criteria to include lenvatinib (Lenvima) requires failure of at least one anti-angiogenic therapy and combination therapy of lenvatinib (Lenvima) with everolimus (Afinitor); Updated disease staging requirements for most indications; Updated information on endometrial cancer for lenvatinib (Lenvima); Updated supporting evidence section		
Previous reviews  Lenvima: Updated indication to include advanced renal cell carcinoma (2017), updated indication to include unresectable hepatocellular carcinoma (2018)  Votrient: Updated to reflect FDA approved indications and quantity limits (2016)  Nexavar: Updated to reflect FDA approved indications (2016)		
Criteria created  • Lenvima: 2015  • Votrient: 2012  • Nexavar: 2012		



## nedosiran (Rivfloza™)



Policy Type: PA/SP

### Pharmacy Coverage Policy: UMP295

#### Description

Nedosiran (Rivfloza) is a subcutaneously injected *LDHA*-directed small interfering RNA indicated to lower urinary oxalate levels in those with primary hyperoxaluria type 1 (PH1).

#### **Length of Authorization**

Initial: Six monthsRenewal: 12 months

#### **Quantity Limits**

Product Name	Indication	Dosage Form	Quantity Limit
	Primary hyperoxaluria type 1	80mg vial*	2 vials/28 days
nedosiran (Rivfloza)	(PH1) with relatively preserved kidney function (e.g., eGFR ≥ 30	128mg pre-filled syringe*	1 pre-filled
(MVIIOZa)	mL/min/1.73 m <sup>2</sup> )	160mg pre-filled syringe*	syringe/28 days

<sup>\*</sup>Dosing is based on member's weight. Please see appendix.

#### **Initial Evaluation**

- I. Nedosiran (Rivfloza) may be considered medically necessary when the following criteria are met:
  - A. Member is 9 years of age or older; AND
  - B. Documentation of member's weight; AND
  - C. Medication is prescribed by, or in consultation with, a nephrologist, urologist, or medical geneticist; **AND**
  - D. Medication will not be used in combination with lumasiran (Oxlumo); AND
  - E. A diagnosis of primary hyperoxaluria type 1 (PH1) when the following are met:
    - Diagnosis of PH1 confirmed with alanine glyoxylate aminotransferase (AGXT)
      mutation via genetic testing or liver enzyme analysis; AND
    - 2. Member has not undergone a liver transplant; AND
    - 3. Provider attestation that the member has an eGFR ≥30mL/min/1.73m<sup>2</sup>; AND
    - 4. Documentation of baseline for one or more of the following:
      - i. Urinary oxalate excretion level (corrected for BSA)
      - ii. Spot urinary oxalate: creatinine ratio
      - iii. Estimated glomerular filtration rate (eGFR)
      - iv. Plasma oxalate level; AND
    - 5. Medication will be used in combination with pyridoxine; **OR** 
      - i. Member has been classified as a non-responder to pyridoxine after a threemonth trial
- II. Nedosiran (Rivfloza) is considered <u>investigational</u> when used for all other conditions, including but not limited to:

- A. Primary hyperoxaluria type 2 (PH2)
- B. Primary hyperoxaluria type 3 (PH3)
- C. When used in combination with lumasiran (Oxlumo)

#### **Renewal Evaluation**

- I. Member has received a previous prior authorization approval for this agent through this health plan or has been established on therapy from a previous health plan; **AND**
- II. Member is not continuing therapy based off being established on therapy through samples, manufacturer coupons, or otherwise. If they have, initial policy criteria must be met for the member to qualify for renewal evaluation through this health plan; **AND**
- III. Documentation of member's weight; AND
- IV. Medication will not be used in combination with lumasiran (Oxlumo); AND
- V. Member has not undergone a liver transplant; AND
- VI. Attestation member has an eGFR ≥30mL/min/1.73m2; AND
- VII. Member has exhibited improvement or stability of disease symptoms as evidenced by <u>at least</u> one of the following:
  - A. Decrease in urinary oxalate excretion from baseline
  - B. Reduction in spot urinary oxalate: creatinine ratio from baseline
  - C. Stabilization of glomerular filtration rate
  - D. Decrease in plasma oxalate level from baseline; AND
- VIII. Medication will be used in combination with pyridoxine; **OR** 
  - A. Member has been classified as a non-responder to pyridoxine after a three-month trial

#### **Supporting Evidence**

- I. Nedosiran (Rivfloza) is a LDHA-directed small interfering RNA, FDA-approved to lower urinary oxalate levels in those nine years of age and older with primary hyperoxaluria type 1 (PH1) and relatively preserved kidney function (e.g., eGFR ≥ 30 mL/min/1.73 m²). The efficacy and safety of nedosiran (Rivfloza) has not been established in patients under the age of nine. Dosing of nedosiran (Rivfloza) is based on actual body weight.
- II. Primary hyperoxaluria (PH) is a group of autosomal recessive disorders of hepatic glyoxylate metabolism that cause the overproduction of endogenous oxalate a redundant metabolic end product that is excreted primarily via the kidneys. Primary hyperoxaluria type 1 (PH1) is the most common and severe type of PH, due to mutations of the *AGXT* gene. Variants of this gene result in enhanced oxalate production. In high levels, oxalate forms crystals which can deposit in various parts of the body. As oxalate is typically excreted in the urine, the kidney is the prime target for oxalate deposition resulting in nephrocalcinosis, kidney stones, and end-stage kidney disease (ESKD). Some patients progress to systemic oxalosis when the GFR falls <30 to 40 mL/min per 1.73 m² which results in calcium oxalate deposits in the heart, blood vessels, joints, bones, and retinas.
- III. PH1, which accounts for approximately 80% of PH cases, has an estimated prevalence of one to three per million in Europe and North America. Age at diagnosis varies, with some not being diagnosed until adulthood, and the median age at diagnosis is 5 years old. Those with more



- severe disease present earlier in life with a diagnosis in infancy, accounting for approximately 26% of patients.
- IV. Given the complexities related to diagnosis, treatment, and management of PH1, treatment in this disease space must be initiated by, or in consultation with, a specialist (e.g., nephrologist, urologist, or medical geneticist).
- V. Nedosiran (Rivfloza) was studied in a Phase 2, multinational, double-blind, placebo-controlled trial (PHYOX2) of 35 patients with genetically confirmed PH1 (n=29) or PH2 (n=6). Participants also had to have a 24-hour urinary oxalate (Uox) excretion of ≥0.7 mmol and an estimated glomerular filtration rate (eGFR) ≥ 30 mL/min/1.73 m². Patients were randomized 2:1 to receive nedosiran (Rivfloza) or placebo. All participants were instructed to continue their standard of care (conservative) therapies. Median age: 20 years (range: 9–46 years), 51% female, 71% White, 17% Asian. Baseline demographic and disease characteristics were generally balanced between the two treatment arms, with the exception of 24-hour Uox excretion at baseline, which was higher in the placebo arm (1.33 vs 1.96 mmol/24 hr). The primary efficacy outcome was the percent change from baseline in 24-hour Uox excretion, as assessed by area under the curve (AUC) from day 90 to day 180. Key secondary endpoints included the proportion of participants reaching normal or near-normal 24-hour Uox excretion on at least two consecutive visits, starting at day 90.
- VI. The least-squares (LS) mean AUC 24-hour Uox was -3486 (95% CI: -5025, -1947) in the nedosiran (Rivfloza) group compared to 1490 (95% CI: 781, 3761) in the placebo group; a between group difference of 4976 (95% CI: 2803, 7149; p< 0.0001) was detected. The LS mean percent change from baseline in 24-hour urinary oxalate excretion (corrected for BSA in patients <18 years of age) averaged over Days 90, 120, 150 and 180, was -37% (95% CI: -53%, -21%) in the nedosiran (Rivfloza) group and 12% (95% CI: -12%, 36%) in the placebo group, for a between group difference of 49% (95% CI: 26%, 72%). Among patients with PH1, the between group difference was 56% (95% CI: 33%, 80%).
- VII. While nedosiran (Rivfloza) demonstrated statistically significant results for the primary endpoint and this surrogate endpoint is accepted as a clinically meaningful endpoint by the FDA, the magnitude of AUC reduction correlating to a clinically significant impact is unclear at this time. The key secondary endpoint was only achieved in 48% of patients and was driven by patients who achieved a near-normalized 24-hour Uox, rather than those with normalized 24-hour Uox. Additionally, the secondary endpoint results may be difficult to reconcile as baseline characteristics between the treatment groups were unbalanced, and results may favor the study drug. Therefore, the quality of evidence is considered low.
- VIII. Per the clinical practice recommendations for primary hyperoxaluria genetic testing is the gold standard for the diagnosis of all three types of PH. The consensus statement recommends that all patients who are suspected to have PH should undergo genetic assessment, as genetic confirmation of PH and typing are pivotal to the management of these patients. PH1 is due to mutations of the AGXT gene. Whereas PH2 is due to a deficiency in glyoxylate and hydroxypyruvate reductase (GRHPR) and PH3 is due to the loss of function of the mitochondrial enzyme 4-hydroxy-2-oxoglutarate adolase (HOGA). Biochemical assessment has an important role in the diagnostic workup of patients with symptoms suggestive of PH and can focus genetic testing. It can also be used as an indication of therapeutic response. However, measurement of

- oxalate and relevant metabolites is not without difficulty, and one must interpret the results carefully, taking all potential flaws into account.
- IX. Liver transplantation is the only curative intervention for PH1 as it corrects the underlying enzymatic defect due to mutations of the *AGXT* gene. Use and efficacy of nedosiran (Rivfloza) after transplant has not been evaluated in clinical trials.
- IX. While the primary endpoint in clinical trials was 24-hour urinary oxalate excretion, it may be difficult for some patients to obtain a 24-hour urine collection in clinical practice. This can especially be noted in infants and small children who are not toilet trained, working adults, and school aged children. As a result, oxalate excretion can be evaluated by measuring the molar oxalate:creatinine ratio in spot urine samples. A 24-hour oxalate excretion does not correlate perfectly with oxalate-to-creatinine ratio, possibly as a consequence of imperfect urine collections and the effect of body size, which influences creatinine excretion and may therefore affect the oxalate-to-creatinine ratio. However, available evidence suggests that either measurement can be used to monitor response to treatment. Plasma oxalate can be a useful biomarker in PH1 as urinary oxalate measurements may be falsely low in patients with kidney insufficiency and progressive disease, which is common in patients with type 1 disease. In this setting, plasma oxalate levels may be useful, as there is an inverse relation between plasma oxalate and kidney function in children with early stages of chronic kidney disease where oxalate excretion has declined to such an extent that urine results are misleading. Lastly, estimated glomerular filtration rate can help to assess progression in ESKD in PH1 patients.
- X. The efficacy and stability of symptoms can be assessed by multiple surrogate endpoints as compared to baseline (i.e., a decrease in urinary oxalate excretion from baseline, reduction in spot urinary oxalate: creatinine ratio from baseline, stabilization of glomerular filtration rate, decrease in plasma oxalate level from baseline). Therefore, improvement or stability in one metric provides enough evidence to support continuation of therapy.
- X. Aside from drug therapies general measures used in all patients with PH1 include: hyperhydration, citrate and magnesium supplements to increase urinary oxalate solubility, and pyridoxine (vitamin B6). Pyridoxine is variably effective in some genotypes and is trialed for three to 6 months to see if the patient is a responder. Liver transplant is curative as it corrects the mutation in the AGXT gene but is associated with significant morbidity. Some patients may undergo sequential or isolated liver-kidney transplants.

#### **Investigational or Not Medically Necessary Uses**

- I. Nedosiran (Rivfloza) has not been FDA-approved, or sufficiently studied for safety and efficacy for the conditions or settings listed below:
  - A. Primary hyperoxaluria type 2 (PH2)
    - i. Only six patients diagnosed with PH2 were included in the nedosiran (Rivfloza) pivotal trial (PHYOX2). There was no consistent pattern observed for 24-hour Uox excretion in treated or untreated PH2 participants, thus the safety and efficacy of nedosiran (Rivfloza) in PH2 remains investigational.
  - B. Primary hyperoxaluria type 3 (PH3)
    - i. Nedosiran (Rivfloza) has not been FDA-approved, or sufficiently studied for safety and efficacy for PH3.
  - C. When used in combination with lumasiran (Oxlumo)



i. On November 23, 2020, FDA approved lumasiran (Oxlumo) to lower urinary oxalate levels, a surrogate for kidney stones and loss of kidney function, in pediatric and adult patients with PH1 who have relatively preserved kidney function. Lumasiran (Oxlumo) is a small interfering ribonucleic acid (siRNA) that reduces levels of the glycolate oxidase enzyme by targeting the hydroxyacid oxidase 1 (HAO1) messenger ribonucleic acid (mRNA) in hepatocytes. On October 6, 2022, lumasiran (Oxlumo) was also approved to lower plasma oxalate, a surrogate for systemic manifestations of PH1, in patients with more advanced kidney disease. While both lumasiran (Oxlumo) and nedosiran (Rivfloza) are siRNA therapies approved for the treatment of PH1, their concurrent use has not been evaluated for safety or efficacy.

#### **Appendix**

Table 1: FDA approved dosing

Age	<b>Body Weight</b>	Dosing Regimen
Adults and adolescents	≥ 50 kg	160 mg once monthly (Pre-filled Syringe, 1mL)
12 years and older	< 50 kg	128 mg once monthly (Pre-filled Syringe, 0.8mL)
	≥ 50 kg	160 mg once monthly (Pre-filled Syringe, 1mL)
Children 9 to 11 years	< 50 kg	3.3 mg/kg once monthly, not to exceed 128 mg
		(Vial, dose volume rounded to nearest 0.1 mL)

#### References

- 1. Rivfloza. Package Insert. Novo Nordisk Inc; September 2023.
- 2. Baum MA, Langman C, Cochat P, et al. PHYOX2: a pivotal randomized study of nedosiran in primary hyperoxaluria type 1 or 2. Kidney Int. 2023;103(1):207-217.
- 3. Groothoff JW, Metry E, Deesker L, et al. Clinical practice recommendations for primary hyperoxaluria: an expert consensus statement from ERKNet and OxalEurope. Nat Rev Nephrol. 2023;19(3):194-211.

#### **Related Policies**

Currently there are no related policies.

#### **Policy Implementation/Update:**

Action and Summary of Changes	Date
Policy created.	02/2024



### nemolizumab (Nemluvio®) ## ArrayRx **UMP POLICY**



Policy Type: PA/SSP Pharmacy Coverage Policy: UMP312

#### Description

Nemolizumab (Nemluvio) is an interleukin-31 (IL-31) receptor alpha antagonist.

#### **Length of Authorization**

Initial: 12 months Renewal: 12 months

#### **Quantity Limits**

<b>Product Name</b>	Indication	Dosage Form	Quantity Limit
nemolizumab (Nemluvio)	Prurigo Nodularis	30 mg prefilled pen	First month: 2 (30mg) prefilled pens/28 days  Maintenance:  • Under 90kg: 1 (30mg) prefilled pen/28 days  • 90kg or more: 2 (30mg) prefilled pens/28 days
	Atopic Dermatitis		First month: 2 (30mg) prefilled pens/28 days  Maintenance: 1 (30mg) prefilled pen/28 days

#### **Initial Evaluation**

- Nemolizumab (Nemluvio) may be considered medically necessary when the following criteria are met:
  - A. Medication is prescribed by, or in consultation with, a dermatologist; AND
  - B. Medication will not be used in combination with another biologic for the treatment of prurigo nodularis or atopic dermatitis [e.g., dupilumab (Dupixent), upadacitinib (Rinvoq)]; **AND**
  - C. A diagnosis of **prurigo nodularis (PN)** when the following are met:
    - 1. Member is 18 years of age or older; AND
    - 2. Member has a confirmed diagnosis of moderate to severe prurigo nodularis based on all of the following:
      - i. Presence of nodules for at least 3 months; AND
      - ii. Disease is moderate to severe in severity (e.g., Peak Pruritis Numeric Rating Scale (PP-NRS) score of at least 7; Investigator Global Assessment (IGA) score of 3 or 4; presence of at least 20 lesions on the body); AND
      - iii. Provider attests the underlying cause of prurigo nodularis (PN) is not considered to be drug-induced or caused by other medical conditions, such as dermatillomania: AND



- 3. Treatment with at least one medium to very high potency topical corticosteroid has been ineffective, not tolerated, or contraindicated; **AND**
- 4. Treatment with at least one of the following has been ineffective or not tolerated, unless <u>all</u> are contraindicated:
  - i. Topical calcineurin inhibitors (e.g., pimecrolimus cream, tacrolimus ointment)
  - ii. Topical vitamin D analogue (e.g., calcipotriene)
  - iii. Phototherapy (UVA or PUVB)
  - iv. Systemic immunosuppressants (e.g. methotrexate or cyclosporine); AND
- 5. Treatment with dupilumab (Dupixent) has been ineffective, contraindicated, or not tolerated; **OR**
- D. A diagnosis of **atopic dermatitis (AD)** when the following are met:
  - 1. Member is 12 years of age or older; AND
  - 2. Body surface area (BSA) involvement of at least 10%; **OR** 
    - i. Involves areas of the face, ears, hands, feet, or genitalia; AND
  - 3. Treatment with at least <u>two</u> of the following groups has been ineffective or not tolerated, unless ALL are contraindicated:
    - i. Group 1: Topical corticosteroids of at least medium/moderate potency (e.g., clobetasol, betamethasone, halobetasol)
    - ii. Group 2: Topical calcineurin inhibitors (e.g. pimecrolimus cream, tacrolimus ointment)
    - iii. Group 3: Branded topical agents crisaborole (Eucrisa) or ruxolitinib (Opzelura); AND
  - 4. Treatment with dupilumab (Dupixent) <u>or</u> upadacitinib (Rinvoq) have been ineffective, contraindicated, or not tolerated; **AND**
  - Medication will be used in combination with topical corticosteroids and/or calcineurin inhibitors unless both are contraindicated
- II. Nemolizumab (Nemluvio) is considered <u>investigational</u> when used for all other conditions, including but not limited to:
  - A. Chronic Kidney Disease with associated moderate to severe pruritis
  - B. Systemic Sclerosis

#### **Renewal Evaluation**

- I. Member has received a previous prior authorization approval for this agent through this health plan or has been established on therapy from a previous health plan; **AND**
- II. Member is not continuing therapy based off being established on therapy through samples, manufacturer coupons, or otherwise. If they have, initial policy criteria must be met for the member to qualify for renewal evaluation through this health plan; **AND**
- III. Medication will not be used in combination with another biologic (e.g., dupilumab [Dupixent]) or Janus Kinase inhibitor (e.g., upadacitinib [Rinvoq]); **AND**
- IV. Member has exhibited improvement or stability of disease symptoms for the following:



- For Prurigo Nodularis (PN): clearance of the skin as determined by Investigator Global Assessment (IGA) score of 0 or 1, reduced prurigo nodularis (PN) nodules, reduction in score on the Peak Pruritis Numeric Rating Scale (PP-NRS) scale
- For Atopic Dermatitis (AD): clearance of the skin as determined by Investigator Global Assessment (IGA) score of 0 or 1, improvement in the Eczema Area and Severity Index-75

#### **Supporting Evidence**

- I. Nemolizumab (Nemluvio) is FDA approved for the treatment of prurigo nodularis in adult patients. It is pending FDA approval in December 2024 for atopic dermatitis. The safety and efficacy in other disease states is unknown.
- II. Due to the complexity of diagnosis and treatment, nemolizumab (Nemluvio) should be prescribed by, or in consultation with a dermatologist.

#### **Prurigo Nodularis**

- I. Prurigo nodularis (PN) is a distinct dermatological condition defined by the presence of chronic pruritis and multiple localized or generalized, elevated, firm, and nodular lesions. The exact underlying cause of PN is unknown, neural and immunologic processes both appear to play a role in its development. Prurigo nodularis (PN) is more common in women, older adults, and African Americans. The disease may arise without any other secondary dermatologic diagnosis, such as atopic dermatitis. Prurigo nodularis (PN) is associated with the severest itch of the various skin conditions as well as significant disease burden, including sleep disruption, anxiety, and depression. Prurigo nodularis (PN) is perpetuated by the sensitization induced by the scratch-itch cycle and treating any underlying cause alone may not provide sufficient relief.
- II. Although literature suggests up to 60% of patients with PN have a history of atopic conditions (atopic dermatitis, allergic rhinitis, asthma, etc.), both drugs induced PN (e.g., opioids, ACE inhibitors, etc.) or PN due to other medical conditions such as neuropathy or psychiatric disease (i.e. dermatillomania, obsessive compulsive disorder, etc.), should be considered and ruled out in the making of a diagnosis of PN. Additionally, short-term lesions, under three months, should also be ruled out for other dermatologic conditions, such as lichen planus. The American Academy of Dermatology (AAD) 2021 guidelines on the diagnosis of management of prurigo nodularis, outline traditional therapies used for PN before biologic therapy, such as dupilumab (Dupixent) or nemolizumab (Nemluvio), were approved. Treatment consists of moderate to very high potency topical steroids (TCS), including intralesional injections, topical calcineurin inhibitors, capsaicin, narrowband ultraviolet (UVB) phototherapy, as well as systemic therapies. Systemic options include oral immunosuppressants, such as low dose methotrexate, cyclosporine, as well as neuromodulators (e.g., gabapentinoids, cannabinoids), antihistamines, and antidepressants (e.g., amitriptyline, doxepin).
- III. Safety and efficacy of nemolizumab (Nemluvio) was studied in two similarly designed Phase 3, double-blind, multicenter, placebo-controlled trials (OLYMPIA 1 and 2). Five hundred and sixty total adult patients, mainly white and diagnosed with prurigo nodularis for at least six months, were randomized 2:1 to receive either nemolizumab (Nemluvio) at 30 mg or 60 mg monthly versus matching placebo. Patients had prior use of topical therapies in 78% in the nemolizumab (Nemluvio) arm and 72% in placebo, with prior systemic therapies of 57% and 62% respectively. Most patients at baseline were on topical steroids (78%) with either antihistamine use (39%), another topical agent (22%), or immunosuppressants (19%); though use was not allowed during the trial period. At baseline, 65% of patients had 20-100 nodules over their body, an average

- Peak Pruritis Numeric Rating Scale (PP-NRS) of 8.5, 58% had Investigator's Global Assessment (IGA) score of 3 (moderate PN), and 42% had IGA score of 4 (severe PN). The co-primary endpoints assessed improvement in skin lesions and pruritis from baseline to Week 16 using PP-NRS and IGA scales.
- IV. Investigator global assessment (IGA) score is a five-point scale rating from 0 (clear, no nodules) to 4 (severe, ≥100 nodules) done by providers to assess disease severity. The peak pruritis numeric rating scale (PP-NRS) is an 11-point scale from 0 (no itch) to 10 (worst itch imaginable) that asks the patient to rate itch at the worst moment during the previous 24 hours, it is interchangeable with the worst itch numeric rating scale. The PP-NRS score is a validated endpoint with a clinical meaningful change seen by improvement of four points. Patients in OLYMPIA 1 and 2 all had an IGA score of 3 or 4 (moderate to severe skin involvement) and a PP-NRS score of ≥7 (severe itch).
- V. Both primary endpoints in OLYMPIA 1 and 2 were met:
  - OLYMPIA 1: A significantly greater improvement in itch intensity and skin lesions with nemolizumab (Nemluvio) treatment was observed at week 16 compared to placebo. There were 58.4% of subjects treated with nemolizumab (Nemluvio) who had a ≥ 4-point improvement in weekly average PP-NRS score from baseline compared to 16.7% in placebo group (P < 0.0001). There were 26.3% of nemolizumab (Nemluvio)-treated subjects achieving IGA success, as defined by an IGA response of 0 (clear) or 1 (almost clear) and a ≥ 2-point reduction from baseline, compared to 7.3% in placebo group (P = 0.0025).</p>
  - OLYMPIA 2: A greater proportion of patients achieving an improvement in PP-NRS by four or more points and obtaining an IGA score of 0 or 1 on nemolizumab (Nemluvio) (n=183) versus placebo (n=91). PP-NRS: 103 versus 19 patients, treatment difference of 37.4 (26.3-48.5, P<0.001) and IGA: 69 versus 10 patients, treatment difference of 28.5 (18.8-38.2 P<0.001).
- VI. Key secondary endpoints such as the number of patients reaching the PP-NRS reduction by week four and improvement in the sleep disturbance numerical rating scale also reached statistically significant differences in both clinical trials with an average 30% more patients achieving improvement in both clinical trial endpoints.

#### **Atopic Dermatitis**

- I. Atopic dermatitis (AD) is a common, chronic, flaring inflammatory skin disease affecting millions of people worldwide. In the US, 31.6 million adults have moderate-to-severe AD, with symptoms of eczematous lesions, pruritis, and sleep disturbances Treatments for mild-to-moderate atopic dermatitis include topical corticosteroids (TCS), topical calcineurin inhibitors (TCI), phototherapy, and/or crisaborole (Eucrisa) a PDE4 inhibitor. Symptomatic treatments include oral and topical antihistamines and sleep aids for nighttime pruritus. Treatment choice between these products is dependent on severity, location, and other patient specific factors (e.g., allergies, age). According to the 2024 AAD guidelines, TCIs may be preferable to TCS in patients with recalcitrance to steroids, sensitive areas involved, steroid-induced atrophy, and long-term uninterrupted topical steroid use.
- II. Treatment for moderate to severe disease includes the same topical classes noted above and, for those not amenable to topical, systemic immunosuppressants (e.g., corticosteroids, cyclosporine, methotrexate, azathioprine, mycophenolate mofetil), JAK inhibitors (e.g., abrocitinib, upadacitinib), and interleukin-13 antagonists (e.g., dupilumab, lebrikizumab,

- tralokinumab) can be used. Currently, there are no head-to-head trials evaluating safety and/or efficacy differences or superiority between biologic therapies in atopic dermatitis. Dupilumab (Dupixent) has an established safety and efficacy profile for the treatment of atopic dermatitis and is approved down to six months of age. Upadacitinib (Rinvoq), lebrikizumab (Ebglyss), tralokinumab (Adbry) have been evaluated and FDA approved in patients down to 12 years of age. Abrocitinib (Cibinqo) is FDA approved in adult patients only.
- III. There may be patient specific scenarios in which the use of additional topical agents following failure of one class of topical agents would be impractical. Insight from dermatology specialists indicate that patients who have at least 15% body surface area (BSA) involvement, or involvement in sensitive areas (e.g., eyelids, axilla, genitals, gluteal cleft), and have severe disease are potential candidates for systemic biologic therapy. Severe disease, as defined by NICE guidelines, includes widespread areas of dry skin, incessant itching, redness (with or without excoriation, extensive skin thickening, bleeding, oozing, cracking, and alteration of pigmentation), severe limitation of everyday activities and psychosocial functioning, and nightly loss of sleep; severe disease can also be classified as physician's global assessment (PGA) score of 4.0. Additionally, administration of topical agents may become impractical for patients with high disease burden (BSA ≥ 20%), considering twice daily administration is necessary for non-steroid topical agents for optimal efficacy.
- IV. Nemolizumab (Nemluvio) was studied in two identical, Phase 3, multicenter, randomized, placebo-controlled trials (ARCADIA 1 and 2). A total of 1,728 patients aged 12 years and older, with moderate to severe AD, not controlled by topical therapies alone, were randomized 2:1 to receive nemolizumab (Nemluvio) 30 mg monthly or matching placebo. Patients remained on background topical steroids (TCS) and topical calcineurin inhibitors (TCI), if applicable. At baseline, 71% of patients had an IGA score of 3 with an average eczema area and severity index score (EASI-75) of 27.3 affecting on average 19% of their body surface area (BSA). The change from baseline to week 16 in the IGA score and a 75% improvement in the EASI-75 were coprimary endpoints.
- V. Both co-primary endpoints were met in each trial:
  - Thirty-six percent and 38% of nemolizumab-treated patients in ARCADIA 1 and 2 achieved clear skin, defined by an investigator's global assessment score of clear (0) or almost-clear (1), when compared to the placebo group (25% and 26%, respectively; p<0.001).</li>
  - Forty-four percent and 42% of nemolizumab-treated patients in ARCADIA 1 and 2 achieved at least a 75% improvement in the eczema area and severity index score, when compared to the placebo group (29% and 30%, respectively; p<0.001).
- VI. Key secondary endpoints, such as the number of patients reaching the PP-NRS reduction by week four and improvement in the sleep disturbance numerical rating scale, also reached statistically significant differences in both ARCADIA 1 and 2.

#### **Evidence Summary**

I. Overall, the quality of evidence for nemolizumab (Nemluvio) is considered moderate. Well-designed Phase 3 trials in both PN and AD showed statistical significance in the co-primary endpoints as well as key secondary endpoints. For atopic dermatitis, these endpoints reflect skin improvement and less disease burden overall. For prurigo nodularis, these endpoints reflect marked clinically meaningful changes in reduction of itch as well as clearing PN nodules from the body. There was an underrepresented population in the African American enrollment for PN, which leads to uncertainty in the applicability in this population.



- II. The most common individual adverse events of both OLYMPIA trials (occurring in ≥5% of the patients) that emerged during the treatment period in the nemolizumab (Nemluvio) group and were reported with higher frequency than in the placebo group were atopic dermatitis (5.5% versus zero) and headache (6.6 versus 4.4%). Overall, more adverse events occurred in the nemolizumab (Nemluvio) arms than the placebo arms in both OLYMPIA trials (66.5 versus 59.1%) and ARCADIA trials (45.5 versus 44.5%). The pooled adverse events of special interest that occurred more frequently in the nemolizumab (Nemluvio) groups than in the placebo groups were peripheral or facial edema and asthma; whereas infections were more common in the placebo groups than in the nemolizumab groups. The ARCADIA trial also had herpes zoster infections specifically associated with nemolizumab use. All peripheral or facial edema events were nonserious and were considered to be mild or moderate in severity.
- III. The use of nemolizumab (Nemluvio) over 30 mg monthly for AD has not been studied in the U.S. or approved by the FDA and requests for quantities over 30 mg monthly would be considered experimental. While nemolizumab (Nemluvio) has been studied as 60 mg monthly dose for the treatment of prurigo nodularis (PN), as well as approved in Japan as a 60 mg monthly dose for the use in AD, the up dosing remains experimental in this PN and is not supported by the FDA. When higher than the FDA approved dosing is requested, the use of other biologic therapies should be considered.
- IV. Nemolizumab (Nemluvio) for AD is approved for add-on to topical corticosteroids and/or calcineurin inhibitors and should be initiated on top of conventional therapies. Once the disease, has improved, topical therapies should be discontinued.

#### **Investigational or Not Medically Necessary Uses**

- I. Nemolizumab (Nemluvio) has not been FDA-approved, or sufficiently studied for safety and efficacy for the conditions or settings listed below:
  - A. Chronic Kidney Disease with associated moderate to severe pruritis
    - i. Clinical trial NCT05075408, NemoCKDaP, was a Phase II multicenter, double-blind, randomized, placebo-controlled trial over 12 weeks evaluating the efficacy and safety of nemolizumab versus placebo to reduce the intensity of pruritic in adult hemodialysis participants with moderate to severe prutitis. A total of 258 adult patients with end-stage kidney disease (ESKD) on hemodialysis three times per week for at least three months before the trial, prutitis for at least three months with a worse-itch numeric rating scale (WI-NRS) of five or better were enrolled and randomized. Patients were randomized to nemluvio (30 or 60mg monthly) versus placebo. The primary endpoint was the number of responders with an improvement in the WI-NRS by at least four points at the end of week 12. Results have not been published as of October 2024. All requests for this indication are considered experimental and investigational.

#### B. Systemic Sclerosis

i. Clinical trial NCT05214794, is an open-label, single-arm, Phase II study to assess efficacy and safety in patients with systemic sclerosis in Japan. Patients aged 20-70 years old, with diagnosis of systemic sclerosis (SSc) by the American college of Rheumatology (ACR) and European League Against Rheumatism (EULAR) 2013 criteria. All patients had moderate to severe skin sclerosis involvement and received nemolizumab. The change in baseline in the modified Rodnan Skin Score

(mRSS) at week 24 was the primary endpoint at week 24. The modified Rodnan skin score (mRSS) is a measure of skin thickness and is used as a primary or secondary outcome measure in clinical trials of systemic sclerosis (scleroderma). It is a validated endpoint used as a surrogate for disease activity, severity and mortality in patients with dcSSc (diffuse SSc). In early dcSSc, an increase in skin thickening is generally associated with new or worsening internal organ involvement and increased mortality. Worsening mRSS is associated with higher mortality, and both negative renal and cardiac outcomes. Results have not been published as of October 2024. All requests for this indication are considered experimental and investigational.

#### **Appendix**

#### I. Table 1: Topical Corticosteroid Potency Chart

Potency Group	Corticosteroid	Vehicle type/form	Brand names	Available strength(s), percent (except as noted)
	Betamethasone dipropionate, augmented	Gel, lotion, ointment (optimized)	Diprolene	0.05
	Clobetasol propionate	Cream, gel, ointment, solution (scalp)	Temovate	0.05
Cupan biah		Cream, emollient base	Temovate E	0.05
Super-high potency		Lotion, shampoo, spray aerosol	Clobex	0.05
(Group 1)		Foam aerosol	Olux-E, Tovet	0.05
		Solution (scalp)	Cormax	0.05
	Fluocinonide	Cream	Vanos	0.1
	Flurandrenolide	Tape (roll)	Cordran	4 mcg/cm2
	Halobetasol propionate	Cream, lotion, ointment	Ultravate	0.05
	Amcinonide	Ointment	Cyclocort¶, Amcort¶	0.1
	Betamethasone dipropionate	Ointment	Diprosone¶	0.05
		Cream, augmented formulation (AF)	Diprolene AF	0.05
	Clobetasol propionate	Cream	Impoyz	0.025
Himb	Desoximetasone	Cream, ointment, spray	Topicort	0.25
High potency		Gel	Topicort	0.05
(Group 2)	Diflorasone diacetate	Ointment	ApexiCon¶, Florone¶	0.05
(Group 2)		Cream, emollient	ApexiCon E	0.05
	Fluocinonide	Cream, gel, ointment, solution	Lidex¶	0.05
	Halcinonide	Cream, ointment, solution	Halog	0.1
	Halobetasol propionate	Lotion	Bryhali	0.01
High	Amcinonide	Cream	Cyclocort¶, Amcort¶	0.1
		Lotion	Amcort¶	0.1
	Betamethasone dipropionate	Cream, hydrophilic emollient	Diprosone¶	0.05
potency	Betamethasone valerate	Ointment	Valisone¶	0.1
(Group 3)		Foam	Luxiq	0.12
	Desoximetasone	Cream	Topicort LP¶	0.05
	Diflorasone diacetate	Cream	Florone¶	0.05

	Diflucortolone valerate (not available in United States)	Cream, oily cream, ointment	Nerisone (Canada, United Kingdom, others)	0.1
	Fluocinonide	Cream aqueous emollient	Lidex-E¶	0.05
	Fluticasone propionate	Ointment Cutivate		0.005
	Mometasone furoate	Ointment	Elocon	0.1
			Aristocort HP¶, Kenalog¶,	
	Triamcinolone acetonide	Cream, ointment	Triderm	0.5
	Betamethasone dipropionate	Spray	Sernivo	0.05
	Clocortolone pivalate	Cream	Cloderm	0.1
	Fluocinolone acetonide	Ointment	Synalar¶	0.025
	Flurandrenolide	Ointment	Cordran	0.05
Medium	Hydrocortisone valerate	Ointment	Westcort	0.2
potency (Group 4)	Mometasone furoate	Cream, lotion, ointment, solution	Elocon¶	0.1
(Group 4)		Cream	Kenalog¶, Triderm	0.1
		Ointment	Kenalog¶	0.1
	Triamcinolone acetonide	Ointment	Trianex	0.05
	mamemoione acetonide	Aerosol spray	Kenalog	0.2 mg per 2 second spray
		Dental paste	Oralone	0.1
	Betamethasone dipropionate	Lotion	Diprosone¶	0.05
	Betamethasone valerate	Cream	Beta-Val, Valisone¶	0.1
	Descride	Ointment	DesOwen, Tridesilon¶	0.05
	Desonide	Gel	Desonate	0.05
	Fluocinolone acetonide	Cream	Synalar¶	0.025
	Flurandrenolide	Cream, lotion	Cordran	0.05
Lower-mid potency	Fluticasone propionate	Cream, lotion	Cutivate	0.05
(Group 5)	Hydrocortisone butyrate	Cream, lotion, ointment, solution	Locoid, Locoid Lipocream	0.1
	Hydrocortisone probutate	Cream	Pandel	0.1
	Hydrocortisone valerate	Cream	Westcort¶	0.2
	Prednicarbate	Cream (emollient), ointment	Dermatop	0.1
	Triamcinolone acetonide	Lotion	Kenalog¶	0.1
	manicinolone acetoniae	Ointment	Kenalog¶	0.025
	Alclometasone dipropionate	Cream, ointment	Aclovate	0.05
	Betamethasone valerate	Lotion	Beta-Val¶, Valisone¶	0.1
		Cream	DesOwen, Tridesilon¶	0.05
Low	Desonide	Lotion	DesOwen, LoKara	0.05
potency (Group 6)		Foam	Verdeso	0.05
	Fluocinolone acetonide	Cream, solution	Synalar¶	0.01
		Shampoo	Capex	0.01
		Oil (48% refined peanut oil)	Derma-Smoothe/FS Body, Derma-Smoothe/FS Scalp	0.01
	Triamcinolone acetonide	Cream, lotion	Kenalog¶, Aristocort¶	0.025
Least potent (Group 7)		Cream, ointment	Hytone, Nutracort¶	2.5
	Hydrocortisone (base, ≥2%)	Lotion	Hytone, Ala Scalp, Scalacort	2
	, ,	Solution	Texacort	2.5
	Hydrocortisone (base, <2%)	Ointment	Cortaid, Cortizone 10, Hytone, Nutracort	1

	Cream	Cortaid¶, Cortizone 10, Hytone, Synacort	1
	Gel	Cortizone 10	1
	Lotion	Aquanil HC, Sarnol-HC, Cortizone 10	1
	Spray	Cortaid	1
	Solution	Cortaid, Noble, Scalp Relief	1
	Cream, ointment	Cortaid	0.5
Hydrocortisone acetate	Cream	MiCort-HC	2.5
	Lotion	Nucort	2

<sup>¶</sup> Inactive United States brand name for specific product; brand may be available outside United States

#### References

- 1. Nemluvio (nemolizumab). Package Insert. Galderma Laboratories, L.P., Dallas, TX. December 2024.
- 2. Kwatra SG, Yosipovitch G, Legat FJ, et al. Phase 3 Trial of Nemolizumab in Patients with Prurigo Nodularis. N Engl J Med. 2023;389(17):1579-1589. doi:10.1056/NEJMoa2301333
- American Academcy of Dermatology 2020 Practice Approaches Guidelines to Prurigo Nodularis. Accessed July 10, 2024. https://doi.org/10.1016/j.jaad.2020.07.025
- 4. UpToDate, Inc. Topical corticosteroids: Use and adverse effects. UpToDate [database online]. Waltham, MA. Updated Feb 2024. Accessed July 11, 2024.
- Yosipovitch, Gil; Stander, Sonja; Metz, Martin. Nemolizumab monotherapy improves itch, sleep disturbance, and skin lesions in patients with moderate to severe prurigo nodularis: Polled analyses from OLYMPIA 1 and OLYMPIA 2 phase 3 studies. Poster presented at 6<sup>th</sup> Annual revolutionizing atopic dermatitis (RAD) conference, June 8-10, 2024, Chicago, IL.

#### **Related Policies**

Policies listed below may be related to the current policy. Related policies are identified based on similar indications, similar mechanisms of action, and/or if a drug in this policy is also referenced in the related policy.

Policy Name	Disease state
dupilumab (Dupixent)	Prurigo Nodularis
dupilumab (Dupixent)	
Lebrikizumab (Ebglyss)	
tralokinumab (Adbry)	
Systemic Janus Associated Kinase (JAK)	Atopic Dermatitis
Inhibitors in Chronic Inflammatory	
Disease	
ruxolitinib (Jakafi, Opzelura)	

#### Policy Implementation/Update:

Action and Summary of Changes	Date
Update to the criteria for AD to include in combination on initial review only, following label.	2/2025
Policy created	11/2024



## neratinib (Nerlynx®)



Policy Type: PA/SP Pharmacy Coverage Policy: UMP077

Split Fill Management\*

#### Description

Neratinib (Nerlynx) is an orally administered Epidermal Growth Factor Receptor (EGFR), Human Epidermal Growth Factor Receptor 2 and 4 (HER2, HER4) irreversible inhibitor.

#### **Length of Authorization**

• Initial:

i. Early stage breast cancer: 12 monthsii. Metastatic breast cancer: Six months

• Renewal:

i. Early stage breast cancer: Cannot be renewed

ii. Metastatic breast cancer: 12 months

#### **Quantity limits**

Product Name	Dosage Form	Indication	Quantity Limit
		Breast cancer, early stage, HER2-	
neratinib (Nerlynx)	40 mg tablets	positive, following trastuzumab	180 tablets/30 days
		Breast cancer, advanced or	180 tablets/30 days
		metastatic HER2-positive	

#### **Initial Evaluation**

- I. Neratinib (Nerlynx) may be considered medically necessary when the following criteria are met:
  - A. Member is a female 18 years of age or older; AND
  - B. Medication is prescribed by, or in consultation with, an oncologist; AND
  - C. Neratinib (Nerlynx) will <u>not</u> be used in combination with another oncology therapy unless outlined below (e.g. in combination with capecitabine in metastatic disease); **AND**
  - D. The member has <u>not</u> previously progressed on, or after, treatment with another tyrosine kinase inhibitor (e.g., lapatinib [Tykerb], tucatinib [Tukysa]); **AND**
  - E. A diagnosis of one of the following:
    - 1. Early stage (I-III) breast cancer; AND
      - Documentation is provided showing the disease is HER2-positive AND hormone receptor (HR)-positive; AND
      - ii. The member has received adjuvant trastuzumab-based therapy (e.g., Herceptin, Trazimera, Kanjinti, etc.) within the past 12 months; **OR**
    - 2. Advanced or metastatic breast cancer; AND
      - i. Documentation is provided showing the disease is HER2-positive; AND



- ii. Member has received ≥2 prior anti-HER2-based regimens [e.g., trastuzumab (Herceptin), pertuzumab (Perjeta), trastuzumab emtansine (Kadcyla; TDM-1)] in the metastatic setting; AND
- iii. Will be used in combination with capecitabine
- II. Neratinib (Nerlynx) is considered <u>not medically necessary</u> when criteria above are not met and/or when used for:
  - A. Early stage breast cancer in members that have not received trastuzumab (e.g., Herceptin, Trazimera, Kanjinti, etc.) in the past 12 months
  - B. Early stage breast cancer that is not HR-positive
  - C. Early stage breast cancer in combination with trastuzumab (e.g., Herceptin, Trazimera, Kanjinti, etc.)
- III. Neratinib (Nerlynx) is considered <u>investigational</u> when used for all other conditions, including but not limited to:
  - A. Triple negative breast cancer
  - B. Breast cancer that is HER-2 negative
  - C. Non-small cell lung cancer
  - D. Colorectal cancer
  - E. Head and neck cancer
  - F. Ovarian, endometrial, uterine cancer
  - G. Bladder or rectal cancer
  - H. Early stage breast cancer for greater than one year
  - I. Solid tumors, other than breast cancer

#### **Renewal Evaluation**

- I. Member has received a previous prior authorization approval for this agent through this health plan: **AND**
- II. Member is not continuing therapy based off being established on therapy through samples, manufacturer coupons, or otherwise. Initial policy criteria must be met for the member to qualify for renewal evaluation through this health plan; **AND**
- III. Medication is prescribed by, or in consultation with, an oncologist; AND
- IV. A diagnosis of advanced or metastatic breast cancer; AND
  - Will be used in combination with capecitabine; AND
  - Will not be used with any other oncology therapy outside of capecitabine; AND
  - Disease response to treatment defined by stabilization of disease or decrease in tumor size or tumor spread



#### **Supporting Evidence**

- I. Neratinib (Nerlynx) was evaluated for safety and efficacy in the ExteNET trial; a randomized, double-blind, placebo-controlled trial in women who had been previously treated with trastuzumab therapy and had HER2-positive breast cancer.
- II. Subjects included had early stage (I-III) disease and had completed trastuzumab within the past two years; however, the majority of subjects had received trastuzumab within the past year (81%). Notably, results were statistically significant in those that received trastuzumab within the past year and were not for those that had received treatment 1-2 years prior. The primary outcome was invasive disease-free survival (iDFS) defined as time between date of randomization to first occurrence of invasive recurrence. Results for the iDFS at 24 months was 94.2% for neratinib (Nerlynx) compared to 91.9% for placebo (HR 0.66 [0.49-0.90], p=0.008). Subgroup analyses showed a statistically significant result for those with HR-positive disease but did not for HR-negative disease. Additionally, results favored neratinib (Nerlynx) in those that used therapy after trastuzumab; however, were not significant for those concurrently receiving trastuzumab.
- III. Neratinib (Nerlynx) has only been evaluated for safety and efficacy for up to one year of therapy in early stage disease; matching the prescribing information, which notes continuous dosing for one year in this setting.
- IV. Neratinib (Nerlynx) was evaluated for safety and efficacy in the advanced or metastatic population in the NALA trial; a randomized, open label, trial evaluating neratinib (Nerlynx) plus capecitabine compared to lapatinib (Tykerb). Patients included in the trial had metastatic HER2-postive breast cancer and had received 2 or more prior anti-HER2 regimens [e.g., trastuzumab (Herceptin), pertuzumab (Perjeta), trastuzumab emtansine (Kadcyla; TDM-1)] in the metastatic setting. Median progression free survival (PFS) was 5.6 months with neratinib (Nerlynx) plus capecitabine and 5.5 months with lapatinib plus capecitabine (HR, 0.76; 95% [CI], 0.63 to 0.93; P=0.0059). Overall survival was 21.0 months with the neratinib (Nerlynx) arm and 18.7 months with the lapatinib arm; however, the between group difference was not statistically significant (HR, 0.88; 95% CI, 0.72 to 1.07; P=0.2086).
- V. Patients in the NALA trial were excluded if they were previously treated with capecitabine, neratinib, lapatinib, or any other HER2 directed tyrosine kinase inhibitor. At this time, there is a lack of scientific evaluation for safety and efficacy of neratinib (Nerlynx) following progression on, or after, another tyrosine kinase inhibitor.
- VI. In the NALA trial, 59% of patients were hormone receptor positive (HR+) and 41% were hormone receptor negative (HR-). Thus, coverage of neratinib (Nerlynx) is available regardless of hormone receptor status.
- VII. ER testing should be used to determine if a patient is a candidate for endocrine therapies. Per NCCN guidelines, women with Stage IV or recurrent disease characterized by tumors that are HR-positive, HER2-positive tumors have the option of receiving HER2-directed therapy as a component of their treatment plan. Options include, treatment with a HER2-targeted therapy plus chemotherapy or endocrine therapy alone or in combination with HER2-targeted therapy. Endocrine therapy alone or in combination with HER2- targeted therapy is a less toxic approach compared with HER2-targeted therapy combined with chemotherapy. Premenopausal women treated with HER2-targeted therapy and endocrine therapy should receive ovarian suppression or ablation.



#### **Investigational or Not Medically Necessary Uses**

- I. In the early stage breast cancer pivotal trial, ExteNET, subgroup analyses showed non statistically significant results for neratinib (Nerlynx) in the following populations:
  - A. Breast cancer in members that have not received trastuzumab (e.g., Herceptin, Trazimera, Kanjinti, etc.) in the past 12 months
  - B. Breast cancer that is not HR-positive
  - C. Breast cancer in combination with trastuzumab (e.g., Herceptin, Trazimera, Kanjinti, etc.)
- II. Neratinib (Nerlynx) has not been sufficiently evaluated for safety and efficacy in the following settings:
  - A. Triple negative breast cancer
  - B. Breast cancer that is HER-2 negative
  - C. Non-small cell lung cancer
  - D. Colorectal cancer
  - E. Head and neck cancer
  - F. Ovarian, endometrial, uterine cancer
  - G. Bladder or rectal cancer
  - H. Breast cancer for greater than one year
  - I. Solid tumors, other than breast cancer

#### References

- NCCN Clinical Practice Guideline in Oncology: Breast Cancer. Version 4.2020. National Comprehensive Cancer Network. Available at https://www.nccn.org/professionals/ physician\_gls/pdf/breast.pdf. Updated May 8, 2020.
- 2. Nerlynx [Prescribing Information]. Los Angeles, CA. Puma Biotechnology, Inc. February 2020.
- 3. Chan PA, Delaloge S., Holmes FA., et al. Neratinib after trastuzumab-based adjuvant therapy in patients with HER2-positive breast cancer (ExteNET): a randomized, double-blind, placebo-controlled, phase 3 trial. Lancet. 2016;17(3): 367-377.
- 4. Puma Biotechnology, Inc. A study of neratinib plus capecitabine versus lapatinib plus capecitabine in patients with HER2+ metastatic breast cancer who have received two or more prior HER2 directed regimens in the metastatic setting (NALA). Available from: http://www.clinicaltrials.gov/ct2/show/NCT01808573. NLM identifier: NCT01808573.

Action and Summary of Changes	Date
Addition of new indication for advanced or metastatic breast cancer. Addition of split fill management.	07/2020
Criteria transitioned to policy, with updates to newest format: inclusion of specialty provider, clarification on concurrent therapies, age requirement.	10/2019
Criteria created	09/2017



<sup>\*</sup> The Moda Split Fill program is a physician-centric, patient engagement program intended to provide enhanced patient and physician support while accomplishing the goals of minimizing waste and avoiding incremental healthcare costs due to medication intolerance and unexpected change or termination of therapy regimen. Under the Split Fill program, the identified medications are programmed for fills of up to a 14 or 15-day supply for the duration of the first three months (86 or 90 days) of therapy. This program affords additional interactions with a specialty pharmacist, allowing more frequent assessments of side effects and barriers to adherence. Each fill is administered at half of the member cost-share, thereby reducing the economic burden if they must discontinue therapy mid-month.



## nilotinib (Tasigna®; Danziten™) <mark>‱</mark> ArrayRx **UMP POLICY**



Policy Type: PA/SP Pharmacy Coverage Policy: UMP136

### Split Fill Management\* (Applies to Tasigna only)

#### **Description**

Nilotinib (Tasigna; Danziten) is a Bcr-Abl kinase inhibitor that binds to, and stabilizes, the inactive conformation of the kinase domain of the Abl protein.

#### **Length of Authorization**

Initial: Three months Renewal: 12 months

#### **Quantity Limits**

<b>Product Name</b>	Dosage Form	Indication	Quantity Limit
	50 mg capsules	Newly diagnosed OR resistant/intolerant	112 capsules/28 days
	Ju ilig capsules	Ph+ CML in chronic phase	112 capsules/20 days
nilotinib	1E0 mg canculos	Newly diagnosed Ph+ CML in chronic	112 capsules/28 days
(Tasigna)	150 mg capsules	phase	112 capsules/20 days
	200 mg capsules	Resistant or intolerant Ph+ CML	112 canculas /29 days
		Gastrointestinal Stromal Tumors (GIST)	112 capsules/28 days
nilotinib	71 mg tablet	Newly diagnosed Ph+ CML-CP	112 capsules/28 days
(Danziten)	95 mg tablet	Resistant or intolerant Ph+ CML-CP and	112 capsules/28 days
(Dalizitell)	33 mg tablet	CML-AP	112 capsules/20 days

#### **Initial Evaluation**

- Nilotinib (Tasigna; Danziten) may be considered medically necessary when the following criteria are met:
  - A. Medication is prescribed by, or in consultation with, an oncologist; AND
  - B. Medication will not be used in combination with other oncologic medications (i.e., will be used as monotherapy); AND
  - C. A diagnosis of one of the following:
    - 1. Chronic myelogenous leukemia (CML); AND
      - i. Request is for nilotinib (Tasigna); OR
        - a. Documentation of clinical rationale why nilotinib (Tasigna) would not be appropriate; AND
      - ii. Member is newly diagnosed with Philadelphia chromosome-positive (Ph+) or BCR-ABL1 mutation positive CML in chronic phase; OR
      - iii. Member is diagnosed with chronic OR accelerated phase Ph+ or BCR-ABL1 mutation positive CML; AND
        - a. Member is 18 years of age or older; AND
        - b. Treatment with a tyrosine kinase inhibitor [e.g. imatinib (Gleevec)] has been ineffective, contraindicated, or not tolerated; OR

Washington State Rx Services is administered by



- iv. Member is diagnosed with <u>chronic</u> phase Ph+ or BCR-ABL1 mutation positive CML; **AND** 
  - a. Member is one year of age or older; AND
  - b. Treatment with a tyrosine kinase inhibitor [e.g. imatinib (Gleevec)] has been ineffective, contraindicated, or not tolerated; **OR**
- 2. Gastrointestinal Stromal Tumors (GIST); AND
  - i. Request is for nilotinib (Tasigna); AND
  - ii. Treatment with <u>ALL</u> the following have been ineffective, contraindicated, or not tolerated:
    - a. imatinib (Gleevec)
    - b. sunitinib (Sutent)
    - c. regorafenib (Stivarga)
- II. Nilotinib (Tasigna; Danziten) is considered <u>investigational</u> when used for all other conditions, including but <u>not limited to</u>:
  - A. CML without Philadelphia chromosome
  - B. CML in the blast phase

#### **Renewal Evaluation**

- I. Member has received a previous prior authorization approval for this agent through this health plan; **AND**
- II. Member is not continuing therapy based off being established on therapy through use of samples, manufacturer coupons, or otherwise. Initial policy criteria must be met for the member to qualify for renewal evaluation through this health plan; **AND**
- III. Nilotinib (Tasigna; Danziten) is prescribed by, or in consultation with, an oncologist; AND
- IV. Medication will <u>not</u> be used in combination with other oncologic medications (i.e., will be used as monotherapy); **AND**
- V. Clinical documentation of response to treatment, such as stabilization of disease or decrease in tumor size or spread is provided.

#### **Supporting Evidence**

- I. Nilotinib (Tasigna; Danziten) is FDA-approved for treatment of adult and pediatric patients greater than one year of age with newly diagnosed Philadelphia chromosome positive chronic myeloid leukemia (Ph+ CML) in chronic phase and is a NCCN Category 1.
- II. Nilotinib (Tasigna; Danziten) for the treatment Ph+ CML resistant to prior therapy is only FDA-approved for use in the pediatric population in patients with <u>chronic</u> phase Ph+CML.
- III. Nilotinib (Tasigna; Danziten) is FDA-approved for use in adult patients with chronic phase <u>and</u> accelerated phase Ph+ CML resistant to, or intolerant of, prior therapy that included imatinib.
- IV. Payment considerations for nilotinib for the treatment of Gastrointestinal Stromal tumors is reserved for members who have tried and failed imatinib (Gleevec) and sunitinib (Sutent) for the treatment of GIST. This recommendation is reflective of NCCN guidelines. Much of the data comes from phase II studies and retrospective analyses involving a small number of patients. In a randomized phase 3 study of nilotinib as 3rd line therapy and best supportive care (with or



- without a TKI) in patients with GIST resistant to imatinib and sunitinib (n=248) the PFS on nilotinib (Tasigna) was not found to be superior to best supportive care (109 days vs 111 days; P=0.56). Additionally, regorafenib has FDA approval and NCCN category 1 designation for GIST in patients previously treated with imatinib and sunitinib.
- V. Nilotinib (Danziten) is a modified formulation of nilotinib that aims to improve bioavailability and reduce the need for fasting compared to the original formulation. Both formulations provide equivalent efficacy for the treatment of CML.

#### **Investigational or Not Medically Necessary Uses**

- I. Nilotinib (Tasigna; Danziten) has not been sufficiently evaluated in the following settings. Limited evidence may be available; however, safety and efficacy have not been established for:
  - A. CML without Philadelphia chromosome
  - B. CML in the blast phase

#### References

- 1. Tasigna [Prescribing Information]. East Hanover, NJ: Novartis; September 2019.
- 2. National Comprehensive Cancer Network (NCCN); Clinical Practice Guidelines in Oncology: Chronic Myelogenous Leukemia v.2.2020. Available at: <a href="https://www.nccn.org/professionals/physician\_gls/pdf/cml.pdf">https://www.nccn.org/professionals/physician\_gls/pdf/cml.pdf</a>.
- National Comprehensive Cancer Network (NCCN); Clinical Practice Guidelines in Oncology: Soft Tissue Sarcoma v.3.2019. Available at: https://www.nccn.org/professionals/physician\_gls/pdf/sarcoma.pdf.

Action and Summary of Changes	Date
Require clinical rational for use of Danziten instead of Tasigna	03/2025
Added new formulation Danziten to the policy	12/2024
Prior authorization criteria were transitioned into policy format. Expanded renewal duration from 6 months to 12 months for all indications. Required the agent to be used as monotherapy and not in combination with other oncologic medications.	12/2019
Added new indication in pediatric patients one year of age or older with Philadelphia chromosome-positive chronic myeloid leukemia in the chronic phase (Ph+ CML-CP). Allowed for approval in the second line CML setting after being treated with a TKI (other than imatinib). For GIST off-label use, added a requirement to try/fail regorafenib as well as the existing agents (imatinib and sunitinib).	05/2018
Previous review dates	02/2012; 03/2012; 07/2012; 08/2012; 01/2013;
Policy Created	08/2010

<sup>\*</sup> The Moda Split Fill program is a physician-centric, patient engagement program intended to provide enhanced patient and physician support while accomplishing the goals of minimizing waste and avoiding incremental healthcare costs due to medication intolerance and unexpected change or termination of therapy regimen. Under the Split Fill program, the identified medications are programmed for fills of up to a 14 or 15-day supply for the duration of the first three months (86 or 90 days) of therapy. This program affords additional interactions with a specialty pharmacist, allowing more frequent assessments of side effects and barriers to adherence. Each fill is administered at half of the member cost-share, thereby reducing the economic burden if they must discontinue therapy mid-month.



## nilutamide (Nilandron®)



### Policy Type: PA

### Pharmacy Coverage Policy: UMP199

#### **Description**

Nilutamide (Nilandron) is an orally active first-generation nonsteroidal antiandrogen agent, which blocks effects of testosterone at the androgen receptor level, preventing androgen response.

#### **Length of Authorization**

Initial: Six monthsRenewal: 12 months

#### **Quantity Limits**

<b>Product Name</b>	Dosage Form	Indication	Quantity Limit
Nilutamide (Nilandron)*	150 mg tablet	Metastatic prostate cancer	Initial: 60 tablets/ 30 days for one month Maintenance: 30 tablets/ 30 days

<sup>\*</sup>Generic nilutamide is a formulary agent and does not require prior authorization

#### **Initial Evaluation**

- I. Nilutamide (Nilandron) may be considered medically necessary when following criteria are met:
  - A. Member is 18 years of age or older; AND
  - B. The medication is prescribed by, or in consultation with, an oncologist or urologist; AND
  - C. A diagnosis of metastatic prostate cancer; AND
  - D. Treatment with generic nilutamide has been ineffective, contraindicated or not tolerated
- II. Nilutamide (Nilandron) is considered investigational when used for all other conditions.

#### **Renewal Evaluation**

- I. Member has received a previous prior authorization approval for this agent through this health plan; **AND**
- II. Member has absence of unacceptable toxicity from the medication; AND
- **III.** Disease response to treatment defined by stabilization of disease or decrease in tumor size or tumor spread



#### **Supporting Evidence**

- Nilutamide (Nilandron) is an orally active antiandrogen drug that works by blocking the effects
  of testosterone at the androgen receptor level thereby preventing an androgenic response.
   Nilandron interrupts the effect that testosterone has on the prostate and deprives it of signals
  typically responsible for growth and cell differentiation in the prostate.
- II. Nilutamide (Nilandron) is FDA-approved for adult members (18 years and older) as a combination agent with surgical castration for the treatment of metastatic prostate cancer (Stage D2).
- III. There are multiple treatment modalities for prostate cancer, wherein the choice of therapy depends on the manifestations of the disease. The initial and continued approach should be directed by a specialist due to the nuances of treatment, monitoring of disease, treatment safety, evaluation of efficacy, and consideration for patient specific goals. Therefore, nilutamide (Nilandron) should be prescribed by, or in consultation with, and oncologist or urologist.
- IV. Coverage of brand name nilutamide (Nilandron) requires failure, intolerance or contraindication to generic nilutamide. Nilutamide is the AB-rated generic to nilutamide (Nilandron), and is deemed to be bioequivalent to the brand formulation; however, is a more cost-effective option.

#### References

- Nilandron (nilutamide) [prescribing information]. St. Michael, Barbados: Concordia Pharmaceuticals; received May 2017.
- 2. Orange Book: approved drug products with therapeutic equivalence evaluations. U.S. Food & Drug Administration. Accessed October 2020. Available at: https://www.accessdata.fda.gov/scripts/cder/ob/search\_product.cfm

Action and Summary of Changes	Date
Policy created	10/2020



## nintedanib (Ofev®); pirfenidone (Esbriet®) UMP POLICY



Policy Type: PA/SP Pharmacy Coverage Policy: UMP138

Split Fill Management\*

#### **Description**

Nintedanib (Ofev) is an orally administered tyrosine kinase inhibitor.

Pirfenidone (Esbriet) is an orally administered pyridine that is thought to exert antifibrotic properties by decreasing fibroblast proliferation and the production of fibrosis associated proteins and cytokines.

#### **Length of Authorization**

Initial:

Esbriet: 12 monthsOfev: Three monthsRenewal: 12 months

#### **Quantity limits**

Product Name	Indication	Dosage Form	Quantity Limit
nintedanib (Ofev)	Idiopathic pulmonary fibrosis (IPF); Systemic sclerosis-associated interstitial lung disease (SSc-ILD);	100 mg capsules	60 capsules/30 days
	Chronic fibrosing interstitial lung diseases (ILDs) with a progressive phenotype	150 mg capsules	
		267 mg	270 capsules or tablets/
pirfenidone	Idiopathic Pulmonary Fibrosis	capsules or tablets	30 days
(generic Esbriet)	· (IPF)	534 mg tablets	120 tablets/30 days
		801 mg tablets	90 tablets/30 days
pirfenidone	Idiopathic Pulmonary Fibrosis	267 mg capsules or tablets	270 capsules or tablets/ 30 days
(Esbriet)	(IPF)	801 mg tablets	90 tablets/30 days

#### **Initial Evaluation**

- I. **Nintedanib (Ofev) and prifenidone (Esbriet)** may be considered medically necessary when the following criteria below are met:
  - A. Member is 18 years of age or older; AND
  - B. Medication is prescribed by, or in consultation with, a pulmonologist; AND



- C. Nintedanib (Ofev) and prifenidone (Esbriet) will not be used in combination with each other; **AND**
- D. Provider attests the member is currently abstaining from any form of smoking; AND
- E. Documentation of baseline assessment [forced vital capacity (%FVC) **OR** carbon monoxide diffusing capacity (DLCO) **OR** six-minute walking distance (6MWD)]; **AND**
- F. A diagnosis of one of the following:
  - 1. Idiopathic pulmonary fibrosis (IPF); AND
    - Member has a usual interstitial pneumonia pattern (UIP) confirmed by a high resolution computed tomographic (HRCT) scan or surgical lung biopsy;
       AND
    - ii. The request is for generic pirfenidone tablets; **OR** 
      - The request is for generic pirfenidone <u>capsules</u>, and treatment with generic pirfenidone tablets has been ineffective, not tolerated, or contraindicated; **OR**
      - b. The request is for brand Esbriet; AND
        - i. Treatment with generic pirfenidone tablets has been ineffective, not tolerated, or contraindicated; **AND**
        - ii. Treatment with generic pirfenidone capsules has been ineffective, not tolerated, or contraindicated; **OR**
    - iii. If the request is Nintedanib (Ofev), treatment with generic pirfenidone tablets has been ineffective, not tolerated, or contraindicated; **OR**
  - 2. Systemic sclerosis-associated interstitial lung disease (SSc-ILD); AND
    - i. Request is for nintedanib (Ofev); AND
    - ii. The diagnosis confirmed by a high resolution computed tomographic (HRCT) scan; **OR**
  - 3. Chronic fibrosing interstitial lung diseases (ILDs) with a progressive phenotype; AND
    - i. Request is for nintedanib (Ofev); AND
    - ii. Member has fibrotic features in lungs confirmed by a high resolution computed tomographic (HRCT) scan; **AND**
    - iii. Member has clinical signs of progression (eg. decline in %FVC with worsening respiratory symptoms or increasing extent of fibrotic changes on chest imaging)
- II. Nintedanib (Ofev) and prifenidone (Esbriet) are considered <u>investigational</u> when used for all other conditions, including but not limited to:
  - A. Bronchiolitis Obliterans Syndrome (BOS)
  - B. Lymphangioleiomyomatosis (LAM)
  - C. Non-Small Cell Lung Cancer (NSCLC)
  - D. Malignant Pleural Mesothelioma (MPM)
  - E. Esophagogastric Cancer
  - F. Thyroid Cancer
  - G. Breast Cancer
  - H. Ovarian Cancer



- I. Pancreatic Cancer
- J. Used in combination with other medications within this policy
- K. Multiple Sclerosis
- L. Chronic Lung Allograft Dysfunction
- M. Radiation-induced Lung Injury
- N. Diabetic nephropathy
- O. Glomerulosclerosis
- P. Cardiac Failure

#### **Renewal Evaluation**

- I. Member has received a previous prior authorization approval for this agent through the health plan; **AND**
- II. The member is <u>not</u> continuing therapy based off established therapy through samples, manufacturer coupons, or otherwise. Initial policy criteria must be met for the member to qualify for continuation through this health plan; **AND**
- III. Provider attests that member has exhibited improvement or stability of disease symptoms (e.g., increase in forced vital capacity (%FVC), carbon monoxide diffusing capacity (DLCO), or six-minute walking distance (6MWD) from baseline); **AND**
- IV. Nintedanib (Ofev) and prifenidone (Esbriet) will not be used in combination with each other; AND
- V. Provider attests that member is currently abstaining from any form of smoking; AND
- VI. A diagnosis of one of the following:
  - a. Idiopathic pulmonary fibrosis (IPF); AND
    - 1. The request is for nintedanib (Ofev); **OR**
    - 2. The request is for generic pirfenidone tablets; **OR** 
      - a. The request is for generic pirfenidone <u>capsules</u>, and treatment with generic pirfenidone tablets has been ineffective, not tolerated, or contraindicated; **OR**
      - b. The request is for brand Esbriet; AND
        - Treatment with generic pirfenidone tablets has been ineffective, not tolerated, or contraindicated; AND
        - ii. Treatment with generic pirfenidone capsules has been ineffective, not tolerated, or contraindicated; **OR**
  - b. Systemic sclerosis-associated interstitial lung disease (SSc-ILD); AND
    - i. Request is for nintedanib (Ofev); OR
  - c. Chronic fibrosing interstitial lung diseases (ILDs) with a progressive phenotype; AND
    - i. Request is for nintedanib (Ofev)

#### **Supporting Evidence**

I. Nintedanib (Ofev) inhibits multiple receptor tyrosine kinases (RTKs) and non-receptor tyrosine kinases (nRTKs). It binds competitively to the adenosine triphosphate (ATP) binding pocket of these kinases and blocks the intracellular signaling 13 cascades.



- II. Idiopathic pulmonary fibrosis (IPF) is an idiopathic chronic fibrosing interstitial pneumonia with a histopathologic or radiographic pattern of usual interstitial pneumonia (UIP).
- III. High resolution computed tomography (HRCT) should be obtained in all patients suspected of having IPF. When the results of the HRCT cannot allow the clinician to make a confident diagnosis of IPF, surgical lung biopsy may be warranted. However, the decision requires assessment of the benefits of having a definitive diagnosis relative to the risks of the surgical procedure.
- IV. For the treatment of IPF, nintedanib (Ofev) was studied in 1,066 patients with IPF in two Phase 3 trials (INPULSIS-1 and INPULSIS-2). These were randomized, double-blind, placebo-controlled studies comparing treatment with nintedanib (Ofev) 150 mg twice daily to placebo for 52 weeks.
  - The primary outcome: The adjusted annual rate of change in FVC (in mL):
    - i. INPULSIS-1: -114.7 mL per year in the nintedanib (Ofev) group and -239.9 mL per year in the placebo group over week 52 (absolute difference of 125.2 mL, 95% CI: 77.7, 172.8; p<0.001)</li>
    - ii. INPULSIS-2: -113.6 mL per year in the nintedanib (Ofev) group and -207.3 mL per year in the placebo group over week 52 (absolute difference of 93.7 mL, 95% CI: 44.8, 142.7; p<0.001)
  - The secondary lung function outcomes:

	INPULSIS-1			INPULSIS-2		
End Points	Nintedanib (N=307)	Placebo (N=204)	95% CI; <i>P</i> value	Nintedanib (N=327)	Placebo (N-217)	95% CI; <i>P</i> value
Adjusted absolute mean change from baseline in FVC (mL)	-95.1	-205.0	109.9 (71.3, 148.6; <i>P</i> <0.001)	-95.3	-205.0	109.8 (70.9, 148.6; <i>P</i> <0.001)
Adjusted absolute mean change from baseline in FVC (% predicted)	-2.8%	-6.0%	3.2% (2.1, 4.3; <i>P</i> <0.001)	-3.1%	-6.2%	3.1% (1.9, 4.3; <i>P</i> <0.001)
FVC response at week 52 (%): FVC decline ≤ 5%	52.8%	38.2%	1.85% (1.28, 2.66; p=0.001)	53.2%	39.3%	1.79% (1.23, 2.55; p=0.001)
FVC response at week 52 (%): FVC decline ≤ 10%	70.6%	56.9%	1.91% (1.32, 2.79; <i>P</i> <0.001)	69.6%	63.9%	1.29% (0.89, 1.86; p=0.18)

- V. The presence of SSc-ILD is defined by the identification of fibrotic features on HRCT scan. Surgical lung biopsy is seldom performed in SSc patients, unless the HRCT pattern is atypical, there is suspicion of a different diagnosis, or there is a complication such as cancer.
- VI. Pulmonary function tests (PFT) in patients with SSc-ILD demonstrate a restrictive pattern, with FVC and diffusion capacity of the lung for carbon monoxide (DLCO). DLCO is a measure of the conductance of gas transfer from inspired gas to the red blood cells. A low DLCO combined with reduced lung volumes suggests interstitial lung disease (ILD).
- VII. For systemic sclerosis-associated interstitial lung disease (SSc-ILD), nintedanib (Ofev) was studied in a Phase 3, randomized, double-blind, placebo-controlled trial (N=576) (SENSCIS trial). Patients received either nintedanib (Ofev) 150 mg twice daily (N=228) or placebo (N=288) for at least 52 weeks.
  - The primary outcome: The adjusted annual rate of change in FVC (in mL): -52.4 mL per year in the nintedanib (Ofev) group and -93.3 mL per year in the placebo group over week 52 (absolute difference of 40.9 mL, 95% CI: 2.9, 79.0; p=0.04).
- VIII. Safety and efficacy of nintedanib (Ofev) have not been established in pediatric patients.

- IX. The safety and efficacy of pirfenidone (Esbriet) was studied in three phase 3, randomized, double-blind, placebo-controlled, multicenter trials in patients (40 to 80 years of age) with idiopathic pulmonary fibrosis (IPF) and a %FVC of at least 50%.
  - A. Study One: 52-week trial comparing pirfenidone (Esbriet) 2403 mg/day (n=278) versus placebo (n=277). The primary efficacy outcome for the change in %FVC at week 52 demonstrated a statistically significant treatment effect with pirfenidone (Esbriet) when compared to placebo.
  - B. Study Two: 72-week trial comparing pirfenidone (Esbriet) 2403 mg/day (n=174) or pirfenidone (Esbriet) 1197 mg/day (n=87) to placebo (n=174). The primary efficacy outcome for the change in %FVC at week 72 demonstrated a statistically significant treatment effect with pirfenidone (Esbriet) when compared to placebo.
  - C. Study Three: 72-week trial comparing pirfenidone (Esbriet) 2403 mg/day (n=171) to placebo (n=173). In this study, there was no statistically significant difference at week 72 for the change in %FVC from baseline when compared to placebo.
- X. The exact etiology of IPF is not known, but the associated risk factors include cigarette smoking, viral infection, environmental pollutants, chronic aspiration, genetic predisposition, and drugs.
- XI. According to the American Thoracic Society guidelines, the diagnosis of IPF requires:
  - A. Exclusion of other known causes of interstitial lung disease (ILD) (e.g., domestic and occupational environmental exposures, connective tissue disease, and drug toxicity).
  - B. The presence of a usual interstitial pneumonia (UIP) pattern on high-resolution computed tomography (HRCT) in patients not subjected to surgical lung biopsy.
  - C. Specific combinations of HRCT and surgical lung biopsy pattern in patients subjected to surgical lung biopsy.
- XII. The clinical efficacy of nitendanib (Ofev) has been studied in patients with chronic fibrosing ILDs with a progressive phenotype in a randomized, double-blind, placebo-controlled phase 3 trial (Study 5). A total of 663 patients were randomized in a 1:1 ratio to receive either nitendanib (Ofev) 150 mg twice daily or matching placebo for at least 52 weeks. Randomization was stratified based on high resolution computed tomography (HRCT) fibrotic pattern.
  - A. The primary endpoint was the annual rate of decline in FVC (in mL) over 52 weeks. There was a statistically significant reduction by 107 mL in patients receiving OFEV compared to patients receiving placebo.
- XIII. High-resolution computed tomography (HRCT) of the chest is mandatory in order to assess if ILD is present and, if so, to begin the differential diagnosis.
- XIV. Progression of fibrosing ILDs is reflected in an increase in fibrosis evident on a computed tomography scan, a decline in FVC and gas exchange (DLCO), worsening of symptoms and exercise capacity (6MWD), and deterioration in health-related quality of life.
  - A. There is no standardized definition of PF-ILD that clinicians and researchers have agreed upon. Several criteria have been used to define progression in patients with IPF, with most of these based on an absolute or relative decline in FVC and diffusing capacity of the lung for DLCO of greater than or equal to 5–10% or greater than or equal to 10–15%, a decline in 6MWD > 50 m, or worsening dyspnea and quality of life scores. FVC is a reliable, valid, and responsive measure of clinical status in patients, and a decline of 2-6%, although small, represents a clinically important difference. FVC is used as a surrogate marker of disease severity and progression. DLCO is considered a

standard predictor of survival. The distance walked in the 6MWT is used in a variety of pulmonary diseases and is predictive of mortality.

#### **Investigational or Not Medically Necessary Uses**

I. There is currently no evidence to suggest safety and/or efficacy with nitendanib (Ofev) or pirfenidone (Esbriet), when used for the treatment of bronchiolitis obliterans syndrome (BOS), lymphangioleiomyomatosis (LAM), non-small cell lung cancer (NSCLC), malignant pleural mesothelioma (MPM), esophagogastric cancer, thyroid cancer, breast cancer, ovarian cancer, or pancreatic cancer. Further there is no evidence to support the use of nitendanib (Ofev) in combination with pirfenidone (Esbriet).

\* The Moda Split Fill program is a physician-centric, patient engagement program intended to provide enhanced patient and physician support while accomplishing the goals of minimizing waste and avoiding incremental healthcare costs due to medication intolerance and unexpected change or termination of therapy regimen. Under the Split Fill program, the identified medications are programmed for fills of up to a 14 or 15-day supply for the duration of the first three months (86 or 90 days) of therapy. This program affords additional interactions with a specialty pharmacist, allowing more frequent assessments of side effects and barriers to adherence. Each fill is administered at half of the member cost-share, thereby reducing the economic burden if they must discontinue therapy mid-month.

#### References

- 1. Ofev [package insert].Ridgefield, CT: Boehringer Ingelheim Pharmaceuticals, Inc; 2019.
- 2. Raghu G, Remy-jardin M, Myers JL, et al. Diagnosis of Idiopathic Pulmonary Fibrosis. An Official ATS/ERS/JRS/ALAT Clinical Practice Guideline. *Am J Respir Crit Care Med*. 2018;198(5):e44-e68. doi: 10.1164/rccm.201807-1255ST.
- 3. Richeldi L, Du bois RM, Raghu G, et al. Efficacy and safety of nintedanib in idiopathic pulmonary fibrosis. *N Engl J Med*. 2014;370(22):2071-82. doi: 10.1056/NEJMoa1402584.
- 4. Distler O, Highland KB, Gahlemann M, et al. Nintedanib for Systemic Sclerosis-Associated Interstitial Lung Disease. *N Engl J Med*. 2019;380(26):2518-2528. doi: 10.1056/NEJMoa1903076.
- 5. Cottin V, Brown KK. Interstitial lung disease associated with systemic sclerosis (SSc-ILD). *Respir Res.* 2019;20(1):13. doi: 10.1186/s12931-019-0980-7.
- 6. Esbriet [Prescribing Information]. South San Francisco, CA: Genentech, Inc. July 2019.
- 7. Wells AU, Flaherty KR, Brown KK, et al. Nintedanib in patients with progressive fibrosing interstitial lung diseases subgroup analyses by interstitial lung disease diagnosis in the INBUILD trial: a randomised, double-blind, placebo-controlled, parallel-group trial. Lancet Respir Med. 2020 Mar 5. pii: S2213-2600(20)30036-9. doi: 10.1016/S2213-2600(20)30036-9.
- 8. Vincent Cottin, Lutz Wollin, Aryeh Fischer, et al. Fibrosing interstitial lung diseases: knowns and unknowns. European Respiratory Review 2019 28: 180100; DOI: 10.1183/16000617.0100-2018
- 9. du Bois RM, Weycker D, Albera C, et al. Forced vital capacity in patients with idiopathic pulmonary fibrosis: test properties and minimal clinically important difference. Am J Respir Crit Care Med 2011; 184: 1382–1389.
- 10. Loveman E, Copley VR, Colquitt J, et al. The clinical effectiveness and cost-effectiveness of treatments for idiopathic pulmonary fibrosis: a systematic review and economic evaluation. NIHR Journals Library; 2015 Mar.
- 11. Wong, A. W., Ryerson, C. J., & Guler, S. A. (2020). Progression of fibrosing interstitial lung disease. Respiratory research, 21(1), 32. https://doi.org/10.1186/s12931-020-1296-3

Action and Summary of Changes	Date
Added step for branded Esbriet through both generic tablets and capsules prior to brand use; added step through generic tablets prior to use of generic capsules	01/2023
Added generic pirfenidone 534mg tablets to QL table	08/2022
Added new generic pirfenidone, requiring trial of generic pirfenidone prior to brand Esbriet	06/2022
<ul> <li>Added nintedanib (Ofev) to the Moda Split Fill program</li> <li>Added criteria for nintedanib (Ofev) new indication Chronic fibrosing interstitial lung diseases (ILDs) with a progressive phenotype [request is for nintedanib (Ofev) and member has greater than 10% fibrotic features confirmed by a high resolution computed tomographic (HRCT) scan and clinical signs of progression (eg. decline in %FVC with worsening of respiratory symptoms, or increasing extent of fibrotic changes on chest imaging)].</li> <li>Added criteria for baseline assessment [eg. forced vital capacity (%FVC) or carbon monoxide diffusing capacity (DLCO) or six minute walking distance (6MWD)]</li> </ul>	06/2020
Criteria updated to new policy format. Specific changes include: Updated idiopathic pulmonary fibrosis (IPF) initial evaluation. Combined policies with pirfenidone (Esbriet) for the indication of idiopathic pulmonary fibrosis (IPF). Added new indication of systemic sclerosis-associated interstitial lung disease (SSc-ILD), SSc-ILD initial evaluation, investigational use, and renewal evaluation. Added new supporting evidences and references.	12/2019
Policy created	10/2014



### niraparib (Zejula®), niraparib-abiraterone (Akeega®) UMP POLICY



Policy Type: PA/SP Pharmacy Coverage Policy: UMP139

Split Fill Management\*

#### **Description**

Niraparib (Zejula) is an orally administered poly (ADP-ribose) polymerase (PARP) inhibitor indicated for maintenance therapy, of ovarian, fallopian tube, or primary peritoneal cancer.

Niraparib-abiraterone acetate (Akeega) is a combination therapy containing abiraterone, an androgen biosynthesis inhibitor, indicated for prostate cancer.

#### **Length of Authorization**

Initial: Six monthsRenewal: 12 months

#### **Quantity limits**

<b>Product Name</b>	Indication	Dosage Form	<b>Quantity Limit</b>	
	Maintenance for: recurrent or	100 mg capsules*	30 capsules/30 days	
niraparib (Zejula)	advanced epithelial ovarian,	100 mg tablet	30 tablets/30 days	
	fallopian tube, or primary	200 mg tablet	30 tablets/30 days	
	peritoneal cancer	300 mg tablet	30 tablets/30 days	
niraparib-abiraterone acetate (Akeega)	Metastatic prostate cancer, Castration-resistant, deleterious or suspected deleterious BRCA-	50 mg/500 mg	60 tablets/30 days	
	mutated	100 mg/500 mg	60 tablets/30 days	

 $<sup>\</sup>boldsymbol{^*}$  Capsule formulation is being withdrawn from the market by end of year 2023

#### **Initial Evaluation**

- I. **Niraparib (Zejula), niraparib-abiraterone acetate (Akeega)** may be considered medically necessary when the following criteria below are met:
  - A. Member is 18 years of age or older; AND
  - B. Medication is prescribed by, or in consultation with, an oncologist; AND
  - C. Medication will not be used in combination with any other oncolytic medication; AND
  - D. Member has <u>not</u> progressed on prior PARP inhibitor therapy (e.g. olaparib [Lynparza], rucaparib [Rubraca], talazoparib [Talzenna]) therapy; **AND**
  - E. The request is for niraparib (Zejula); AND
    - 1. A diagnosis of one of the following:
      - Advanced (stage III or IV) ovarian, fallopian tube, or primary peritoneal cancer; AND
        - a. Member has completed at least <u>one</u> prior platinum-based chemotherapy regimen (e.g. cisplatin, oxaliplatin, carboplatin);
           AND



- The member has <u>not</u> received bevacizumab (Avastin) in prior treatment; AND
- Niraparib (Zejula) will <u>not</u> be used in combination with bevacizumab (Avastin); **OR**
- ii. <u>Recurrent</u> epithelial ovarian, fallopian tube, or primary peritoneal cancer; AND
  - Member has experienced disease progression on or after at least two or more prior platinum-based chemotherapy regimens (e.g., cisplatin, carboplatin, oxaliplatin); AND
  - Member had complete or partial response to prior platinum-based chemotherapy (i.e., platinum-sensitive) (e.g. cisplatin, oxaliplatin, carboplatin); AND
  - Provider attests that member's epithelial ovarian, fallopian tube, or primary peritoneal cancer has not progressed since the most recent platinum-based chemotherapy regimen (e.g. cisplatin, oxaliplatin, carboplatin); OR
- F. The request is for niraparib-abiraterone (Akeega); AND
  - 1. A diagnosis of metastatic, castration-resistant prostate cancer (mCRPC); AND
  - 2. Documentation of deleterious (pathogenic) or suspected deleterious (likely pathogenic) BRCA-mutation; **AND**
  - 3. Evidence of disease progression despite therapy with a gonadotropin-releasing hormone analog (GnRH) or bilateral orchiectomy; **AND** 
    - The member has <u>not</u> had disease progression on a second-generation antiandrogen agent (e.g. abiraterone, enzalutamide (Xtandi), apalutamide (Erleada), darolutamide (Nubeqa)); **AND**
  - 4. Niraparib-abiraterone acetate (Akeega) will be used in combination with prednisone or prednisolone; **AND**
  - Documentation of clinical rationale why combination therapy, abiraterone and olaparib (Lynparza), would not be an effective regimen (use of generic abiraterone 250 mg tablets required)
- II. Niraparib (Zejula) and niraparib-abiraterone acetate (Akeega) are considered <u>investigational</u> when used for all other conditions, including but <u>not limited to</u>:
  - A. Used in combination with other chemotherapy or targeted therapy regimen.
  - B. Breast Cancer
  - C. Lung Cancer
  - D. Advance Solid Tumors
  - E. Melanoma
  - F. Pancreatic cancer
  - G. Gastroesophageal cancer
  - H. Treatment of advanced ovarian cancer after 3 of more lines of therapy
  - I. High risk localized or locally advanced prostate cancer
  - J. Metastatic castration resistant prostate cancer with SPOP gene mutation



#### **Renewal Evaluation**

- I. Member has received a previous prior authorization approval for this agent through this health plan or has been established on therapy from a previous health plan; **AND**
- II. Member is not continuing therapy based off being established on therapy through samples, manufacturer coupons, or otherwise. If they have, initial policy criteria must be met for the member to qualify for renewal evaluation through this health plan; **AND**
- III. Provider attestation or clinical documentation of response to treatment (e.g., stabilization of disease, decrease in tumor size or tumor spread, lack of disease progression); **AND** 
  - A. Ovarian, fallopian tube, or primary peritoneal cancer; AND
    - Medication will <u>not</u> be used in combination with any other oncolytic medication;
       OR
  - B. Metastatic, castration-resistant, prostate cancer; AND
    - Niraparib-abiraterone (Akeega) will not be used in combination with other anticancer agents (outside of gonadotropin-releasing hormone agonist [e.g., leuprolide] or endocrine therapy [e.g., anastrozole, tamoxifen, fulvestrant] or bevacizumab or abiraterone); AND
    - 2. Niraparib-abiraterone acetate (Akeega) will be used in combination with prednisone or prednisolone

#### **Supporting Evidence**

#### Ovarian, fallopian tube, or primary peritoneal cancer

- I. The safety and efficacy of niraparib (Zejula) in the setting of maintenance therapy for recurrent ovarian cancer was studied in a double-blind, placebo-controlled trial in adult patients with platinum-sensitive recurrent epithelial, ovarian fallopian tube, or primary peritoneal cancer. The patients were randomized 2:1 niraparib (Zejula) 300 mg orally daily or matched placebo within eight weeks of the last platinum-based chemotherapy regimen. The trial demonstrated a statistically significant improvement in progression free survival (PFS) for patients randomized to niraparib (Zejula) as compared with placebo in the gBRCAmut cohort and the non-gBRCAmut cohort.
  - A. gBRCAmut Cohort: PFS in the niraparib (Zejula) arm was 21 and 5.5 in the placebo arm with a HR of 0.26 and 95% CI (0.17, 0.41).
  - B. Non-gBRCAmut Cohort: PFS in the niraparib (Zejula) arm was 9.3 and 3.9 in the placebo arm with a HR of 0.45 and 95% CI (0.34, 0.61).
- II. Therapy in the maintenance setting was initiated within eight weeks after completion of the last dose of platinum-based chemotherapy. Therefore, the inclusion of this as criteria (see above) is that treatment is started within a reasonable timeframe consistent with a maintenance treatment plan (i.e. as close to eight weeks as possible) while still recognizing that scheduling or other factors may impact the ability of a patient to start exactly within these first eight weeks.
- III. Efficacy and safety of niraparib (Zejula) in the first-line maintenance treatment was assessed in a phase three, double-blind, randomized (PRIMA) clinical trial in patients with newly diagnosed advanced (stage III or IV) ovarian cancer. Seven hundred and thirty-three patients, who were in complete or partial response to first-line platinum-based chemotherapy, were randomized 2:1 to niraparib (Zejula) or matched placebo. Patients with and without homologous recombination



deficiency (HRD, e.g. gBRCAm) were included. At the end of treatment period, niraparib (Zejula) treatment arm showed a statistically significant improvement in median progression free survival (PFS) as compared to placebo arm.

- A. Homologous recombination deficiency (HRD; e.g. gBRCA*m*) cohort: median PFS was 21.9 months in niraparib (Zejula) arm and 10.4 months in placebo arm (hazard ratio 0.43; 95% CI, 0.31 to 0.59; P<0.001)
- B. Overall population (without HRD; gBRCAm) cohort: median PFS was 13.8 months in niraparib (Zejula) arm and 8.2 months in placebo arm (HR 0.62; 95% CI, 0.5 to 0.76; p<0.001).

None of the treated patients had a history of taking bevacizumab (Avastin). Therefore, efficacy and safety of niraparib (Zejula) after first-line therapy with bevacizumab (Avastin), or in combination with, bevacizumab (Avastin) is not supported.

- IV. During PRIMA trial, serious adverse events occurred in 98.8% (N=478) patients in the treatment arm with 70.5% being grade ≥ 3. These numbers were 91.8% (N=224) and 46%, respectively in the placebo arm. Serious adverse events led to 79.5% dose interruption rates, 70.9% dose reduction rates, and 12% treatment discontinuation in the treatment group vs. 18%, 8.2%, and 2.5%, respectively, in the placebo group.
- V. There is a lack of strong scientific evidence from randomized controlled trials supporting safety and efficacy to support the use of a subsequent PARP inhibitor following progression of disease on another PARP inhibitor.

#### **Prostate cancer**

- I. Niraparib-abiraterone acetate (Akeega) is FDA approved for the treatment of metastatic castration resistant prostate cancer (mCRPC) with *BRCA1/2* mutation.
- II. The safety and efficacy of Niraparib/abiraterone acetate (Akeega) is demonstrated in the MAGNITUDE trial, which is a randomized, double blind, placebo-controlled, phase 3 trial. A total of 423 adult patients were randomized 1:1 to either receive abiraterone/prednisone in combination with niraparib or placebo. The primary outcome was radiographic progression free survival (rPFS) assessed by blinded independent central review per RECIST 1.1 (soft tissue disease) and Prostate Cancer Clinical Trials Working Group 3 (bone disease). Treatment with niraparib-abiraterone resulted in a 45% lower risk of radiographic progression or death compared to the placebo/abiraterone arm (HR 0.55 95% CI 0.39-0.78, P = 0.0007). An overall survival benefit was also seen in the *BRCA* subgroup in a prespecified IPCW analysis (HR 0.54, 95% CI 0.33-0.90, P=0.0181). The most common adverse effects in the treatment group were anemia (50%), hypertension (33%), and constipation (33%). Treatment-emergent adverse events leading to dose interruption, dose reduction, or discontinuation of niraparib occurred in 49.7%, 20.3%, and 15.1% of patients in the active arm respectively. Niraparib/abiraterone for *BRCA mutation* is listed as a Category 1 recommendation per NCCN guidelines.
- III. One of the key inclusion criteria in MAGNITUDE was bilateral orchiectomy or ongoing androgen deprivation therapy (ADT) with a GnRH agonist/antagonist. ADT was required to be continued throughout the study for patients who had not undergone bilateral orchiectomy. The safety and efficacy of Akeega in patients with prior treatment and progression on a second-generation AR inhibitor (i.e., enzalutamide, apalutamide and darolutamide) has not been established as these patients were excluded from the trial.



IV. The PROPel trial investigating olaparib (Lynparza) versus placebo in combination with abiraterone targeted a similar patient population as MAGNITUDE, men with metastatic castration resistant prostate cancer with HRR related mutations. The treatment group demonstrated a reduced risk of disease progression or death by 34% versus abiraterone alone (HR 0.66; 95% CI 0.54-0.81; p<0.0001). As of November 2023, head-to-head trials have not been conducted to suggest superiority of one regimen over the other. Abiraterone is currently available as a generic formulation.

#### **Investigational or Not Medically Necessary Uses**

- I. There is a lack of strong scientific evidence from randomized controlled trials supporting safety and efficacy for the use of niraparib (Zejula) in the following settings listed below:
  - A. Used in combination with other chemotherapy or targeted therapy regimen.
  - B. Breast Cancer
  - C. Prostate Cancer
  - D. Lung Cancer
  - E. Advance Solid Tumors
  - F. Melanoma
  - G. Pancreatic cancer
  - H. Gastroesophageal cancer
  - I. Treatment of advanced ovarian cancer after 3 of more lines of therapy
    - i. Niraparib (Zejula) was studied in the QUADRA trial, evaluating niraparib (Zejula) for the treatment of advanced ovarian cancer after three or more chemotherapies. This was a single arm trial with investigator assessment of objective response rate (ORR) as the efficacy outcome measure. Given the setting of the QUADRA trial (single arm, uncontrolled nature), no comparative overall survival information can be obtained from the study, and it is difficult to assess any potential effect of niraparib (Zejula) on time to event endpoints.
    - ii. In September 2022, the manufacturer of niraparib (Zejula) voluntarily withdrew the indication for treatment of adult patients with advanced ovarian, fallopian tube, or primary peritoneal cancer who have been treated with 3 or more prior chemotherapy regimens. This withdrawal was based on a totality of information from PARP inhibitors in the late line treatment setting in ovarian cancer. A potential detrimental effect on overall survival was observed with two different PARP inhibitors in two independent randomized, active-controlled clinical trials conducted in a BRCA mutant 3L+ advanced ovarian cancer population.

<sup>\*</sup> The Moda Split Fill program is a physician-centric, patient engagement program intended to provide enhanced patient and physician support while accomplishing the goals of minimizing waste and avoiding incremental healthcare costs due to medication intolerance and unexpected change or termination of therapy regimen. Under the Split Fill program, the identified medications are programmed for fills of up to a 14 or 15-day supply for the duration of the first three months (86 or 90 days) of therapy. This program affords additional interactions with a specialty pharmacist, allowing more frequent assessments of side effects and barriers to adherence. Each fill is administered at half of the member cost-share, thereby reducing the economic burden if they must discontinue therapy mid-month.

#### References

- 1. Zejula [Prescribing Information]. Research Triangle Park, NC: GlaxoSmithKline LLC. September 2022.
- 2. AKEEGA [Prescribing Information]. Horsham, PA: Janssen Biotech, Inc. August 2023.
- 3. González-Martín A, Pothuri B, Vergote I, et al. Niraparib in Patients with Newly Diagnosed Advanced Ovarian Cancer. N Engl J Med. 2019;381(25):2391-2402
- National Comprehensive Cancer Network (NCCN) Clinical Practice Guidelines in Oncology (NCCN Guidelines). Ovarian
  Cancer Including: Epithelial Ovarian Cancer/Fallopian Tube Cancer/Primary Peritoneal Cancer & Less Common
  Histopathologies. Version 1.2020 [Updated March 11, 2020 Available from:
  <a href="https://www.nccn.org/professionals/physician\_gls/pdf/ovarian\_blocks.pdf">https://www.nccn.org/professionals/physician\_gls/pdf/ovarian\_blocks.pdf</a>
- ASCO guidelines for gynecological cancer: PARP inhibitors in the management of ovarian cancer, J. Clin. Oncol.; 2020, e-pub 8/2020; DOI: 10.1200/JCO.20.01924
- 6. Chi KN, Rathkopf D, Smith MR, et al. Niraparib and Abiraterone Acetate for Metastatic Castration-Resistant Prostate Cancer. *J Clin Oncol.* 2023;41(18):3339-3351. doi:10.1200/JCO.22.01649
- 7. Chi KN, Sandhu S, Smith MR, et al. Niraparib plus abiraterone acetate with prednisone in patients with metastatic castration-resistant prostate cancer and homologous recombination repair gene alterations: second interim analysis of the randomized phase III MAGNITUDE trial. *Ann Oncol*. 2023;34(9):772-782. doi:10.1016/j.annonc.2023.06.009
- 8. National Comprehensive Cancer Network. Prostate Cancer (Version 4.2023) NCCN. September 7, 2023. Accessed October 31, 2023. prostate.pdf (nccn.org)

#### **Related Policies**

Policies listed below may be related to the current policy. Related policies are identified based on similar indications, similar mechanisms of action, and/or if a drug in this policy is also referenced in the related policy.

Policy Name	Disease state
Olaparib (Lynparza) Policy	Breast cancer, metastatic, HER2-negative, germline BRCA-mutated (gBRCAm)
	Prostate cancer, metastatic castration-resistant (mCRPC)
	Breast cancer, locally advanced or metastatic, BRCA-mutated
Talazoparib (Talzenna) Policy	Prostate cancer, metastatic castration-resistant, homologous recombination repair (HRR) gene-mutated
Second Generation Anti-Androgen Agents	Prostate cancer

Action and Summary of Changes	Date
Updated renewal to allow provider attestation of response to treatment (e.g., stabilization of disease, decrease in tumor size or tumor spread, lack of disease progression).	02/2024
Updated Zejula policy to include Akeega based on expanded indication in metastatic castration resistant prostate cancer (mCRPC). Updated QL table, general formatting, verbiage to align with current policies, and supporting evidence.	12/2023
Add 100, 200, and 300 mg tablets to the QL table with a 30/30 QL; reducing the QL from 90/30 due to the manufacturer's website promoting conversion to the once daily tablet (regardless of dose), rather than taking 1 to 3 capsules daily.	08/2023
Removal of ovarian cancer indication in the late line (3+) treatment setting following voluntarily withdrawal of the indication by the manufacturer.	09/2022
Addition of new indication and supporting evidence for first-line maintenance therapy in women with advanced ovarian cancer; Updated policy format to categorize recommendation for niraparib (Zejula) based treatment OR maintenance therapy; added split fill management	09/2020
Criteria transition into policy with the following updates made: addition of supporting evidence and investigation section, broke out the different indications (treatment versus maintenance therapy) due to the newly approved indication for late-line treatment in women with recurrent ovarian cancer, included	11/2019

mutation status for the treatment of recurrent ovarian cancer, included criterion around prior PARP	
inhibitor use, increase initial approval duration from three months to six months to be consistent with	
other payers, included age criterion per label, and removed the 8 weeks criterion around most recent	
platinum-based therapy in the setting of maintenance therapy in recurrent ovarian cancer; in place of the 8	
weeks criterion, provider attestation and documentation is required instead.	
Criteria created	08/2017



## nirogacestat (Ogsiveo™)



Policy Type: PA/SP Pharmacy Coverage Policy: UMP296

Split Fill Management\*

#### Description

Nirogacestat (Ogsiveo) is a gamma secretase inhibitor.

#### **Length of Authorization**

Initial: Six monthsRenewal: 12 months

#### **Quantity Limits**

Product Name	Indication	Dosage Form	Quantity Limit
nirogacestat (Ogsiveo)	Desmoid Tumors	50 mg tablets	168 tablets /28 days

#### **Initial Evaluation**

- Nirogacestat (Ogsiveo) may be considered medically necessary when the following criteria are met:
  - A. Member is 18 years of age or older; AND
  - B. Medication is prescribed by, or in consultation with, an oncologist AND
  - C. Medication is not used in combination with any other oncology therapy; AND
  - D. A diagnosis of **desmoid tumors** confirmed by:
    - An image-guided (CT or ultrasound) core needle or surgical biopsy of the tumor site; AND
    - Confirmation of diagnosis by a soft tissue pathologist; AND
    - 3. Provider attestation that other germline mutation syndromes (i.e., familial adenomatous polyposis [FAP], Gardner syndrome) and/or myofibroblastic diseases (e.g., sarcoma, gastrointestinal stromal tumor, nodular fasciitis, leiomyoma) have been ruled out; **AND**
  - E. Documentation of tumor progression within the last 12 months; AND
    - 1. Documentation of significant symptoms (e.g., severe pain); OR
    - 2. Documentation of potential for morbidity (e.g., impairing, or threatening function, physical deformity).
- II. Nirogacestat (Ogsiveo) is considered <u>investigational</u> when used for all other conditions, including but not limited to:
  - A. Treatment of multiple myeloma
  - B. Treatment of ovarian cancer
  - C. Treatment in pediatrics and adolescents under the age of 18 years of age
  - D. Use of nirogacestat (Ogsiveo) in combination with other oncology therapy



#### **Renewal Evaluation**

- I. Member has received a previous prior authorization approval for this agent through this health plan or has been established on therapy from a previous health plan; **AND**
- II. Member is not continuing therapy based off being established on therapy through samples, manufacturer coupons, or otherwise. If they have, initial policy criteria must be met for the member to qualify for renewal evaluation through this health plan; **AND**
- III. Member has exhibited improvement or stability of disease symptoms (e.g., tumor shrinkage, decreased morbidity, evidence of quality of life, symptoms, and/or functionality improvements)

#### **Supporting Evidence**

- I. Desmoid tumors (DT), are rare, noncancerous growths, that are unable to metastasize and occur as a result of mutations in fibroblasts of connective tissue. DT can arise anywhere in the body, but most commonly appear in the abdominal/intra-abdominal area. The clinical course is variable, often with an initial growth phase followed by long periods of arrest and regression. Symptoms commonly include pain, fatigue, deformity, and functional impairment. Although non-malignant, DT can progress in size if left untreated and increase the risk of invasion into local organs.
- II. The safety profile of nirogacestat (Ogsiveo) was reviewed in one Phase 3, international, double-blind, randomized, placebo controlled (DeFi) trial. Nirogacestat (Ogsiveo) was found to have a less favorable safety profile and resulted in significantly more side effects that led to dose reductions and permanent discontinuations compared to placebo. The nirogacestat (Ogsiveo) arm had a 42% dose reduction and 20% permanent discontinuation rate (versus 0% and 1% in the placebo arm, respectively) due to intolerable adverse events (AE). Split fill management is therefore recommended to reduce waste of unused medication due to a high risk of AE incidence, dose reduction, or permanent discontinuation with nirogacestat (Ogsiveo).
- III. Safety and efficacy for an increased dosing frequency above the FDA-approved dose of 150mg twice daily has not been studied nor well-established.
- IV. Safety and efficacy of nirogacestat (Ogsiveo) use in patients under the age of 18 has not been well-established. A Phase 2, interventional study to evaluate the efficacy and safety of nirogacestat (Ogsiveo) in pediatric patients 12 months to 18 years of age is expected to be completed by December of 2024. However, there is currently a lack of sufficient evidence or additional scientific literature to support the use of nirogacestat (Ogsiveo) in members <18 years of age.</p>
- V. Due to rarity of disease and association with other germline mutation syndromes (i.e., familial adenomatous polyposis [FAP], Gardner syndrome), it is essential to rule out potential for differential diagnosis without association to desmoid tumors (e.g., Gardner syndrome). DT also shares similarities with other myofibroblastic diseases (e.g., sarcoma, gastrointestinal stromal tumor, nodular fasciitis, leiomyoma) with 30% to 40% of DT cases reported to be misdiagnosed following histologic analysis.
- VI. The use of nirogacestat (Ogsiveo) has not been studied in combination with other chemotherapy agents (e.g., methotrexate and vinorelbine) or tyrosine kinase inhibitors (TKI's) such as sorafenib. Due to the lack of safety and efficacy data with a combination regimen, use of nirogacestat (Ogsiveo) is not recommend with any other oncology therapy.



- VII. A definitive diagnosis of DT requires histopathologic analysis of a biopsy sample of the tumor which is examined for presence of desmoid cells. Both DTWG (2020) and NCCN soft tissue sarcoma (2023) guidelines recommend a histological diagnosis of DT via an image-guided (CT or ultrasound) core needle or surgical biopsy of the tumor site. Due to rarity of disease and association with other germline mutation syndromes (i.e., familial adenomatous polyposis [FAP], Gardner syndrome), it is essential to rule out potential for differential diagnosis without association to desmoid tumors (e.g., Gardner syndrome). Desmoid Tumors also shares similarities with other myofibroblastic diseases (e.g., sarcoma, gastrointestinal stromal tumor, nodular fasciitis, leiomyoma) with 30% to 40% of DT cases reported to be misdiagnosed following histologic analysis. NCCN guidelines recommend evaluation and treatment by a multidisciplinary team with expertise and experience in desmoid tumors; however, DTWG guidelines require confirmation of diagnosis by a soft tissue pathologist.
- VIII. Both DTWG (2020) and NCCN (V 2.2023) guidelines recommend active surveillance/observation alone until the tumor has shown progression and is accompanied by significant symptom burden, at which point, active treatment is pursued. NCCN guidelines also recommend active treatment if progression of DT is accompanied by potential for morbidity. The FDA-approved indication of nirogacestat (Ogsiveo) is specific to adult patients with progressing desmoid tumors. This indication is supported by the DeFi clinical trial which included patients with histologically confirmed diagnosis of progressing desmoid tumors within 12 months before screening. There is insufficient evidence to support the use of nirogacestat (Ogsiveo) in patients with nonprogressive DT at this time. Although guidelines also recommend earlier active treatment in the case of nonprogressive DT in anatomical locations where progression of the tumor would be morbid, there's insufficient evidence to support nirogacestat (Ogsiveo) as the treatment of choice in this scenario.
- IX. In the Phase 3, international, double-blind randomized, placebo controlled (DeFi) trial, eligible patients were required to have progressing DT and either had not received previous treatment for progressing DT that were not amenable to surgery or had refractory or recurrent DT after at least one line of therapy. Median subject age was 34 years, majority female (64%), with CTNNB1 genetic mutation (61%), and extra-abdominal tumor-location (76%). The majority had received previous treatment (74%) with a median of two lines of previous therapy. Treatments included surgery (44%), radiation therapy (23%), chemotherapy (34%), and TKIs (33%) with sorafenib being the most common TKI received (24%). The primary outcome was progression-free survival (PFS). Secondary endpoints included objective response rate (ORR) and patient-reported outcomes. Results showed a statistically significant 71% reduction of disease risk progression in subjects who received nirogacestat (Ogsiveo) in 28-day cycles versus subjects who received placebo (hazard ratio [HR] = 0.29; p< 0.001). However, data is of low/uncertain value for clinical decision-making, as the primary and objective secondary outcomes are surrogate endpoints and are not validated to correlate with morbidity, mortality, quality of life, symptom, or functionality improvements. Although the study found statistically and clinically significant differences in favor of nirogacestat (Ogsiveo) compared to placebo in patient-reported outcomes at cycle 10, there remains uncertainty in whether clinically meaningful results were attained throughout the course of treatment as only cycle 10 data is reported.

#### **Investigational or Not Medically Necessary Uses**

- I. Nirogacestat (Ogsiveo) has not been FDA-approved, or sufficiently studied for safety and efficacy for the conditions or settings listed below:
  - A. Multiple myeloma
    - i. A phase 1b interventional study of belantamab mafodotin in combination with nirogacestat (Ogsiveo) and pomalidomide in patients with multiple myeloma is currently in the recruitment phase and is estimated to be completed by October of 2026. There is currently a lack of sufficient evidence or additional scientific literature to support the use of nirogacestat (Ogsiveo) in multiple myeloma.
  - B. Ovarian Cancer
    - A phase 2 interventional study of nirogacestat (Ogsiveo) in ovarian granulosa cell tumors is currently in the active phase and is expected to be completed by July of 2026. There is currently a lack of sufficient evidence or additional scientific literature to support the use of nirogacestat (Ogsiveo) in ovarian cancer.
  - C. Pediatrics and adolescents under the age of 18 years old
    - i. A phase 2 interventional study to evaluate the efficacy and safety of nirogacestat (Ogsiveo) in pediatric patients >12 months to 18 years of age is currently in the active phase and is expected to be completed by December of 2024. There is currently a lack of sufficient evidence or additional scientific literature to support the use of nirogacestat (Ogsiveo) in members <18 years of age.</p>
  - D. Use of nirogacestat (Ogsiveo) in combination with other oncology therapy
    - i. There are currently no ongoing or active trials to study the use of nirogacestat (Ogsiveo) in combination with other oncology therapy. There is currently a lack of additional scientific literature to support the use of nirogacestat (Ogsiveo) in combination with other chemotherapy agents.

#### References

- 1. OGSIVEO. Prescribing Information. SpringWorks Therapeutics, Inc; 2023
- 2. Unapproved nirogacestat (Ogsiveo) Dossier. SpringWorks Therapeutics. May, 2023
- 3. Approved nirogacestat (Ogsiveo) Dossier. SpringWorks Therapeutics. December, 2023.
- 4. National Comprehensive Cancer Network. Soft Tissue Sarcoma (Version 3.2023). NCCN. Updated December 12, 2023. Accessed December 18, 2023. https://www.nccn.org/professionals/physician\_gls/pdf/sarcoma.pdf
- 5. Gounder M, Ratan R, Alcindor T, et al. Nirogacestat, a γ-Secretase Inhibitor for Desmoid Tumors. N Engl J Med. 2023;388(10):898-912. doi:10.1056/NEJMoa2210140
- 6. Nieuwenhuis MH, Lefevre JH, Bülow S, et al. Family history, surgery, and APC mutation are risk factors for desmoid tumors in familial adenomatous polyposis: an international cohort study. Dis Colon Rectum. 2011;54(10):1229-1234. doi:10.1097/DCR.0b013e318227e4e8
- Nooka AK, Weisel K, van de Donk NW, et al. Belantamab mafodotin in combination with novel agents in relapsed/refractory multiple myeloma: DREAMM-5 study design. Future Oncol. 2021;17(16):1987-2003. doi:10.2217/fon-2020-1269



<sup>\*</sup> The Moda Split Fill program is a physician-centric, patient engagement program intended to provide enhanced patient and physician support while accomplishing the goals of minimizing waste and avoiding incremental healthcare costs due to medication intolerance and unexpected change or termination of therapy regimen. Under the Split Fill program, the identified medications are programmed for fills of up to a 14 or 15-day supply for the duration of the first three months (86 or 90 days) of therapy. This program affords additional interactions with a specialty pharmacist, allowing more frequent assessments of side effects and barriers to adherence. Each fill is administered at half of the member cost-share, thereby reducing the economic burden if they must discontinue therapy mid-month.

8. Children's Oncology Group. A Study of a New Drug, Nirogacestat, for Treating Desmoid Tumors That Cannot be Removed by Surgery. Clinicaltrial.gov. December 11, 2019. Updated November 11, 2023. Accessed December 19, 2023. <a href="https://clinicaltrials.gov/study/NCT04195399">https://clinicaltrials.gov/study/NCT04195399</a>

#### **Related Policies**

Policies listed below may be related to the current policy. Related policies are identified based on similar indications, similar mechanisms of action, and/or if a drug in this policy is also referenced in the related policy.

Policy name	Disease State
Multi-Targeted Tyrosine Kinase Inhibitors (Multi-TKI)	Desmoid Tumor

Action and Summary of Changes	
Removed mutational analysis requirement from diagnosis of desmoid tumors	
Policy created	02/2024



## nitisinone (Nityr™; Orfadin®) UMP POLICY



### Policy Type: PA/SP Pharmacy Coverage Policy: UMP140

#### **Description**

Nitisinone (Nityr; Orfadin) competitively inhibits 4-hydroxyphenyl-pyruvate dioxygenase (4HPPD), an enzyme present early in the tyrosine degradation pathway, thereby preventing the accumulation of toxic metabolites.

#### **Length of Authorization**

Initial: Six monthsRenewal: 12 months

#### **Quantity Limits**

<b>Product Name</b>	Dosage Form	Indication	Quantity Limit
nitisinone	2 mg capsule		2 mg/kg/day
(nitisinone)	5 mg capsule		
(IIItisiiioile)	10 mg capsule		
nitisinone	2 mg tablet	Hereditary tyrosinemia type 1	
	5 mg tablet		
(Nityr)	10 mg tablet		
	2 mg capsule		
nitisinone (Orfadin)	5 mg capsule		
	10 mg capsule		
	20 mg capsule		
	4 mg/mL suspension		

#### **Initial Evaluation**

- I. Nitisinone (Nityr; Orfadin) may be considered medically necessary when the following criteria below are met:
  - A. Medication is prescribed by, or in consultation with, a provider who specializes in the treatment of genetic or metabolic disorders; **AND**
  - B. A diagnosis of hereditary tyrosinemia type 1 (HT-1) when the following are met:
    - 1. Elevated succinylacetone (SA); AND
    - 2. Documentation of baseline plasma tyrosine level; AND
    - 3. Treatment will be used in conjunction with a diet restricted in tyrosine and phenylalanine
- II. Nitisinone (Nityr; Orfadin) is considered <u>investigational</u> when used for all other conditions, including but not limited to:
  - A. Alkaptonuria



#### **Renewal Evaluation**

- I. Member has received a previous prior authorization approval for this agent through this health plan; **AND**
- II. Member is not established on therapy through the use of samples, manufacturer coupons, or otherwise. Initial policy criteria must be met for the member to qualify for renewal evaluation through this health plan; **AND**
- III. Member has exhibited improvement or stability of disease symptoms (e.g. biochemical and/or clinical response).

#### **Supporting Evidence**

- I. In patients with HT-1, tyrosine metabolism is interrupted due to a lack of the enzyme (fumarylacetoacetate hydrolase) needed in the last step of tyrosine degradation. Toxic metabolites of tyrosine, succinylacetoacetate (SAA) and succinylacetone (SA), accumulate and cause liver and kidney toxicity. Nitisinone (Nityr; Orfadin) competitively inhibits 4-hydroxyphenyl-pyruvate dioxygenase (4HPPD), an enzyme present early in the tyrosine degradation pathway, thereby preventing the build-up of the toxic metabolites SAA and SA.
- II. Nitisinone (Nityr; Orfadin) must be used in conjunction with a diet restricted in tyrosine and phenylalanine to prevent further increased tyrosine levels. Dose is titrated as needed based on biochemical and/or clinical response. If the biochemical response is satisfactory, the dosage should be adjusted only according to body weight gain. Dose should not be adjusted according to tyrosine concentration.
- III. Nitisinone (Nityr; Orfadin) should be started as early as possible (i.e. immediately after diagnosis of HT1 by blood or urine measurement of SA).
- IV. If the biochemical parameters (except plasma SA) have not normalized within one month of starting therapy, the dose should be increased to 1.5 mg/kg/day. The dose of nitisinone should be adjusted to completely suppress excretion of SA; however, it may take as long as three months for complete suppression of SA to occur. A dose of 2 mg/kg/day may be needed, especially in infants; although, this dose should be considered maximal. Monitoring of the nitisinone blood levels is recommended for dose adjustment and also to check adherence.

#### **Investigational or Not Medically Necessary Uses**

- I. Nitisinone (Nityr; Orfadin) has not been sufficiently evaluated in the following settings. Limited evidence is available; however, safety and efficacy have not been established for:
  - A. Alkaptonuria

#### References

- 1. Orfadin [Prescribing Information]. Waltham, MA: Sobi, Inc; May 2019.
- 2. Nityr [Prescribing Information]. Cambridge, United Kingdom: Cycle Pharmaceuticals Ltd.; November 2018.
- 3. UpToDate, Inc. Disorders of tyrosine metabolism. UpToDate [database online]. Waltham, MA. Last updated August 08, 2019 Available at: <a href="http://www.uptodate.com/home/index.html">http://www.uptodate.com/home/index.html</a>.

Date Created	December 2019
Date Effective	December 2019
Last Updated	December 2019
Last Reviewed	12/2019

Action and Summary of Changes	Date



# octreotide (Sandostatin®, Bynfezia Pen™, Mycapssa®) UMP POLICY



Policy Type: PA/SP Pharmacy Coverage Policy: UMP142

#### Description

Octreotide acetate (Sandostatin, Bynfezia Pen, Mycapssa) works by suppressing LH response to GnRH, decreasing splanchnic blood flow, and inhibiting the release of serotonin, gastrin, vasoactive intestinal peptide, secretin, motilin, and pancreatic polypeptide.

#### **Length of Authorization**

Initial: Six monthsRenewal: 12 months

#### **Quantity Limits**

Product Name	Dosage Form	Indication	Quantity Limit	
		Acromegaly		
	50 mcg/mL ampule, vial, syringe	Metastatic carcinoid tumor		
		Vasoactive intestinal		
		peptide tumor (VIPoma)		
	100 mcg/mL	Acromegaly	90 ampules, vials,	
		Metastatic carcinoid tumor	syringes/30 days	
	ampule, vial, syringe	Vasoactive intestinal	, , ,	
		peptide tumor (VIPoma)		
		Acromegaly		
octreotide acetate	500 mcg/mL	Metastatic carcinoid tumor		
(generic,	ampule, vial, syringe	Vasoactive intestinal		
Sandostatin)		peptide tumor (VIPoma)		
	1000mcg/5mL (200 mcg/mL) vial	Acromegaly	9 vials/30 days	
		Metastatic carcinoid tumor	23 vials/30 days	
		Vasoactive intestinal	14 vials/30 days	
		peptide tumor (VIPoma)		
	5000mcg/5mL (1000 mcg/mL) vial	Acromegaly	2 vials/30 days	
		Metastatic carcinoid tumor	5 vials/30 days	
		Vasoactive intestinal peptide tumor (VIPoma)	3 vials/30 days	
octreotide acetate (Bynfezia Pen)	7000/2 0	Acromegaly	2 pens/30 days	
	7000mcg/2.8mL (2500 mcg/mL) prefilled injection pen	Metastatic carcinoid tumor	4 pens/30 days	
		Vasoactive intestinal peptide tumor (VIPoma)	2 pens/30 days	
octreotide acetate (Mycapssa)	20 mg capsule	Acromegaly	112 capsules/28 days	
Provider Administered Agents*				

moda

octreotide acetate,	10 mg vial	Acromegaly; Metastatic	
mi-spheres	20 mg vial	carcinoid tumor; Vasoactive intestinal peptide tumor	N/A
(Sandostatin LAR)	30 mg vial	(VIPoma)	

<sup>\*</sup>Medical drug that requires administration by a healthcare professional and is not available for self-administration by the member, considered one of the excluded classes under the prescription benefit.

#### **Initial Evaluation**

- I. Octreotide acetate (Sandostatin, Bynfezia Pen, Mycapssa) and generic octreotide acetate may be considered medically necessary when the following criteria below are met:
  - A. Member is 18 years of age or older; AND
  - B. If requesting injectable brand octreotide acetate (Sandostatin, Bynfezia Pen): Treatment with generic octreotide has been ineffective, not tolerated, or is contraindicated; **AND**
  - C. A diagnosis of one of the following:

#### 1. Acromegaly; AND

- i. Member has had inadequate response to, or cannot be treated with surgical resection and pituitary irradiation; **AND**
- ii. If requesting oral octreotide acetate (Mycapssa): member has a documented response and tolerability to treatment with long-acting octreotide injection (Sandostatin LAR) <u>OR</u> lanreotide (Somatuline Depot) injection; **AND**
  - a. Provider rationale as to why continuation of therapy with longacting octreotide injection (Sandostatin LAR) <u>OR</u> lanreotide (Somatuline Depot) injection is not appropriate (i.e., there is medical necessity for change outside of patient preference); **OR**

#### 2. Metastatic carcinoid tumor; AND

- i. Use is intended for the symptomatic management of severe diarrhea and/or flushing episodes; **AND**
- ii. The request is for <u>injectable</u> octreotide (e.g. generic octreotide acetate, Sandostatin, Bynfezia Pen); **OR**
- Vasoactive intestinal peptide tumors (VIPomas) [pancreatic neuroendocrine (islet cell) tumor, insulinoma, glucagonoma, somatostatinoma, and gastrinoma];
   AND
  - i. Use is intended for the symptomatic management of profuse watery diarrhea; **AND**
  - The request is for <u>injectable</u> octreotide (e.g. generic octreotide acetate, Sandostatin, Bynfezia Pen); **AND**
- II. Octreotide (Sandostatin, Sandostatin LAR, Bynfezia Pen) is considered <u>investigational</u> when used for all other conditions.
- III. Octreotide oral capsules (Mycapssa) are considered <u>investigational</u> when used for all other conditions, including but not limited to, metastatic carcinoid tumor and vasoactive intestinal peptide tumors (VIPomas).
  - A. Octreotide capsules (Mycapssa) have only been studied and FDA-approved in the setting of long-term maintenance of acromegaly symptoms and is therefore considered

investigational when used for all other indications, including metastatic carcinoid tumors and VIPomas.

#### **Renewal Evaluation**

- Disease response with improvement in patient's symptoms including reduction in symptomatic episodes (such as diarrhea, rapid gastric dumping, flushing), and/or stabilization of glucose levels, and/or decrease in size of tumor or tumor spread; OR
- II. For acromegaly ONLY: Disease response as indicated by an improvement in signs and symptoms compared to baseline; **AND** 
  - 1. Age-adjusted normalization of serum IGF-1; **OR**
  - 2. Reduction of growth hormone (GH) by random testing to < 1.0 mcg/L

#### **Supporting Evidence**

- I. The 2014 Endocrine Society Practice Guidelines for Acromegaly recommend transsphenoidal surgery/surgical resection/debulking as primary therapy for Acromegaly patients, followed by radiation therapy for residual tumor mass following surgery. In patients with persistent disease following surgery, guidelines recommend use of somatostatin receptor ligands (SRLs) or pegvisomant as the initial adjuvant medical therapy.
- II. Bynfezia Pen was approved via the 505 (b)(2) pathway and relies on the FDA's finding of safety and effectiveness for the previously approved drug Sandostatin (octreotide acetate injection). The FDA has found that Bynfezia Pen and Sandostatin are pharmacokinetically bioequivalent based on data from the comparative PK study submitted with the NDA. The FDA expects the benefits and risks of Bynfezia pen used at the proposed doses will be similar to the benefits and risks associated with Sandostatin for the treatment of acromegaly, severe diarrhea/flushing episodes associated with metastatic carcinoid tumors, and profuse watery diarrhea associated with Vasoactive Intestinal Peptide (VIPoma) secreting tumors.
- III. Octreotide acetate oral capsules (Mycapssa) was approved for the treatment of Acromegaly ONLY by the FDA based on data from the randomized, double-blind, placebo controlled, phase 3 CHIASMA OPTIMAL study in Acromegaly patients who were previously treated with stable doses of long-acting SRLs (octreotide or lanreotide). The primary endpoint was the proportion of patients maintaining biochemical response, defined as IGF-1 ≤ 1.0 x ULN, studied in a population of adult patients age 18 and older who had evidence of active acromegaly disease and had an average IGF-1 of ≤ 1.0 x ULN on a stable dose of injectable octreotide or lanreotide. The primary endpoint was met, as 58% of patients receiving oral octreotide capsules maintained IGF-1 response versus the 19% receiving placebo (P=0.008). Octreotide acetate oral capsules (Mycapssa) were safe and well tolerated. No new or unexpected significant safety signals were observed during the trial. In the absence of head to head studies, long acting injectables remain the best value treatment for acromegaly and are preferred unless there is medical necessity for the oral product.

#### References

- 1. Sandostatin [package insert]. East Hanover, NJ; Novartis Pharmaceuticals Corporation; April 2019.
- 2. Melmed, S. Treatment of acromegaly. In; UpToDate. Martin, KA (Ed), UpToDate, Waltham, MA, 2019
- 3. Mycapssa [package insert]. Needham, MA: Chiasma, Inc.; June 2020.
- 4. Bynfezia Pen [package insert]. Cranbury, NJ; Sun Pharmaceutical Industries, Inc.; January 2020.
- 5. Bynfezia Pen [FDA Medical Review]. Center for Drug Evaluation and Research: Summary Review. 15 Jan 2020. Accessed from: <a href="https://www.accessdata.fda.gov/drugsatfda">https://www.accessdata.fda.gov/drugsatfda</a> docs/nda/2020/2132240rig1s000SumR.pdf
- Samson SL, Nachtigall LB, Fleseriu M, et al. Results from the phase 3, randomized, double-blind, placebo-controlled Chiasma Optimal study of oral octreotide capsules in adult patients with acromegaly. J Endocr Soc. 2020;4(suppl 1).
- Katznelson L, Laws ER, Melmed S, et al. Acromegaly: An Endocrine Society Clinical Practice Guideline. J Clin Endrocrinol Metab, November 2014, 99(11):3933-3951.

Action and Summary of Changes	Date
Added Bynfezia Pen to policy with requirement for inadequate response to generic octreotide, unless not tolerated or contraindicated. Mycapssa capsules added in the setting of acromegaly requiring response with long acting octreotide injection or lanreotide (Somatuline Depot) injection; and requiring rationale for use of oral formulation over continuation of injectable long acting product. Removed trial and failure of bromocriptine from requirements for approval of injectable octreotide for acromegaly. Updated quantity limits of all products to align with diagnosis.	9/2020
Added age requirement of 18 years or older     Added age requirement of 18 years or older     For octreotide (Sandostatin), added requirement for inadequate response to generic octreotide, unless not tolerated or contraindicated     Removed octreotide (Sandostatin LAR) from the policy as it is excluded from coverage under the pharmacy benefit	12/2019
Previous review	10/2017
Criteria created	10/2016



## olaparib (Lynparza®)



Policy Type: PA/SP Pharmacy Coverage Policy: UMP048

Split Fill Management\*

#### **Description**

Olaparib (Lynparza) is an orally administered poly (ADP-ribose) polymerase (PARP) enzymes inhibitor including PARP1, PARP2, and PARP3. PARP enzymes are involved in normal cellular homeostasis, such as DNA transcription, cell cycle regulation, and DNA repair.

#### **Length of Authorization**

• Initial:

i. Early, high-risk breast cancer: 12 months

ii. All other indications: 3 months

• Renewal:

i. Early, high-risk breast cancer: no renewals allowed

ii. All other indications: 12 months

#### **Quantity Limits**

<b>Product Name</b>	Indication	Dosage Form	<b>Quantity Limit</b>
olaparib (Lynparza)	Breast cancer, early, high-risk, HER2-negative, germline BRCA-mutated (gBRCAm), after neoadjuvant or adjuvant chemotherapy;  Breast cancer, metastatic, HER2-negative, gBRCAm with prior chemotherapy in the metastatic setting;  Ovarian, fallopian tube, or primary peritoneal cancer; advanced, homologous recombination deficient (HRD)-positive status; after complete or partial response to first-line platinum chemotherapy, in combination with bevacizumab; maintenance therapy;	100 mg tablets	120 tablets/30 days



	Ovarian, fallopian tube, or primary peritoneal cancer; gBRCAm or sBRCAm, after first-line platinum-based chemotherapy, first-line maintenance therapy;  Ovarian, fallopian tube, or primary peritoneal cancer; recurrent after complete or partial response to platinum-based chemotherapy; maintenance therapy  Pancreatic adenocarcinoma, metastatic gBRCAm or sBRCAm; first-line maintenance therapy in those who have not progressed on at least 16 weeks of first-line platinum-based chemotherapy;  Prostate cancer, metastatic castration-resistant, homologous recombination repair (HRR) genemutated  Prostate cancer, metastatic castration-resistant, deleterious or suspected deleterious BRCA-mutated (BRCAm)	150 mg tablets	120 tablets/30 days
--	--	----------------	------------------------

#### **Initial Evaluation**

- I. Olaparib (Lynparza) may be considered medically necessary when the following criteria below are met:
  - A. Prescribed by, or in consultation with, a specialist in oncology; AND
  - B. The patient has <u>not</u> progressed on or after prior PARP inhibitor therapy (e.g., olaparib [Lynparza], niraparib [Zejula], rucaparib [Rubraca], talazoparib [Talzenna]); **AND**
  - C. A diagnosis of one of the following:
    - 1. Ovarian cancer (including fallopian tube and primary peritoneal cancer); AND
      - i. The member has advanced or metastatic (Stage III-IV) disease; AND
      - ii. Request is for maintenance therapy; AND
        - a. Member has completed a prior platinum-based chemotherapy regimen (e.g., cisplatin, carboplatin, oxaliplatin); **AND**
        - The tumor is platinum-sensitive (i.e., the patient is in complete or partial response to their most recent platinum-based regimen);
        - Documentation of deleterious (pathogenic) or suspected deleterious (likely pathogenic) BRCA mutations (gBRCAm or sBRCAm); AND
          - i. For <u>first-line maintenance therapy</u>:
            - Olaparib (Lynparza) will be used as monotherapy;
               AND
              - a. Member has not received prior treatment with bevacizumab; **OR**



- 2. Member has received, and currently has a positive response to bevacizumab treatment; **AND** 
  - a. Documentation of deleterious
     (pathogenic) or suspected deleterious
     (likely pathogenic) homologous
     recombination deficient-positive mutation
     (gHRDm); AND
  - b. Olaparib (Lynparza) will continue to be used in combination with bevacizumab;
     OR
- ii. Request is for maintenance therapy for <u>recurrent</u> disease after at least <u>two</u> prior lines of platinum-based (e.g., cisplatin, carboplatin, oxaliplatin) chemotherapy regimens

#### 2. Breast cancer, early, high-risk or metastatic; AND

- i. Member has a diagnosis of HER2-negative breast cancer; AND
- ii. Documentation of deleterious (pathogenic) or suspected deleterious (likely pathogenic) gBRCAm; **AND**
- iii. Diagnosis of early (stage II-III) breast cancer; AND
  - a. Provider attestation that member is at high risk of disease recurrence; **AND**
  - b. Has required surgical intervention; AND
  - c. Has received prior adjuvant or neoadjuvant therapy with a taxane (e.g., docetaxel), an anthracycline (e.g., doxorubicin), <u>or</u> platinum-based chemotherapy (e.g., cisplatin, carboplatin, oxaliplatin); **AND**
  - d. Olaparib (Lynparza) will be used as monotherapy or in combination with endocrine therapy (e.g., anastrozole, tamoxifen, fulvestrant);
     OR
- iv. Diagnosis of metastatic (stage IV) breast cancer; AND
  - a. Has received prior treatment with an anthracycline (e.g., doxorubicin); **AND**
  - b. Has received prior treatment with a taxane (e.g., paclitaxel); AND
  - c. Member has disease progression on at least <u>one</u> prior endocrine therapy; **OR** 
    - i. Endocrine therapy has been deemed inappropriate by the treating healthcare provider; AND
  - Medication will not be used in combination with other anti-cancer agents; OR

#### 3. Pancreatic cancer, First-line Maintenance; AND

- Documentation of deleterious (pathogenic) or suspected deleterious (likely pathogenic) gBRCAm; AND
- ii. Diagnosis of metastatic pancreatic adenocarcinoma; AND
- iii. The member has received at least <u>16 weeks</u> of continuous treatment with a platinum-based chemotherapy regimen (e.g., cisplatin, carboplatin, oxaliplatin) that was administered as first-line therapy; **AND**



- iv. Provider attests that the disease has not progressed while on first-line platinum-based chemotherapy regimen (e.g., cisplatin, carboplatin, oxaliplatin); AND
- v. Medication will not be used in combination with other anti-cancer agents; **OR**

#### 4. Prostate cancer, metastatic, castration-resistant (mCRPC); AND

- i. Documentation of metastatic disease (i.e., stage IV); AND
- The request is for olaparib (Lynparza) in <u>combination</u> with abiraterone (Zytiga, Yonsa) and prednisone or prednisolone (Note: the plan's preferred therapy is generic abiraterone unless contraindicated or not tolerated);
   AND
  - a. The member has <u>not</u> had disease progression on a secondgeneration antiandrogen agent (e.g., abiraterone (Zytiga, Yonsa), enzalutamide (Xtandi), apalutamide (Erleada), darolutamide (Nubega)); AND
  - b. Documentation of deleterious (pathogenic) or suspected deleterious (likely pathogenic) gBRCAm; **OR**
- iv. The request is olaparib (Lynparza) monotherapy; AND
  - Documentation of deleterious (pathogenic) or suspected deleterious (likely pathogenic) alteration in at least <u>one</u> of the following HRR genes: ATM, BRCA1, BRCA2; AND
  - b. Disease has progressed on prior enzalutamide (Xtandi) or abiraterone (Zytiga, Yonsa) treatment.
- II. Olaparib (Lynparza) is considered <u>investigational</u> when used for all other conditions, including but not limited to:
  - A. Early breast cancer with low-moderate-risk <u>without</u> metastasis, and/or HER2-positive, and/or breast cancer without gBRCAm
  - B. Treatment of early, high-risk breast cancer for > 12 months
  - C. Pancreatic cancer without metastasis, and without gBRCAm
  - D. Metastatic, gBRCAm pancreatic cancer that has progressed on first line platinum-based chemotherapy
  - E. Metastatic, castration-resistant prostate cancer with a tumor mutation NOT listed above (including BARD1, BRIP1, CDK12, CHEK1, CHEK2, FANCL, PALB2, RAD51B, RAD51C, RAD51D, or RAD54L) when used as a subsequent-line treatment
  - F. Use after disease progression on or after prior PARP inhibitor therapy
  - G. Treatment of advanced ovarian cancer after 3 or more lines of therapy



#### **Renewal Evaluation**

- I. Member has received a previous prior authorization approval for this agent through this health plan; **AND**
- II. Member is not continuing therapy based off being established on therapy through samples, manufacturer coupons, or otherwise. If they have, initial policy criteria must be met for the member to qualify for renewal evaluation through this health plan; **AND**
- III. Olaparib (Lynparza) will not be used in combination with other anti-cancer agents (outside of gonadotropin-releasing hormone agonist [e.g., leuprolide] or endocrine therapy [e.g., anastrozole, tamoxifen, fulvestrant] or bevacizumab or abiraterone); **AND**
- IV. Clinical documentation of response to treatment (e.g., stabilization of disease or decrease in tumor size, or tumor spread).

#### **Supporting Evidence**

- I. Many treatment options exist for ovarian, breast, pancreatic, and prostate cancer. Initial and subsequent therapies in this setting are contingent upon patient-specific characteristics. Given the complexities surrounding the diagnosis and treatment options, targeted drug therapies, such as PARP inhibitors, should be prescribed by, or in consultation with, an oncologist.
- II. There is a lack of strong scientific evidence from randomized controlled trials supporting safety and efficacy to support the use of a subsequent PARP inhibitor following the progression of disease on another PARP inhibitor.

#### **III.** Treatment of Ovarian Cancer:

- In the pivotal trials for maintenance treatment of recurrent ovarian cancer and first-line maintenance therapy for ovarian cancer with gBRCAm or sBRCAm, eligible patients had completed at least ONE course of platinum-based chemotherapy. In the pivotal trials for first-line maintenance therapy for ovarian cancer with gBRCAm or sBRCAm non-eligible patients included: patients with early-stage disease (FIGO State I, IIA, IIB, or IIC) and patients with prior bevacizumab treatment. Subjects were randomized to treatment allocation within eight weeks after completion of the last dose of platinum-based chemotherapy. The intent is that treatment is started within a reasonable timeframe consistent with a maintenance treatment plan (i.e., as close to eight weeks as possible), to ensure the member is platinum-sensitive.
- PAOLA-1, the Phase 3 trial that studied olaparib (Lynparza) as dual therapy with bevacizumab for maintenance therapy for advanced ovarian cancer, was a double-blind, randomized, placebo-controlled trial with the primary endpoint of progression free survival (PFS). The primary endpoint results of the predefined subgroups of HRD-positive, HRD-negative, or unknown found only a statistically significant difference in PFS in the HRD-positive subjects (HR: 0.33, 95% CI: 0.25, 0.45) and not the HRD-negative or unknown patients (HR: 0.92, 95% CI: 0.72, 1.17). Subjects enrolled in the trial had Stage III or IV disease and had a successful response to prior taxane-based chemotherapy.
- The NCCN guideline for the treatment of ovarian cancers, recommends pathological staging followed by cytoreductive surgery as the preferred first-line treatment option for early-stage non-metastatic ovarian cancer. For patients who are poor candidates for surgery or



have a low likelihood of optimal cytoreduction, a neoadjuvant systemic therapy (e.g., paclitaxel and platinum-based chemotherapy, bevacizumab) may be required. Similarly, these chemotherapy regimens may be applicable as adjuvant therapy following cytoreductive surgery (for stage II-IV disease). Post-primary treatment, a first-maintenance therapy with PARP inhibitors (e.g., niraparib, olaparib) may be utilized to extend remission. For a disease that recurs after first-maintenance, recurrence therapy with platinum-based chemotherapy regimens followed by a PARP inhibitor for maintenance (also known as recurrent maintenance) may be warranted. Use of olaparib (Lynparza) for recurrent-maintenance is recommended only for patients, who have not previously been treated with a PARP inhibitor.

#### **IV.** Treatment of Breast Cancer:

- OlympiA was a 12-month phase 3, double-blinded, randomized, placebo-controlled trial that investigated the use of olaparib in patients with early, high-risk, non-metastatic breast cancer with documented germline BRCA mutations (gBRCAm) that is predicted to be deleterious or suspected deleterious without disease progression after neoadjuvant or adjuvant treatment with anthracycline, taxane, or platinum agents. Additional oncology therapy was not permitted, but concomitant endocrine therapy was allowed. High-risk patients were defined by residual invasive disease after neoadjuvant therapy, or positive histopathological tests showing affected axillary or lymph nodes after adjuvant therapy. The primary end point was invasive disease-free survival (IDFS), defined as time to first invasive breast tumor, invasive disease, disease recurrence, second primary invasive cancer, or death from any cause. Three-year IDFS was present in 85.9% of the olaparib arm and 77.1% in the placebo arm (HR = 0.58, [95% CI 0.41, 0.82], p=0.001). Overall survival was greater in the olaparib group by 32% compared to placebo (HR = 0.68, [98.5% CI 0.47-0.97], p=0.009). Distant disease–free survival was significantly longer among patients assigned to receive olaparib than placebo: 87.5% vs 80.4% (HR = 0.57, [99.5% CI, 0.39 to 0.83], P<0.001).
  - In line with the duration of the OlympiA trial, the FDA approved olaparib for treatment of HER2-negative high-risk, early breast cancer for up to 12 months, or until disease recurrence, or unacceptable toxicity. NCCN guidelines similarly recommend olaparib be used for up to 12 months.
  - ii. Since the publication of the OlympiA trial, capecitabine has been added as another guideline-directed adjuvant therapy option for HER2-negative, triple negative breast cancer (TNBC). Other guideline recommended adjuvant therapy options include olaparib (Lynparza) and pembrolizumab. Currently, there are no data to guide selection or sequencing of adjuvant therapy (olaparib or capecitabine) in HER2-negative TNBC. However, selection of therapy is based on patient specific factors (e.g., presence of gBRCAm for Lynparza). Current utilizers of capecitabine as an adjuvant therapy may be expected to transition to Lynparza based on presence of high-risk breast cancer, gBRCAm, and patient-specific factors including tolerability and toxicity. Additionally, the OlympiAD trial for metastatic breast cancer supported the efficacy of Lynparza versus chemotherapy (45% of patients received capecitabine) via improved surrogate outcomes of PFS.

• In the pivotal trial for breast cancer with metastatic, HER2-negative and gBRCAm, eligible patients had received neoadjuvant, adjuvant, or treatment for metastatic disease with an anthracycline (unless it was contraindicated) and a taxane. Approximately 70% of patients had received treatment in the metastatic setting; with 27% of patients having progressed after two lines of systemic therapies in the metastatic setting. 33% had no prior systemic therapy for metastatic disease. Eligible patients in this trial could have hormone-receptor positive metastatic breast cancer (i.e., estrogen-receptor positive, progesterone-receptor positive, or both) or triple negative metastatic breast cancer. Patients with hormone-receptor positive disease had received at least one endocrine therapy (adjuvant therapy or therapy for metastatic disease) and had disease progression during therapy, unless they had disease for which endocrine therapy was considered to be inappropriate.

#### V. Treatment of Pancreatic Cancer:

- The pivotal trial (POLO) is a Phase 3 trial that studied metastatic, gBRCAm pancreatic cancer; eligible patients had received a minimum of 16 weeks of first-line platinum-based chemotherapy (cisplatin, carboplatin, or oxaliplatin) and had not progressed while on the first-line platinum-based chemotherapy. The patients were randomized in a 3:2 ratio to receive maintenance olaparib (Lynparza) or placebo with the primary end point progression-free survival. The median progression-free survival was statistically significant, 7.4 months in the olaparib (Lynparza) arm compared to 3.8 months in the placebo arm (HR 0.53 [95% CI, 0.35-0.81], p=0.0035). The interim analysis of overall survival showed no difference between groups (median, 18.9 months vs. 18.1 months; hazard ratio for death, 0.91; 95% CI, 0.56 to 1.46; P=0.68). Additionally, there was no significant between-group differences in health-related quality of life.
- Limited exception should be granted to those who do not meet the criteria for metastatic, gBRCAm pancreatic cancer as stated in this policy, given the current lack of data to support an improvement in survival or quality of life even in the evaluated population.
- The preferred systemic regimens for metastatic, gBRCAm pancreatic cancer include:
  - i. FOLFIRINOX or modified FOLFIRINOX ± subsequent chemoradiation
  - ii. Gemcitabine + albumin-bound paclitaxel ± subsequent chemoradiation

#### VI. Treatment of Prostate Cancer:

• PROfound, the Phase 3 trial that studied olaparib (Lynparza) in metastatic castration-resistant prostate cancer, enrolled men with homologous recombination repair (HRR) gene mutations in at least one of 15 prespecified HRR genes. Eligible patients had either a history of bilateral orchiectomy or were using luteinizing hormone-releasing hormone (LHRH) analog therapy and had progressed on enzalutamide or abiraterone acetate or both and were randomized (2:1) to receive either olaparib (Lynparza) or investigator's choice of enzalutamide or abiraterone acetate. Subjects were assigned cohorts based on HRR mutation (Cohort A: ATM, BRCA1, BRCA2; Cohort B: BARD1, BRIP1, CDK12, CHEK1, CHEK2, FANCL, PALB2, RAD51B, RAD51C, RAD51D, or RAD54L). The primary endpoint was PFS in Cohort A and was significant between the treatment groups (HR: 0.34, 95% CI: 0.25, 0.47; p<0.001). Additionally, OS in Cohort A was significantly different between treatment groups (HR: 0.69, 95% CI: 0.50, 0.97; p=0.0175). PFS and OS were studied in Cohort B as exploratory endpoints and the results were not statistically significant and did not suggest improved outcomes with olaparib (Lynparza) over abiraterone or enzalutamide in those patients.</p>

• In a randomized, double-blind, Phase 3 clinical trial (PROpel), the efficacy, safety, and tolerability of olaparib (Lynparza) was assessed versus placebo when given in addition to abiraterone in men with metastatic castration-resistant prostate cancer (mCRPC), who had not received prior chemotherapy or novel hormonal agents (NHAs; e.g., enzalutamide, apalutamide, abiraterone) in the 1st-line metastatic setting. Previous therapy with docetaxel in the neoadjuvant or adjuvant setting, as well as first-generation antiandrogen agents (e.g., bicalutamide, nilutamide) were permitted; however, were not required as part of the inclusion criteria. The primary endpoint, radiographic progression-free survival (rPFS), and secondary endpoints included OS and time to first subsequent anticancer therapy or death. In a predefined interim analysis (as of July 2022), olaparib (Lynparza) in combination with abiraterone reduced the risk of disease progression or death by 34% versus abiraterone alone (based on a hazard ratio [HR] of 0.66; 95% confidence interval [CI] 0.54-0.81; p<0.0001). Median rPFS was 24.8 months for olaparib (Lynparza) plus abiraterone versus 16.6 months for abiraterone alone.

#### **Investigational or Not Medically Necessary Uses**

- I. Early breast cancer with low to moderate-risk <u>without</u> metastasis, and/or HER2-positive, and/or breast cancer without gBRCAm, and/or use of Lynparza >1 year for early, high-risk breast cancer
  - A. Safety and efficacy have only been established in patients with high-risk, non-metastatic HER2-negative, gBRCAm breast cancer treated with olaparib for a maximum duration of 12 months.
- II. Pancreatic cancer without metastasis, and without gBRCAm
  - A. The safety and efficacy of olaparib in the pancreatic cancer setting have only been established in patients with metastatic disease with gBRCAm who has not progressed on the first-line platinum-based chemotherapy.
- III. Metastatic, gBRCAm pancreatic cancer that has progressed on first-line platinum-based chemotherapy
  - A. The safety and efficacy of olaparib in the pancreatic cancer setting have only been established in patients with metastatic disease with gBRCAm who has not progressed on the first-line platinum-based chemotherapy.
- IV. Use after disease progression on, or after, prior PARP inhibitor therapy
  - A. There is no evidence to support the use of a subsequent PARP inhibitor following the progression of disease on another PARP inhibitor.
- V. Metastatic castration-resistant prostate cancer with other tumor mutations (including BARD1, BRIP1, CDK12, CHEK1, CHEK2, FANCL, PALB2, RAD51B, RAD51C, RAD51D, or RAD54L)
  - A. The phase 3 trial PROfound studied olaparib (Lynparza) versus enzalutamide or abiraterone in Cohort A (ATM, BRCA1, BRCA2) and Cohort B (BARD1, BRIP1, CDK12, CHEK1, CHEK2, FANCL, PALB2, RAD51B, RAD51C, RAD51D, or RAD54L). While statistically significant differences in PFS and overall survival (OS) were found in treatment with olaparib (Lynparza) in Cohort A and pooled Cohort A+B, the same was not found in Cohort B alone. Exploratory endpoints found PFS in Cohort B (HR: 0.88; 95% CI: 0.58, 1.36) and OS in Cohort B (HR: 0.73; 95% CI: 0.45, 1.23) not to be

statistically significant and does not indicate improved patient outcomes with use of olaparib (Lynparza) over enzalutamide or abiraterone in these patients.

- VI. Treatment of advanced ovarian cancer after 3 or more lines of therapy
  - A. The manufacturer of olaparib (Lynparza) voluntarily withdrew the indication for treatment of adult patients with advanced ovarian cancer who have been treated with 3 or more prior chemotherapy regimens. This withdrawal was based on a totality of information from PARP inhibitors in the late line treatment setting in ovarian cancer. Including, a subgroup analysis indicating a potential detrimental effect on overall survival (OS) for Lynparza compared to the chemotherapy control arm in the subgroup of patients who had received three or more prior lines of chemotherapy corresponding to the scope of the treatment indication for Lynparza in the randomized Phase III study, SOLO3 (NCT02282020).
  - B. SOLO3 was requested by the FDA to confirm the clinical benefit of Lynparza in the above indication. SOLO3 is a Phase III, open-label, randomized, controlled, multi-center study to assess the efficacy and safety of single agent Lynparza vs standard of care, based on physician's choice of single agent chemotherapy (i.e., weekly paclitaxel, topotecan, pegylated liposomal doxorubicin [PLD], or gemcitabine) in patients with platinum-sensitive relapsed (PSR) ovarian cancer who had received at least 2 prior lines of platinum-based chemotherapy, and who carried a germline deleterious or suspected deleterious breast cancer susceptibility gene (BRCA1/2) mutation. SOLO3 met its primary endpoint of ORR and the key secondary endpoint of progression-free survival (PFS). The final OS analysis subsequently occurred in 2021. In a OS subgroup analysis, a potential survival detriment was observed in the subgroup of patients treated with 3 or more prior lines of chemotherapy.

#### **References**

- 1. Lynparza [Prescribing Information]. Wilmington, DE: AstraZeneca Pharmaceuticals. August 2022.
- 2. Kaufman, B, Shapira-Frommer, R, Schmutzler, RK, et al. Olaparib monotherapy in patients with advanced cancer and a germline BRCA1/2 mutation. *J Clin Oncol*. 2015 Jan: 33(3):244-50. PMID 25366685.
- 3. Robson, M, Im, S, Senkus, E, et al. Olaparib for metastatic breast cancer in patients with a germline BRCA mutation. *N Engl J Med*. 2017 Aug: 377(6):523-533. PMID: 28578601.
- 4. Tutt ANJ, Garber JE, Kaufman B, et al. Adjuvant Olaparib for Patients with BRCA1- or BRCA2-Mutated Breast Cancer. N Engl J Med. 2021 Jun 24;384(25):2394-2405.
- 5. Lynparza Reduced Risk of Death by 32% in the Adjuvant Treatment of Patients with Germline BRCA-Mutated High-Risk Early Breast Cancer. AstraZeneca; 2022. <a href="https://www.astrazeneca.com/media-centre/press-releases/2022/lynparza-reduced-risk-of-death-by-32-percent-in-the-adjuvant-treatment-of-patients-with-germline-brca-mutated-high-risk-early-breast-cancer.html">https://www.astrazeneca.com/media-centre/press-releases/2022/lynparza-reduced-risk-of-death-by-32-percent-in-the-adjuvant-treatment-of-patients-with-germline-brca-mutated-high-risk-early-breast-cancer.html</a>. Accessed April 20, 2022
- 6. Masuda N, Lee SJ, Ohtani S, Im YH, Lee ES, Yokota I, et al. Adjuvant Capecitabine for breast Cancer after preoperative chemotherapy. N Engl J Med. 2017;376(22):2147–59.



<sup>\*</sup> The Moda Split Fill program is a physician-centric, patient engagement program intended to provide enhanced patient and physician support while accomplishing the goals of minimizing waste and avoiding incremental healthcare costs due to medication intolerance and unexpected change or termination of therapy regimen. Under the Split Fill program, the identified medications are programmed for fills of up to a 14 or 15-day supply for the duration of the first three months (86 or 90 days) of therapy. This program affords additional interactions with a specialty pharmacist, allowing more frequent assessments of side effects and barriers to adherence. Each fill is administered at half of the member cost-share, thereby reducing the economic burden if they must discontinue therapy mid-month

- 7. Ledermann, J, Harter, P, Gourley, M, et al. Olaparib maintenance therapy in platinum-sensitive relapsed ovarian cancer. *N Engl J Med.* 2012 Apr: 366(15):1382-92. PMID 22452356.
- 8. Pukade-Lauraine, E, Ledermann J, Selle, F, et al. Olaparib tablets as maintenance therapy in patients with platinum-sensitive, relapsed ovarian cancer and a BRCA1/2 mutation 9SOLO2/ENGOT-Ov21): a double-blind, randomized, placebo-controlled, phase 3 trial. *Lancet Oncol.* 2017 Sep 18(9):1274-1284. PMID: 28754483.
- 9. NCCN Clinical Practice Guidelines in Oncology™. Ovarian Cancer v.5.2017. [cited 2/23/2018]; Available from: <a href="https://www.nccn.org/professionals/physician\_gls/pdf/ovarian.pdf">https://www.nccn.org/professionals/physician\_gls/pdf/ovarian.pdf</a>
- 10. NCCN Clinical Practice Guidelines in Oncology™. Breast Cancer v.2.2022. [cited 4/18/2022]; Available from: https://www.nccn.org/professionals/physician\_gls/pdf/breast.pdf
- 11. NCCN Clinical Practice Guidelines in Oncology™. Pancreatic Adenocarcinoma v.1.2020. [cited 01/29/2020]; Available from: https://www.nccn.org/professionals/physician\_gls/pdf/pancreatic\_blocks.pdf
- 12. Golan T, Hammel P, Reni M, et al. Maintenance Olaparib for Germline *BRCA*-Mutated Metastatic Pancreatic Cancer. *N Engl J Med.* 2019 July: 381:317-327. DOI: 10.1056/NEJMoa1903387
- 13. de Bono J, Mateo J, et al. Olaparib for Metastatic Castration-Resistant Prostate Cancer. N Engl J Med. 2020 May 28;382(22):2091-2102. doi: 10.1056/NEJMoa1911440.
- 14. Ray-Coquard I, Pautier P, et al. Olaparib plus Bevacizumab as First-Line Maintenance in Ovarian Cancer. N Engl J Med. 2019 Dec 19;381(25):2416-2428. doi: 10.1056/NEJMoa1911361.

#### **Related Policies**

Policies listed below may be related to the current policy. Related policies are identified based on similar indications, similar mechanisms of action, and/or if a drug in this policy is also referenced in the related policy.

Policy	Disease State		
Cyclin-Dependent Kinase (CDK) 4/6 Inhibitors	Breast cancer		
Talazoparib (Talzenna)	Breast cancer		
Niraparib (Zejula)	Ovarian Cancer		
Rucaparib (Rubraca)	Ovarian Cancer		
	Advanced prostate cancer		
	Advanced breast cancer in premenopausal women		
	Reduction of endometrial thickness prior to endometrial		
	ablation		
Canadatrania releasing bermana (CaPII)	Gender dysphoria		
Gonadotropin-releasing hormone (GnRH)	Central Precocious Puberty (CPP)		
	Uterine leiomyoma (fibroids)		
	Endometriosis		
darolutamide (Nubeqa), apalutamide (Erleada),	Prostate cancer		
enzalutamide (Xtandi), abiraterone (Zytiga, Yonsa)	riostate cancer		

#### **Policy Implementation/Update:**

Action and Summary of Changes	Date
Removal of ovarian cancer indication in the late line (3+) treatment setting following voluntarily withdraw	
of the indication by the manufacturer. Added requirement of deleterious or suspected deleterious	09/2023
BRCA-mutated (BRCAm) for the treatment of mCRPC in combination with abiraterone.	
Added expanded indication for the treatment of mCRPC in combination with abiraterone; updated	06/2023
supporting evidence	00/2023
Removal of ovarian cancer indication in the late line (3+) treatment setting following voluntarily withdraw	09/2022
of the indication by the manufacturer.	09/2022
Defined castration resistant disease in setting of prostate cancer. Updated ovarian cancer criteria to align	
with FDA approved indications and to remove redundancies in coverage requirements; updated breast	09/2022
cancer criteria to remove requirement of 'no more than 2 therapies in metastatic setting'; updated	08/2022
supporting evidence	

Added new FDA expanded indication as an adjuvant therapy in early, high-risk, non-metastatic breast	
cancer. Combined criteria for metastatic and early, high-risk breast cancer. Updated investigational section	
and supporting evidence. Added criteria to disallow use after progression on another PARP inhibitor to	06/2022
align with other PARP inhibitor policies. Added renewal criteria to disallow combination therapy to align	
with initial criteria. Added related policies table.	
Included new FDA expanded indications as first-line maintenance therapy in advanced HRD-positive ovarian	
cancer in combination with bevacizumab and metastatic castration-resistant prostate cancer with certain	10/2020
HRR mutations. Supporting evidence has been included in the policy.	
Included new FDA expanded indication as first-line maintenance therapy in pancreatic adenocarcinoma	
with metastasis, gBRCAm, and patients whose disease has not progressed on at least 16 weeks of a first-	
line platinum-based chemotherapy regimen. The criteria for approval in the pancreatic adenocarcinoma	
setting is to label, and the supporting evidence has been included in this policy. Advanced ovarian cancer	
without gBRCAm has been removed from the investigational and experimental section since olaparib	02/2020
(Lynparza) is approved in ovarian cancer without gBRCAm or sBRCAm. Pancreatic cancer without gBRCAm,	•
and pancreatic cancer that has progressed on platinum-based chemotherapy have been added to the	
investigational and experimental section with supporting evidence. To improve clarity, for all the	
indications in this policy, the mutation documentation and the specific diagnoses have been separated out	
into individual criterion. Removal of toxicity question upon renewal as this is managed by the provider.	
Removal of DDID to reflect the most updated template version, removed the 8 weeks criterion around	
most recent platinum-based therapy in the setting of maintenance therapy in ovarian cancer; in place of	12/2019
the 8 weeks criterion, provider attestation and documentation is required instead.	
Criteria transitioned to policy format with the following additional updates: Included new FDA expanded	
indication as first-line maintenance therapy in ovarian cancer with gBRCAm or sBRCAm after complete or	
partial response to platinum-based chemotherapy. Additionally, a question was added to the renewal	/
portion of this policy to assess for toxicity. Capsule formulation is no longer available; therefore, it has been	03/2019
removed from policy. Lastly, NCCN recognizes the term "deleterious" as pathogenic in the setting of	
gBRCAm OR sBRCAm; therefore, the policy has been updated to include the term "pathogenic" and "likely	
pathogenic" in parentheses next to the terms "deleterious" and "suspected deleterious" respectively.	
Criteria update: Added coverage criteria for ovarian cancer maintenance and metastatic breast cancer	02/2018



## olezarsen (Tryngolza™) UMP POLICY



Policy Type: PA/SP Pharmacy Coverage Policy: UMP323

#### **Description**

Olezarsen (Tryngolza) is a conjugated antisense oligonucleotide that is administered subcutaneously.

#### **Length of Authorization**

Initial: Six monthsRenewal: 12 months

#### **Quantity Limits**

<b>Product Name</b>	Indication	Dosage Form	Quantity Limit
olezarsen (Tryngolza)	Adjunct to diet to reduce triglycerides in adults with familial chylomicronemia syndrome (FCS)	80 mg/0.8 mL autoinjector	0.8 mL/30 days

#### **Initial Evaluation**

- I. **Olezarsen (Tryngolza)** may be considered medically necessary when the following criteria are met:
  - A. Member is 18 years of age or older; AND
  - B. Medication is prescribed by, or in consultation with, a cardiologist, endocrinologist, or provider that specializes in the treatment of lipid disorders (e.g., lipidologist); **AND**
  - C. A diagnosis of **familial chylomicronemia syndrome (FCS)** when the following are met:
    - Documentation of biallelic pathogenic variants in at least one gene causing familial chylomicronemia syndrome (FCS) (e.g., LPL, GP1HBP1, APOA5, APOC2, or LMF1); AND
    - Documentation member has a fasting triglyceride level greater than, or equal to, 880 mg/dL; AND
    - 3. Provider attestation member has a history of pancreatitis; AND
  - D. Provider attestation that the use of traditional lipid lowering medications (e.g., statin, fibrate, omega-3 fatty acid, etc.) has been ineffective in lowering fasting triglyceride level; **AND**
  - E. Provider attestation olezarsen (Tryngolza) will be used in combination with a low-fat diet (i.e., no more than 20 g of total fat per day)
- II. Olezarsen (Tryngolza) is considered <u>investigational</u> when used for all other conditions, including but not limited to:
  - A. Hypertriglyceridemia



#### **Renewal Evaluation**

- I. Member has received a previous prior authorization approval for this agent through this health plan or has been established on therapy from a previous health plan; **AND**
- II. Member is not continuing therapy based off being established on therapy through samples, manufacturer coupons, or otherwise. If they have, initial policy criteria must be met for the member to qualify for renewal evaluation through this health plan; **AND**
- III. Documentation member has exhibited a reduction in fasting triglyceride level from baseline;

  AND
- IV. Provider attestation medication will be used in combination with a low-fat diet (i.e., no more than 20 g of fat per day)

#### **Supporting Evidence**

- I. Familial chylomicronemia syndrome (FCS) is a rare genetic disorder characterized by the body's inability to efficiently break down triglycerides due to a lack of functional lipoprotein lipase (LPL), leading to extremely elevated serum triglyceride levels. Diagnosis is confirmed by genetic testing showing the presence of biallelic pathogenic variants FCS-causing genes (e.g., LPL, GP1HBP1, APOA5, APOC2, or LMF1). Symptoms of FCS include frequent abdominal pain, episodes of acute pancreatitis, nausea/vomiting, and presence of xanthomas and/or lipemia retinalis. Traditional medications used to lower triglycerides are often ineffective in this population. Currently, FCS is managed through dietary intake (less than 20 g of fat intake daily) and other lifestyle interventions (e.g., exercise, avoidance of alcohol, etc.). Olezarsen (Tryngolza) is the first FDA-approved product for the treatment of FCS. The goal of treatment is to reduce the risk of acute pancreatitis and avoid long-term organ damage associated with it. There is no specific fasting triglyceride goal for this population of patients. Some literature suggests a goal <750-880 mg/dL is thought to reduce the risk of acute pancreatitis, but there is no consensus on this threshold.
- II. Olezarsen (Tryngolza) is indicated as an adjunct to diet to reduce triglycerides in adults with familial chylomicronemia syndrome (FCS). The pivotal trial that evaluated the safety and efficacy of olezarsen (Tryngolza) required participants to be 18 years of age or older. Safety and efficacy has not been established in pediatric patients.
- III. Given the rarity and complexity of FCS, diagnosis and management should be directed by a specialist such as a cardiologist, endocrinologist, or provider that specializes in the treatment of lipid disorders.
- IV. The study population in the Balance study, the pivotal clinical trial that evaluated the safety and efficacy of olezarsen (Tryngolza), were diagnosed with familial chylomicronemia syndrome. Diagnosis was confirmed with documentation of biallelic pathogenic variants in FCS-causing genes (e.g., LPL, GP1HBP1, APOA5, APOC2, or LMF1). Additionally, study participants were required to have fasting triglyceride levels >880 mg/dL and a history of pancreatitis (including episodes of acute pancreatitis). There have been US-based studies conducted to estimate the prevalence of FCS and most of those studies utilized a fasting triglyceride level of at least 880 mg/dL as one of the requirements for diagnosis. This population is at higher risk of experiencing acute pancreatitis compared to other populations with elevated fasting triglyceride levels.



- V. Although traditional lipid-lowering medications (e.g., statin, omega-3 fatty acid, fibrate, etc.) are normally ineffective in this population of patients, some triglyceride lowering may be exhibited depending on the patient. Traditional lipid-lowering medications are deemed ineffective if they do not lower triglyceride levels by at least 20%.
- VI. There are no established formal treatment guidelines for the management of FCS. Current standard of care involves lifestyle modifications such as implementing a low-fat diet (e.g., less than 20 g of fat intake daily) and avoiding alcohol consumption and medications known to increase triglyceride levels (e.g., thiazide diuretics, beta-blockers, second-generation antipsychotics, corticosteroids, exogenous estrogen, etc.).

#### **Investigational or Not Medically Necessary Uses**

- I. Olezarsen (Tryngolza) has not been FDA-approved, or sufficiently studied for safety and efficacy for the conditions or settings listed below:
  - A. Hypertriglyceridemia
    - i. Olezarsen (Tryngolza) is currently under investigation for the treatment of severe hypertriglyceridemia, and hypertriglyceridemia with atherosclerotic cardiovascular disease. There are multiple trials recruiting, currently active or completed with results yet to be posted. Requests for this indication are considered experimental and investigational at this time.

#### References

- 1. Tryngolza. Package insert. Ionis Pharmaceuticals, Inc.; December 2024
- 2. Tryngolza Product Dossier. Ionis Pharmaceuticals, Inc. January 2025.
- 3. Stroes ESG, Alexander VJ, Karwatowska-Prokopczuk E, et al. Olezarsen, Acute Pancreatitis, and Familial Chylomicronemia Syndrome. N Engl J Med. 2024;390(19):1781-1792. doi:10.1056/NEJMoa2400201
- 4. Virani SS, Morris PB, Agarwala A, et al. 2021 ACC Expert Consensus Decision Pathway on the Management of ASCVD Risk Reduction in Patients With Persistent Hypertriglyceridemia: A Report of the American College of Cardiology Solution Set Oversight Committee. *J Am Coll Cardiol*. 2021;78(9):960-993. doi:10.1016/j.jacc.2021.06.011
- Grundy SM, Stone NJ, Bailey AL, et al. 2018 AHA/ACC/AACVPR/AAPA/ABC/ACPM/ADA/AGS/APhA/ ASPC/NLA/PCNA guideline on the management of blood cholesterol: a report of the American College of Cardiology/American Heart Association Task Force on Clinical Practice Guidelines. J Am Coll Cardiol. 2019;73: e285–e350.

#### **Related Policies**

Currently there are no related policies.

#### **Policy Implementation/Update:**

Action and Summary of Changes	Date
Policy created	05/2024





### omacetaxine mepesuccinate (Synribo®) UMP POLICY



Policy Type: PA/SP Pharmacy Coverage Policy: UMP143

#### **Description**

Omacetaxine mepesuccinate (Synribo) is a reversible protein synthesis inhibitor which binds to the Asite cleft of the ribosomal subunit to interfere with chain elongation and inhibit protein synthesis. It acts independently of BCR-ABL1 kinase-binding activity, and has demonstrated activity against tyrosine kinase inhibitor-resistant BCR-ABL mutations.

#### **Length of Authorization**

Initial: Six monthsRenewal: 12 months

#### **Quantity Limits**

<b>Product Name</b>	Dosage Form	Indication	Quantity Limit
omacetaxine mepesuccinate (Synribo)	3.5 mg vial	Chronic or accelerated phase CML	Initial: 28 vials/28 days Maintenance: 14 vials/28 days

#### **Initial Evaluation**

- I. Omacetaxine mepesuccinate (Synribo) may be considered medically necessary when the following criteria below are met:
  - A. Medication is prescribed by, or in consultation with, an oncologist or hematologist; AND
  - B. Medication will <u>not</u> be used in combination with other oncologic medications (i.e., will be used as monotherapy); **AND**
  - C. A diagnosis of chronic myelogenous leukemia (CML) when the following are met:
    - 1. CML is in chronic or accelerated phase; AND
    - 2. Member has a complete blood count preformed routinely during treatment; AND
    - 3. Treatment with at least <u>TWO</u> of the below tyrosine kinase inhibitors (TKI) has been ineffective, contraindicated, or not tolerated:
      - i. imatinib (Gleevec)
      - ii. bosutinib (Bosulif)
      - iii. nilotinib (Tasigna)
      - iv. dasatinib (Sprycel)
- II. Omacetaxine mepesuccinate (Synribo) is considered <u>investigational</u> when used for all other conditions.



#### **Renewal Evaluation**

- Member has received a previous prior authorization approval for this agent through this health plan; AND
- II. Member is not continuing therapy based off being established on therapy through samples, manufacturer coupons, or otherwise. Initial policy criteria must be met for the member to qualify for renewal evaluation through this health plan; AND
- III. Medication is prescribed by, or in consultation with, an oncologist or hematologist; AND
- IV. Medication will <u>not</u> be used in combination with other oncologic medications (i.e., will be used as monotherapy); **AND**
- V. Clinical documentation of response to treatment, such as stabilization of disease or decrease in tumor size or spread is provided.

#### **Supporting Evidence**

- I. Omacetaxine mepesuccinate (Synribo) is indicated for the treatment of chronic or accelerated phase CML in patients resistant and/or intolerant to at least two tyrosine kinase inhibitors.
- II. Myelosuppression with Grade 3/4 neutropenia, thrombocytopenia, and anemia commonly occur; generally reversible, although may require treatment delay and/or a reduction in the number of treatment days with future cycles. Myelosuppression may rarely be fatal. Blood counts should be monitored in induction and maintenance cycles.
- III. Non-hematologic toxicities include Grade 3 or 4 hyperglycemia. Avoid use of omacetaxine mepesuccinate (Synribo) in the setting of poorly controlled diabetes.
- IV. Within the pivotal trial, disease progression was defined as reduction of cells expressing Philadelphia chromosome mutation, normalization of white blood cells, or until patient is no longer achieving clinical treatment benefit.
- V. Dosing with omacetaxine mepesuccinate (Synribo) in the initial phase is 1.25 mg/m2 subcutaneously twice daily for 14 consecutive days every 28 days, over a 28-day cycle. This cycle is repeated at this dosing every 28 days until patients achieve a hematologic response. Following hematologic response, the maintenance dosing regimen is initiated, which is 1.25 mg/m2 subcutaneously twice daily for 7 consecutive days every 28 days, over a 28-day cycle.

#### **Investigational or Not Medically Necessary Uses**

I. There is limited to no evidence to support the use of omacetaxine mepesuccinate (Synribo) in any other condition.

#### References

- 1. Synribo [Prescribing Information]. North Wales, PA: Teva Pharmaceuticals USA Inc; November 2019.
- 2. Nicolini FE, Lipton JH, Kantarjian H, et al. Subcutaneous omacetaxine mepesuccinate in patients with chronic phase (CP) or accelerated phase (AP) chronic myeloid leukemia (CML) resistant/intolerant to two or three approved tyrosine-kinase inhibitors (TKIs) [abstract]. J Clin Oncol. 2012;30(suppl):abstract 6513.
- 3. Cortes J, Digumarti R, Parikh PM, et al. Phase 2 study of subcutaneous omacetaxine mepesuccinate for chronic-phase chronic myeloid leukemia patients resistant to or intolerant of tyrosine kinase inhibitors. Am J Hematol. 2013;88(5):350-4.
- 4. NCCN Clinical Practice Guideline in Oncology: Chronic Myeloid Leukemia. Version 2.2020. National Comprehensive Cancer Network. Available at https://www.nccn.org/professionals/physician\_gls/PDF/cml.pdf. Updated September 25, 2019.

#### Policy Implementation/Update:

Date Created	February 2013
Date Effective	February 2013
Last Updated	December 2019
Last Reviewed	12/2019

Action and Summary of Changes	Date
Prior authorization criteria transitioned to policy format. Extend approval duration to six months for initial approvals and 12 months for renewals. Required agent be used as monotherapy and not in combination with other oncologic medications.	12/2019



# omalizumab (Xolair®)



Policy Type: PA/SP Pharmacy Coverage Policy: UMP175

#### **Description**

Omalizumab (Xolair) is a subcutaneously administered monoclonal antibody that binds to IgE causing the IgE receptors to downregulate and limit the degree of release of the mediators of allergic response.

#### **Length of Authorization**

Initial: Six monthsRenewal: 12 months

#### **Quantity Limits**

Provider Administered Agents*,**					
Product name	Indication* Dosage form Quantity li				
		150 mg*	2 vials/28 days		
			(1.2ml/28 days)		
	Chronic idiopathic	150 mg/1 mL prefilled	1/28		
	urticaria (CIU)	syringe/autoinjector	(1ml/28 days)		
		300 mg/2 mL prefilled	1/28		
		syringe/autoinjector	(2ml/28 days)		
		150 mg vial*	2 vials/28 days		
		130 Hig Vial	(1.2ml/28 days)		
		75 mg/0.5 mL prefilled	2/28		
	Allergic asthma**	syringe/autoinjector	(1ml/28 days)		
	Allergic astrilla	150 mg/1 mL prefilled	2/28		
		syringe/autoinjector	(2ml/28 days)		
		300 mg/2 mL prefilled	2/28		
		syringe/autoinjector	(4ml/28 days)		
omalizumab (Xolair)	Chronic rhinosinusitis with nasal polyposis (CRSwNP)**	150 mg vial*	8 vials/28 days		
Omanzumas (Aoiair)			(9.6ml/28 days)		
		75 mg/0.5 mL prefilled	2/28		
		syringe/autoinjector	(1ml/28 days)		
		150 mg/1 mL prefilled	2/28		
	(CNSWINF)	syringe/autoinjector	(2ml/28 days)		
		300 mg/2 mL prefilled	4/28		
		syringe/autoinjector	(8ml/28 days)		
		150 mg vial*	8 vials/28 days		
		130 Hig Vial	(9.6ml/28 days)		
		75 mg/0.5 mL prefilled	2/28		
	IgE-mediated Food	syringe/autoinjector	(1ml/28 days)		
	Allergy	150 mg/1 mL prefilled	2/28 (2ml/28 days)		
		syringe/autoinjector	2,20 (21111,20 uays)		
		300 mg/2 mL prefilled	4/28 (8ml/28 days)		
		syringe/autoinjector	4/20 (01111/20 udys)		



	150 mg/1.2mL vial*	2 vials/28 days (1.2 ml/28 days)
Systemic mastocytosis	150 mg/1 mL prefilled syringe/autoinjector	1/28 (1ml/28 days)
	300 mg/2 mL prefilled syringe/autoinjector	1/28 (2ml/28 days)

<sup>\*</sup>Medical drug that requires administration by a healthcare professional and is not available for self-administration by the member, considered one of the excluded classes under the prescription benefit.

#### **Initial Evaluation**

- I. Omalizumab (Xolair) may be considered medically necessary when the following criteria below are met:
  - A. Medication is prescribed by, or in consultation with, a dermatologist or a physician specializing in allergy, pulmonology, immunology, or ENT (ear, nose, throat); **AND**
  - B. Must <u>not</u> be used in combination with another monoclonal antibody (e.g., benralizumab, dupilumab, mepolizumab, reslizumab, etc.); **AND**
  - C. A diagnosis of one of the following:
    - 1. Moderate to severe persistent allergic asthma; AND
      - Member is six years of age or older; AND
      - ii. Member has a positive skin test or in vitro reactivity to a perennial aeroallergen; **AND**
      - iii. Member must weigh between 20 kg (44 lbs.) and 150 kg (330 lbs.); AND
      - iv. Member has a serum total IgE level, measured <u>before</u> the start of treatment, of either:
        - a.  $\geq$  30 IU/mL and  $\leq$  700 IU/mL in members age  $\geq$  12 years; **OR**
        - b.  $\geq$  30 IU/mL and  $\leq$  1300 IU/mL in members age 6 to <12 years; **AND**
      - v. Member has **MODERATE** asthma as defined by <u>one</u> of the following:
        - a. Daily symptoms
        - b. Nighttime awakenings > 1x/week but not nightly
        - c. SABA (e.g. albuterol, levalbuterol) use for symptom control occurs daily
        - d. Some limitation to normal activities
        - e. Lung function (percent predicted FEV1) >60%, but <80%
        - f. Exacerbations requiring oral systemic corticosteroids are generally more frequent and intense relative to mild asthma; **OR**
      - vi. Member has **SEVERE** asthma as defined by one of the following:
        - a. Symptoms throughout the day
        - b. Nighttime awakenings, often 7x/week
        - c. SABA (e.g. albuterol, levalbuterol) use for symptom control occurs several times per day
        - d. Extremely limited normal activities



<sup>\*\*</sup>Certain groups have opted into the pharmacy benefit optimization (PBO) program in which case selected infused specialty medications will only be covered under the pharmacy benefit, and claims submitted under the medical benefit will be denied as provider liability. For more details, please reference: <a href="https://www.modahealth.com/medical/injectables/">https://www.modahealth.com/medical/injectables/</a>

<sup>\*\*</sup> Quantity limit can vary by IgE level and body weight. Higher quantities may be appropriate or allowed in specific scenarios depending on IgE and weight. Reviewing clinician should refer to the dosing listed in Appendix at the end of this policy.

- e. Lung function (percent predicted FEV1) <60%
- f. Exacerbations requiring oral systemic corticosteroids are generally more frequent and intense relative to moderate asthma; **AND**
- vii. Member is currently being treated with:
  - a. A medium- to high-dose, or maximally tolerated inhaled corticosteroid (ICS) [e.g., budesonide, fluticasone, mometasone];
     AND
    - i. One additional asthma controller medication (e.g., longacting beta-2 agonist [LABA] {e.g., Serevent Diskus}, longacting muscarinic antagonist [LAMA] {e.g., Spiriva Respimat}, leukotriene receptor antagonist [e.g., Singular], or theophylline); OR
  - b. A maximally tolerated ICS/LABA combination product (e.g., Advair, Airduo, Breo, Dulera, Symbicort); **OR**

#### 2. Chronic idiopathic urticaria/chronic spontaneous urticaria (CIU/CSU); AND

- i. Member is 12 years of age or older; AND
- ii. Underlying cause of the member's condition is <u>NOT</u> considered to be any other allergic condition(s) or other form(s) of urticaria; **AND**
- iii. Member is avoiding triggers (e.g., NSAIDs, etc.); AND
- iv. A baseline score from an objective clinical evaluation tool has been provided, such as: urticaria activity score (UAS7), angioedema activity score (AAS), Dermatology Life QualityIndex (DLQI), Angioedema Quality of Life (AE-QoL), or Chronic Urticaria Quality of Life Questionnaire (CU-Q2oL);
   AND
- v. Member had an inadequate response to a minimum (1) month trial on previous therapy of a second-generation H1-antihistamine product\*; AND
- vi. Member had an inadequate response to a minimum (1) month trial on previous therapy of at least **one** of the following:
  - Updosing/dose advancement (up to 4-fold) of a second generation H1-antihistamine\*
  - 2. Add-on therapy with a leukotriene antagonist (e.g., montelukast, zafirlukast, etc.)
  - 3. Add-on therapy with another H1-antihistamine\*
  - 4. Add-on therapy with a H2-antagonist (e.g. ranitidine, etc.)
  - 5. Add-on therapy with cyclosporine; **OR**

#### 3. Systemic mastocytosis; AND

- Member is 18 years of age or older; AND
- ii. Used for the prevention of **one** of the following:
  - a. Chronic mast-cell-mediator-related cardiovascular (e.g., presyncope, tachycardia, etc.) or pulmonary (e.g., wheezing, throatswelling, etc.) symptoms insufficiently controlled by conventional therapy (e.g., H1 or H2 blockers or corticosteroids); **OR**
  - b. Unprovoked anaphylaxis; OR
  - Hymenoptera or food-induced anaphylaxis in members with a negative test for specific IgE antibodies or a negative skin test; OR



iii. Used to improve tolerance while on immunotherapy (i.e., venom immunotherapy [VIT]); **OR** 

#### 4. Chronic rhinosinusitis with nasal polyposis (CRSwNP); AND

- Member is 18 years of age or older; AND
- ii. Member must weigh between 30 kg (66 lbs.) and 150 kg (330 lbs.); AND
- iii. Member has a serum total IgE level ≥ 30 IU/mL and ≤ 1500 IU/mL measured <u>before</u> the start of treatment; **AND**
- iv. Provider attests that the member has ALL of the following:
  - a. Diagnosis of bilateral sinonasal polyposis as evidenced by an endoscopy or computed tomography (CT); **AND**
  - Member has impaired Health-Related Quality of Life due to ongoing nasal congestion, blockage, or obstruction with moderate to severe symptom severity; AND
  - c. Member has at least **one** of the following symptoms:
    - i. Nasal discharge
    - ii. Facial pain or pressure
    - iii. Reduction or loss of smell; AND
- v. Provider attestation or clinical documentation that member has current persistent symptomatic nasal polyps despite maximal treatment with an intranasal corticosteroid, unless ineffective, not tolerated, or contraindicated; **AND**
- vi. Background intranasal corticosteroid will be continued with the use of omalizumab (Xolair), unless contraindicated; **OR**

#### 5. Food Allergies; AND

- i. Member is one year of age or older; AND
- ii. Member has a serum total IgE level  $\geq$  30 IU/mL and  $\leq$  1850 IU/mL measured before the start of treatment; **AND**
- iii. Member weight is provided; AND
- iv. Omalizumab (Xolair) not be used in combination with oral immunotherapy (e.g., peanut allergen powder-dnfp (Palforzia) or other peanut desensitization therapy); AND
- v. Member has a diagnosis of IgE-mediated food allergy, as demonstrated by:
  - At least one IgE-mediated food allergy (i.e., peanut, milk, egg, wheat, or tree nuts, etc.); AND
  - b. Confirmation of food allergy by at least one of the following:
    - i. Positive skin prick test or serologic evidence of IgEmediated antibody to a potent extract of the allergen; OR
    - ii. Reacted to an oral food challenge; AND
  - c. Provider attestation of all of the following:
    - Member has a history of Type 1 reaction (e.g., hives, rash, stomach cramps, vomiting, etc.) or anaphylaxis from ingestion of one or more food allergens; AND
    - ii. Member will continue to practice food avoidance to reduce risk of anaphylaxis while on omalizumab (Xolair);
       AND



- iii. Member has an active prescription for epinephrine.
- II. Omalizumab (Xolair) is considered <u>investigational</u> when used for all other conditions, including but not limited to:
  - A. Management of Immune Checkpoint Inhibitor related toxicity
  - B. Eosinophilic esophagitis
  - C. Interstitial cystitis
  - D. Painful bladder syndrome
  - E. Eosinophilic bronchitis
  - F. Multi-food oral immunotherapy
  - G. Bullous pemphigoid
  - H. Solar urticaria
  - I. Cholinergic urticaria
  - J. Seasonal allergic rhinitis
  - K. Emergency treatment of any allergic reaction, including anaphylaxis
  - L. Non-IgE-mediated food allergy, other food reactions (e.g., celiac disease)

#### **Renewal Evaluation**

- I. Member has received a previous prior authorization approval for this agent through this health plan or has been established on therapy from a previous health plan; **AND**
- II. Member is not continuing therapy based off being established on therapy through samples, manufacturer coupons, or otherwise. If they have, initial policy criteria must be met for the member to qualify for renewal evaluation through this health plan; **AND**
- III. Must <u>not</u> be used in combination with another monoclonal antibody (e.g., benralizumab, dupilumab, mepolizumab, reslizumab, etc.); **AND**
- IV. A diagnosis of one of the following:
  - i. Moderate to severe persistent allergic asthma; AND
    - 1. Member must weigh between 20 kg (44 lbs.) and 150 kg (330 lbs.); AND
    - Member has exhibited improvement or stability of disease symptoms (e.g., reduced asthma exacerbations, FEV1, reduced systemic corticosteroid requirements, reduced hospitalizations); OR
  - ii. Chronic idiopathic urticaria/chronic spontaneous urticaria (CIU/CSU); AND
    - Member has exhibited improvement or stability of disease symptoms from baseline using objective clinical evaluation tools (e.g., urticaria activity score [UAS7], angioedema activity score [AAS], Dermatology Life Quality Index [DLQI], Angioedema Quality of Life [AE-QoL], or Chronic Urticaria Quality of Life Questionnaire [CU-Q2oL]); AND
    - 2. Submitted current UAS7, AAS, DLQI, AE-QoL, or Cu-Q2oL was recorded within the past **30** days; **OR**
  - iii. Systemic mastocytosis; AND
    - Member has exhibited improvement or stability of disease symptoms compared to baseline (e.g., decreased frequency of exacerbations); OR
  - iv. Chronic rhinosinusitis with nasal polyposis (CRSwNP); AND
    - 1. Member must weigh between 30 kg (66 lbs.) and 150 kg (330 lbs.); AND



- 2. Member has exhibited improvement or stability of disease symptoms (e.g., improvement in nasal congestion/obstruction severity, reduction in nasal polyps); **AND**
- 3. Background intranasal corticosteroid (e.g., beclomethasone [Qnasl], budesonide [Rhinocort], ciclesonide [Omnaris; Zetonna], flunisolide, fluticasone [Flonase], mometasone [Nasonex], triamcinolone [Nasacort]) will be continued with the use of omalizumab (Xolair), unless contraindicated.

#### 4. IgE-mediated Food Allergies; AND

- Provider attestation that omalizumab (Xolair) continues to reduce allergic reactions to more than one type of food after accidental exposure and treatment provides clinical benefit to the member; AND
- Treatment will not be used in combination with oral immunotherapy (e.g., peanut allergen powder-dnfp (Palforzia) or other peanut desensitization therapy); AND
- iii. Member continues to practice food avoidance to reduce risk of anaphylaxis;

  AND
- iv. Member has an active prescription for epinephrine

#### **Supporting Evidence**

- I. There is a lack of evidence supporting treatment with dual use of biologic therapies and a potential for increased risk of side effects.
- II. Omalizumab (Xolair) is FDA approved for moderate to severe persistent asthma in patients 6 years of age and older with a positive skin test or in vitro reactivity to a perennial aeroallergen and symptoms that are inadequately controlled with inhaled corticosteroids (ICS), as add-on maintenance treatment for patients 18 years of age with chronic rhinosinusitis with nasal polyps (CRSwNP), as chronic spontaneous urticaria in patients 12 years of age and older who remain symptomatic despite H1 antihistamine treatment, and for immunoglobin E (IgE)-mediated food allergy in adult and pediatric patients 1 year of age and older for the reduction of allergic reactions (Type I) that may occur with accidental exposure to one or more foods.
  - Omalizumab (Xolair) is not FDA approved for use in the setting of systemic mastocytosis; however, it is compendia recommended.
- III. Omalizumab (Xolair) prefilled syringes and autoinjectors have been FDA approved for self-administration for the treatment of asthma in patients 6 years and older, chronic spontaneous urticaria (CSU) in patients 12 years and older, nasal polyps in patients aged 18 years and older, and IgE-mediated food allergies in patients aged 1 year and older. According to the package insert, therapy should be initiated in a healthcare setting. Once therapy has been safely established, the healthcare provider may determine whether self-administration of omalizumab (Xolair) is appropriate, based on careful assessment of risk for anaphylaxis and risk reduction strategies. Patient-specific factors considered when selecting patients for self-administration include the following criteria:
  - Patient should have no prior history of anaphylaxis, including to XOLAIR or other agents, such as latex, foods, drugs, biologics, etc.
  - Patient should receive at least 3 doses of XOLAIR under the guidance of a healthcare provider with no hypersensitivity reactions



- Patient or caregiver is able to recognize symptoms of anaphylaxis
- Patient or caregiver is able to treat anaphylaxis appropriately
- Patient or caregiver is able to perform subcutaneous injections with XOLAIR prefilled syringe or autoinjector with proper technique according to the prescribed dosing regimen and Instructions for Use
- IV. Omalizumab (Xolair) autoinjectors at all doses are not intended for use in pediatric patients under 12 years of age.

#### V. Moderate to severe persistent allergic asthma

- For patients 12 years of age and older, omalizumab (Xolair) was studied in 3 randomized, double-blind, placebo-controlled, multicenter trials. The patients enrolled in these trials were 12 to 76 years of age, with moderate to severe persistent asthma for at least one year, and a positive skin test reaction to a perennial aeroallergen. All patients were required to have a baseline IgE level between 30 and 700 IU/mL and body weight ≤150 kg. Patients with IgE levels less than 30 IU/mL, greater than 700 IU/mL, or a weight greater than 150 kg have not been studied and efficacy has not been demonstrated in a randomized controlled clinical trial.
  - i. <u>Trials 1 and 2</u>: All patients were symptomatic and were treated with ICS/SABA. The <u>primary endpoint</u> was mean number asthma exacerbations per patient during steroid stable phase versus steroid reduction phase in comparison to placebo. In the stable steroid phase, the mean number of exacerbations per patient was 0.2 in the active arm compared to 0.3 in the placebo arm, p-value=0.005 (Trial 1) and 0.1 in the active arm compared to 0.4 in the placebo arm, p-value<0.001 (Trial 2). In the steroid reduction phase, the mean number of exacerbations per patient was 0.2 in the active arm compared to 0.4 in the placebo arm, p-value=0.004 (Trial 1) and 0.2 in the active arm compared to 0.3 in the placebo arm, p-value<0.001 (Trial 2).
  - ii. <u>Trial 3</u>: Long-acting beta2-agonists were allowed. Patients received at least 1000 mcg/day fluticasone propionate and a subset also received oral corticosteroids (OCS). The <u>primary endpoint</u> was percentage of patients with at least 1 exacerbation during steroid stable phase versus steroid reduction phase in comparison to placebo. In the stable steroid phase, the treatment difference in percentage of patients with at least one exacerbation was 0.9 (95% CI -9.7, 13.7) in the ICS only arm compared to 9.8 (95% CI -10.5, 31.4) in the OCS/ICS arm. In the steroid reduction phase, the treatment difference in percentage of patients with at least one exacerbation was -4.4 (95% CI -17.6, 7.4) in the ICS only arm compared to -0.2 (95% CI -22.4, 20.1) in the OCS/ICS arm.
- For patients 6 to <12 years of age, omalizumab (Xolair) was studied in one double-blind, placebo controlled, multi-center trial. All patients were required to have a baseline IgE level between 30 and 1300 IU/mL and body weight between 20 to 150 kg. The primary endpoint was the rate of asthma exacerbations during the 24-week, fixed steroid treatment phase, which was 0.45 in the active arm compared to 0.64 in the placebo arm (RR 0.69, 95% CI 0.53, 0.9).

- The Global Initiative for Asthma (GINA) 2020 update recommends the addition of respiratory biologics, with respect to their allergic biomarkers, after inadequate asthma control despite good adherence and inhaler technique on maximized Step 4 (medium dose ICS-LABA) or Step 5 (high dose ICS-LABA) therapy. Other controller options for Step 4 include high dose ICS-LABA or add-on tiotropium, or add-on LTRA. Other controller options for Step 5 include add-on anti-IL5, or add-on low dose OCS, though guidelines note to consider side effects.
- Dose adjustments should be considered for drastic changes in body weight. Dosing should not be adjust based off IgE levels unless therapy has been interrupted for greater than one year. A minimum of three to six months of treatment is suggested to reach maximum efficacy.

#### VI. Chronic idiopathic urticaria/chronic spontaneous urticaria (CIU/CSU)

• Omalizumab (Xolair) was studied in two placebo-controlled, multiple-dose clinical trials. Patients received omalizumab (Xolair) 75 mg, 150 mg, or 300 mg or placebo by subcutaneous injection every 4 weeks in addition to their baseline level of H1 antihistamine therapy for 24 or 12 weeks, followed by a 16-week washout observation period. Per the prescribing label, the 75-mg dose did not demonstrate consistent evidence of efficacy and is not approved for use in CIU. Clinical trials required a UAS7 score of greater than or equal to 16 with weekly reassessments to objectively measure treatment benefit. The primary endpoints were mean weekly itch severity score and weekly hive count.

	XOLAIR 75mg	XOLAIR 150mg	XOLAIR 300mg	Placebo
n	77	80	81	80
	Weekly Itch	Severity Score		
Mean Baseline Score (SD)	14.5 (3.6)	14.1 (3.8)	14.2 (3.3)	14.4 (3.5)
Mean Change Week 12 (SD)	-6.46 (6.14)	-6.66 (6.28)	-9.40 (5.73)	-3.63 (5.22)
Difference in LS means vs. placebo	-2.96	-2.95	-5.80	
95% CI for difference	-4.71, -1.21	-4.72, -1.18	-7.49, -4.10	
	Weekly Hiv	e Count Score†		
Mean Baseline Score (SD)	17.2 (4.2)	16.2 (4.6)	17.1 (3.8)	16.7 (4.4)
Mean Change Week 12 (SD)	-7.36 (7.52)	-7.78 (7.08)	-11.35 (7.25)	-4.37 (6.60)
Difference in LS means vs. placebo	-2.75	-3.44	-6.93	
95% CI for difference	-4.95, -0.54	-5.57, -1.32	-9.10, -4.76	-

- Per the EAACI/GA<sup>2</sup>LEN/EDF/WAO guidelines for the definition, classification, diagnosis, and management of urticaria the recommended starting dose of Omalizumab (Xolair) for CIU is 300 mg every 4 weeks.
- Per clinical trials of patients with CIU taking Omalizumab (Xolair), 36% of patients treated with 300 mg reported no itch or hives at week 12 compared to 15% treated with 150 mg, 12% with 75mg, and 9% with placebo.
- There is limited data regarding the continuation of Omalizumab (Xolair) and the need for dose reductions. Preliminary studies discuss the potential for dose reductions or increased dosing intervals, although there is currently no consensus on the best method.

#### VII. Systemic mastocytosis



Omalizumab (Xolair) is recommended per NCCN guidelines for Systemic
 Mastocytosis for the treatment of mast-cell-mediator-related cardiovascular or
 pulmonary symptoms after prior trial of an H1 blocker, H2 blocker, and
 corticosteroids. Use of omalizumab (Xolair) for the management of Systemic
 Mastocytosis is supported by case studies and prospective reviews, though no
 clinical trials have been completed. Omalizumab (Xolair) has been found to prevent
 mast-cell-mediator-related cardiovascular or pulmonary symptoms despite use of
 conventional therapies and has been shown to improve tolerance while on
 immunotherapy.

#### VIII. Chronic rhinosinusitis with nasal polyposis (CRSwNP)

• Omalizumab (Xolair) was studied as an add-on therapy with background intranasal corticosteroid in adult patients with CRSwNP with inadequate response to intranasal corticosteroids. Omalizumab (Xolair) was evaluated in two identical phase 3, randomized, double-blind, placebo-controlled, parallel-group, multicenter trials. Trials enrolled patients aged 18 through 75 years with persistent bilateral nasal polyps, nasal congestion, impaired HRQoL, and weight 30-150 kg and serum IgE level 30- 1500 IU/mL. The primary endpoints were change from baseline to week 24 in endoscopic nasal polyp score (NPS) and mean daily nasal congestion score (NCS). Key secondary endpoints were change from baseline at week 24 in Sino-Nasal Outcome Test-22 (SNOT-22) score, University of Pennsylvania Smell Identification Test (UPSIT) score, and Asthma Quality of Life Questionnaire (AQLQ).

	POLYP 1		POLYP 2			
	PBO	OMA	Treatment	PBO	OMA	Treatment
	N=66	N=72	Difference (95% CI), p-value	N=65	N=62	Difference (95% CI), p-value
			(95% Ci), p-value			(95% Ci), p-value
Primary Endpoint						
NPS (range, 0-8)	0.06	-1.08	-1.14 (-1.59 to -	-0.31	-0.9	-0.59 (-1.05 to 0.12)
	(0.16)	(0.16)	0.69)	(0.16)	(0.19)	p<0.14
			p<0.0001			•
NCS (range, 0-3)	-0.35	-0.89	-0.55 (-0.84 to -	-0.20	-0.70	-0.50 (-0.80 to -
	(0.11)	(0.1)	0.25)	(0.11)	(0.11)	0.19)
			p<0.0004			p<0.0017
Secondary Endpoint						
SNOT-22 score	-8.58	-24.70	-16.12 (-21.86 to	-6.55	-21.59	-15.04 (-21.26 to -
(range, 0-110)	(2.08)	(2.01)	-10.38)	(2.19)	(2.25)	8.82)
			p<0.0001			p<0.0001
UPSIT score	0.63	4.44	3.81 (1.38-6.24)	0.44	4.31	3.86 (1.57-6.15)
(range, 0-40)	(0.90)	(0.84)	p<0.0024	(0.81)	(0.83)	p<0.0011
AQLQ score, OR of	OR 3.71	(95% CI 1-	13.71, p=0.0492)	OR 4.04 (95% CI 1.07-15.25, p=0.0396)		.07-15.25, p=0.0396)
MCID (>0.5-point						
improvement)						

MCID: minimal clinically important difference

 The American Academy of Allergy, Asthma, and Immunology (AAAAI), American College of Allergy, Asthma, and Immunology (ACAAI), and Joint Council of Allergy, Asthma, and Immunology (JCAAI) 2014 guidelines recommend short-term treatment with oral steroids in patients with CRSwNP "because it decreases nasal polyp size and symptoms". Additionally, guidelines recommend both intranasal corticosteroids and omalizumab for treatment of CRSwNP.

#### IX. IgE-mediated Food Allergies

 Omalizumab (Xolair) is the first FDA-approved medication to reduce the health impact of allergic reactions to more than one type of food after accidental exposure. Goals of treatment include increasing tolerance to small amounts of food allergens and reducing the chances of having a severe anaphylactic reaction upon accidental ingestion. There is currently no cure for food allergy; management requires the patient strictly avoid any exposure to known allergens, along with prompt administration of epinephrine to treat anaphylaxis if accidental exposures occur. Therefore, the use of omalizumab (Xolair) is reserved for members with medical history of severe food allergy reactions that cannot be managed despite food avoidance to control allergic symptoms and conventional therapies such as antihistamines (e.g., reaction causes anaphylaxis, requires epinephrine use, allergy that can be triggered by smell).

- Coverage requires a confirmed food allergy diagnosis consisting of a clinical history
  of allergy along with confirmatory values with a positive skin prick test and elevated
  serum IgE levels or food challenge, as per guideline recommendations.
- The efficacy and safety of omalizumab (Xolair) was evaluated in 168 pediatric patients in a phase 3, randomized, placebo-controlled trial (OUtMATCH). The study enrolled patients 1 - 55 years of age who were allergic to peanut and at least two other foods, including milk, egg, wheat, cashew, hazelnut, or walnut. Patients were randomized 2:1 to receive Xolair or placebo SC based on serum total IgE level and body weight, for 16 to 20 weeks. The study excluded patients with severe anaphylaxis and high baseline IgE levels (>1500mg). The primary endpoint evaluated the percentage of patients who were able to consume a single dose of ≥600 mg of peanut protein (~2.5 peanuts or ½ teaspoon of regular peanut butter) without moderate to severe allergic symptoms. Omalizumab (Xolair) treatment led to a statistically higher response rate compared to placebo (68% omalizumab vs. 5% placebo; treatment difference, 63% [95% CI, 50% to 73%]). However, 17% of subjects receiving omalizumab (Xolair) had no significant change in the amount of peanut protein tolerated (could not tolerate 100 mg or more of peanut protein). The incidence of adverse events was similar between groups and no new safety signals were identified.
- Omalizumab (Xolair) does not modulate any food response and patients must still
  practice food avoidance. There is unknown clinical significance and meaningfulness
  of improving tolerance of a single dose of 600 mg peanut protein. Furthermore,
  tolerance of 600 mg of peanut protein did not result in improvements in quality of
  life and reductions in reactions to accidental exposure to peanuts in the clinical trial.
- Restricted to treating peanut allergy, peanut allergen powder-dnfp (Palforzia) is an
  oral immunotherapy product approved in patients 4–17 years of age for the
  mitigation of allergic reactions, including anaphylaxis, that may occur with
  accidental exposure to peanut. Safety and efficacy of combination treatment has
  not been evaluated and is therefore considered experimental and investigational.
  Furthermore, patients taking Palforzia were excluded from participating in the
  clinical trial evaluating omalizumab (Xolair).

#### **Investigational or Not Medically Necessary Uses**

- I. Omalizumab (Xolair) has not been adequately studied for the following conditions and does not have established safety and efficacy in these populations:
  - A. Management of Immune Checkpoint Inhibitor related toxicity
    - Though use is supported by NCCN guidelines for Management of Immunotherapyrelated toxicities, there are no clinical trials demonstrating clinical efficacy or safety of the use of omalizumab (Xolair) in the treatment of Immune Checkpoint Inhibitor related toxicity.
  - B. Emergency treatment of any allergic reaction, including anaphylaxis
  - C. Non-IgE-mediated food allergy, other food reactions (e.g., celiac disease)
    - i. Non-IgE mediated food allergies present as more subacute and/or chronic symptoms that are typically isolated to the GI tract and/or skin. Of note, celiac disease is caused by a non-IgE-mediated immune reaction to a food protein (gluten) and having a diagnosis alone is not considered a food allergy.
  - D. Ongoing clinical trials for the following conditions without outcomes demonstrating efficacy of treatment:
    - i. Eosinophilic esophagitis
    - ii. Interstitial cystitis
    - iii. Painful bladder syndrome
    - iv. Eosinophilic bronchitis
    - v. Multi-food oral immunotherapy
    - vi. Bullous pemphigoid
    - vii. Solar urticaria
    - viii. Cholinergic urticaria
    - ix. Seasonal allergic rhinitis

#### **Appendix**

I. Table 1: Indication and dosing

Indication	Dose
Allergic Asthma	75 to 375 mg administered subcutaneously every 2 or 4 weeks. Determine dose (mg) and dosing frequency by serum total IgE level (IU/mL), measured before the start of treatment, and body weight (kg). See tables below.
Chronic idiopathic urticaria	150 or 300 mg administered subcutaneously every 4 weeks. Dosing is not dependent on serum IgE (free or total) level or body weight.
Chronic rhinosinusitis with nasal polyposis	75 to 600 mg SC administered subcutaneously every 2 or 4 weeks. Determine dose (mg) and dosing frequency by serum total IgE level (IU/mL), measured before the start of treatment, and body weight (kg). See tables below.
IgE-mediated Food Allergies	75 to 600 mg SC administered subcutaneously every 2 or 4 weeks. Determine dose (mg) and dosing frequency by serum total IgE level (IU/mL), measured before the start of treatment, and body weight (kg). See tables below.
All other indications	150 or 300 mg administered subcutaneously by a health care provider every 4 weeks. Dosing is not dependent on serum IgE (free or total) level or body weight.

Table 1: Weight based dosing every 2 or 4 weeks in members ≥ 12 years of age and older with II. Asthma

C	Omalizumab administered every 2 or 4 weeks (mg) in members ≥ 12 years with asthma								
Pre-treatment	Body weight (kg)								
serum IgE (IU/mL)	Dosing Frequency	30 to 60	> 60 to 70	> 70 to 90	> 90 to 150				
≥ 30 to 100		150	150	150	300				
> 100 to 200	Every 4 weeks	300	300	300	225				
> 200 to 300	Weeks	300	225	225	300				
>300 to 400		225	225	300					
>400 to 500	Every 2	300	300	375					
>500 to 600	weeks	300	375	Insufficie	ent Data to				
>600 to 700		375		recommo	end a dose				

III. Table 2: Weight based dosing every 2 or 4 weeks for in members who begin Xolair between the ages of 6 to <12 years for Asthma

Omalizumab [	Omalizumab Doses Administered Every 2 or 4 Weeks (mg) for Pediatric Members with Asthma Who Begin										
Xolair Between the Ages of 6 to <12 Years											
Pre-	Dosing					Bod	y Weight	(kg)			
treatment	Freq.	20-	>25-30	>30-40	>40-50	>50-60	>60-70	>70-80	>80-90	>90-125	>125-150
IgE	(weeks)	25									
(IU/mL)											
30-100		75	75	75	150	150	150	150	150	300	300
>100-200		150	150	150	300	300	300	300	300	225	300
>200-300		150	150	225	300	300	225	225	225	300	375
>300-400	Every 4	225	225	300	225	225	225	300	300		
>400-500	weeks	225	300	225	225	300	300	375	375		
>500-600		300	300	225	300	300	375				
>600-700		300	225	225	300	375					
>700-900		225	225	300	375						
>900-1100	Every 2	225	300	375			Insufficie	ent data t	o recomr	nend a do	se
>1100-1200	weeks	300	300								
>1200-1300		300	375								

#### Table 3. Weight based dosing every 2 or 4 weeks for adults with CRSwNP IV.

Omalizumab D	Omalizumab Doses Administered Every 2 or 4 Weeks (mg) for adults with CRSwNP									
Pretreatment	Dosing		Body Weight							
Serum IgE		>30-	>40-	>50-	>60-	>70-	>80-	>90-	> 125-	
(IU/mL)	Freq.	40kg	50kg	60kg	70kg	80kg	90kg	125kg	150kg	
				Dose	(mg)					
30 - 100		75	150	150	150	150	150	300	300	
>100 -200		150	300	300	300	300	300	450	600	
>200 - 300	Every	225	300	300	450	450	450	600	375	
>300 - 400	4	300	450	450	450	600	600	450	525	
>400 - 500	weeks	450	450	600	600	375	375	525	600	
>500 - 600		450	600	600	375	450	450	600		
>600 - 700		450	600	375	450	450	525			
>700 - 800		300	375	450	450	525	600			
>800 - 900		300	375	450	525	600				
>900 - 1000	Every	375	450	525	600					
>1000 - 1100	2	375	450	600						
>1100 - 1200	weeks	450	525	600	Insufficient Data to Recommend a Dose					
>1200 - 1300		450	525			mcient D	ata to Neco			
>1300 - 1500		525	600							

#### Table 4: Weight based dosing for adult and pediatric members with IgE-mediated Food Allergies ٧.

Omalizumab Do	Omalizumab Doses Administered Every 2 or 4 Weeks (mg) for adult and pediatric members with IgE-Mediated Food Allergy													
Pretreatment	Dosing						Body W	eight (kg)						
Serum lgE (IU/mL)	Freq.	<u>&gt;</u> 10-12	>12-15	>15-20	>20-25	>25-30	>30-40	>40-50	>50- 60	>60- 70	>70- 80	>80- 90	>90- 125	> 125- 150
						Dose (m	g)							
30 - 100		75	75	75	75	75	75	150	150	150	150	150	300	300
>100 -200		75	75	75	150	150	150	300	300	300	300	300	450	600
>200 - 300		75	75	150	150	150	225	300	300	450	450	450	600	375
>300 - 400	Every 4	150	150	150	225	225	300	450	450	450	600	600	450	525
>400 - 500	weeks	150	150	225	225	300	450	450	600	600	375	375	525	600
>500 - 600		150	150	225	300	300	450	600	600	375	450	450	600	
>600 - 700		150	150	225	300	225	450	600	375	450	450	525		
>700 - 800		150	150	150	225	225	300	375	450	450	525	600		
>800 - 900	Every 2	150	150	150	225	225	300	375	450	525	600			
>900 - 1000	weeks	150	150	225	225	300	375	450	525	600				
>1000 - 1100		150	150	225	225	300	375	450	600					

>1100 - 1200	150	150	225	300	300	450	525	600	Insufficient Data to Recommend a
>1200 - 1300	150	225	225	300	375	450	525		Dose
>1300 - 1500	150	225	300	300	375	525	600		
>1500 - 1850		225	300	375	450	600			

#### VI. Abbreviated list of H1 antihistamine products:

*H1 Antihistamine Products (not all inclusive)	
fexofenadine	chlorpheniramine
loratadine	hydroxyzine
desloratadine	cyproheptadine
cetirizine	brompheniramine
levocetirizine	triprolidine
• clemastine	dexchlorpheniramine
diphenhydramine	carbinoxamine

#### References

- 1. Xolair [package insert]. South San Francisco, CA; Genentech, Inc.; Updated February 2024. Accessed February 2024.
- National Asthma Education and Prevention Program (NAEPP). Guidelines for the diagnosis and management
  of asthma. Expert Panel Report 3. Bethesda, MD: National Institutes of Health (NIH), National Heart, Lung,
  and Blood Institute (NHLBI); August 2007.
- 3. Global Initiative for Asthma (GINA). Global Strategy for Asthma Management and Prevention. 2020 Update. Available from: <a href="http://www.ginasthma.org">http://www.ginasthma.org</a>. Accessed February 2021.
- 4. Baiardini I, Braido F, Bindslev-Jensen C, et al. Recommendations for assessing member- reported outcomes and health-related quality of life in members with urticaria: a GA(2)
- National Comprehensive Cancer Network clinical practice guidelines, systemic mastocytosis. Version 1.2020.
   Updated May 21, 2020. Available at: <a href="https://www.nccn.org/professionals/physician\_gls/pdf/mastocytosis.pdf">https://www.nccn.org/professionals/physician\_gls/pdf/mastocytosis.pdf</a>.
   Accessed February 1, 2021.
- 6. <u>Broesby-Olsen S1</u>, <u>Vestergaard H2</u>, <u>Mortz CG</u>,er al. Omalizumab prevents anaphylaxis and improves symptoms in systemic mastocytosis: Efficacy and safety observations. <u>Allergy.</u> 2018 Jan;73(1):230-238. doi: 10.1111/all.13237. Epub 2017 Jul 27.
- National Comprehensive Cancer Network clinical practice guidelines, management of immunotherapy-related toxicities. Version 1.2020. Updated December 16, 2019. Available at: https://www.nccn.org/professionals/physician\_gls/pdf/immunotherapy.pdf. Accessed February 6, 2020.
- Gevaert P, Omachi TA, Corren J et al. Efficacy and safety of omalizumab in nasal polyposis: 2 randomized phase 3 trials. J Allergy Clin Immunol 2020;146(3):595-605. Available at: <a href="https://pubmed.ncbi.nlm.nih.gov/32524991/">https://pubmed.ncbi.nlm.nih.gov/32524991/</a>. Accessed January 27, 2021.
- Peters AT, Spector S, Hsu J, et al. Diagnosis and management of rhinosinusitis: a practice parameter Update. Ann Allergy Asthma Immunol 2014 (113):347-385. Available at: <a href="http://www.aaaai.org/Aaaai/media/MediaLibrary/PDF%20Documents/Practice%20and%20Parameters/2014-October Rhinosinusitis Update.pdf">http://www.aaaai.org/Aaaai/media/MediaLibrary/PDF%20Documents/Practice%20and%20Parameters/2014-October Rhinosinusitis Update.pdf</a>. Accessed January 27, 2021.
- 10. Zuberbier T, Aberer W, Asero R, et al. The EAACI/GA2LEN/EDF/WAO guideline for the definition, classification, diagnosis and management of urticaria. Allergy. 2018;73(7):1393-1414.
- 11. UptoDate. Anti-IGgE Therapy, Updated November 18, 2021. Accessed June 3, 2022.
- 12. Wood RA, Togias A, Sicherer SH, et al. Omalizumab for the Treatment of Multiple Food Allergies. *N Engl J Med*. 2024;390(10):889-899. doi:10.1056/NEJMoa2312382
- 13. Asthma and Allergy Foundation of America. The allergic or atopic march. June 2022. Accessed March 7, 2024. https://aafa.org/allergies/prevent-allergies/allergic-march/
- 14. Bright DM, et al. Food allergies: Diagnosis, treatment, and prevention. *Am Fam Physician*. 2023;108(2):159-165.



- 15. Sampson HA, et al. Food allergy: a practice parameter update-2014. *J Allergy Clin Immunol.* 2014;134(5):1016-25.e43. doi:10.1016/j.jaci.2014.05.013
- 16. Santos AF, et al. EAACI guidelines on the diagnosis of IgE-mediated food allergy. *Allergy*. 2023;78(12):3057-3076. doi:10.1111/all.15902
- 17. NIAID-Sponsored Expert Panel, Boyce JA, Assa'ad A, et al. Guidelines for the diagnosis and management of food allergy in the United States: report of the NIAID-sponsored expert panel. *J Allergy Clin Immunol.* 2010;126(6 Suppl):S1-S58. doi:10.1016/j.jaci.2010.10.007
- 18. Fleischer DM, et al. A consensus approach to the primary prevention of food allergy through nutrition: Guidance from the American Academy of Allergy, Asthma, and Immunology; American College of Allergy, Asthma, and Immunology; and the Canadian Society for Allergy and Clinical Immunology. *J Allergy Clin Immunol Pract*. 2021;9(1):22-43.e4. doi:10.1016/j.jaip.2020.11.002

#### **Related Policies**

Policies listed below may be related to the current policy. Related policies are identified based on similar indications, similar mechanisms of action, and/or if a drug in this policy is also referenced in the related policy.

Policy Name	Disease state
	Asthma (moderate to severe)
	Atopic Dermatitis (moderate to severe)
dupilumab (Dupixent®) Policy	Chronic rhinosinusitis with nasal polyposis
	Eosinophilic esophagitis
	Prurigo nodularis
benralizumab (Fasenra Pen™) Policy	Asthma (severe)
	Asthma (severe)
manalizumah (Nusala®)	Eosinophilic granulomatosis with polyangiitis
mepolizumab (Nucala®)	Hypereosinophilic Syndrome
	Chronic Rhinosinusitis with Nasal Polyps
reslizumab (Cinqair®) Policy	Asthma (severe)
Tezepelumab (Tezspire®) Policy	Asthma (severe)
peanut allergen powder-dnfp (Palforzia™)	Peanut allergy

#### **Policy Implementation/Update:**

Action and Summary of Changes	Date
Removed oral steroid requirement for CRSwNP.	03/2025
Updated food allergy indication to include any food allergen.	06/2024
Updated policy to include IgE-mediated food allergies indication. Updated quantity limits table. Updated	
CSU to CIU given name change as adapted by clinical practice guidelines. Updated E/I to remove urticaria	
given Xolair, and added emergency treatment of any allergic reaction, including anaphylaxis and non-IgE-	03/2024
mediated food allergy, other food reactions (e.g., celiac disease). Updated appendix with dosing tables,	
supporting evidence, references. Added related policies.	
Updated quantity limit for CIU and supporting evidence (dose recommendation)	06/2022
Update to supporting evidence (self-administration of Xolair)	05/2021
Updated policy to include chronic rhinosinusitis with nasal polyposis (CRSwNP) indication. Updated policy	
to include route of administration under Description, PBO program under Quantity Limits. For Initial	
Evaluation: added medication is prescribed by, or in consultation with, a dermatologist or a physician	
specializing in allergy, pulmonology, immunology, or ENT (ear, nose, throat); asthma: removed moderate	03/2021
and severe asthma definition table in supporting evidence and built into criteria set, revised verbiage of	03/2021
previous combination therapy use and added ";OR a maximally tolerated ICS/LABA combination product".	
For Renewal Evaluation: asthma: revised to updated renewal verbiage and consolidated list of clinical	
improvement examples; CIU and systemic mastocytosis: revised to updated renewal verbiage. For	

policy indication.	
Convert to Policy format. Removed Management of Immune Checkpoint Inhibitor related toxicity criteria	
to investigational rational given lack of clinical evidence to support. Removed toxicity assessment in	02/2020
renewal portion as this is managed by the provider.	
	10/2019,
	10/2018,
	06/2018,
	03/2018,
	12/2017,
	09/2017,
	06/2017,
Previous reviews	03/2017,
rievious reviews	12/2016,
	09/2016,
	07/2016,
	07/2015,
	09/2014,
	04/2014,
	02/2013,
	06/2012
Policy created	01/2012



### omaveloxolone (Skyclarys™)

#### **UMP POLICY**



Policy Type: PA Pharmacy Coverage Policy: UMP276

#### **Description**

Omaveloxolone (Skyclarys) is a nuclear factor erythroid 2-related factor 2 (Nrf2) activator.

#### **Length of Authorization**

Initial: six monthsRenewal: 12 months

#### **Quantity Limits**

Product Name	Indication	Dosage Form	Quantity Limit	
omaveloxolone (Skyclarys)	Friedreich's ataxia	50 mg capsule	90 capsules/30 days	

#### **Initial Evaluation**

- I. **Omaveloxolone (Skyclarys)** may be considered medically necessary when the following criteria are met:
  - A. Member is 16 years of age or older; AND
  - B. Medication is prescribed by, or in consultation with, a neurologist; AND
  - C. A diagnosis of **Friedreich's ataxia** when the following are met:
    - 1. Documentation of FXN gene mutation; AND
    - Documentation of baseline score from an objective evaluation tool, such as the modified Functional Assessment Rating Scale (mFARS) or Scale for the Assessment and Rating of Ataxia (SARA); AND
    - 3. Provider attestation that the member does not have advanced disease [Note: advanced disease may include loss of multiple physical functionalities such as ability to swallow, speak, walk etc.]; **AND**
    - 4. The provider attests the member can successfully swallow the capsule whole or contents of the capsule sprinkled on food by mouth (Note: omaveloxolone (Skyclarys) cannot be given via feeding tube)
- II. Omaveloxolone (Skyclarys) is considered <u>investigational</u> when used for all other conditions, including but <u>not limited to</u>:
  - A. Alzheimer's disease
  - B. Amyotrophic lateral sclerosis
  - C. Huntington's disease
  - D. Parkinson's disease
  - E. Progressive supranuclear palsy
  - F. Frontotemporal dementia
  - G. Epilepsy



- H. Malignant melanoma
- I. Non-small cell lung cancer

#### **Renewal Evaluation**

- I. Member has received a previous prior authorization approval for this agent through this health plan or has been established on therapy from a previous health plan; **AND**
- II. Member is not continuing therapy based off being established on therapy through samples, manufacturer coupons, or otherwise. If they have, initial policy criteria must be met for the member to qualify for renewal evaluation through this health plan; **AND**
- III. Member has responded to therapy, defined as stability or improvement in net motor function, compared to pretreatment baseline (e.g., stability or improvement in mFARS or SARA scores)

#### **Supporting Evidence**

- I. FA (Friedreich's ataxia) is a progressive genetic neurodegenerative disorder that affects nearly 5,000 individuals in the United States. FA is caused by mutations in the frataxin (FXN) gene, which encodes the mitochondrial protein, frataxin. Genetic testing for the triplet repeats expansions in the first intron of the frataxin (FXN) gene that cause Friedreich ataxia should be performed in all patients with progressive cerebellar ataxia and autosomal recessive inheritance. Frataxin deficiency leads to dysregulation of antioxidative defense mechanisms and affects the function of the cerebellum, spinal cord, and peripheral nervous system. FA has been diagnosed in patients two to 50 years old and disease progression is inversely correlated with age of onset. Patients with FA may experience impaired muscle coordination, balance, and speech, loss of coordination, difficulty walking, and impaired muscle coordination, and heart disease. A study evaluating the natural progression of FA found that patients with FA will have on average, a two-point increase in modified FA rating scale (mFARS) score per year.
  - The mFARS score is a series of physical examination assessments to measure disease progression in patients with FA. The mFARS score consists of 4 sections (bulbar function, upper lib coordination, lower limb coordination, upright stability) and ranges from 0-93 points with a higher score indicating worsening disease (e.g. 20-25 at FA diagnosis, ~40 loss of ambulation, 93 indicative of death).
- II. Omaveloxolone is a nuclear factor erythroid 2-related factor 2 (Nrf2) activator and the first FDA-approved treatment for Friedreich's ataxia (FA). The 2022 Friedreich's ataxia clinical management guidelines note that treatment is limited to supportive and symptomatic care in an effort to maintain comfort and function. Guidelines have not been updated to include omaveloxolone (Skyclarys®) in treatment recommendations.
- III. Omaveloxolone was studied in a phase II, multicenter, double-blind, randomized, placebo-controlled trial (MOXIe, part 2) in 103 participants ages 16 to 40 years old with genetically confirmed Friedreich's ataxia (FA) with baseline mFARS scores between 20 to 80. Participants were included if they were able to swallow capsules and complete maximal exercise testing on a recumbent stationary bicycle. Participants with pes cavus (foot morphology with high arch that does not flatten with weightbearing) were allowed in the study but limited to 20% of total subjects enrolled. Patients were excluded if they had uncontrolled diabetes (A1c >11.0%) or clinically significant cardiac disease. Baseline characteristics consistent with more advanced

disease (e.g., longer GAA1 repeat length and history of cardiomyopathy) were more prevalent in the omaveloxolone group. The mean baseline mFARS score was 38 (+/- 11), mean age 23.7 years old, and 92% of all participants were able to ambulate.

- Pes cavus occurs in up to 50-70% of individuals with FA. In MOXIe part 1, omaveloxolone improved mFARS in subjects with pes cavus to a lesser degree than those without pes cavus and investigators concluded that participants designated as having pes cavus represented a more severely affected set of individuals with FA.
- The MOXIe trial required participants to have the ability to swallow as there was no data around the ability to open omaveloxolone (Skyclarys®) capsules. Additional pharmacokinetic studies have demonstrated that the C<sub>max</sub> and AUC<sub>0-inf</sub> were similar when capsule contents were sprinkled on applesauce or when administered as intact capsules. The median T<sub>max</sub> of omaveloxolone was shortened from approximately 10 to 6 hours when sprinkled on applesauce. Despite a shortened median T<sub>max</sub>, the dosing regimen remains the same, 150mg orally once daily. Contents of omaveloxolone (Skyclarys®) are not intended to for enteral feeding tube administration.
- IV. The primary endpoint of MOXIewas change in mFARS score from baseline to week 48. A total of 94 participants completed treatment through week 48; however, those with pes cavus were not included in efficacy analysis (omaveloxolone n=40, placebo n=42). Treatment with omaveloxolone resulted in statistically significant lower mFARS scores (less impairment) relative to placebo at Week 48. The placebo-corrected difference between the two groups was -2.40 points (95% CI, -4.31 to -0.50, p= 0.014). Additionally, a sensitivity analysis for all participants, including those with pes cavus (n= 103), reported a treatment difference of -1.93 +/- 0.90 (95% CI, -3.7, -0.15; p 0.034). Secondary endpoints of change in Patient Global Impression of Change, Clinical Global Impression of Change, 9-HPT: 9-Hole Peg Test, and T25-FW: Timed 25-Foot Walk did not meet statistical significance.
  - Validity of the FARS scales have been assessed in many observational studies, demonstrating its high correlation with age of onset, genetic burden of disease. There is no clinically meaningful threshold in reduction of mFARS scores. The SARA scale is an 8-item performance scale used to assess ataxia (gait, stance, sitting, speech disturbances, finger chase, hand movement, extremity kinetics, etc). It ranges from 0 to 40 (40 indicative of severe ataxia). Both mFARS and SARA scales may be used in practice. SARA is a timelier assessment compared to mFARS and scores from each assessment cannot be directly compared.
  - The FDA accepts mFARS as an appropriate primary endpoint in clinical trials, however, request that additional patient-reported or performance-based outcome endpoints are also assessed.
- V. All participants included in analysis experienced mild to moderate adverse events. Safety was similar between the active and placebo groups. The most common adverse events reported for omaveloxolone included contusion (37%), headache (25%), upper respiratory tract infection (29%), excoriation (23%), and nausea (14%).
- VI. Participants who completed MOXIe part 2 were eligible to enroll in a non-inferiority open-label extension study (up to 144 weeks of total treatment). A total of 73 individuals enrolled in the extension study, including 39 participants who were initially randomized to placebo (placebo-

- omaveloxolone group) and 34 initially randomized to omaveloxolone (omaveloxolone-omaveloxolone group). Participants received omaveloxolone 150mg once daily. The difference in mFARS between omaveloxolone and placebo observed at the end of placebo-controlled MOXIe part 2 (least squared (LS) mean difference -2.17 +/- 1.09 points, p=0.0471).
- VII. The quality of evidence is considered moderate given a well-designed randomized clinical trial with supporting OLE data reporting consistent improvement in mFARS scores. Omaveloxolone demonstrated significant reduction in mFARS score; however, there is currently no standard clinically meaningful threshold for improvement in mFARS score. Although time-specific, the change in mFARS is directly correlated with age of onset, genetic burden of disease, and patient reported outcomes. Similarly, a reduction in mFARS may be indicative of disease stability. Generalizability of current clinical data may be limited due to exclusion of patients with severe disease (mFARS > 80), non-ambulatory patients and those with pre-existing cardiac conditions. However, for the majority of patients with mild to moderate FA, omaveloxolone (Skyclarys) may provide a potential clinical benefit. It is unclear if omaveloxolone will deliver similar responses outside of the clinical trial setting.

#### **Investigational or Not Medically Necessary Uses**

- I. Omaveloxolone (Skyclarys) has not been FDA-approved, or sufficiently studied for safety and efficacy for the conditions or settings listed below:
  - A. Reata Pharmaceuticals noted that the MOXIe trial provided proof of concept for use of omaveloxolone in other neurological diseases where mitochondrial dysfunction and neuroinflammation are common features. Reata has observed activity in preclinical models.
    - i. Alzheimer's disease
    - ii. Amyotrophic lateral sclerosis
    - iii. Huntington's disease
    - iv. Parkinson's diseases
    - v. Progressive supranuclear palsy
    - vi. Frontotemporal dementia
    - vii. Epilepsy
  - B. Malignant melanoma
    - Omaveloxolone was previously evaluated in a phase 1b/2 non-randomized, openlabel trial as adjunct to ipilimumab or nivolumab in stage 3/4 malignant melanoma. The primary outcome was overall response rate and 23 out of 34 participants had a response.
  - C. Non-small cell lung cancer
    - Omaveloxolone was previously evaluated in a phase 1 study in patients with metastatic or incurable non-small cell lung cancer or melanoma. Omaveloxolone did not prevent disease progression.





- 1. Skyclarys (omaveloxolone) [prescribing information]. Plano, TX: Reata Pharmaceuticals Inc; February 2023.
- 2. Lynch DR, Chin MP, Delatycki MB, et al. Safety and Efficacy of Omaveloxolone in Friedreich Ataxia (MOXIe Study). Ann Neurol. 2021;89(2):212-225.
- 3. Lynch DR, Chin MP, Boesch S, et al. Efficacy of Omaveloxolone in Friedreich's Ataxia: Delayed-Start Analysis of the MOXIe Extension. Mov Disord. 2023;38(2):313-320.
- 4. Lynch DR, et al. Safety, pharmacodynamics, and potential benefit of omaveloxolone in Friedreich ataxia. Ann Clin Transl Neurol. 2018;6(1):15–26.
- 5. Corben LA, Collins V, Milne S, et al. Clinical management guidelines for Friedreich ataxia: best practice in rare diseases. Orphanet J Rare Dis. 2022;17(1):415. Published 2022 Nov 12.
- 6. Rummey C, Corben LA, Delatycki MB, et al. Psychometric properties of the Friedreich Ataxia Rating Scale. Neurol Genet. 2019;5(6):371. Published 2019 Oct 29.
- 7. Rummey C, Zesiewicz TA, Perez-Lloret S, Farmer JM, Pandolfo M, Lynch DR. Test-retest reliability of the Friedreich's ataxia rating scale. Ann Clin Transl Neurol. 2020;7(9):1708-1712.
- 8. Patel M, Isaacs CJ, Seyer L, et al. Progression of Friedreich ataxia: quantitative characterization over 5 years. Ann Clin Transl Neurol. 2016;3(9):684-694. Published 2016 Jul 25.
- Muscular Dystrophy Association. Friedreich's ataxia (FA). Accessed August 4, 2022. https://www.mda.org/disease/friedreichs-ataxia.
- 10. National Institutes of Health (NIH). National Institute of Neurological Disorders and Stroke (NINDS). Friedreich's ataxia fact sheet. June 2018. Accessed August 4, 2022.

#### **Related Policies**

Currently there are no related policies.

#### Policy Implementation/Update:

Action and Summary of Changes	Date
Updated criteria requiring ability to swallow capsules whole to reflect new pharmacokinetic data revealing	
omaveloxolone (Skyclarys®) may be opened and sprinkled on applesauce. Supporting evidence was	05/2024
updated to reflect rewording of criteria.	
Policy created	05/2023



### Opioid Use Attestation Policy UMP POLICY



Policy Type: PA Pharmacy Coverage Policy: UMP173

#### **Description**

To combat the opioid use disorder in Washington State.

#### **Length of Authorization**

Initial: up to 12 monthsRenewal: up to 12 months

#### Fill limitations not requiring attestation

Short-Acting Opioids					
- A quantity limit of 18 dosages per prescription for children (ages 20 and under)					
<ul> <li>A quantity limit of 42 dosages per prescription for adults (ages 21 and older)</li> </ul>					
Note: Prescriber indicating EXEMPT overrides the quantity					
Active ingredients containing*					
Combination products containing any of these listed ingredients are included in this policy					
morphine sulfate	codeine sulfate	hydromorphone	oxymorphone		
hydrocodone	levorphanol	meperidine	oxycodone		
pentazocine	tapentadol	tramadol	butorphanol		

Long-Acting Opioids					
All quantity and duration requires a signed attestation					
Active ingredients containing* <sup>‡</sup>					
Combination products containing any of these listed ingredients are included in this policy					
morphine sulfate	codeine sulfate	hydromorphone	oxymorphone		
oxycodone	fentanyl patches	tramadol	hydrocodone		
tapentadaol					

<sup>\*</sup>Please note – acetaminophen products are limited to 4000 mg per day

#### **Initial Evaluation**

- I. Chronic opioid use attestation form MUST be filled out and sent in for approval. This form can be found here: <a href="https://www.hca.wa.gov/assets/pebb/ump-opioid-attestation-form.pdf">https://www.hca.wa.gov/assets/pebb/ump-opioid-attestation-form.pdf</a>; AND
- II. When use is beyond the quantity limits and duration listed above, or total Morphine Milligram Equivalent (MME) per day is 120 or greater, the following attestation agreement is required:

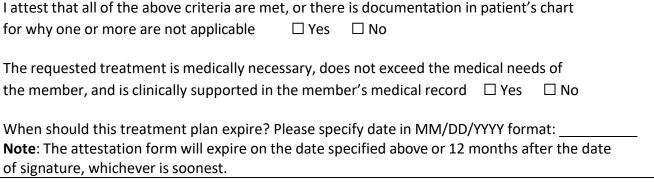
### Criteria for chronic use of opioids or high-dose opioids for the treatment of pain not relating to active cancer treatment, hospice care, palliative care, end-of-life care, or sickle cell disease:

- 1. The need for chronic opioid use (more than 42 days per 90-day calendar period or use of longacting opioids) and/or high dose opioids (≥ 120 MMEs per day) is medically necessary and is documented in the medical record; **AND**
- 2. The patient is currently using or has tried and failed appropriate non-opioid medications, and/or non-pharmacologic therapies; **AND**
- 3. The provider has recorded baseline and ongoing assessments of measurable, objective pain



<sup>‡</sup>Includes Extended release (ER) formulations as well as short acting or immediate release (IR) formulation use beyond 6 weeks.

scores and function scores. These should be tracked serially in order to demonstrate clinically meaningful improvements in pain and function; AND 4. The patient has been screened for mental health disorders, substance use disorder, and naloxone use: AND 5. The provider has or will conduct periodic urine drug screens; **AND** 6. The provider has checked the PMP for any other opioid use and concurrent use of benzodiazepines and other sedatives; AND 7. If opioids are being prescribed by any other prescriber, the provider has coordinated care with the other prescriber; AND **INDICATE WHICH APPLIES:** ☐ For chronic opioid use: • The patient must be using or had trials of short-acting opioid therapy for at least 42 days; **OR** • The reason for inadequate response to short-acting opioid therapy is documented in the medical record: **OR**  Justification of beginning an opioid naïve patient on a long-acting opioid is documented in the medical record;  $\Box$  For high-dose opioids (≥ 120 MME per day): The provider is a pain management specialist as defined in WAC 246-919-945; OR The provider successfully completed a minimum of twelve category 1 continuing education hours on chronic pain management within the previous four years and at least two of these hours were dedicated to substance use disorders; OR The provider is a pain management physician working in a multidisciplinary chronic pain treatment center or a multidisciplinary academic research facility; **OR** The provider has a minimum of three years of clinical experience in a chronic pain management setting, and at least thirty percent of the providers current practice is the direct provision of pain management care; OR The provider has consulted with a pain management specialist regarding use of high dose opioids (> 120 MME per day) for this patient which is documented in the medical record: **OR** The patient is following a tapering schedule with a starting dose ≥ 120 MME per day; AND 8. The provider has discussed with the patient the realistic goals of pain management therapy and has discussed discontinuation as an option during treatment; AND 9. The provider confirms that the patient understands and accepts these conditions, and the patient has signed a pain contract or informed consent document. ☐ Yes ☐ No



#### **Renewal Evaluation**

See initial evaluation section.

# **Supporting Evidence**

- The policy aligns with recommendations of the Centers for Disease Control, the Washington State Agency Medical Directors Group, and the Bree Collaborative around safe and appropriate opioid prescribing.
- II. This is a Uniform Medical Plan (UMP) mandated criteria on all opioid policies.
  This policy is in full compliance with UMP's regulations and mandates regarding the chronic use of opioids.
- III. This policy applies to all groups under UMP, including Public Employees Benefit Board (PEBB) and School Employees Benefits Board (SEBB).

# **Investigational or Not Medically Necessary Uses**

I. Chronic use of any opioid beyond 42-days within a 90-day period without a signed attestation from the prescribing provider on file.

#### References

1. Washington State Agency Medical Directors Group. Interagency Guideline on Prescribing Opioids for Pain. 3rd Edition, June 2015. Available: <a href="https://www.agencymeddirectors.wa.gov/Files/2015AMDGOpioidGuideline.pdf">www.agencymeddirectors.wa.gov/Files/2015AMDGOpioidGuideline.pdf</a>

Action and Summary of Changes	Date
Updated attestation to include new MME requirements	08/2023
Updated to include QLs not requiring attestation as well as updating chronic attestation and high dose attestation requirements effective 7/1/2023	07/2023
Added APAP limit wording to QL box	03/2020
Creation of policy	02/2020



# Opioid-Induced Constipation Agents UMP POLICY



# Policy Type: PA

# Pharmacy Coverage Policy: UMP144

# **Description**

Methylnaltrexone bromide (Relistor), naldemedine (Symproic), and naloxegol (Movantik) are orally administered mu-opioid antagonists that act specifically in the peripheral tissues with inhibited central nervous system penetration at recommended dosages.

# **Length of Authorization**

Initial: Three monthsRenewal: 12 months

# **Quantity limits**

Product Name	Dosage Form	Indication	<b>Quantity Limit</b>
	150 mg tablets	Treatment of opioid-induced constipation in adults with chronic non-cancer pain	90 tablets/30 days
methylnaltrexone bromide (Relistor)	12 mg vial/syringe	Treatment of opioid-induced	30 single use vials or syringes/30 days
brofflide (Nelistor)	8 mg vial/syringe	constipation with advanced illness or pain caused by active cancer requiring opioid dosage escalation	30 single use vials or syringes/30 days
naldemedine (Symproic)	0.2 mg tablets	Treatment of opioid-induced	30 tablets/30 days
naloxegol (Movantik)	12.5 mg tablets	constipation in adults with chronic non-cancer pain	30 tablets/30 days
Haloxegoi (Movantik)	25 mg tablets	cinomic non-cancer pain	30 tablets/30 days

### **Initial Evaluation**

- I. Methylnaltrexone bromide (Relistor), naldemedine (Symproic), and naloxegol (Movantik) may be considered medically necessary when the following criteria below are met:
  - A. Member is 18 years of age or older; AND
  - B. Diagnosis of **Opioid-Induced Constipation (OIC)** when the following are met:
    - 1. Treatment with at least one agent from the following has been ineffective, contraindicated, or not tolerated:
      - i. Stool softener (e.g. docusate sodium); OR
      - ii. Osmotic agent (e.g. polyethylene glycol); OR
      - iii. Stimulant laxative (e.g. sennoside); AND
    - 2. If the request is for methylnaltrexone bromide (Relistor):
      - Treatment with all of the following has been ineffective, contraindicated, or not tolerated:
        - a. naloxegol (Movantik); AND



- b. naldemedine (Symproic)
- II. Methylnaltrexone (Relistor), naldemedine (Symproic) and naloxegol (Movantik) are considered investigational when used for all other conditions, including but not limited to:
  - A. Constipation not induced by opioids
  - B. Post-operative ileus

#### **Renewal Evaluation**

- I. Member has received a previous prior authorization approval for this agent through this health plan; **AND**
- II. Member is not continuing therapy based off being established on therapy through samples, manufacturer coupons, or otherwise; **AND**
- III. Initial policy criteria must be met for the member to qualify for renewal evaluation through this health plan; **AND**
- IV. Member is continuing to receive chronic opioids; AND
- V. Member has shown an improvement in the number of bowel movements they are having

- I. The American Gastroenterological Association (AGA) guidelines recommend the use of naloxegol (Movantik) and naldemedine (Symproic) for laxative-resistant patients with OIC. Methylnaltrexone bromide (Relistor) was given a conditional recommendation for laxative-resistant patients with OIC as the evidence was considered low quality. The AGA did not make a recommendation for lubriprostone (Amitiza®) as the evidence was low quality and inconsistent, with one trial not showing any statistical difference from placebo.
- II. Methylnaltrexone bromide (Relistor) was studied in four trials compared against placebo. Patients were not on any background therapies in studies one and two. Studies four and five allowed patients to continue on their regular laxative regimen. The evidence is considered low quality with some studies having high rates of dropout and endpoints evaluated in studies four and five having unknown clinical benefit for patients.
  - Study one and two were randomized, double-blind, placebo-controlled trials evaluating 713 patients with OIC and chronic non-cancer pain. Methylnaltrexone bromide (Relistor) tablets and injection demonstrated a statistically significant response for proportion of responders compared to placebo. The percent difference was 13% (CI 3%, 23%) for study one and 20% (CI 10%, 31%) for study two.
  - Study three was a long-term, open-label, uncontrolled trial looking at 1,034 patients with OIC and chronic non-cancer pain. Safety was the primary endpoint with the most common adverse events being abdominal pain, diarrhea, nausea, and psychiatric disorders. The mean change in bowel movements from baseline was 1.5 bowel movements per week (p<0.001).
  - Study four and five were double-blind, placebo-controlled trials evaluating 287
    patients with OIC and advanced illness (patients receiving palliative opioid therapy).
    Methylnaltrexone bromide (Relistor) injection demonstrated a statistically



- significant improvement in the proportion of patients with a rescue-free laxation within four hours of study medication compared to placebo. Results from study four were 62%, 58%, 14% (p<0.0001) for the 0.15 mg/kg dose, 0.3 mg/kg dose, and placebo, respectively, and study five results were 48% and 16% (p<0.0001) for methylnaltrexone bromide (Relistor) and placebo, respectively.
- III. Naloxegol (Movantik) was studied in two randomized, double-blind, placebo-controlled trials in patients with OIC and chronic non-cancer pain. The primary endpoint for both studies evaluated response to therapy defined as ≥3 spontaneous bowel movements (SBMs) per week and a change from baseline of ≥1 SBM per week for at least nine out of the 12 study weeks and three out of the last four study weeks.
  - Study one and two evaluated 1,352 patients comparing 12.5 mg and 25 mg of naloxegol (Movantik) against placebo. There was a statistically significant difference for both strengths compared to placebo in study one and only the 25 mg strength in study two. A treatment difference of 11.4% (2.4%, 20.4%) and 15% (5.9%, 24%) for 12.5 mg and 25 mg, respectively, was seen in study one and 10.3% (1.7%, 18.9%) in study two.
- IV. Naldemedine (Symproic) was studied in four randomized, double-blind, placebo-controlled trials looking at patients with OIC and chronic non-cancer pain. The primary endpoint for both studies evaluated response to therapy defined as ≥3 SBMs per week and a change from baseline of ≥1 SBM per week for at least nine out of the 12 study weeks and three out of the last four study weeks.
  - Study one and two were 12 week trials evaluating 1,080 patients comparing 0.2 mg of naldemedine (Symproic) against placebo. There was a statistically significant difference for naldemedine (Symproic) compared to placebo with a treatment difference of 13% (CI 5%, 21%) for study one and 19% (CI 11%, 27%) for study two.
  - Study three was a 52 week trial evaluating 1246 patients comparing 0.2 mg of naldemedine (Symproic) against placebo. The primary outcome measured was treatment emergent adverse events which did not have any difference between treatment arms. There was sustained improvement in bowel movement frequency for naldemedine (Symproic) compared to placebo ~3.5 vs ~2.5, respectively (p<0.0001).</li>
  - Naldemedine (Symproic) was compared against placebo in a two week, randomized, double-blind, placebo-controlled trial with an open-label 12 week extension evaluating 193 patients with active cancer. Naldemedine (Symproic) had a statistically significant difference over placebo for the primary endpoint of proportion of SBM responders with a treatment difference of 36.8% (CI 23.7%, 49.9%).

### **Investigational or Not Medically Necessary Uses**

- I. These therapies have not been studied in the following conditions:
  - A. Constipation not induced by opioids
  - B. Post-operative Ileus



#### References

- 1. Relistor [Prescribing Information]. Bridgewater, NJ: Salix Pharmaceuticals, Inc. November 2018.
- 2. Movantik [Prescribing Information]. Wilmington, DE: AstraZeneca Pharmaceuticals. May 2019.
- 3. Symproic [Prescribing Information]. Raleigh, NC: BioDelivery Sciences International, Inc. April 2019.
- 4. Uptodate, Inc. Prevention and management of side effects in patients receiving opioids for chronic pain [database online]. Waltham, MA. Updated 11/11/19. Available at: http://www.uptodate.com/home/index.html. [Accessed 11/19/19].
- Crockett SD, Greer KB, Heidelbaugh JJ, Falck-Ytter Y, Hanson BJ, Sultan S. American Gastroenterological Association Institute Guideline on the Medical Management of Opioid-Induced Constipation. *Gastroenterology*. 2019;156(1):218-226.
- 6. Webster LR, Michna E, Khan A, Israel RJ, Harper JR. Long-Term Safety and Efficacy of Subcutaneous Methylnaltrexone in Patients with Opioid-Induced Constipation and Chronic Noncancer Pain: A Phase 3, Open-Label Trial. *Pain Med*. 2017;18(8):1496-1504.
- 7. Webster LR, Nalamachu S, Morlion B, et al. Long-term use of naldemedine in the treatment of opioid-induced constipation in patients with chronic noncancer pain: a randomized, double-blind, placebo-controlled phase 3 study. *Pain*. 2018;159(5):987-994.
- 8. Katakami N, Harada T, Murata T, et al. Randomized Phase III and Extension Studies of Naldemedine in Patients With Opioid-Induced Constipation and Cancer. *J Clin Oncol.* 2017;35(34):3859-3866.

Action and Summary of Changes	Date			
Updated criteria for Movantik and Symproic from requiring trial and failure of two OTC alternatives to one				
Transitioned criteria to policy: removed required trial and failure of lubiprostone (Amitiza) for all agents				
	01/2018;			
Previous Reviews	02/2018;			
	03/2018			



# Oral Iron Chelating Agents UMP POLICY



Policy Type: PA/SP Pharmacy Coverage Policy: UMP017

# **Description**

Deferasirox (Exjade, Jadenu), and deferiprone (Ferriprox) are orally administered iron chelating agents.

# **Length of Authorization**

Initial: Three monthsRenewal: 12 months

# **Quantity limits**

<b>Product Name</b>	Dosage Form	Indication	Quantity Limit		
	125 mg tablet for				
deferasirox	suspension		Non-transfusion		
(generic	250 mg tablet for	Hemosiderosis (chronic iron	thalassemia syndrome:		
Exjade)	suspension	overload) – non-transfusion	Monthly quantity to		
	500 mg tablet for	related thalassemia	allow for a maximum of		
	suspension 125 mg tablet for	syndrome	20 mg/kg per day		
	suspension	Hemosiderosis (chronic iron	Setting of transfusions:		
deferasirox	250 mg tablet for	overload) – transfusion	Monthly quantity to		
(Exjade)	suspension	thalassemia	allow for a maximum of		
	500 mg tablet for		40 mg/kg per day		
	suspension				
	90 mg tablet				
	180 mg tablet				
deferasirox	360 mg tablet				
(generic Jadenu)	90 mg granule		Non-transfusion		
,	180 mg granule	Hemosiderosis (chronic iron overload) – non-transfusion	thalassemia syndrome:  Monthly quantity to		
	360 mg granule	related thalassemia	allow for a maximum of		
	90 mg tablet	syndrome	14 mg/kg per day		
	180 mg tablet	thalassemia allow for a max	Setting of transfusions:		
	360 mg tablet		Monthly quantity to		
deferasirox (Jadenu)	90 mg granule (sprinkle)		allow for a maximum of 28 mg/kg per day		
	180 mg granule (sprinkle)				
	360 mg granule (sprinkle)				
	500 mg tablet	Hemosiderosis			



deferiprone (generic Ferriprox)	1000 mg tablet	(chronic iron overload) – transfusion thalassemia and transfusions related to sickle	
deferiprone (Ferriprox)	100 mg/1 mL solution 80 mg/1mL solution	cell disease or other anemias	Monthly quantity to allow for a maximum of 99 mg/kg per day
( -   - ,	500 mg tablet		
	1000 mg tablet		

#### **Initial Evaluation**

- I. **Deferasirox (Exjade, Jadenu), and deferiprone (Ferriprox)** may be considered medically necessary when the following criteria below are met:
  - A. Prescribed by, or in consultation with, a specialist (e.g., hematologist); AND
  - B. Documentation of the members weight that has been measured in the past three months; **AND**
  - C. A diagnosis of one of the following:
    - Chronic iron overload due to <u>non-transfusion</u> dependent thalassemia (NTDT) syndromes; AND
      - i. Member is ten years of age or older; AND
      - ii. Documentation of a liver iron (Fe) concentration (LIC) of at least 5 mg per gram of dry weight; **AND**
      - iii. Documentation serum ferritin levels are greater than 300 mcg/L; AND
      - iv. Generic deferasirox (generic for Exjade OR Jadenu) has been prescribed;OR
        - a. Brand Exjade or Jadenu is prescribed and <u>both</u> generic deferasirox (generic for Exjade) AND deferasirox (generic for Jadenu) have been ineffective or contraindicated (disliking taste of the tablet suspension is not considered for inefficacy or contraindication) (Please note: deferiprone [Ferriprox] is not FDA-approved for this indication); OR
    - 2. Chronic iron overload due to blood transfusions; AND
      - i. Member is two years of age or older and brand or generic deferasirox (Exjade) or deferasirox (Jadenu) are prescribed; OR
        - a. Member is eight years of age or older and deferiprone (Ferriprox) tablets are prescribed; OR
        - b. Member is three years of age or older and deferiprone (Ferriprox) solution is prescribed; **AND**
      - Documentation is provided that the member has received transfusions that have resulted in consistent serum ferritin level greater than 1000 mcg/L; OR



- a. Documentation is provided that the member has received transfusions that have resulted in liver iron concentration (LIC)
   ≥5mg/g dry weight (dw); AND
- iii. Generic deferasirox (generic for Exjade OR Jadenu) has been prescribed;
  OR
  - a. Brand Exjade, Jadenu, or generic deferiprone (Ferriprox) is prescribed and <u>both</u> generic deferasirox (generic for Exjade) AND deferasirox (generic for Jadenu) have been ineffective or contraindicated (disliking taste of the tablet suspension is not considered for inefficacy or contraindication)
  - Brand Ferriprox is prescribed and <u>both</u> generic deferasirox (generic for Exjade) AND deferasirox (generic for Jadenu) AND generic deferiprone have been ineffective or contraindicated (disliking taste of the tablet suspension is not considered for inefficacy or contraindication)
- II. Deferasirox (Exjade), deferasirox (Jadenu) and deferiprone (Ferriprox) are considered <u>not</u> <u>medically necessary</u> when criteria above are not met and/or when used for:
  - A. Plasmodium falciparum parasitemia
- III. Deferasirox (Exjade), deferasirox (Jadenu) and deferiprone (Ferriprox) are considered investigational when used for all other conditions, including but not limited to:
  - A. Hereditary hemochromatosis
  - B. Porphyria cutanea tarda

#### **Renewal Evaluation**

- I. Member has received a previous prior authorization approval for this agent through this health plan or has been established on therapy from a previous health plan; **AND**
- II. Member is not continuing therapy based off being established on therapy through samples, manufacturer coupons, or otherwise. If they have, initial policy criteria must be met for the member to qualify for renewal evaluation through this health plan; **AND**
- III. Documentation of the member's weight, measured in the past three months; AND
  - A. Chronic iron overload due to non-transfusion dependent thalassemia syndromes; AND
    - 1. Documentation of a serum ferritin levels are greater than 300 mcg/L; AND
    - 2. Generic deferasirox (generic for Exjade OR Jadenu) has been prescribed; OR
      - i. Brand Exjade or Jadenu is prescribed and <u>both</u> generic deferasirox (generic for Exjade) AND generic deferasirox (generic for Jadenu) have been ineffective or contraindicated (disliking taste of the tablet suspension is not considered for inefficacy or contraindication) (deferiprone [Ferriprox] is not FDA-approved for this indication); **AND**
    - 3. A response to treatment, defined by a decline in serum ferritin level OR liver iron concentration (LIC), has been documented; **OR**

Washington State Rx Services is administered by **MO** 

- B. Chronic iron overload due to blood transfusions; AND
  - a. Documentation that the member is continuing to receive transfusions resulting in serum ferritin levels consistently greater than 500 mcg/L; **AND**
  - b. Generic deferasirox (generic for Exjade OR Jadenu) has been prescribed; **OR** 
    - Brand Exjade, Jadenu, or generic deferiprone (Ferriprox) is prescribed and <u>both</u> generic deferasirox (generic for Exjade) AND generic deferasirox (generic for Jadenu) have been ineffective or contraindicated (disliking taste of the tablet suspension is not considered for inefficacy or contraindication); OR
    - ii. Brand Ferriprox is prescribed and both generic deferasirox (generic for Exjade) AND deferasirox (generic for Jadenu) AND generic deferiprone have been ineffective or contraindicated (disliking taste of the tablet suspension is not considered for inefficacy or contraindication); AND
  - c. A response to treatment, defined by a decline in serum ferritin level OR liver iron concentration (LIC), has been documented

- I. The agents listed in this policy are iron chelating agents indicated for chronic iron overload but have not been shown to improve survival or disease-related symptoms. Of note, the products are not interchangeable on a dose basis. Deferiprone (Ferriprox) is an iron chelator indicated only for transfusional iron overload in patients with thalassemia, sickle cell disease, or other anemias. Although deferiprone (Ferriprox) was previously reserved for use when other chelation therapy had been inadequate, labeling has been updated to no longer require use of other chelation therapy prior to therapy with deferiprone (Ferriprox). Deferasirox (Exjade, Jadenu) remains the most cost-effective therapy in this class; the requirement of trial and failure of therapy with deferasirox (Exjade, Jadenu) prior to coverage of deferiprone (Ferriprox) has been maintained in this policy.
- II. Per the package inserts for the medications listed in this policy, doses are based on weight. Safety and efficacy of the medications have been studied for FDA-approved weight-based doses. Doses escalation beyond these limits has not been evaluated.
- III. Clinical trials evaluated deferasirox (Exjade) and deferasirox (Jadenu) in patients 10 years of age or older for chronic iron overload due to non-transfusion dependent thalassemias, and for two years of age an older for iron overload due to blood transfusions. Deferiprone (Ferriprox) has not been adequately evaluated for safety and efficacy in patients younger than eight years of age for the tablet formulation and three years of age for the solution formulation.
- IV. Chronic iron overload due to <u>non-transfusion</u> dependent thalassemia (NTDT) syndromes
  - For iron overload not due to transfusion, deferasirox (Exjade) and deferasirox (Jadenu) were studied in patients with an LIC of at least 5 mg of iron per dry weight and a serum ferritin greater than 300 mcg/L. Levels of serum ferritin below 300 mcg/L are considered within normal range and would not meet medical necessity for dosing of iron overload treatment products.
- V. Chronic iron overload due to blood transfusions



- Although deferasirox (Exjade, Jadenu) has not been approved in chronic iron overload in patients with sickle cell disease specifically, there is evidence of clinical benefit in this indication. Deferasirox (Exjade, Jadenu) was studied in one phase 2, randomized, open-label trial in comparison to deferoxamine in 195 patients age two and older with sickle cell disease and transfusional hemosiderosis. At end of study, the mean change in LIC in the per protocol-1 (PP-1) population, which consisted of patients who had at least 1 post-baseline LIC assessment, was -1.3 mg Fe/g dry weight for patients receiving deferasirox tablets for oral suspension (n = 113) and -0.7 mg Fe/g dry weight for patients receiving deferoxamine (n = 54).
- For iron overload due to transfusion in patients with sickle cell disease and other anemias, deferiprone (Ferriprox) was studied in one randomized, controlled, open-label, non-inferiority trial against deferoxamine in 228 patients age two and older. The primary endpoints were change from baseline in liver iron concentration (LIC) at 12 months; the non-inferiority criteria was met with a mean decrease from baseline in LIC of 4.04 ± 0.48 mg/g dw (deferiprone) vs. 4.45 ± 0.57 mg/g dw (deferoxamine). Adverse drug reactions (ADRs) observed during the clinical trial were consistent with those already seen in the thalassemia population. The rates of agranulocytosis were also comparable to those seen in patients with thalassemia; no new safety signals or concerns were noted.
- VI. For transfusion related iron overload, patient with a serum ferritin level greater than or equal to 1000 mcg/L or a liver iron concentration of 3 to 5 mg/g dry weight (dw), or higher, will be considered for iron overload products. Upon renewal, patients with a serum ferritin level below 500 mcg/L will have therapy temporarily discontinued.
- VII. As of December 2019, AB-rated generics for Exjade and Jadenu tablets were available on the market.
- VIII. As of February 2021, AB-rated generics for Ferriprox 500mg tablets were available on the market. All other strengths and dosage forms remain available in the Brand formulation only.

#### **Investigational or Not Medically Necessary Uses**

- I. Plasmodium falciparum parasitemia
  - A. In a prospective, double-blind, placebo-controlled trial, deferiprone was found to be clinically ineffective against plasmodium falciparum parasitemia.
- II. Hereditary hemochromatosis and porphyria cutanea tarda
  - A. Clinical trials are investigating iron overload agents in these settings.

### **References**

- 1. Exjade [Prescribing Information]. East Hanover, NJ: Novartis Pharmaceuticals Corporation. May, 2018.
- 2. Jadenu [Prescribing Information]. East Hanover, NJ: Novartis Pharmaceuticals Corporation. May, 2018.
- 3. Ferriprox [Prescribing Information]. Toronto, Ontario, Canada. Apotex Inc. April, 2021.
- 4. Cohen AR, Glimm E, Porter JB. Effect of transfusional iron intake on response to chelation therapy in beta-thalassemia major. Blood. 2008;111(2):583-7.

- 5. Taher AT, Porter JB, Viprakasit V, et al. Deferasirox demonstrates a dose-dependent reduction in liver iron concentration and consistent efficacy across subgroups of non-transfusion-dependent thalassemia patients. Am J Hematol. 2013;88(6):503-6.
- 6. Vichinsky E, Onyekwere O, Porter J, et al. A randomised comparison of deferasirox versus deferoxamine for the treatment of transfusional iron overload in sickle cell disease. Br J Haematol. 2007;136(3):501-8.
- 7. Tricta F, Uetrecht J, Galanello R, et al. Deferiprone-induced agranulocytosis: 20 years of clinical observations. Am J Hematol. 2016;91(10):1026-31.
- 8. Elalfy M, et al. Deferiprone versus deferoxamine for transfusion-dependent anemias (FIRST study). Chiesi [unpublished].
- 9. Elafly M, et al. Long-term efficacy and safety of deferiprone for patients with sickle cell disease or other anemias (FIRST-EXT study). Chiesi [unpublished].

Action and Summary of Changes	Date
Added 1000mg strength of deferiprone (generic Ferriprox)	02/2022
Addition of generic deferasirox oral granules and generic deferiprone tablets to policy; requirement to have trial and failure or contraindication to both generic Exjade and Jadenu for prior to payment consideration of generic deferiprone, and generic Exjade and Jadenu AND generic deferiprone prior to payment consideration for brand Ferriprox. Criteria updated regarding the following: age for use of deferiprone tablets (8 years old) and deferiprone solution (3 years old), addition of LIC as baseline and renewal measurement for transfusional iron overload. Update to supporting evidence.	09/2021
Addition of generic Jadenu and new strength of deferiprone to the policy, with requirement to have trial and failure or contraindication, to both generic Exjade and Jadenu prior to payment consideration for brand products of this policy.	12/2019
Iron chelating agent policies combined, criteria added regarding the following: weight documentation, ferritin level documentation, addition of a policy to Jadenu, specialist prescribing, additional of generic deferasirox (Exjade) tablet for oral suspension and step through this product. Transition to policy format.	05/2019
Criteria created	08/2013



# ospemifene (Osphena®)



Policy Type: PA

Pharmacy Coverage Policy: UMP045

# **Description**

Ospemifene (Osphena) is an orally administered estrogen agonist and antagonist.

# **Length of Authorization**

Initial: 12 monthsRenewal: 12 months

# **Quantity limits**

<b>Product Name</b>	Indication	Dosage Form	Quantity Limit
ospemifene (Osphena)	Moderate to severe dyspareunia due to vulvar and vaginal atrophy associated with menopause; Moderate to severe vaginal dryness due to vulvar and vaginal atrophy associated with menopause	60 mg tablets	30 tablets/30 days

#### **Initial Evaluation**

- I. **Ospemifene (Osphena)** may be considered medically necessary when the following criteria below are met:
  - A. A diagnosis of moderate to severe vaginal dryness; AND
    - 1. Member is being treated for vaginal dryness as a symptom of vulvar and vaginal atrophy, due to menopause; **AND**
    - 2. Treatment with the following has been ineffective, contraindicated, or not tolerated:
      - i. One systemic hormone replacement therapy (e.g., estradiol oral tablets, estradiol patch, estradiol injection); **AND**
      - ii. One vaginal hormone replacement therapy (e.g., Estring, generic estradiol cream)
- II. Ospemifene (Osphena) is an excluded medication when the following criteria below are met:
  - **A.** A diagnosis of **moderate to severe dyspareunia** (difficult or painful sexual intercourse) as a symptom of vulvar and vaginal atrophy, due to menopause

#### **Renewal Evaluation**

I. Member has received a previous prior authorization approval for this agent through this health plan or has been established on therapy from a previous health plan; **AND** 



- II. Member is not continuing therapy based off being established on therapy through samples, manufacturer coupons, or otherwise. If they have, initial policy criteria must be met for the member to qualify for renewal evaluation through this health plan; **AND**
- III. Request is for a diagnosis of moderate to severe vaginal dryness; AND
- IV. Member has exhibited improvement or stability of disease symptoms [e.g., decreased genital dryness, burning, irritation, urinary symptoms of urgency, dysuria, and recurrent UTIs]

- I. Genitourinary syndrome of menopause (GSM) is defined as a collection of symptoms and signs caused by hypoestrogenic changes to the labia majora/minora, clitoris, vestibule/introitus, vagina, urethra, and bladder that occur in menopausal patients. The term GSM was introduced by the International Society for the Study of Women's Sexual Health and the North American Menopause Society in 2014 and replaced the term vaginal atrophy (other terms include vulvovaginal atrophy, urogenital atrophy, or atrophic vaginitis).
- II. Vaginal atrophy is a direct consequence of the hypoestrogenic state associated with menopause resulting in anatomic and physiologic changes in the genitourinary tract. The North American Menopause Society estimates that 10–40% of menopausal women will experience one or more symptoms of vaginal atrophy. Vaginal atrophy causes bothersome vaginal symptoms commonly associated with menopause including, vaginal or vulvar dryness, discharge, itching, and dyspareunia. A loss of superficial epithelial cells in the genitourinary tract causes thinning of tissue. Loss of vaginal rugae and elasticity occur with a narrowing and shortening of the vagina. Epithelial tissues are more fragile and may tear, leading to bleeding and fissures. There also is a loss of subcutaneous fat in the labia majora. These changes result in narrowing of the introitus, fusion of the labia minora, and shrinking of the clitoral prepuce and urethra. Vaginal pH becomes more alkaline, which may alter the vaginal flora and increase the risk of urogenital infection.
- III. American College of Obstetricians and Gynecologist (ACOG) stated in their Clinical Guidelines on Management of Menopausal Symptoms that vaginal symptoms (e.g., dyspareunia, vaginal or vulvar dryness, discharge, itching) are best treated with systemic or topical hormone therapy. These guidelines recommend both systemic and vaginal/local estrogen preparations.
- IV. The 2022 hormone therapy position statement of The North American Menopause Society attest hormone therapy remains the most effective treatment for vasomotor symptoms (VMS) and the genitourinary syndrome of menopause and has been shown to prevent bone loss and fracture. The risks of hormone therapy differ depending on type, dose, duration of use, route of administration, timing of initiation, and whether a progestogen is used. Treatment should be individualized using the best available evidence to maximize benefits and minimize risks, with periodic reevaluation of the benefits and risks of continuing therapy. For bothersome genitourinary syndrome of menopause symptoms not relieved with over-the-counter therapies in women without indications for use of systemic hormone therapy, low-dose vaginal estrogen therapy or other therapies (eg, vaginal dehydroepiandrosterone or oral ospemifene) are recommended.
- V. Dyspareunia is defined as difficult or painful sexual intercourse. Ospemifene (Osphena) for dyspareunia, a form of sexual dysfunction is in a category of medications that are not covered

under the prescription benefit. Drugs used for sexual dysfunction are excluded from coverage. Please reference the member handbook/certificate of coverage for further information regarding this denial.

#### References

- 1. Oregon Insurance Division Bulletin INS 2014-1 Mental Health Parity.
- 2. Diagnostic and Statistical Manual of Mental Disorders (DSM) Versions IV-TR and V.
- 3. Osphena [prescribing information]. Shionogi Inc.: Florham Park, NJ; January 2019
- 4. Gracia C. The American College of Obstetricians and Gynecologist Clinical Guidelines on Management of Menopausal Symptoms. Am Fam Physician. 2014; 90(5):338-340.
- 5. The 2022 Hormone Therapy Position Statement of The North American Menopause Society" Advisory Panel. The 2022 hormone therapy position statement of The North American Menopause Society. Menopause. 2022;29(7):767-794.

#### **Related Policies**

Currently there are no related policies.

Action and Summary of Changes	Date
Updated supporting evidence to reflect new guideline updates from the 2022 hormone therapy position statement of the North American Menopause Society. Updated quantity limit table and renewal criteria to standard formatting.	07/2023
Updated policy to remove coverage in the setting of dyspareunia as this is an excluded benefit.	09/2019
Converted criteria to the new policy format. Added newly FDA approved indication of moderate to severe vaginal dryness due to vulvar and vaginal atrophy associated with menopause. The route for approval in the setting of vaginal dryness follows the ACOG Clinical Guidelines.	03/2019



# oteseconazole (Vivjoa™)



Policy Type: PA/SP Pharmacy Coverage Policy: UMP261

# **Description**

Oteseconazole (Vivjoa) is an orally administered azole antifungal.

# **Length of Authorization**

• Initial: Three months

Renewal: Cannot be renewed

# **Quantity Limits**

<b>Product Name</b>	Indication	Dosage Form	<b>Quantity Limit</b>
oteseconazole (Vivjoa)	Recurrent vulvovaginal candidiasis (RVVC) in females of non-reproductive potential	150mg capsules	18 capsules/84 days

#### **Initial Evaluation**

- I. Oteseconazole (Vivjoa) may be considered medically necessary when the following criteria are met:
  - A. Member is 18 years of age or older; AND
  - B. A diagnosis of recurrent vulvovaginal candidiasis (RVVC) when the following are met:
    - Member has a history of three or more acute vulvovaginal candidiasis (VVC) episodes within the last 12 months; AND
    - Member is currently experiencing signs and symptoms consistent with an acute episode of VVC (e.g., vulvovaginal pain, pruritis or irritation, abnormal vaginal discharge, etc.); AND
    - 3. Diagnosis of acute VVC has been confirmed by positive KOH or culture; AND
    - 4. Member is of non-reproductive potential, defined as one of the following:
      - i. Postmenopausal; OR
      - ii. Member has undergone surgical sterilization (e.g., history of tubal ligation, bilateral salpingo-oophorectomy, or hysterectomy); **OR**
      - iii. Other means of permanent infertility (documentation is verified by a clinical pharmacist at the health plan); **AND**
    - Member has been treated with weekly oral fluconazole for a period of 6 months;
      OR
      - i. Treatment with fluconazole is not tolerated or contraindicated; **OR**
      - ii. Antifungal susceptibility testing has been conducted and confirms fluconazole resistance; **OR**
      - iii. Member has experienced a recurrence during or following maintenance therapy with fluconazole



- II. Oteseconazole (Vivjoa) is considered <u>investigational</u> when used for all other conditions, including but not limited to:
  - A. Acute vulvovaginal candidiasis
  - B. Onychomycosis or other nail fungal infections
  - C. Tinea pedis
  - D. Systemic fungal infections

#### **Renewal Evaluation**

I. See initial evaluation

- I. Oteseconazole (Vivjoa) is an oral azole antifungal that has been FDA-approved to reduce the incidence of recurrent vulvovaginal candidiasis (RVVC). Oteseconazole (Vivjoa) was studied in three Phase 3, randomized, double-blind, placebo-controlled pivotal trials: two VIOLET studies and one ultraVIOLET study. The trial population consisted of a total of 875 post-menarchal females aged 12 years and older who had a diagnosis of RVVC, defined as at least three prior episodes of acute VVC in the past 12 months.
- II. The VIOLET trials consisted of an induction phase with fluconazole 150mg on days one, four, and seven. On day 14 participants were assessed for infection clearance; only participants who had cleared their initial infection were then randomized to receive oteseconazole (Vivjoa) or placebo for the maintenance period. The dosing of oteseconazole (Vivjoa) during the maintenance period was 150mg once daily for one week, followed by 150mg weekly for 11 weeks. The primary efficacy endpoint for both VIOLET trials was the proportion of patients with one or more culture verified acute VVC episodes during the maintenance phase of the study.
- III. In ultraVIOLET, participants were randomized prior to the induction phase to receive oteseconazole (Vivjoa) or fluconazole/placebo. In the oteseconazole (Vivjoa) group, participants received 600mg on day one and 450mg on day two for induction therapy, then oteseconazole (Vivjoa) weekly for 11 weeks starting on day 14 for maintenance therapy. In the fluconazole/placebo group, participants received fluconazole 150mg on days one, four, and seven for induction therapy, then placebo weekly for 11 weeks starting on day 14 for maintenance therapy. Results below:

	Trial 1 (VIOLET)		Trial 2 (VI	DLET)	Trial 3 (ultra	VIOLET)
	OTE	PBO	OTE	PBO	OTE	FLU/PBO
	N = 217	N = 109	N = 218	N = 108	N = 218	N = 108
Induction regimen	FLU		FLU		OTE	FLU
Maintenance regimen	OTE 150mg QD x7 days, then QW x11 weeks	РВО	OTE 150mg QD x7 days, then QW x11 weeks	РВО	OTE 150mg QW x11 weeks	РВО
Proportion of patients with ≥1 culture-verified acute VVC episode (Day 1 – week 48)*	6.7%	42.8%	3.9%	39.4%	10.3%	42.9%
Proportion of patients with ≥1 culture-verified	27.3%	50.8%	21.3%	49.7%	43.5%	59.0%

acute VVC episode or received VVC medication (Day 1 – week 48)*						
FLU = fluconazole 150mg on days 1, 4, and 7; PBO = matching placebo; OTE = oteseconazole *All results were statistically significant in favor of oteseconazole						

- IV. Although the trial was designed to allow providers to treat participants with fluconazole for episodes of recurrence, other VVC medications were used during the trial to treat suspected acute VVC infections. The investigators did not initially consider all instances where participants used other VVC medications as incidence of recurrence. A post-hoc sensitivity analysis conducted by the FDA considered the use of other VVC medications as recurrence shows a slightly different efficacy profile, and results are reported in the second endpoint in the table above. Although the post-hoc analysis cannot formally be considered for statistical significance, this shows a more realistic efficacy profile that remains clinically meaningful.
- V. The most commonly reported adverse events consisting of headache (7.4%) and nausea (3.6%). Although the clinical trials included participants who were of reproductive potential, oteseconazole (Vivjoa) is contraindicated in females of reproductive potential and in pregnant and lactating women due to embryo-fetal toxicity risks, including ocular abnormalities based on data from animal trials, that cannot be adequately mitigated given the drug exposure window of approximately 690 days.
- VI. The FDA label defines 'non-reproductive potential' as follows: persons who are biological females who are postmenopausal or have another reason for permanent infertility (e.g., tubal ligation, hysterectomy, salpingo-oophorectomy). Although contraception is highly effective at preventing pregnancy, there is always a chance of contraceptive failure with any contraceptive method. Additionally, because the effects of contraception are reversible, use of various contraceptive methods, including abstinence, are not considered 'permanent infertility'.
- VII. Although the pivotal clinical trials enrolled post-menarchal patients aged 12 years and older, the majority of participants were between age 18 and 34 years and only two total patients under age 18 years participated. Due to the small population size, the true safety and efficacy profile of oteseconazole (Vivjoa) has not been established in patients under the age of 18 years.
- VIII. Clinical guidelines, including those published by the Centers for Disease Control and Prevention (CDC) and Infectious Disease Society of America (IDSA), indicate that diagnosis of VVC can typically be made via the presentation of infection signs/symptoms: pruritis, irritation, vaginal soreness, external dysuria, and dyspareunia accompanied by signs of vulvar edema, erythema, excoriation, fissures and white, thick, curd-like vaginal discharge. For complicated VVC and RVVC, diagnosis should be confirmed with a wet-mount preparation with use of saline and 10% potassium hydroxide (KOH). If KOH is negative, a culture for *Candida* should be obtained.
- IX. RVVC is usually defined as having at least three episodes of acute VVC within one year and are typically caused by azole-susceptible *C. albicans*. Clinical guidelines recommend beginning treatment with induction therapy with a 10-to-14-day course of a topical azole or oral fluconazole, followed by maintenance therapy with fluconazole 150mg once weekly for six months. If oral fluconazole is not feasible, topical clotrimazole (200mg cream twice weekly or 500mg vaginal suppository once weekly) or other intermittent oral or topical antifungal treatment is recommended. After cessation of maintenance therapy, IDSA approximates a 40-50% recurrence rate. Oteseconazole (Vivjoa) may be considered medically necessary if oral fluconazole has been not tolerated, is contraindicated, fluconazole resistance is confirmed, or if

- members experience recurrence of acute VVC symptoms anytime during or after maintenance therapy with fluconazole.
- X. According to results of an extension trial reported by the manufacturer, 85% of participants who completed the maintenance regimen with oteseconazole (Vivjoa) did not experience a recurrent episode for up to 96 weeks (approximately two years). However, rates of recurrence beyond two years or safety and efficacy of retreatment with oteseconazole (Vivjoa) has not been established. Due to lack of adequate safety and efficacy data to establish an appropriate timeline for retreatment, renewal requests will be evaluated against initial policy criteria.

# **Investigational or Not Medically Necessary Uses**

- I. Oteseconazole (Vivjoa) has not been FDA-approved, or sufficiently studied for safety and efficacy for the conditions or settings listed below:
  - A. Acute vulvovaginal candidiasis
    - i. One Phase 2, randomized, double-blind, active-controlled, parallel-group, dose-ranging trial evaluated oteseconazole (Vivjoa) at various doses (300mg once daily, 600mg daily or 600mg twice daily) for three days against a single dose of fluconazole 150mg in the setting of acute VVC. The primary endpoint was the proportion of participants with therapeutic cure at the test-of-care (TOC) day 28 visit. This study was not appropriately powered for statistical analysis and statistical significance could not be evaluated. However, the nominal data indicate that no difference in therapeutic cure was identified between any of the oteseconazole (Vivjoa) groups and the fluconazole group.
  - B. Onychomycosis or other nail fungal infections
  - C. Tinea pedis
  - D. Systemic fungal infections

#### References

- 1. Brand SR, Sobel JD, Nyirjesy P, et al. A Randomized Phase 2 Study of VT-1161 for the Treatment of Acute Vulvovaginal Candidiasis. Clinical Infectious Diseases. 2021;73(7):e1518-24.
- Sobel JD, Nyirjesy P.Oteseconazole: an advance in treatment of recurrent vulvovaginal candidiasis. Future Microbiol. (2021) 16(18), 1453-1461.
- 3. New Drug Review: oteseconazole (Vivjoa). IPD Analytics. May 2022.
- 4. Centers for Disease Control and Prevention (CDC). 2015 Sexually Transmitted Diseases Treatment Guideline: Vulvovaginal candidiasis. Accessed July 19, 2021.
- 5. Pappas PG, et al. Clinical Practice Guideline for the Management of Candidiasis: 2016 Update by the Infectious Diseases Society of America. Clinical Infectious Diseases. 2016;62(4):e1-50.
- 6. Vivjoa [Prescribing Information]. Mycovia Pharmaceuticals: Durham, NC. April 2022.
- 7. Kotch LE. Integrated Review Application number: 211288Orig1s000. Center for Drug Evaluation and Research. August 26, 2021.

Action and Summary of Changes	Date
Updated wording to reflect standard policy language; Added criteria for fluconazole resistance	03/2023
Policy created	08/2022



# oxymetazoline (Upneeq™)



Policy Type: PA

Pharmacy Coverage Policy: UMP206

# **Description**

Oxymetazoline (Upneeq) is an alpha-adrenergic receptor agonist ophthalmic solution.

# **Length of Authorization**

Initial: Three monthsRenewal: 12 months

# **Quantity Limits**

Product Name	Dosage Form	Indication	Quantity Limit
oxymetazoline	0.1% solution	aponeurotic acquired	30 dropperettes/30
(Upneeq)	dropperette	blepharoptosis	days

#### **Initial Evaluation**

- I. Oxymetazoline (Upneeq) may be considered medically necessary when the following criteria are met:
  - A. Member is 18 years of age or older; AND
  - B. Medication is prescribed by, or in consultation with, an ophthalmologist; AND
  - C. A diagnosis of **aponeurotic acquired blepharoptosis** (i.e., not being used in mechanical blepharoptosis, Horner syndrome, myasthenia gravis) when the following are met:
    - 1. Provider attestation of <u>ALL</u> of the following:
      - Member has functional impairment in activities of daily living due to blepharoptosis; AND
      - ii. The superior visual field is less than 20 degrees when untapped; AND
      - iii. There is at least a 20-degree improvement when taped; AND
      - iv. There is a marginal reflex distance (MRD)-1 of 2.0 mm or less
- II. Oxymetazoline (Upneeq) is considered <u>investigational</u> when used for all other conditions, including but <u>not limited to</u>:
  - A. Non aponeurotic blepharoptosis

#### **Renewal Evaluation**

- I. Member has received a previous prior authorization approval for this agent through this health plan; **AND**
- II. Member is not continuing therapy based off being established on therapy through samples, manufacturer coupons, or otherwise. Initial policy criteria must be met for the member to qualify for renewal evaluation through this health plan; **AND**



III. Provider attestation indicating member has exhibited improvements in points seen in visual field test

- I. Blepharoptosis, also known as ptosis, is a unilateral or bilateral dropping of the upper eyelid due to a congenital or acquired abnormality of the muscles that elevate the eyelid. Acquired blepharoptosis may be due different causes such as aponeurotic (usually age related), mechanical (e.g., eyelid mass), neurologic (e.g., Horner syndrome, myasthenia gravis), and myogenic (e.g., systemic muscular dysfunctions). Aponeurotic is the most common and is associated with aging. Surgery is the standard of care for patients who develop an obscured visual field due to ptosis and can also be considered for cosmetic purposes. However, surgery comes with known risks (e.g., failure of the eye to close completely, infection, edema, under correction/overcorrection, eyelid asymmetry, granuloma formation, and corneal foreign body sensation). Oxymetazoline (Upneeq) is an alternative to surgery in those who are not suitable candidates or those seeking a less costly, non-surgical option.
- II. Oxymetazoline (Upneeq) was studied in two phase 3, double masked, randomized, vehicle-controlled trials in patients with acquired blepharoptosis. The primary endpoint was a change in the number of points seen in the top 4 rows of the Leicester Peripheral Field Test (LPFT) on treatment day 1 and 14. Patients included in trial 202 had a mean marginal reflex distance (MRD-1) of 1.04 ± 0.74 mm (Upneeq) and 1.07 ± 0.70 mm (vehicle) at baseline.

	RVL-1201-201 (n=140)		RVL-1201-202 (n=164)	
Endpoints	Upneeq	Vehicle	Upneeq	Vehicle
	n=94	n=46	n=109	n=55
Mean change in LPFT Day 1 (6 hours post instillation)	5.2 points	1.5 points	6.3 points	2.1 points
	Mean difference: 3.7 [1.8, 5.6] P<0.01		Mean difference: 4.2 [2.4, 6.1] P<0.01	
Mean change in LPFT Day 14 (2	6.4 points	2.2 points	7.7 points	2.4 points
hours post instillation)	Mean difference: 4.2 [2.0, 6.0] P<0.01		Mean difference: 5.3 [3.7, 7.1] P<0.01	
Mean change in MRD-1 from	MRD-1 endpoints not published		1.3 mm	0.4 mm
baseline (highest change; day 14, 2 hours post-instillation)			P < 0.05	

- III. Although oxymetazoline (Upneeq) showed a statistically significant improvement relative to vehicle for improving LPFT, the quality of the evidence is considered low as LPFT is a modified version of Humphrey visual field test that is not typically used in practice, coupled with limited information available on trial data, unknown components used as the vehicle product, and unknown safety with use over 42 days.
- IV. Clinical trials noted above excluded certain acquired causes of blepharoptosis (i.e., mechanical, Horner syndrome, myasthenia gravis). Efficacy of oxymetazoline (Upneeq) outside of the aponeurotic acquired blepharoptosis population is unknown.
- V. FDA approval of oxymetazoline (Upneeq) is specific to the adult population only. Although one of the clinical trials included patients 9 years and older, the youngest patient that received oxymetazoline (Upneeq) in that trial was 20 years old. Thus, safety and efficacy of oxymetazoline (Upneeq) has not been established in pediatric patients.

#### **Investigational or Not Medically Necessary Uses**

- I. Oxymetazoline (Upneeq) has not been FDA-approved, or sufficiently studied for safety and efficacy for the conditions or settings listed below:
  - A. Non aponeurotic blepharoptosis

#### References

- 1. Upneeq [Prescribing Information]. RVL Pharmaceuticals, Inc.: Bridgewater, NJ. August 2020.
- 2. Korenfeld M, Kannarr S, Silverstein S, et. al. Effect of oxymetazoline on blepharoptosis: results of a phase 3 randomized, double masked, placebo-controlled study Poster Presentation Presented at the American Academy of Optometry (AAO) Meeting October 2019.
- 3. RVL Pharmaceuticals, Inc. Study of the Safety and Efficacy of RVL-1201 in the Treatment of Acquired Blepharoptosis. Available from https://clinicaltrials.gov/ct2/show/NCT02436759. NLM identifier: NCT02436759
- 4. UpToDate, Inc. Overview of ptosis. UpToDate [database online]. Waltham, MA. Last updated May 06, 2020. Available at: http://www.uptodate.com/home/index.html.
- 5. Alsuhaibani A. et al. Blepharoptosis. American Academy of Ophthalmology EyeWiki website. Last updated July 25,2020. Available at: https://eyewiki.org/Blepharoptosis#Disease.
- 6. Santen and RVL Pharmaceuticals, Inc., an Osmotica Company, enter into an exclusive license agreement in Japan, Asia, and EMEA for rvl-1201, a first-in-class treatment for acquired blepharoptosis [Press Release]. Osmotica Pharmaceuticals. https://ir.osmotica.com/news-releases/news-release-details/santen-and-rvl-pharmaceuticals-incosmotica-company-enter. Published July 28, 2020.
- 7. Osmotica Pharmaceuticals plc receives FDA approval for Upneeq™ (oxymetazoline hydrochloride ophthalmic solution), 0.1% for acquired blepharoptosis (droopy eyelid) in adults [Press Release]. GlobeNewswire. https://www.globenewswire.com/news-release/2020/07/09/2059809/0/en/Osmotica-Pharmaceuticals-plc-Receives-FDA-Approval-for-Upneeq-oxymetazoline-hydrochloride-ophthalmic-solution-0-1-for-Acquired-Blepharoptosis-Droopy-Eyelid-in-Adults.html. Published July 9, 2020
- 8. Kansteiner F. Osmotica bucks pandemic trend with in-person sales calls for eye drug launch [Press Release]. Fierce Pharma. https://www.fiercepharma.com/marketing/osmotica-nets-approval-for-first-class-droopy-eyelid-med. Published July 13, 2020.
- 9. Prioritized List of Health Services. Oregon Health Authority. August 14, 2020. Available at: <a href="https://www.oregon.gov/oha/hpa/dsi-herc/pages/prioritized-list.aspx">https://www.oregon.gov/oha/hpa/dsi-herc/pages/prioritized-list.aspx</a> 2020 Prioritized List of Health Services.pdf.

Action and Summary of Changes	Date
Policy created	11/2020

# Nondiscrimination notice



# We follow federal civil rights laws. We do not discriminate based on race, color, national origin, age, disability, gender identity, sex or sexual orientation.

We provide free services to people with disabilities so that they can communicate with us. These include sign language interpreters and other forms of communication.

If your first language is not English, we will give you free interpretation services and/or materials in other languages.

# If you need any of the above, call Customer Service at:

1-888-361-1611 (TRS: 711)

# If you think we did not offer these services or discriminated, you can file a written complaint. Please mail or fax it to:

Washington State Rx Services Attention: Appeal Unit PO Box 40168 Portland, OR 97240-0168 Fax: 1-866-923-0412

# Dave Nesseler-Cass coordinates our nondiscrimination work:

Dave Nesseler-Cass, Chief Compliance Officer 601 SW Second Ave. Portland, OR 97204 855-232-9111 compliance@modahealth.com

# You can also file a civil rights complaint with:

The U.S. Department of Health and Human Services, Office for Civil Rights, electronically through the Office for Civil Rights Complaint Portal, available at https://ocrportal.hhs.gov/ocr/portal lobby.jsf, or by mail or phone at:

U.S. Department of Health and Human Services 200 Independence Avenue, SW Room 509F, HHH Building Washington, D.C. 20201

1-800-368-1019, 800-537-7697 (TDD).

Complaint forms are available at http://www.hhs.gov/ocr/office/file/index.html

The Washington State Office of the Insurance Commissioner, electronically through the Office of the Insurance Commissioner Complaint portal available at https://www.insurance.wa.gov/file-complaint-or-check-your-complaint-status, or by phone at 800-562-6900, 360-586-0241 (TDD).

Complaint forms are available at https://fortress.wa.gov/oic/onlineservices/cc/pub/complaintinformation.aspx



ATENCIÓN: Si habla español, hay disponibles servicios de ayuda con el idioma sin costo alguno para usted. Llame al 1-888-361-1611 (TRS: 711).

CHÚ Ý: Nếu bạn nói tiếng Việt, có dịch vụ hổ trợ ngôn ngữ miễn phí cho bạn. Gọi 1-888-361-1611 (TRS: 711)

注意:如果您說中文,可得到免費語言幫助服務。 請致電 1-888-361-1611( 聾啞人專用 TRS: 711)

주의: 한국어로 무료 언어 지원 서비스를 이용하시려면 다음 연락처로 연락해주시기 바랍니다. 전화 1-888-361-1611 (TRS: 711)

PAUNAWA: Kung nagsasalita ka ng Tagalog, ang mga serbisyong tulong sa wika, ay walang bayad, at magagamit mo. Tumawag sa numerong 1-888-361-1611 (TRS: 711)

تنبيه: إذا كنت تتحدث العربية، فهناك خدمات مساعدة لغوية متاحة لك مجانًا. اتصل برقم 1611-162-888 (الهاتف النصي 711 (TRS: 711)

بولتے ہیں تو ل ان (URDU) توجب دیں: اگر آپ اردو اعبانت آپ کے لیے بلا معباوضہ دستیاب ہے۔ پر کال کریں (TRS: 711) 1611-388-361

ВНИМАНИЕ! Если Вы говорите по-русски, воспользуйтесь бесплатной языковой поддержкой. Позвоните по тел. 1-888-361-1611 (текстовый телефон TRS: 711).

ATTENTION: si vous êtes locuteurs francophones, le service d'assistance linguistique gratuit est disponible. Appelez au 1-888-361-1611 (TRS: 711)

توجه: در صورتی که به فارسی صحبت می کنید، خدمات ترجمه به صورت رایگان برای شما موجود است. با 1611-1888-361 تماس بگیرید.

ध्यान दें: यदि आप हिंदी बोलते हैं, तो आपको भाषाई सहायता बिना कोई पैसा दिए उपलब्ध है। 1-888-361-1611 पर कॉल करें (TRS: 711)

Achtung: Falls Sie Deutsch sprechen, stehen Ihnen kostenlos Sprachassistenzdienste zur Verfügung. Rufen sie 1-888-361-1611 (TRS: 711)

注意:日本語をご希望の方には、日本語 サービスを無料で提供しております。 1-888-361-1611 (TRS:、テレタイプライター をご利用の方は711)までお電話ください。 અગત્યનું: જો તમે (ભાષાંતર કરેલ ભાષા અહીં દર્શાવો) બોલો છો તો તે ભાષામાં તમારે માટે વિના મૂલ્યે સહાય ઉપલબ્ધ છે. 1-888-361-1611 (TRS: 711) પર કૉલ કરો

ໂປດຊາບ: ຖ້າທ່ານເວົ້າພາສາລາວ, ການຊ່ວຍເ ຫຼືອດ້ານພາສາແມ່ນມີໃຫ້ທ່ານໂດຍບໍ່ເສັຍຄ່າ. ໂທ 1-888-361-1611 (TRS: 711)

УВАГА! Якщо ви говорите українською, для вас доступні безкоштовні консультації рідною мовою. Зателефонуйте 1-888-361-1611 (TRS: 711)

ATENȚIE: Dacă vorbiți limba română, vă punem la dispoziție serviciul de asistență lingvistică în mod gratuit. Sunați la 1-888-361-1611 (TRS: 711)

THOV CEEB TOOM: Yog hais tias koj hais lus Hmoob, muaj cov kev pab cuam txhais lus, pub dawb rau koj. Hu rau 1-888-361-1611 (TRS: 711)

ត្រវចងចាំ៖ បើអ្នកនិយាយភាសាខ្មែរ ហើយត្រវ ការសេវាកម្មជំនួយផ្នែកភាសាដោយឥតគិតថ្ លៃគឺមានផ្តល់ជូនលោកអ្នក។សូមទូរស័ព្ទទៅកាន់លេខ 1-888-361-1611 (TRS: 711)

HUBACHIISA: Yoo afaan Kshtik kan dubbattan ta'e tajaajiloonni gargaarsaa isiniif jira 1-888-361-1611 (TRS: 711) tiin bilbilaa.

โปรดทราบ: หากคุณพูด ภาษาไทย คุณสามารถใช้ บริการช่วยเหลือด้านภาษา ได้ฟรี โทร 1-888-361-1611 (TRS: 711)

FA'AUTAGIA: Afai e te tautala i le gagana Samoa, o loo avanoa fesoasoani tau gagana mo oe e le totogia. Vala'au i le 1-888-361-1611 (TRS: 711)

IPANGAG: Nu agsasaoka iti Ilocano, sidadaan ti tulong iti lengguahe para kenka nga awan bayadna. Umawag iti 1-888-361-1611 (TRS: 711)

UWAGA: Dla osób mówiących po polsku dostępna jest bezpłatna pomoc językowa. Zadzwoń: 1-888-361-1611 (obsługa TRS: 711)