

Public Employees Benefits Board Retreat

February 4, 2016



Public Employees Benefits Board Meeting

February 4, 2016 8:30 a.m. – 3:30 p.m.

Health Care Authority Sue Crystal A & B 626 8th Avenue SE Olympia, Washington

Table of Contents

Meeting Agenda	1-1
Member List	1-2
Meeting Schedule 2016	1-3
Board By-Laws	2-1
Panel: Implementing Choosing Wisely	3-1
HCA/PEBB Program Member Engagement Initiative	4-1
CAHPS and HEDIS Measures	4-2
Value-Based Purchasing: New Plan Enrollment Results	5-1
Looking ahead to 2017	6-1

TAB 1



AGENDA

Public Employees Benefits Board Retreat February 4, 2016 8:30 a.m. – 3:30 p.m. Health Care Authority Cherry Street Plaza Sue Crystal Rooms A & B 626 8th Avenue SE Olympia, WA 98501

THEME: Health Literacy – Empowering Our Members to Make Wise Choices for Their Health

8:00 a.m.	Coffee		
8:30 a.m.	Welcome Introductions and Purpose		Dorothy Teeter, Chair
9:00 a.m.	I <u>ntroduction</u> Keynote: • Less Medicine, More Health: 7 Assumptions that Drive too Much Medical Care		Dan Lessler, MD Gilbert Welch, MD Dartmouth Institute for Health Policy and Clinical Research Author of "Overdiagnosis" and "Less
	Q & A / Discussion		Medicine, More Health"
10:30 a.m.	Break		
	Panel: Implementing Choosing Wisely Washington Health Alliance - Choosing Wisely Campaign		Marcia Peterson, Moderator Nancy Giunto, Executive Director Washington Health Alliance
10:45 a.m.	Virginia Mason – Reducing Inappropriate Antibiotics for Upper Respiratory Infections Group Health – Implementing Choosing Wisely at Group Health	Tab 3	Norifumi "Norris" Kamo, MD, MPP Kim Pittenger, MD Virginia Mason Marc Mora, MD Group Health
12:00 p.m.	Working Lunch Q & A for Panel		
12:30 p.m.	HCA/PEBB Program Member Engagement Initiative	Tab 4	Scott Pritchard, PEB Lauren Johnston, PEB
1:30 p.m.	CAHPS and HEDIS Measures Value-Based Purchasing: New Plan Enrollment Results	Tab 5	Michael Arnis, PEB

1:45 p.m.	Break		
2:00 p.m.	Looking Ahead to 2017		Marcia Peterson, PEB
2:45 p.m.	Finance Update		Thuy Hua-Ly, Finance
3:15 p.m.	Adjourn		
3:15 p.m.	Board Member Paperwork		HCA HR Staff

The Public Employees Benefits Board will meet for their annual retreat on Thursday, February 4, 2016 at the Washington State Health Care Authority offices. This notice is pursuant to the requirements of the Open Public Meeting Act, Chapter 42.30 RCW.

Direct e-mail to: board@hca.wa.gov.



PEB Board Members

Name	Representing
Dorothy Teeter, Director Health Care Authority 626 8 th Ave SE PO Box 42713 Olympia WA 98504-2713 V 360-725-1523 dorothy.teeter@hca.wa.gov	Chair
Greg Devereux, Executive Director Washington Federation of State Employees 1212 Jefferson Street, Suite 300 Olympia WA 98501 V 360-352-7603 greg@wfse.org	State Employees
Myra Johnson* 6234 South Wapato Lake Drive Tacoma, WA 98408 V 253-583-5353 <u>mljohnso@cloverpark.k12.wa.us</u>	K-12 Employees
Gwen Rench 3420 E Huron Seattle WA 98122 V 206-324-2786 gwenrench@covad.net	State Retirees
Mary Lindquist 4212 Eastern AVE N Seattle WA 98103-7631 C 425-591-5698 maryklindquist@comcast.net	K-12 Retirees

PEB Board Members

Name

Tim Barclay 7634 NE 170th ST Kenmore WA 98028 V 206-819-5588 timbarclay51@gmail.com

Yvonne Tate 1407 169th PL NE Bellevue WA 98008 V 425-417-4416 <u>ytate@comcast.net</u>

Marilyn Guthrie 1640 W Beaver Lake DR SE Sammamish WA 98075 V 206-715-2760 maguthrie52@gmail.com

Harry Bossi* 160 E Soderberg RD J-27 Allyn WA 98524 V 360-689-9275 udubfan93@yahoo.com

Legal Counsel

Katy Hatfield, Assistant Attorney General 7141 Cleanwater Dr SW PO Box 40124 Olympia WA 98504-0124 V 360-586-6561 KatyK1@atg.wa.gov

*non-voting members

1/26/16

Representing

Benefits Management/Cost Containment

Benefits Management/Cost Containment

Benefits Management/Cost Containment

Benefits Management/Cost Containment



Washington State Health Care Authority Public Employees Benefits Board P.O. Box 42713 • Olympia, Washington 98504-2713 360-725-0856 • TTY 711 • FAX 360-586-9551 • www.pebb.hca.wa.gov

2016 Public Employees Benefits Board Meeting Schedule

The PEB Board meetings will be held at the Health Care Authority, Sue Crystal Center, Rooms A & B, 626 8th Avenue SE, Olympia, WA 98501. The meetings begin at 1:30 p.m., unless otherwise noted below.

January 7, 2016 (Board Retreat) 9:00 a.m. – 3:00 p.m.

March 16, 2016

April 13, 2016

- May 24, 2016
- June 22, 2016
- July 13, 2016
- July 20, 2016
- July 27, 2016

If you are a person with a disability and need a special accommodation, please contact Connie Bergener at 360-725-0856

Updated 7/7/15

TAB 2

Washington State Health Care Authority

PEB BOARD BY-LAWS

ARTICLE I The Board and its Members

- 1. <u>Board Function</u>—The Public Employee Benefits Board (hereinafter "the PEBB" or "Board") is created pursuant to RCW 41.05.055 within the Health Care Authority; the PEBB's function is to design and approve insurance benefit plans for State employees and school district employees.
- 2. <u>Staff</u>—Health Care Authority staff shall serve as staff to the Board.
- 3. <u>Appointment</u>—The Members of the Board shall be appointed by the Governor in accordance with RCW 41.05.055. Board members shall serve two-year terms. A Member whose term has expired but whose successor has not been appointed by the Governor may continue to serve until replaced.
- 4. <u>Non-Voting Members</u>—Until there are no less than twelve thousand school district employee subscribers enrolled with the authority for health care coverage, there shall be two non-voting Members of the Board. One non-voting Member shall be the Member who is appointed to represent an association of school employees. The second non-voting Member shall be designated by the Chair from the four Members appointed because of experience in health benefit management and cost containment.
- 5. <u>Privileges of Non-Voting Members</u>—Non-voting Members shall enjoy all the privileges of Board membership, except voting, including the right to sit with the Board, participate in discussions, and make and second motions.
- Board Compensation—Members of the Board shall be compensated in accordance with RCW <u>43.03.250</u> and shall be reimbursed for their travel expenses while on official business in accordance with RCW <u>43.03.050</u> and <u>43.03.060</u>.

ARTICLE II Board Officers and Duties

- <u>Chair of the Board</u>—The Health Care Authority Administrator shall serve as Chair of the Board and shall preside at all meetings of the Board and shall have all powers and duties conferred by law and the Board's By-laws. If the Chair cannot attend a regular or special meeting, he or she shall designate a Chair Pro-Tem to preside during such meeting.
- 2. <u>Other Officers</u>—(reserved)

ARTICLE III Board Committees

(RESERVED)

ARTICLE IV Board Meetings

- 1. <u>Application of Open Public Meetings Act</u>—Meetings of the Board shall be at the call of the Chair and shall be held at such time, place, and manner to efficiently carry out the Board's duties. All Board meetings, except executive sessions *as permitted by law*, shall be conducted in accordance with the Open Public Meetings Act, Chapter 42.30 RCW.
- 2. <u>Regular and Special Board Meetings</u>—The Chair shall propose an annual schedule of regular Board meetings for adoption by the Board. The schedule of regular Board meetings, and any changes to the schedule, shall be filed with the State Code Reviser's Office in accordance with RCW 42.30.075. The Chair may cancel a regular Board meeting at his or her discretion, including the lack of sufficient agenda items. The Chair may call a special meeting of the Board at any time and proper notice must be given of a special meeting as provided by the Open Public Meetings Act, RCW 42.30.
- 3. <u>No Conditions for Attendance</u>—A member of the public is not required to register his or her name or provide other information as a condition of attendance at a Board meeting.
- 4. <u>Public Access</u>—Board meetings shall be held in a location that provides reasonable access to the public including the use of accessible facilities.
- 5. <u>Meeting Minutes and Agendas</u>—The agenda for an upcoming meeting shall be made available to the Board and the interested members of the public at least 10 days prior to the meeting date or as otherwise required by the Open Public Meetings Act. Agendas may be sent by electronic mail and shall also be posted on the HCA website. Minutes summarizing the significant action of the Board shall be taken by a member of the HCA staff during the Board meeting, and an audio recording (or other generally-accepted) electronic recording shall also be made. The audio recording shall be reduced to a verbatim transcript within 30 days of the meeting and shall be made available to the public. The audio tapes shall be retained for six (6) months. After six (6) months, the written record shall become the permanent record. Summary minutes shall be provided to the Board for review and adoption at the next board meeting.
- 6. <u>Attendance</u>—Board members shall inform the Chair with as much notice as possible if unable to attend a scheduled Board meeting. Board staff preparing the minutes shall record the attendance of Board Members at the meeting for the minutes.

ARTICLE V Meeting Procedures

- <u>Quorum</u>— Five voting members of the Board shall constitute a quorum for the transaction of business. No final action may be taken in the absence of a quorum. The Chair may declare a meeting adjourned in the absence of a quorum necessary to transact business.
- 2. Order of Business—The order of business shall be determined by the agenda.
- 3. <u>Teleconference Permitted</u> A Member may attend a meeting in person or, by special arrangement and advance notice to the Chair, A Member may attend a meeting by telephone conference call or video conference when in-person attendance is impracticable.
- 4. <u>Public Testimony</u>—The Board actively seeks input from the public at large, from enrollees served by the PEBB Program, and from other interested parties. Time is reserved for public testimony at each regular meeting, generally at the end of the agenda. At the direction of the Chair, public testimony at board meetings may also occur in conjunction with a public hearing or during the board's consideration of a specific agenda item. The Chair has authority to limit the time for public testimony, including the time allotted to each speaker, depending on the time available and the number of persons wishing to speak.
- 5. <u>Motions and Resolutions</u>—All actions of the Board shall be expressed by motion or resolution. No motion or resolution shall have effect unless passed by the affirmative votes of a majority of the Members present and eligible to vote, or in the case of a proposed amendment to the By-laws, a 2/3 majority of the Board.
- 6. <u>Representing the Board's Position on an Issue</u>—No Member of the Board may endorse or oppose an issue purporting to represent the Board or the opinion of the Board on the issue unless the majority of the Board approve of such position.
- 7. <u>Manner of Voting</u>—On motions, resolutions, or other matters a voice vote may be used. At the discretion of the chair, or upon request of a Board Member, a roll call vote may be conducted. Proxy votes are not permitted.
- 8. <u>Parliamentary Procedure</u>—All rules of order not provided for in these By-laws shall be determined in accordance with the most current edition of Robert's Rules of Order [RONR]. Board staff shall provide a copy of *Robert's Rules* at all Board meetings.
- 9. <u>Civility</u>—While engaged in Board duties, Board Members conduct shall demonstrate civility, respect and courtesy toward each other, HCA staff, and the public and shall be guided by fundamental tenets of integrity and fairness.
- 10. <u>State Ethics Law</u>—Board Members are subject to the requirements of the Ethics in Public Service Act, Chapter 42.52 RCW.

ARTICLE VI Amendments to the By-Laws and Rules of Construction

- 1. <u>Two-thirds majority required to amend</u>—The PEBB By-laws may be amended upon a two-thirds (2/3) majority vote of the Board.
- 2. <u>Liberal construction</u>—All rules and procedures in these By-laws shall be liberally construed so that the public's health, safety and welfare shall be secured in accordance with the intents and purposes of applicable State laws and regulations.

TAB 3

Public Employees Benefits Board Retreat

"Health Literacy – Empowering our Members to Make Wise Choices for Their Health"

Nancy A. Giunto February 4, 2016



Leading health system improvement

Washington Health Alliance Consumer Initiatives

"Choosing Wisely "Own Your Health" "The Patient Experience" "The Savvy Shopper"




Choosing Wisely

- National initiative helping physician-patient conversations about overuse of tests and procedures.
- Collaboration with WSMA and WSHA.



An initiative of the ABIM Foundation





Two New Projects with "Choosing Wisely" Patient Story Platform – Links data to actual accounts of life changing stories



Why Won't Doctors Accept Each Other's X-rays?

On 2 Nov, 2015

"This lack of communication is a deep problem in our healthcare system, and it exposed me to harm and wasted my insurance company's money."



I Never Questioned the Safety of Having MRIs With Contrast

On 7 Oct, 2015

"I know that all of my doctors were looking out for my best interest and prescribing the tests they thought necessary."

Read More \rightarrow



Another Day, Another Doctor, but the Same Tests

On 21 Sep, 2015

"Why did they need to keep repeating the same tests so many times within such a short timeframe?"

Read More \rightarrow



Stakeholder Groups for Choosing Wisely

- 11 stakeholder groups
- Goals:
- 1. Collaborative communication model to tailor messages to specific group.
- 2. Comprehensive Communication Tool Kit.
- 3. Action plan for ongoing improvement and measures of success.



Own Your Health

- Alliance's consumer engagement campaign
- Goal is to help consumers manage their own health and health care
 - Themes include importance of having a primary care provider, understanding health care quality
- Website and customized communication materials
- PEBB has been an active participant
- Plans underway to expand and relaunch the website in 2016





Patient Experience Report

What is the difference between patient experience and patient satisfaction?

What does the Patient Experience Survey cover?

- Ease in getting timely appointments, care, and information
- How well providers communicate with patients
- How well providers use information to coordinate care
- Whether office staff personnel are helpful, courteous, and respectful
- Patient's overall rating of provider




Patient Experience Report

Publicly available comparable results for 75 medical groups and 266 clinics in 185 locations in 14 counties across the state based on fall 2015 survey

- This is the only report of its kind in Washington
- Both medical group and clinic results will be available on the Alliance's Community Checkup website next month:

www.WAcommunitycheckup.org

 Special thanks to 7 health plan partners who helped us generate patient lists





The Savvy Shopper

March 1 Conference: "Moving the Health Care Market to Value: Leveraging the Power of Purchasers"

Educational series is a key element of the value-based purchasing effort

Goals:

- Help consumers be better purchasers of care
- Help purchasers educate employees about how to purchase care
- Assist brokers who advise employers about benefit design
- Provide a tool for health plans who are asked by their customers for help.



Infographics to Educate Consumers

Healthier

WASHINGTON HEALTH

3 SHE USES THE ER ONLY FOR EMERGENCIES.

<u>e</u> 9

Some settings of care are much more expensive than others. She visits her primary care provider

ast for more

WHERE SHOULD I GO 8

whenever possible

tion on how to spend your health care dollars wisely



USING HEALTH CARE

PAYING MORE FOR HEALTH CARE DOESN'T NECESSARILY

gets the care she needs without paying more than she has to.

2 SHE ASKS QUESTIONS ABOUT THE PROCEDURE AND RELATED TESTS AND MEDICATIONS.

Ann's physician has recommended a procedure. She wants to make sure she

For other major purchases she knows how to figure out if she's getting good value

ARE THERE OTHER OPTIONS 2

tions are

etimes the best choice

of Health and Human Services, Centers for Medicare & st the official views of HHS or any of its agencies.

BECOME A SAVVY HEALTH CARE SHOPPER.

Less expensive tre

Visit w

DOLLARS WISELY

MEAN THE CARE WILL BE BETTER.

For health care, she should do the same

THE CHALLENGE:

\$\$5

HOW MUCH WILL IT COST 8

More expensive care is not necesso

better care

.....

SHE DOES SOME RESEARCH BEFORE GOING INTO THE EXAM ROOM.

AM I STAYING

She makes sure all of her doctors, clinics and hospitals are in her health plan's network. =

× == \$\$\$

WHAT WILL I PAY ?

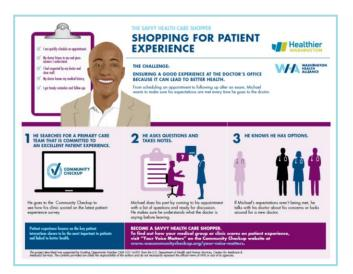
cost estimator or cust


might cost.

She uses her health plan's

service line to learn what a recommended procedure

The project described was supported by Funding Opportunity Number CMS-1G1-14-001 from the U.S. Departm Medicaid Services. The contents provided are soliely the responsibility of the outparts and do not necessarily repre-







Video Format Helps Visual Learners





Questions/comments?





Choosing Wisely at Virginia Mason

Reducing Inappropriate Antibiotics for URIs Norris Kamo MD, MPP, Kim Pittenger MD

> WA HCA PEBB Retreat February 4th 2016

Upper Respiratory Infection Basics

. URIs are common:

- By far the **most common cause** of physician visits in the US

• URIs are costly:

- Estimated annual economic impact of non-influenza-related URIs: \$40 billions
- URIs are treated inappropriately:
 - 41% of all 101 million antibiotic prescriptions written per year in US ambulatory care are for URI
 - Pre-visit expectations for antibiotics can run as high as **50%**

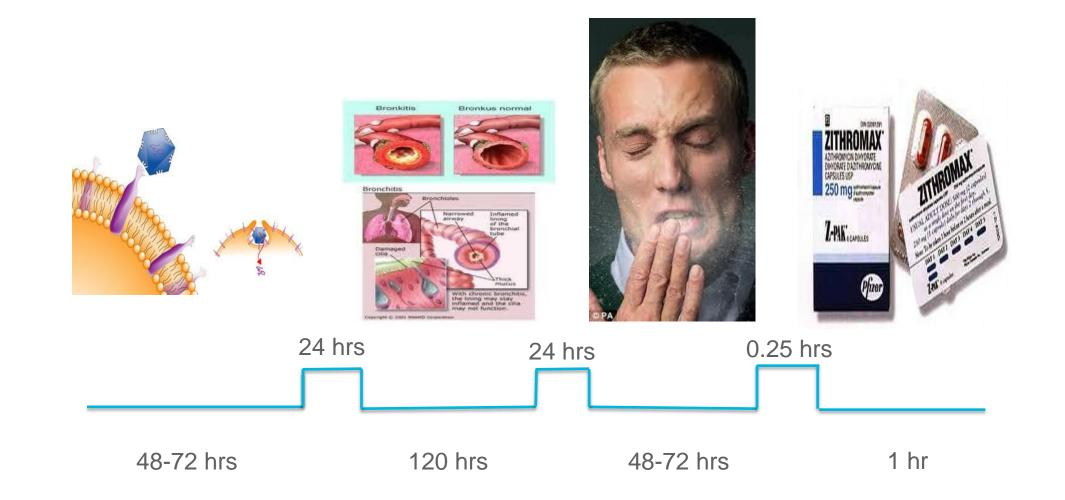
Virginia Mason in 2011

2011 Puget Sound Health Alliance Community Checkup

In 2011 at Virginia Mason, inappropriate antibiotics were prescribed for:

- Bronchitis at 82% of visits
- Upper Respiratory Tract Infections at 56% of visits

URI: Traditional Value Stream



Department of Primary Care Improvements

ACADEMIC DETAILING

Acute Cough Illness (Acute Bronchitis) is an acute respiratory infection with a normal chest radiograph that is manifested by cough with or without phlegm production that lasts for up to 3 weeks. (*Chest 2006;129:95S-103S*).

Empiric antibiotic treatment is not indicated for acute bronchitis.



- Meta-analyses of randomized, controlled trials all concluded that routine antibiotic treatment is not justified (*BMJ 98;316:906; Chest* 2006;129:95S-103S).

The presence of purulent sputum is not predictive of bacterial infection.

- >95% of patients with purulent sputum do not have pneumonia (J Chron Di 1984; 37:215).

URI Basics: The Evidence

Table 2

Mean Days of Any Cough, Daytime Cough, Nighttime Cough, and Productive Cough

Outcome First Author, Year	Patients Studied	Days of Cough Mean (SD)
Any cough		17.8 ^ª
Williamson, 1984	32	28.6
Nduba, 2008	275	15.3 (4.3)
Scherl, 1987	15	17.8
Little, 2005	269	21.3 (5.8)
Butler, 2010	1,230	17.3 (6.6)
Daytime cough		12.7ª
Stott, 1976	103	10.3 (3)
Verheij, 1994	69	16.2 (3.2)
Nighttime cough		10.4 ^ª
Stott, 1976	84	8.9 (3.1)
Verheij, 1994	69	12.2 (2.7)
Productive cough		13.9 ^a
Williamson, 1984	32	13.7
Scherl, 1987	15	17.4
Verheij, 1994	69	13.3 (3)

Mismatch:

- Patients expect 8-9 days
- Mean duration 18 days

Therefore they seek care... Therefore we try to DO **SOMETHING!!!**

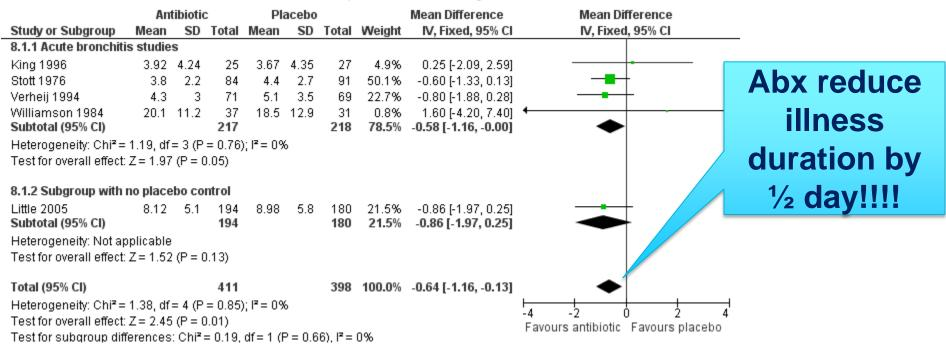
Note: standard deviation shown only if reported by the original study.

^aWeighted mean.

Ebell MH, Lundgren J, Youngpairoj S. How long does a cough last? Comparing patients' expectations with data from a systematic review of the literature. Ann Fam Med. 2013 Jan-Feb;11(1):5-13. doi: 10.1370/afm.1430.

URI Evidence: Acute bronchitis

Figure 6. Forest plot of comparison: Days of feeling ill, outcome: mean number of days of feeling ill.



Smith SM et al. Antibiotics for acute bronchitis. Cochrane Database of Systematic Reviews 2014. DOI: 10.1002/14651858.CD000245.pub3

URI Basics



DPC Improvements

RN PHONE CARE

Scheduler: "I'm so sorry to hear that you are not feeling well. Based on your symptoms, there are a few options we have for you. I have a nurse available that can talk to you about your symptoms and see if there is anything we can do for you over the phone."

RN: "I'm going to ask you some questions which will help us decide whether treating your symptoms at home is best for you, or if coming into the clinic is indicated."

ACUTE RESPIRATORY ILLNESS TEMPLATE IN EMR

Virginia Mason Medical Center

CHIEF COMPLAINT: Acute respiratory illness

ASSESSMENT/PLAN:

[_] Upper Respiratory Infection / [_] Acute Bronchitis _

Antibiotics not indicated, counseled on potential side effects, risk for invasive drug-resistant bacteria, counseled patient that URI typically resolves in 7 to14 days and cough may persist for weeks or months after resolution of other symptoms.
 (B)

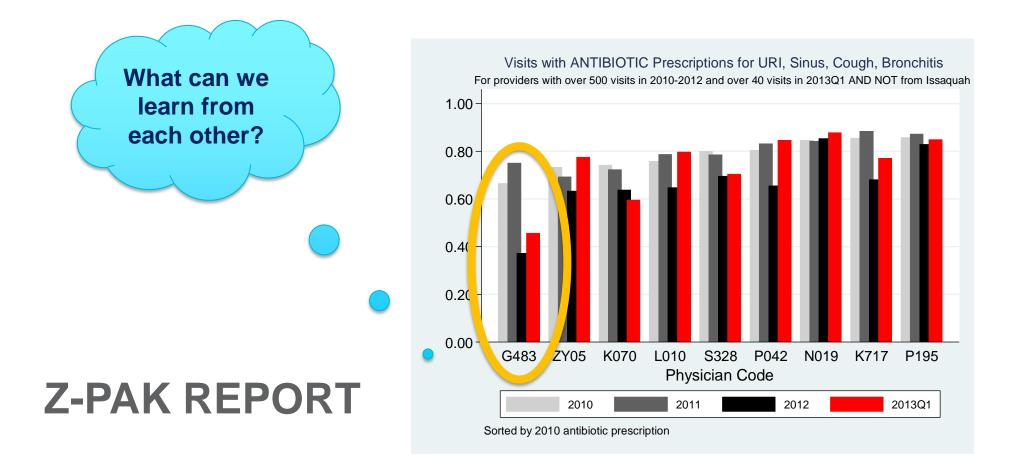
[_] Symptomatic recommendations (for all): hydration, rest, saline nose sprays, sinus irrigation humidified air, throat lozenges, saltwater gargles (C)

[_] Acetaminophen and/or 1st-generation antihistamine with pseudoephedrine (A)

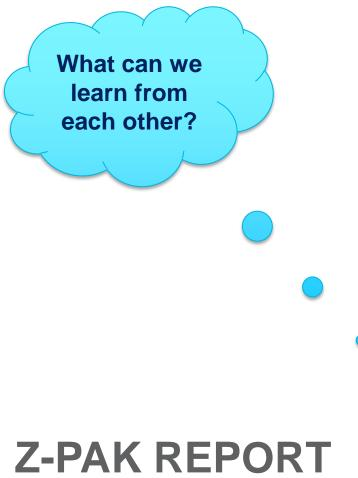
Ye Old Zpak report

А	В	С	D	E	F	G
				SMITH	10	11
Bellevue	Prior Period	Current Period		STONE-POORE	25	29
FAIRCHILD	52	57		TASNEEM	2	3
LARSON	67	65		Grand Total	224	268
NORSEN	99	119				
POTTS	16	20		Issaquah	Prior Period	Current Period
RAKOTZ	36	39		BUSHNELL	22	21
TENG	40	49		КАҮ	125	123
TRIGG	34	43		KIRSHNER	34	27
TUTTLE	51	44		LEVY	46	50
Grand Total	395	436		LU	77	79
				NAIMAN	120	140
GIM	Prior Period	Current Period		NAIR	2	2
BAILEY	25	28		THIBERT	25	22
BENDER	11	11		VIRA	89	91
BUCHER	11	10		Grand Total	540	555
BURNSIDE	1	1				
CUNNINGHAM	46	63		Kirkland	Prior Period	Current Period
DIPBOYE	5	6		BETSCH	145	162
DUZE	38	44		DIANGI	47	35
EINTRACHT	19	22		FURLONG	16	15
FERGUSON	25	24		GOLDBERG	41	55
FRECHETTE	18	18		KAINE	127	142
GREGERICH	3	0		KAPLAN	1	1
HAYASHI	15	14		MORRISON	80	81
HORWITCH	3	4		PAPLOW	58	64
KASSAB	43	51		PITTENGER	5	7
LINDBERG	34	44		ROGERS	36	38
PATTISON	4	5		SHAW	47	55
RYAN	3	9		SUHR	117	120
SACHTER	10	10		Grand Total	720	775
SMITH	5	3				

DPC Improvements

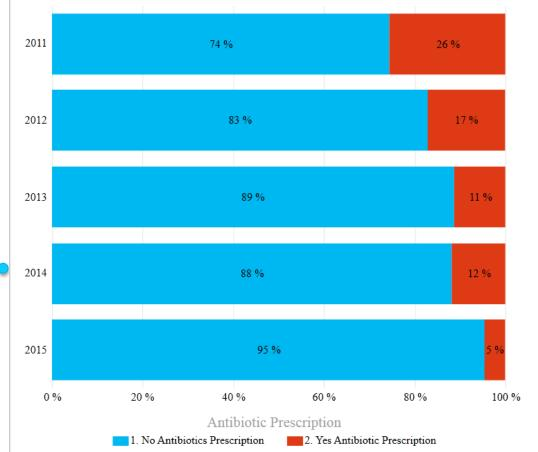


DPC Improvements



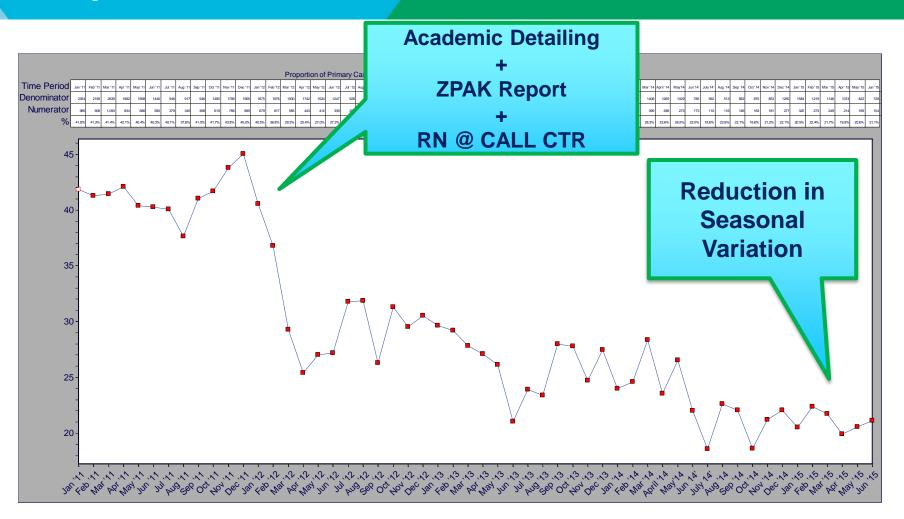
URI TOTALS BY PROVIDER

Count of _Visit # by Year of Service Date, and Antibiotic Prescription

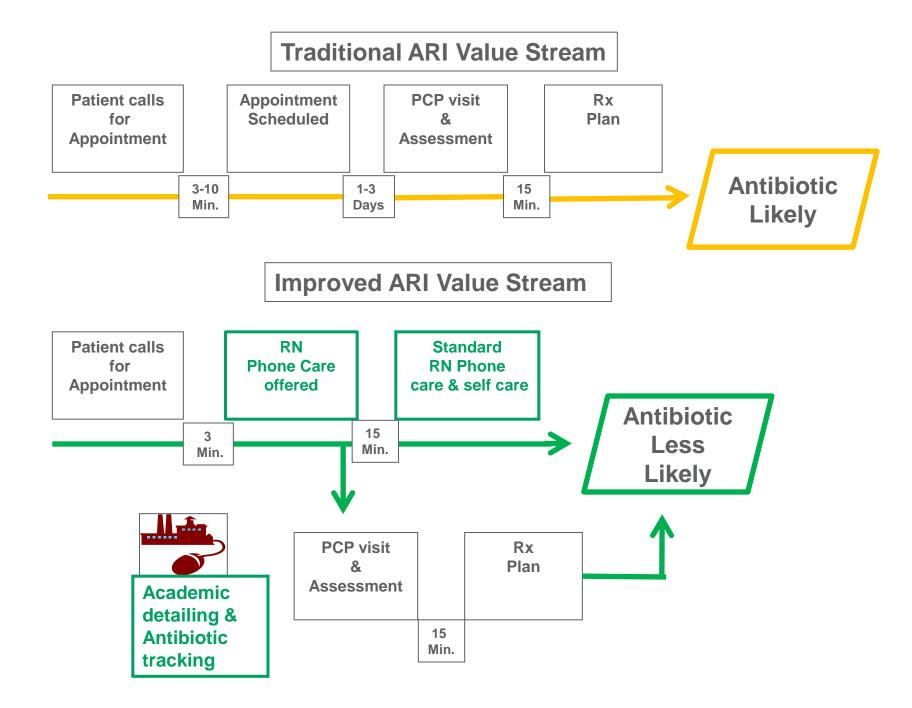


Provider Name Palermo, Christine Paplow, David Pattison.Julie Peng,John Pineda-Liu,Christine Pittenger.Kim Potts.Catherine Pourmassina.Linda Price.Tammira Rajan, Jayant Rakotz,Cindy Rochier.Dennis Rogers,Heidi Rogers, Sundance Ryan, Alisse Sachter.Elaine Shaw, Christopher Sidler-Dever Astrid Simmons.James Smith Karen Smith.Paul Soriano, Yukmila Soung,Michael Soung,Sarah Staneff,Astrid Suhr.Yun Tasneem.Mahmuda Teng.Leland Thibert.Valerie _ Tomberg Michael

DPC Improvements



Proportion of URI-related visits with antibiotic prescription 2011 through June 2015



Intended and Unintended Consequences: Coding shift and reduced demand for URI visits

Acute Respiratory	2010	2011	2012	2013
Illness				
Sinusitis	5,081 (34)	5,183 (35)	3,553 (27)	3,115 (28)
Cough	2,121 (14)	2,057 (14)	2,803 (22)	2,363 (21)
Bronchitis	2,610 (17)	2,285 (15)	1,005 (8)	749 (7)
Other ARI	5,187 (35)	5,487 (37)	5,584 (43)	5,100 (45)
Total	14,999 (100)	15,012 (100)	12,945 (100)	11,327 (100)

Table 1. Coding shift- Primary Diagnosis* by year

* Primary Diagnosis codes: Sinusitis- 461.*, 473.* Cough- 786.2 Bronchitis- 466.*, 490.* Other ARI- 460.*, 464.*, 465.* Visits for acute respiratory illness trended down over 4 years, but total visit volume did not decrease and overall patient satisfaction increased

Lessons Learned

1. Use transparent performance data as a lever for change

- 2. False dichotomy between appropriate care and patient satisfaction
- Libertarian Paternalism at work: Build systems to make it easy to do the right thing (transparency, templates, data, phone care)

Pittenger et al. "Improving acute respiratory infection care through nurse phone care and academic detailing of physicians." <u>J Am Board Fam Med.</u> 2015 Mar-Apr;28(2):195-204. doi: 10.3122/jabfm.2015.02.140197.

Thank you! Questions?

Choosing Wisely at Group Health

Efforts to Reduce Low Value Care and Improve Shared Decision Making

Marc Mora MD Chief Medical Officer Group Health PEB Board Retreat February 2016

Choosing Wisely Builds on Existing Efforts



Group Health has a long history of using evidence based

clinical improvement to reduce low value care

Three complementary efforts

- Evidence based clinical improvement Choosing wisely type interventions
- 2. Understanding variation in the "propensity to act"

- Transparent sharing of the variation in global utilization of services (imaging, referrals, etc)

3. Shared decision making improvement work



Initial Choosing Wisely Measures

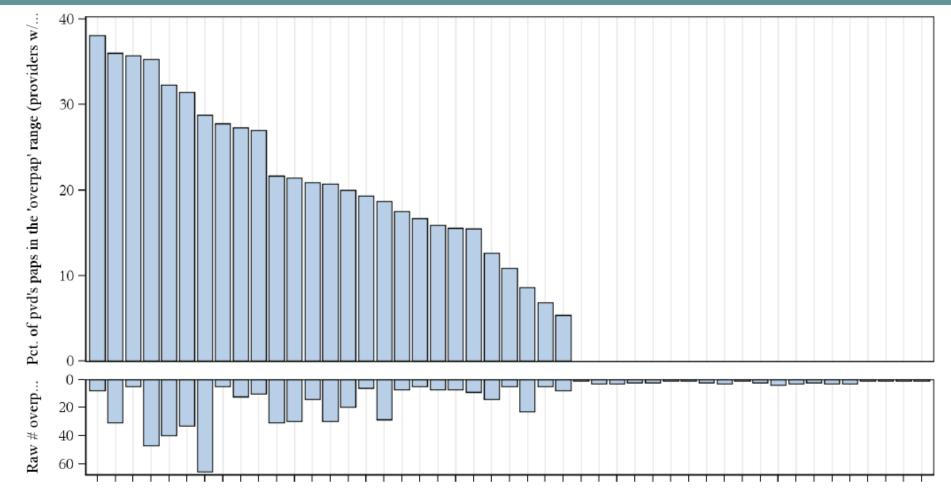
"Goldilocks" approach to cervical cancer screening

- We are targeting "just right" and avoiding to much and to little
- PSA screening in older men

Deployed

- The "why" of choosing wisely
- What are current guidelines, how are we measuring, and what difference does it make to reduce (harms and costs)
- Individual performance reports and epic tools
- Trigger tool to provide timely feedback on overuse
 - "I remember that patient and what I was thinking

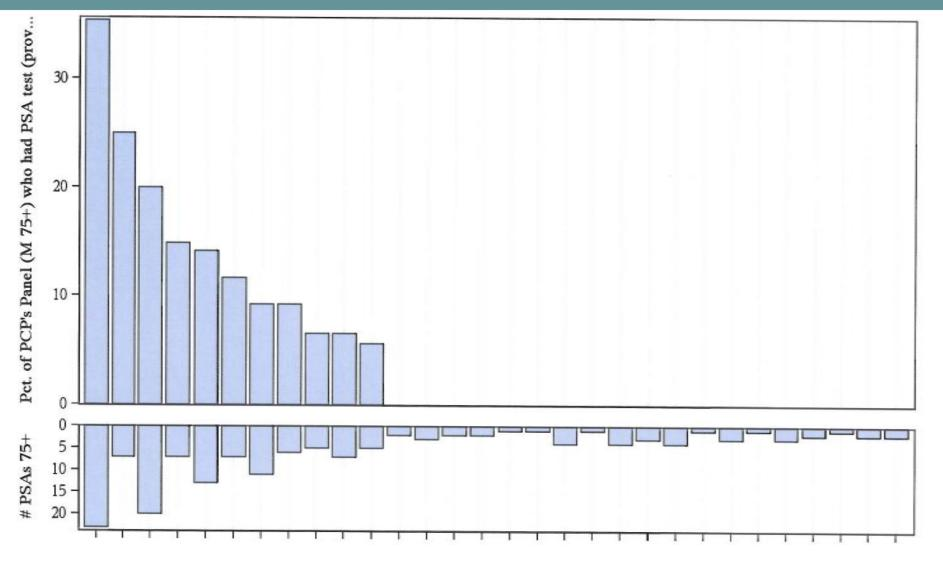
Example: Proportion of "too frequent" paps in women over age 21 years with number at risk in lower part of figure GroupHealth.



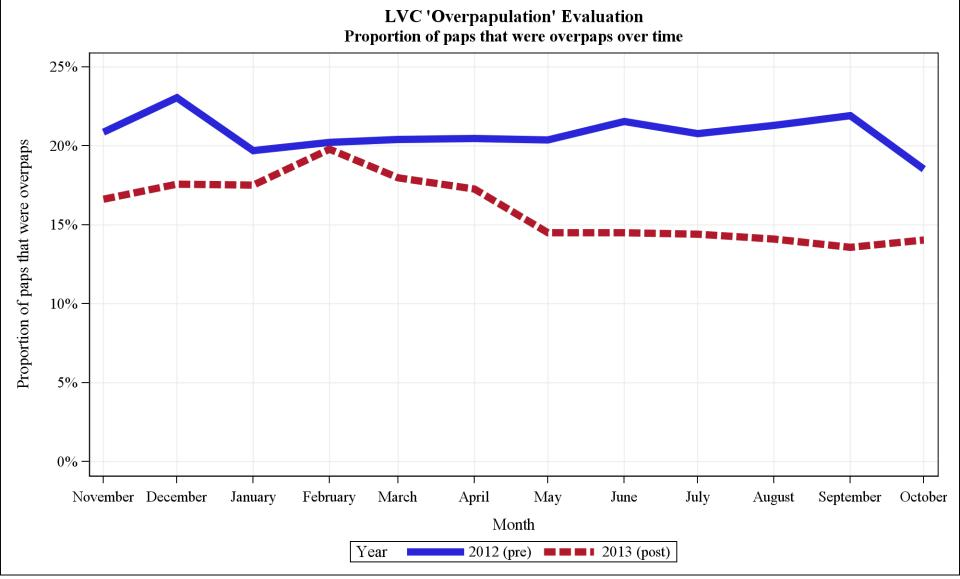
Cervical cancer screening for average risk women is recommended every 3 years, ages 21 to 65. Recognizing that there are a small number of women who should get paps at a one year interval (follow up of previous abnormals, or high risk populations), "over-papulation" is defined as a pap smear that falls between 15 months and 30 months from a prior pap smear.

Example: Proportion of panel aged 75+ with PSA test in 2012 with number at risk in lower part of figure



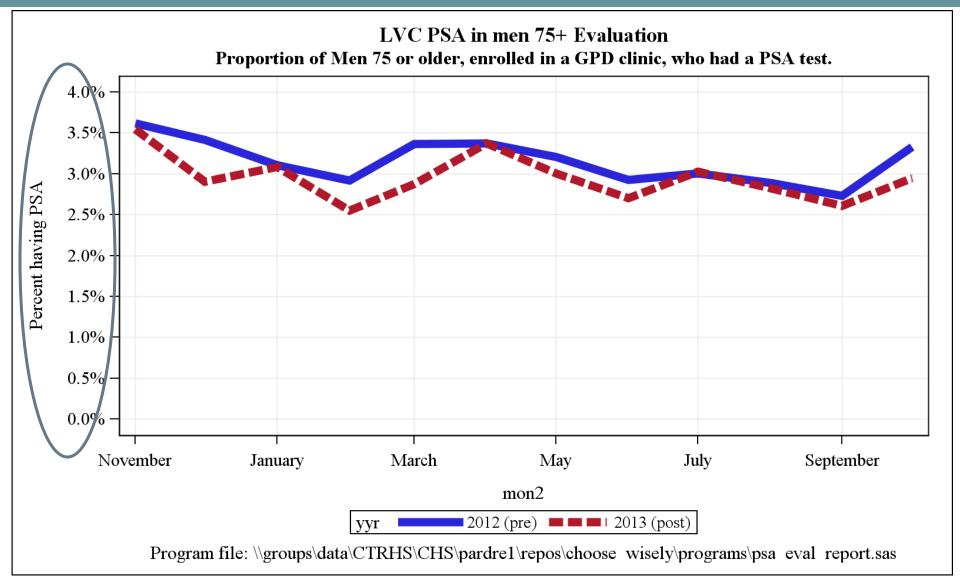


26% Reduction In Too Frequent Paps GroupHealth.



Small Statistically Insignificant Decrease In PSA Testing in Men Over 75





Group Health Ongoing Work



Chemotherapy at the end of life

Consumer Reports handouts in urgent care settings

2015 grant

- Imaging for headache
- Overpapulation
- Antibiotic use for URI

Headache Imaging



Neurology and Urgent Care (n too small for PC)


Prov ID	Head HEI Orders	HA HEI Order Per 100 HA Visit	<u>HA HEI Order</u> Per100 HAPt
А	577	11	32
В	488	23	57
С	452	8	28
D	434	9	22
E	351	9	22
F	281	13	24
G	248	12	29
Н	254	3	11
I	248	4	13
J	209	13	31
К	174	4	10

Urgent Care

Antibiotics for sinusitis

Imaging for low back pain

CT for headache



Antibiotics for a sore throat, cough, or runny nose

When children need them—and when they don't

f your child has a sore throat, cough, or runny nose, you might expect the doctor to prescribe antibiotics. But most of the time, children don't need antibiotics to treat a respiratory illness. In fact, antibiotics can do more harm than good. Here's why:

Antibiotics fight bacteria, not viruses.

If your child has a bacterial infection, antibiotics may help. But if your child has a virus, antibiotics will not help your child feel better or keep others from getting sick.

- · Most colds and flus are viruses.
- Chest colds, such as bronchitis, are also usually caused by viruses. Bronchitis is a cough with a lot of thick, sticky phlegm or mucus. Cigarette smoke and particles in the air can also cause bronchitis. But bacteria are not usually the cause.
- Most sinus infections (sinusitis) are also from viruses. The symptoms are a lot of mucus in the nose and post-nasal drip. Mucus that is colored does not necessarily mean your child has a bacterial infection.



In most cases, antibiotics will not help your child. Usually, antibiotics do not work against colds, flu, bronchitis, or sinus infections because these are viruses. Sometimes bacteria cause sinus infections, but even then the infection usually clears up on its own in a week or so. Many common ear infections also clear up on their own without antibiotics.

Some sore throats, like strep throat, are bacterial infections. Symptoms include fever, redness, and trouble swallowing. However, most children who have these symptoms do not have strep throat. Your child should have a strep test to confirm that it's strep, and then, if they're needed, the doctor will prescribe antibiotics.

Engaging Front Line Providers



The questions we asked...focus groups with purpose:

- Understand how individual level reports with complete transparency were received
- What additional tools are needed to reduce low value care delivery
- What additional measures (from Choosing Wisely or other) should be added



"I was taken aback because I didn't realize how high my referrals were...I need to take a closer look at my reflexes"

"Having information on the cost of my panel made me start to think about the costs for different things"

"Seeing my information helped me be more selfaware of my practice behavior – that's probably a good start"



Barriers to Decreasing Low Value Care

■ 5-Significant barrier ■ 4 ■ 3 ■ 2 ■ 1-Not at all a barrier								
Time constraints in appointments	5 14%			30%	30	0% 15%	12%	
Patients' preferences can be challenging				35%		36%	16% 5%	
Community standards of care	16%		:	27%	25%	17%	15%	
ear of patient dissatisfaction-not getting test	1	14%		%	26%	27%	7%	
Patients' knowledge about LVC harm	12	:%	24%		33%	16%	15%	
Availability of tools to share with patients	14%		22%		34%	19	% 11%	
Fear of litigation	1 11%		20%	22%	3	1%	16%	
My relationship with my patients		1	14%	29%		30%	19%	
My tolerance with uncertainty		16%	5	30%	36%	6	15%	
Support from Group Health leaders		11%		28%		56%		
Support from GH managers		12%	12% 25%		57%			
Support from GH staff		149	%	30%		50%		
Priority among clinic leadership 3		6 14% 29%		29%	54%			



IMPLEMENTATION

- System-wide
- Video-based patient decision aids
- 12 preference-sensitive conditions related to elective surgeries

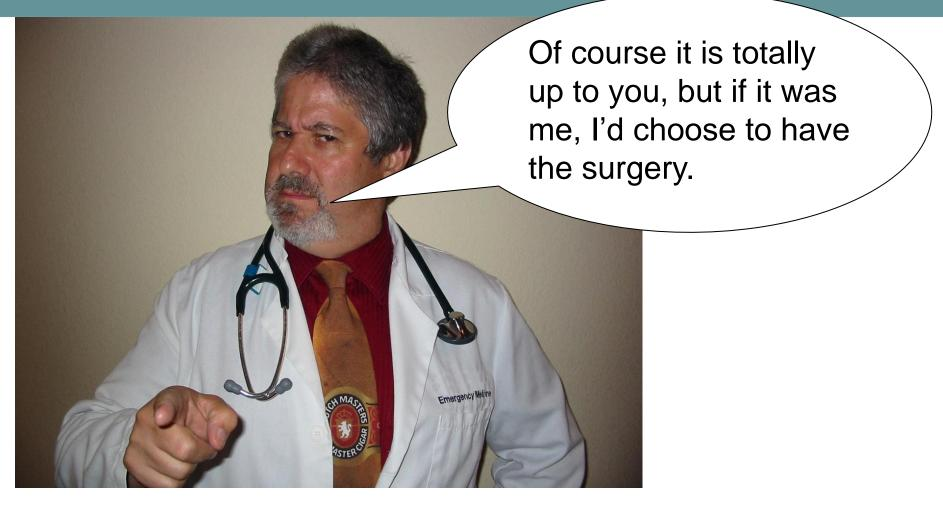


EXPECTED OUTCOMES

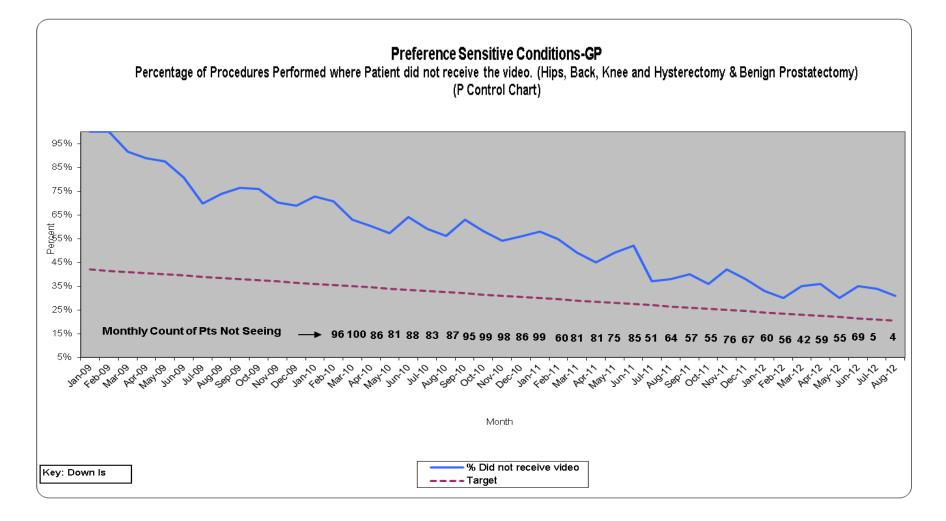
- Improve patient knowledge
- Improve patient satisfaction
- Establish actual rate of demand
- Reduce unwarranted variation

I Already DO Shared Decision-Making





Process Measure – "defect measure" Shows Fewer Missed Opportunities for DA Delivery



GroupHealth.



SHARED DECISION MAKING

By David Arterburn, Robert Wellman, Emily Westbrook, Carolyn Rutter, Tyler Ross, David McCulloch, Matthew Handley, and Charles Jung

Introducing Decision Aids At Group Health Was Linked To Sharply Lower Hip And Knee Surgery Rates And Costs

DOI: 10.1377/hlthaff.2011.0686 HEALTH AFFAIRS 31, NO. 9 (2012): -02012 Project HOPE---The People-to-People Health Foundation, Inc.

ABSTRACT Decision aids are evidence-based sources of health information that can help patients make informed treatment decisions. However, little is known about how decision aids affect health care use when they are implemented outside of randomized controlled clinical trials. We conducted an observational study to examine the associations between introducing decision aids for hip and knee osteoarthritis and rates of joint replacement surgery and costs in a large health system in

David Arterburn

(arterburn.d@ghc.org) is a general internist and associate investigator at Group Health Research Institute and an affiliate associate professor at the University of Washington, in Seattle.

Robert Wellman is a

introduction of decision aids was associated with 26 percent fewer hip replacement surgeries, 38 percent fewer knee replacements, and 12–21 percent lower costs over six months. These findings support the

preferences, may reduce rates of elective surgery and lower costs.

Carolyn Rutter is a biostatistician and senior investigator at Group Health



96% OF 2,156 PATIENTS SURVEYED

Decision aid videos helped me understand my treatment choices





OF 2,139 PATIENTS SURVEYED

Decision aid videos helped me prepare to talk with my provider

Shared Decision-Making Video



Moving Forward



National CW grant with WSMA/WHA/Swedish/GHC

- Too frequent paps
- Imaging for Headache
- Antibiotics for URI

Chemo at the end of life

Continued investment in SDM (Maternity DAs, training for all staff)

Continue to promote the use of peer comparison data to improve conversations within our group

Appendix



Details of Choosing Wisely Intervention

- Clinic and provider specific distribution of "overuse"
 - Distribution to clinic chiefs for discussion at clinic meeting
- Disseminated with:
 - Orientation to resource stewardship and Choosing Wisely
 - Measurement information
 - What are our guidelines; why concerned about overuse; what and how are we measuring; what difference does it make to reduce overuse for these specific measures (includes specific harms and costs)

GroupHealth.

- Tools:
 - EPIC SmartPhrases to talk with patients about why these tests are not recommended
 - Podcasts

Details of Trigger Tool Intervention



- Provide feedback within 4 days of test ordering
- Real-time, systematic identification:
 - Too frequent paps
 - PSA testing in men over 75
- Requires chart review about 30 seconds per chart
- Standard Email sent out to ordering clinician and chief
 - Information about the specific test, including patient ID and date of ordering
 - brief summary of clinical issue and link to a published "clinical pearl" about the topic

Focus Group Findings: Information Providers Want



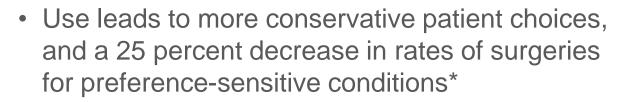
- Up-to-date
- Outcomes, not process
- Actionable
- Clear guidelines for targets for "excellence"
- Cascade of costs for low value services
- More information/training on how to have conversations about handling uncertainty and saying "no" to patients

Findings From Our Medical Group Survey Group Health Providers Believe...



- Resource stewardship reports useful
- There is pressure from patients to order more tests
- They have changed their practice in the last 12 months to decrease low value care
- Their patients listen to them
- Conversations are increasing with patients about unnecessary testing
- Are more comfortable discussing low value care with patients than with other providers

Shared Decision-Making



- Users felt the decision aid video and booklet helped them:
 - Better understand their condition
 - Understand treatment alternatives
 - Have more informed conversations with their doctor
- Example Outcomes:
 - 26% to 38% fewer joint replacement surgeries and 12% to 21% lower costs**
 - 27% to 32% lower rates of surgery or treatment for men with prostate conditions***



Treatment options videos/booklets

- Hip osteoarthritis
- Knee osteoarthritis
- Chronic low back pain
- Acute low back pain
- Spinal stenosis
- Herniated disc
- Coronary artery disease
- Benign Prostatic Hyperplasia
- Uterine fibroids
- Abnormal uterine bleeding
- Early stage breast cancer
- Breast reconstruction
- Ductal carcinoma in situ
- Bariatric surgery
- Torn meniscus (booklet only)
- Early Knee Osteoarthritis (booklet only)

^{*} Stacy et al., Cochrane Database of Systematic Reviews 2014.

TAB 4



HCA/PEBB PROGRAM MEMBER ENGAGEMENT INITIATIVE



Value-Based Purchasing (VBP) & Member Engagement

- <u>HB 2572</u> requires HCA to increase value-based contracting and other payment incentives that promote quality, efficiency, cost savings, and health improvement.
- <u>Healthier Washington</u> aims to drive 80% of statefinanced health care and 50% of the commercial market to VBP by 2020.
- <u>Fundamentals Map Key Goal of Triple Aim</u>: Better Health, Better Care, Lower Cost.
- Member engagement is a critical component of achieving these VBP requirements and goals.



Health Literacy

"The degree to which individuals have the capacity to obtain, process, and understand basic health information and services needed to make appropriate health decisions."

(Ratzan and Parker, 2000)



Goal: Every PEBB Program member will have the right information, at the right time, in order to make the right choice about their health care.



Health Literacy Continuum of Engagement

	Informed	Engaged	Empowered
Health Plans	Members receive information about their choices	Members understand differences between health plan choices	Members understand how different health plan choices impact what is important to them
Health Care	Patients receive information about a diagnosis	Patients are asked about their preferences in treatment plan	Treatment decisions are made based on patient preferences, medical evidence, and clinical judgment.

Health Affairs, February 2013 vol. 32 no. 2 223-231



HCA/PEBB Member Engagement Strategies

Physician Driven Strategies (e.g., Shared Decision Making)		Consumer/Member Driven Strategies (e.g., SmartHealth, Savvy Shopper)	
	PEBB Pr Mem	U	
Payer Driven Strategies (e.g., Cost & Quality Transparency Tools)		Purchaser Driven Strategies (e.g., Health Plan Selector, SmartHealth)	



Physician Driven Strategies

- Required in the ACP plans
- Part of the Bree Collaborative criteria for total joint replacement bundles
- Required as part of TJR Bundle
- Shared Decision Making



Consumer/Member Driven Strategies

- SmartHealth
- Savvy Shopper, Choosing Wisely, Own Your Health
- Newsletter
- HCA/PEBB Program website redesign
- Training series use of appropriate care TBD
- Webinar series TBD
- Healthwise online
- Community Checkup (Washington Health Alliance)



Plan/Payer Driven Strategies

- Plan Online Tools
- Procurement for health literacy tools
- COC
- Screening reminders
- Online
 - Email with Provider
 - Rx refill
 - Test Results and Trending



Purchaser Driven Strategies

- SmartHealth
- Community Check-up
- Interactive Health Plan Selection tool
- PEBB Program website / mobile
- Kitchen table toolkits, newsletters
- Chronic Condition programs: DCP
- Risk Reduction programs: DPP, Tobacco Cessation





WHO WE ARE



Total Members Served 357,731

Avg. Age: 47

Active, COBRA, and Self-pay Members

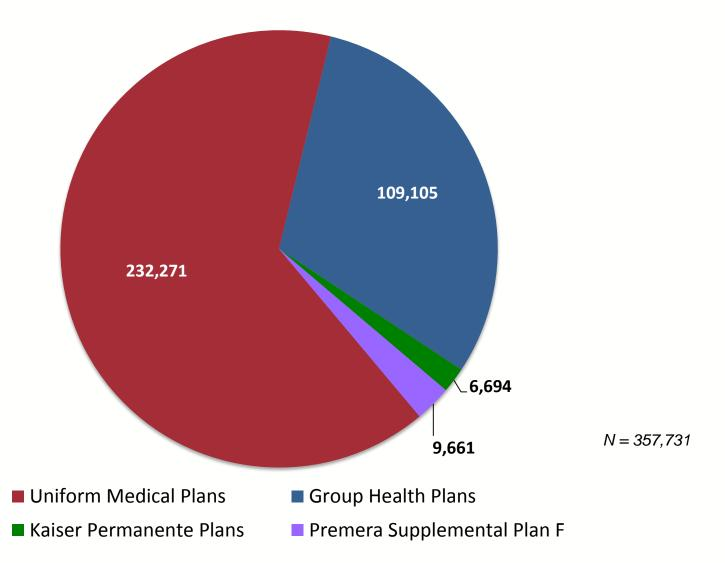
261,804 *Avg. Age: 38*

Retiree Members

95,927 *Avg. Age: 71*

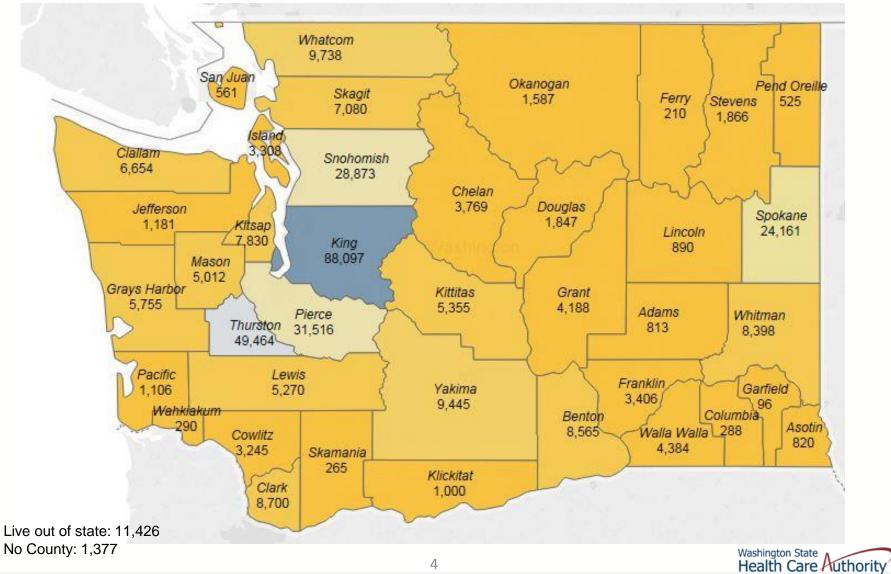


What plans are our members in?





Where do our members live?



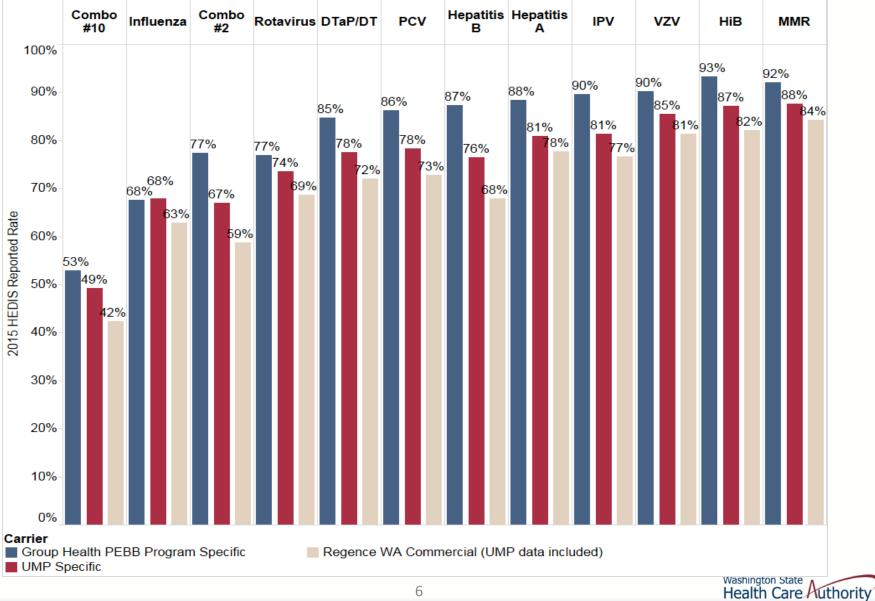
4



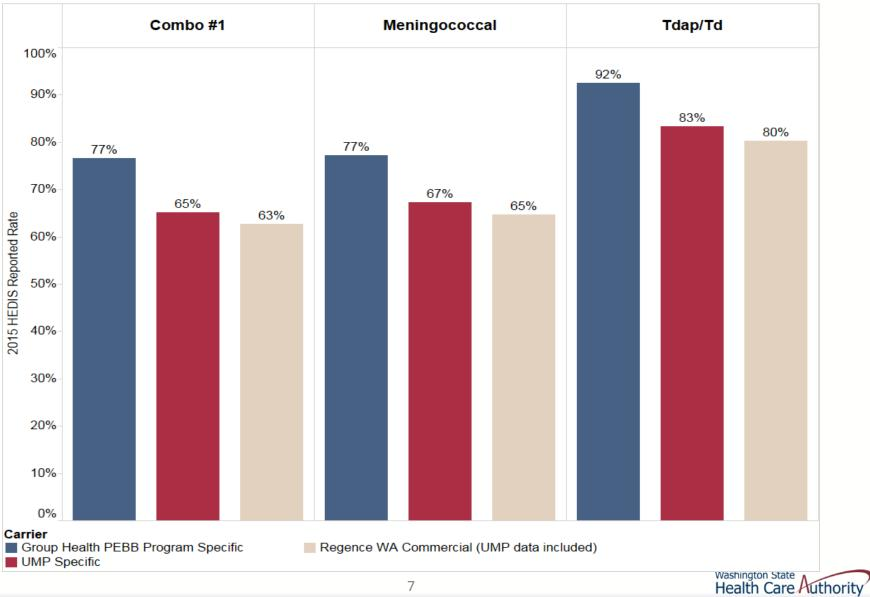
HOW DO OUR PLANS MEASURE UP?



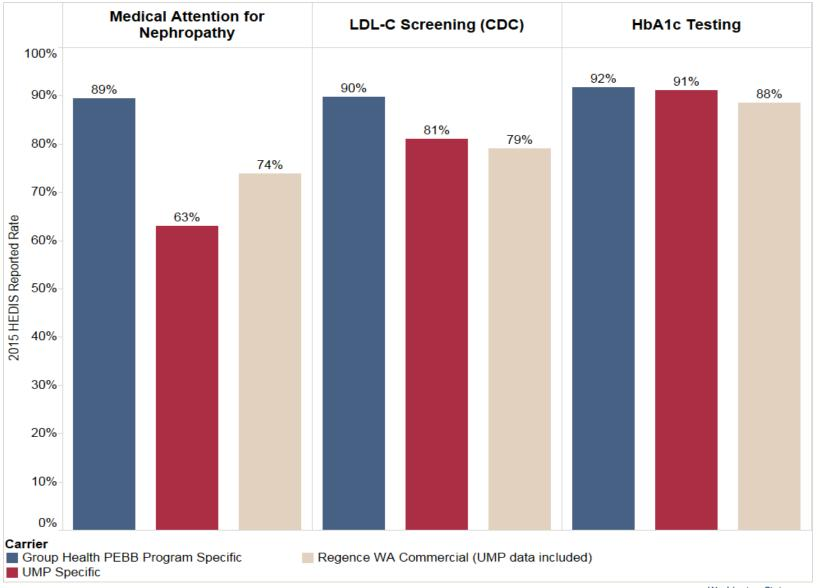
2015 HEDIS Report - Childhood Immunizations



Adolescent Immunizations

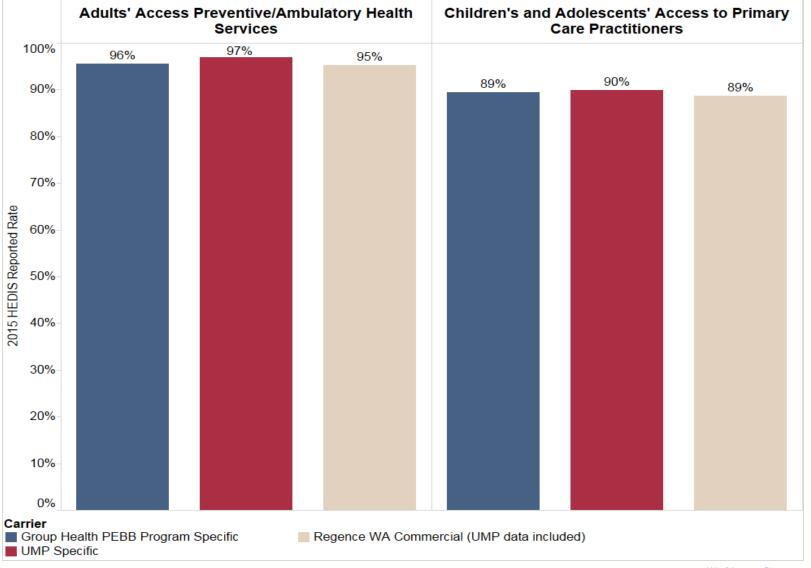


Comprehensive Diabetes Care

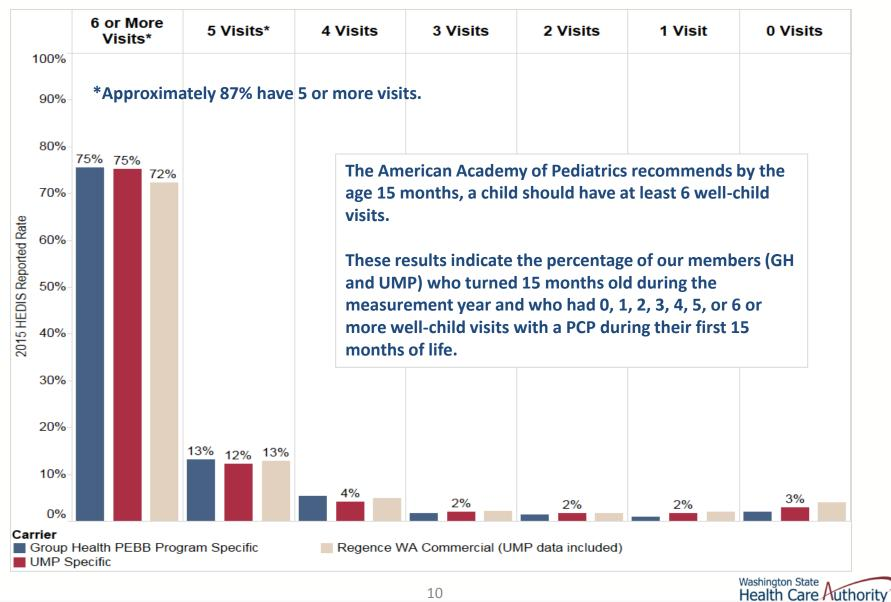


Washington State Health Care Authority

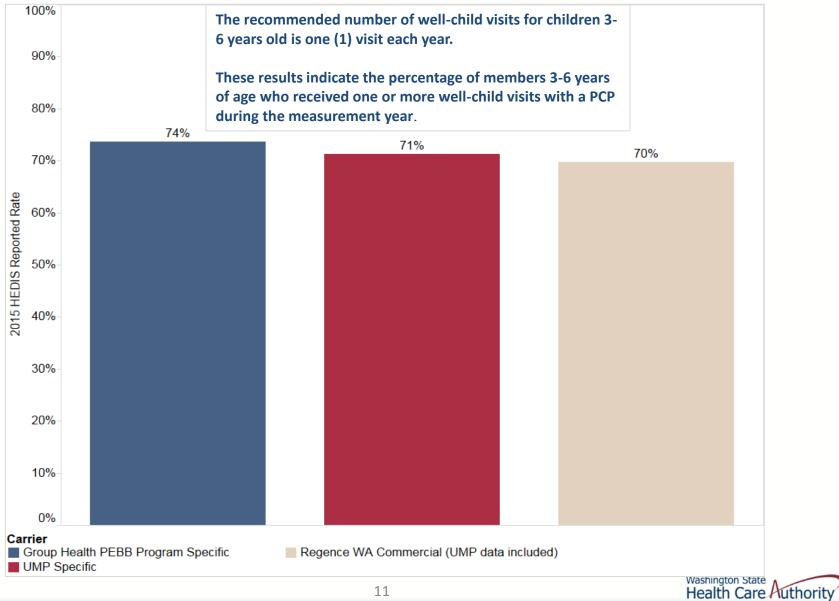
Access to Care: Adults and Children



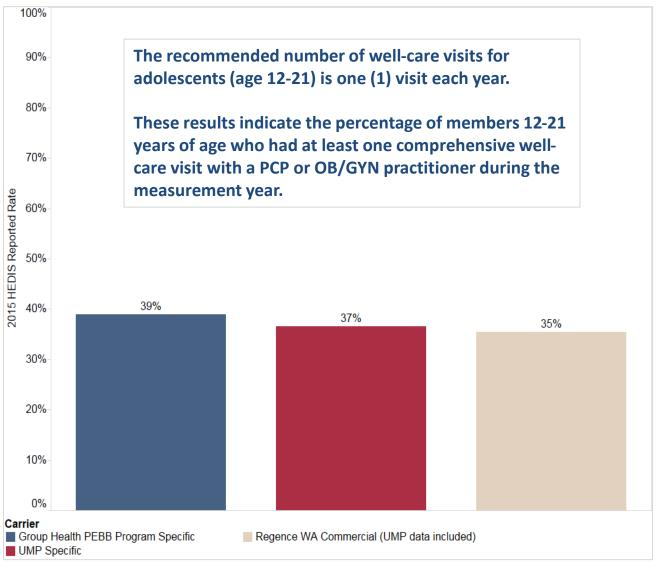
Well-Child Visits First 15 Months of Life



Well-Child Visits 3-6 years of age

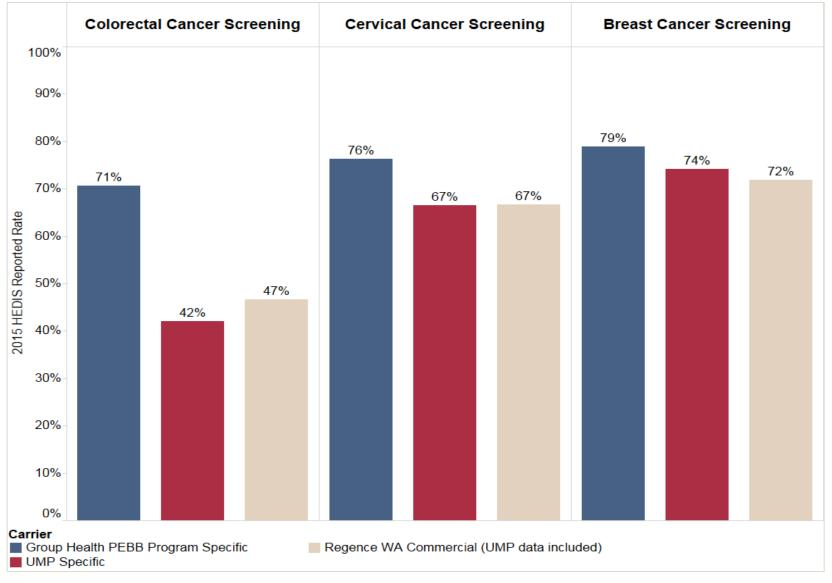


Well-Care Visits for Adolescents



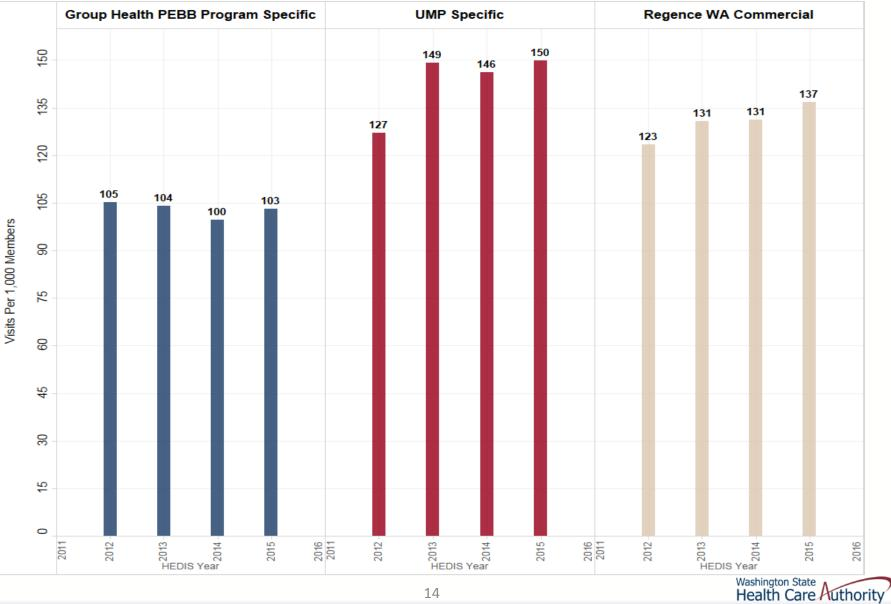
Washington State Health Care Authority

Cancer Screenings





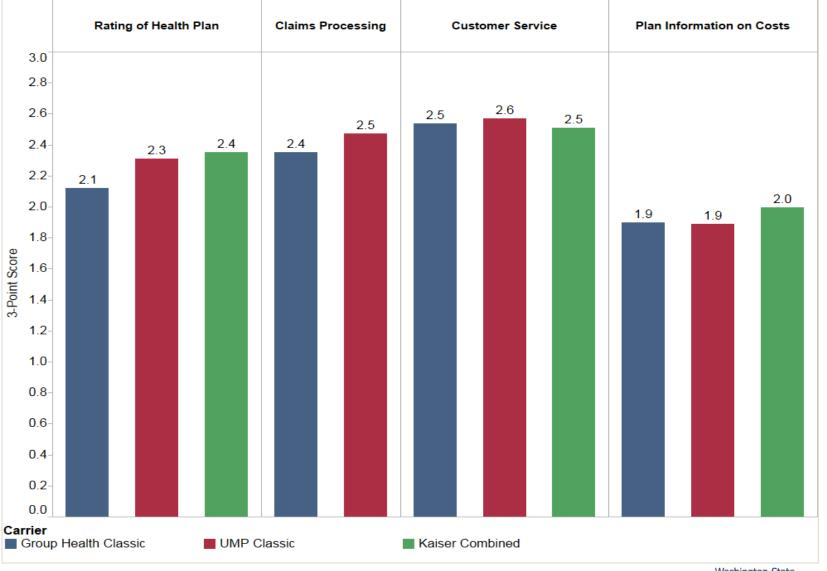
Outpatient Use: Emergency Department



14

Health Plan Related Measures

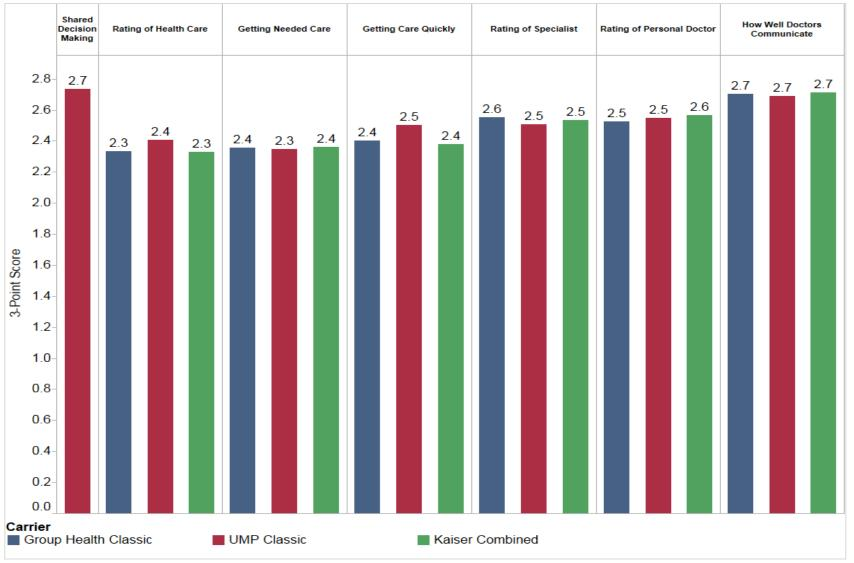
2015 Consumer Assessment of Healthcare Providers & Systems (CAHPS) Results



Washington State Health Care Authority

Health Care Related Measures

2015 Consumer Assessment of Healthcare Providers & Systems (CAHPS) Results



Washington State Health Care Authority

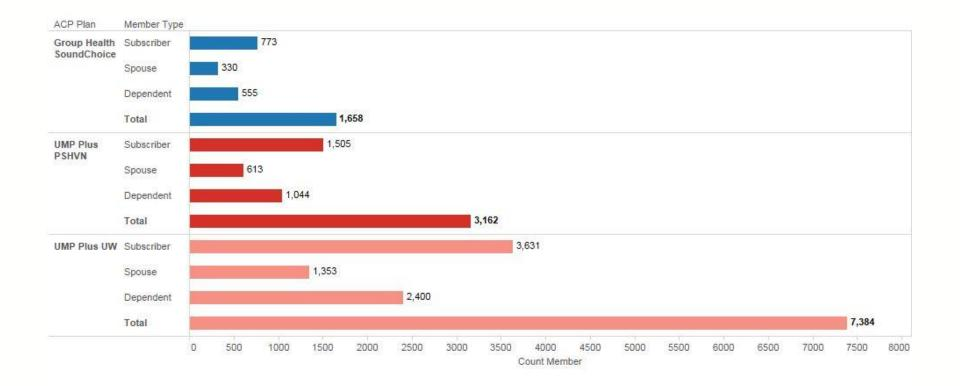
TAB 5



VALUE-BASED PURCHASING: NEW PLAN ENROLLMENT RESULTS



12,000 Enrolled in New Plans for 2016





New Plan Enrollment for 2016

- Demographics:
 - Average age of ~33 years old
 - -45% Female, 55% Male
- The vast majority of members in UMP Plus came from UMP Classic or UMP CDHP
 - 1,195/1,494 for PSHVN
 - 2,943/3,606 for UWMedACN
- Almost all GH SoundChoice members came from other GH plans (680/765)



Open Enrollment Survey Results

 What do PEBB Program members want from their plan?

good-benefits satisfied-with-plan quality-of-care value COSt providers-in-network

patient-experience familiarity-with-plan

improve health



Open Enrollment Survey Results

• What do members want who enrolled in new plans?





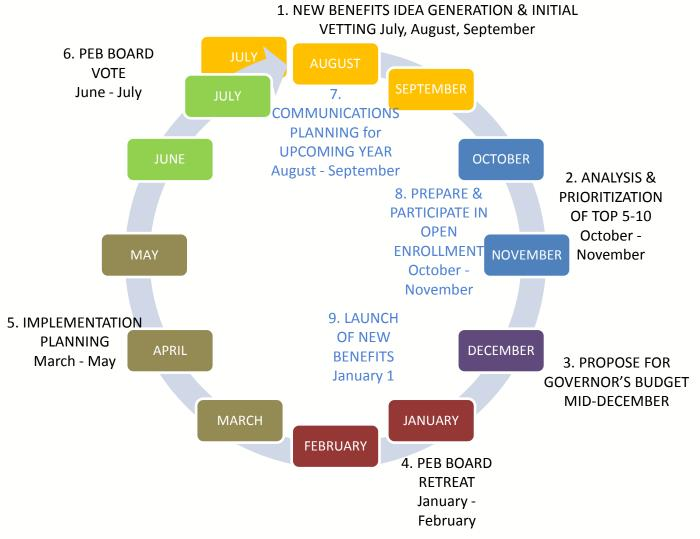
TAB 6



LOOKING AHEAD TO 2017



PEB BENEFIT PLANNING & IMPLEMENTATION CALENDAR





HCA PEBB Program Strategic Priorities Roadmap 2016 - 2018				
Our Mission:	Provide high quality health care through innovative health policies and purchasing strategies			
Our Vision:	A healthier Washington			
Our Values:	People First, Respect, Leadership, Public Service, Innovation, Collaboration, Service Excellence, Stewardship			
The Triple Aim:	Better health, Better care, and Lower costs for Washington residents			
2019 Goal:	80 percent of state-purchased health care will be value-based			

Initiative	2016	2017	2018
MEMBER ENGAGEMENT	Define Scope Create Plan	• Implement	• Implement
ACP EXPANSION	 Define Scope Plan Contract	• Implement	
REPLACE PAY1			
RE-PROCURE UMP TPA	Prepare RFP	 Issue RFP Select Apparent Successful Bidder 	
ENHANCE PEB DATA ANALYTICS			
DEVELOP BUNDLED EPISODES	NegotiationsContracts	 Implement TJR and TPA contracts Prepare next bundle? 	
RE-PROCURE LIFE INSURANCE	 RFP Negotiations Contract	• Implement	
CADILLAC TAX	• Identify	• Implement	
EMPLOYER SHARED RESPONSIBILITY	• Implement	 Implement changes/additions 	
UW WORKDAY IMPLEMENTATION	 Production Implementation	 Stabilization Implement additional processes 	

2017 Proposed Benefit Changes

Driven by...

- Legislature
- Constituent requests
- Plan recommendations
- Industry trends
- Board recommendations

Prioritized List

- 100% coverage for male sterilization
- Remove dental restriction
- Increase nutritional counseling visits
- Site of care for medical drugs
- Redesign long-term disability benefit
- Centers of Excellence for Total Joint replacement

