

Apple Health Managed Care

Health Plan Report

CAHPS® 5.0H

Child Medicaid with Chronic Conditions



August 2015



This report was prepared under a subcontract with Qualis Health under contract K1324 with the Washington State Health Care Authority to conduct External Quality Review and Quality Improvement Activities to meet 42 CFR §462 and 42 CFR §438, Managed Care, Subpart E, External Quality Review.

As Washington's Medicaid External Quality Review Organization (EQRO), Qualis Health provides external quality review and supports quality improvement for enrollees of Washington Apple Health managed care programs and the managed mental healthcare services. For more information, visit us online at: www.QualisHealth.org/WAEQRO.



Methodology and Definitions 2 Executive Summary 6 Key Strengths and Opportunities for Improvement 11 Priority Matrices 13 General Population 13 Overall Ratings 14 Composites Summary 15 General Council Summary 16 Getting Needed Care 17 Getting Care Quickly 18 How Well Doctors Communicate 19 Customer Service 20 Shared Decision Making 21 Access to Specialized Services 22 Family Centered Care: Personal Doctor or Nurse Who Knows Child 23 Cord Population 25 Cord Population 26 Cord Population 27 Cest Population 28 Cord Population 28 Cord Population 28 Cord Population 28 Cord Population 29 Cord Population 29 Cord Population 29 Cord Population 29 <td< th=""><th>Using This Report</th><th>. 1</th></td<>	Using This Report	. 1
Priority Matrices 13 General Population 14 Overall Ratings 15 Composites 15 Composite Item Summary 16 Getting Needed Care 17 Getting Needed Care 17 Getting Care Quickly 18 How Well Doctors Communicate 19 Customer Service 29 Shared Decision Making 21 Access to Specialized Services 22 Family Centered Care: Personal Doctor or Nurse Who Knows Child 23 Coordination of Care 24 CCC Population 26 Composite 26 Composite Item Summary 26 Composite Item Summary 27 Getting Care Quickly 29 How Well Doctors Communicate 30 Customer Service 31 Shared Decision Making 32 Access to Specialized Services 33 Family Centered Care: Personal Doctor or Nurse Who Knows Child 34 Coordination of Care 38 Rating of perso		
Priority Matrices 13 General Population 14 Overall Ratings 15 Composites 15 Composite Item Summary 16 Getting Needed Care 17 Getting Needed Care 17 Getting Care Quickly 18 How Well Doctors Communicate 19 Customer Service 29 Shared Decision Making 21 Access to Specialized Services 22 Family Centered Care: Personal Doctor or Nurse Who Knows Child 23 Coordination of Care 24 CCC Population 26 Composite 26 Composite Item Summary 26 Composite Item Summary 27 Getting Care Quickly 29 How Well Doctors Communicate 30 Customer Service 31 Shared Decision Making 32 Access to Specialized Services 33 Family Centered Care: Personal Doctor or Nurse Who Knows Child 34 Coordination of Care 38 Rating of perso	Executive Summary	6
Priority Matrices 13 General Population 14 Overall Ratings 15 Composites 15 Composite Item Summary 16 Getting Needed Care 17 Getting Needed Care 17 Getting Care Quickly 18 How Well Doctors Communicate 19 Customer Service 29 Shared Decision Making 21 Access to Specialized Services 22 Family Centered Care: Personal Doctor or Nurse Who Knows Child 23 Coordination of Care 24 CCC Population 26 Composite 26 Composite Item Summary 26 Composite Item Summary 27 Getting Care Quickly 29 How Well Doctors Communicate 30 Customer Service 31 Shared Decision Making 32 Access to Specialized Services 33 Family Centered Care: Personal Doctor or Nurse Who Knows Child 34 Coordination of Care 38 Rating of perso	Key Strengths and Opportunities for Improvement	. 11
General Population		
General Population	Priority Matrices	. 13
Composites 15	General Population	
Composite Item Summary		
Getting Needed Care 17 Getting Care Quickly 18 How Well Doctors Communicate 19 Customer Service 20 Shared Decision Making 21 Access to Specialized Services 22 Family Centered Care: Personal Doctor or Nurse Who Knows Child 23 Coordination of Care 24 CCC Population 26 Overall Ratings 25 Composites 26 Composite Item Summary 27 Getting Needed Care 28 Getting Needed Care 28 Getting Care Quickly 29 How Well Doctors Communicate 30 Customer Service 31 Shared Decision Making 32 Access to Specialized Services 33 Family Centered Care: Personal Doctor or Nurse Who Knows Child 34 Coverall Ratings 38 Rating of all health care 38 Rating of specialist seem most often 40 Rating of specialist seem most often 40 Rating of specialist seem most often	Composites	. 15
Getting Care Quickly 18 How Well Doctors Communicate 19 Customer Service 20 Shared Decision Making 21 Access to Specialized Services 22 Family Centered Care: Personal Doctor or Nurse Who Knows Child 23 Coordination of Care 24 CCC Population 26 Overall Ratings 25 Composites 26 Composite lem Summary 27 Getting Needed Care 28 Getting Needed Care 28 Getting Needed Care 30 Customer Service 31 Shared Decision Making 32 Access to Specialized Services 33 Family Centered Care: Personal Doctor or Nurse Who Knows Child 34 Coordination of Care 35 Items Most Highly Correlated with Satisfaction 36 Overall Ratings 38 Rating of specialist seen most often 40 Rating of specialist seen most often 40 Rating of specialist seen most often 41 Composites	Composite Item Summary	. 16
How Well Doctors Communicate 19	Getting Needed Care	. 17
Customer Service 20 Shared Decision Making 21 Access to Specialized Services 22 Family Centered Care: Personal Doctor or Nurse Who Knows Child 23 Coordination of Care 24 CCC Population 25 Overall Ratings 25 Composites 26 Composite Item Summary 27 Getting Needed Care 28 Getting Care Quickly 29 How Well Doctors Communicate 30 Customer Service 31 Shared Decision Making 32 Access to Specialized Services 33 Family Centered Care: Personal Doctor or Nurse Who Knows Child 34 Coordination of Care 35 Items Most Highly Correlated with Satisfaction 36 Overall Ratings 38 Rating of all health care 38 Rating of personal doctor 39 Rating of personal doctor 39 Rating of health plan 41 Composites 43 Getting Needed Care 44 <	Getting Care Quickly	. 18
Shared Decision Making	How Well Doctors Communicate	. 19
Access to Specialized Šervices Family Centered Care: Personal Doctor or Nurse Who Knows Child Coordination of Care CCC Population Overall Ratings Composites Composites Composite Item Summary Getting Needed Care Getting Care Quickly How Well Doctors Communicate Coustomer Service Stating Care Service Stating Care Cuickly Access to Specialized Services Safating of personal doctor or Nurse Who Knows Child Safating of personal doctor Service Stating of all health care Rating of personal doctor Rating of personal doctor Service Stating of personal doctor Service Safating Of peatlh plan Service Safating Of peatling plan Service Safating Of peatling plan Service Safating Care Quickly How Well Doctors Communicate So Customer Service Shared Decision Making Safating Care Personal Doctor or Nurse Who Knows Child Safating Care Personal Doctor or Nurse Who Knows Child Safating Of peatling plan Service Safating Care Servi		
Family Centered Care: Personal Doctor or Nurse Who Knows Child 23 Coordination of Care 24 CCC Population 25 Overall Ratings 25 Composites 26 Composite Item Summary 27 Getting Needed Care 28 Getting Care Quickly 29 How Well Doctors Communicate 30 Customer Service 31 Shared Decision Making 32 Access to Specialized Services 33 Family Centered Care: Personal Doctor or Nurse Who Knows Child 34 Coordination of Care 35 Items Most Highly Correlated with Satisfaction 36 Overall Ratings 38 Rating of personal doctor 38 Rating of specialist seen most often 40 Rating of specialist seen most often 40 Rating Needed Care 43 Getting Needed Care 44 Getting Care Quickly 47 How Well Doctors Communicate 50 Customer Service 55 Shared Decision Making 58 Access to Specialized Services 62<	Shared Decision Making	
Coordination of Care 24	Access to Specialized Services	. 22
Coordination of Care 24	Family Centered Care: Personal Doctor or Nurse Who Knows Child	. 23
CCC Population 25 Overall Ratings 25 Composites 26 Composite Item Summary 27 Getting Needed Care 28 Getting Care Quickly 29 How Well Doctors Communicate 30 Customer Service 31 Shared Decision Making 32 Access to Specialized Services 33 Family Centered Care: Personal Doctor or Nurse Who Knows Child 34 Coordination of Care 35 Items Most Highly Correlated with Satisfaction 36 Overall Ratings 38 Rating of all health care 38 Rating of specialist seen most often 40 Rating of specialist seen most often 40 Rating of health plan 41 Composites 43 Getting Needed Care 44 Getting Needed Care 55 Customer Service 55 Shared Decision Making 58 Access to Specialized Services 62 Customer Service 55 Shared Decision Making 66 Access to Specialized Serv	Coordination of Care	. 24
Overall Ratings 25 Composites 26 Composite Item Summary 27 Getting Needed Care 28 Getting Care Quickly 29 How Well Doctors Communicate 30 Customer Service 31 Shared Decision Making 32 Access to Specialized Services 33 Family Centered Care: Personal Doctor or Nurse Who Knows Child 34 Coordination of Care 35 Items Most Highly Correlated with Satisfaction 36 Overall Ratings 38 Rating of all health care 38 Rating of personal doctor 39 Rating of personal doctor 39 Rating of specialist seen most often 40 Rating of health plan 41 Composites 43 Getting Needed Care 44 Getting Needed Care 44 Getting Needed Care 55 Shared Decision Making 58 Access to Specialized Services 55 Shared Decision Making 58	CCC Population	
Composites	Overall Ratings	. 25
Composite Item Summary 27 Getting Needed Care 28 Getting Needed Care 28 Getting Care Quickly 29 How Well Doctors Communicate 30 Customer Service 31 Shared Decision Making 32 Access to Specialized Services 33 Family Centered Care: Personal Doctor or Nurse Who Knows Child 34 Coordination of Care 35 Starting of Items Most Highly Correlated with Satisfaction 36 Starting of all health care 38 Rating of personal doctor 39 Rating of personal doctor 39 Rating of health plan 41 Composites 41 Composites 42 Getting Needed Care 44 Getting Care Quickly 47 How Well Doctors Communicate 50 Customer Service 55 Shared Decision Making 58 Access to Specialized Services 52 Family Centered Care: Personal Doctor or Nurse Who Knows Child 66 Coordination of Care 70 Single Items 73 Supplemental Item Measures 85 Appendices Appendices Appendices Appendices Appendice 48 Appendices Appendice Appendices Appendice Appendices Appendice	Composites	. 26
Getting Needed Care 28 Getting Care Quickly 29 How Well Doctors Communicate 30 Customer Service 31 Shared Decision Making 32 Access to Specialized Services 33 Family Centered Care: Personal Doctor or Nurse Who Knows Child 34 Coordination of Care 35 Items Most Highly Correlated with Satisfaction 36 Overall Ratings 8 Rating of all health care 38 Rating of personal doctor 39 Rating of specialist seen most often 40 Rating of health plan 41 Composites 43 Getting Needed Care 44 Getting Needed Care 44 Getting Care Quickly 47 How Well Doctors Communicate 55 Customer Service 55 Shared Decision Making 55 Access to Specialized Services 62 Family Centered Care: Personal Doctor or Nurse Who Knows Child 66 Coordination of Care 70 Single Items	Composite Item Summary	. 27
Getting Care Quickly 29 How Well Doctors Communicate 30 Customer Service 31 Shared Decision Making 32 Access to Specialized Services 33 Family Centered Care: Personal Doctor or Nurse Who Knows Child 34 Coordination of Care 35 Items Most Highly Correlated with Satisfaction 36 Overall Ratings 8 Rating of all health care 38 Rating of personal doctor 39 Rating of specialist seen most often 40 Rating of specialist seen most often 40 Rating of health plan 41 Composites 43 Getting Needed Care 44 Getting Needed Care 44 Getting Care Quickly 47 How Well Doctors Communicate 50 Customer Service 55 Shared Decision Making 58 Access to Specialized Services 62 Family Centered Care: Personal Doctor or Nurse Who Knows Child 66 Coordination of Care 70 Single Items 73 Supplemental Item Measures	Getting Needed Care	. 28
How Well Doctors Communicate	Getting Care Quickly	. 29
Customer Service 31 Shared Decision Making 32 Access to Specialized Services 33 Family Centered Care: Personal Doctor or Nurse Who Knows Child 34 Coordination of Care 35 Items Most Highly Correlated with Satisfaction 36 Overall Ratings 38 Rating of all health care 38 Rating of personal doctor 39 Rating of specialist seen most often 40 Rating of health plan 41 Composites 43 Getting Needed Care 44 Getting Care Quickly 47 How Well Doctors Communicate 50 Customer Service 55 Shared Decision Making 58 Access to Specialized Services 58 Family Centered Care: Personal Doctor or Nurse Who Knows Child 66 Coordination of Care 70 Single Items 73 Supplemental Item Measures 85 Appendices Appendices	How Well Doctors Communicate	30
Shared Decision Making 32 Access to Specialized Services 33 Family Centered Care: Personal Doctor or Nurse Who Knows Child 34 Coordination of Care 35 Items Most Highly Correlated with Satisfaction 36 Overall Ratings 8 Rating of all health care 38 Rating of personal doctor 39 Rating of specialist seen most often 40 Rating of health plan 41 Composites 43 Getting Needed Care 44 Getting Needed Care 44 Getting Care Quickly 47 How Well Doctors Communicate 50 Customer Service 55 Shared Decision Making 58 Access to Specialized Services 62 Family Centered Care: Personal Doctor or Nurse Who Knows Child 66 Coordination of Care 70 Single Items 73 Supplemental Item Measures 85 Appendices Appendix A: Sample Disposition 88		
Access to Specialized Šervices		
Coordination of Care 35 Items Most Highly Correlated with Satisfaction 36 Overall Ratings 8 Rating of all health care 38 Rating of spersonal doctor 39 Rating of specialist seen most often 40 Rating of health plan 41 Composites 43 Getting Needed Care 44 Getting Care Quickly 47 How Well Doctors Communicate 50 Customer Service 55 Shared Decision Making 58 Access to Specialized Services 58 Family Centered Care: Personal Doctor or Nurse Who Knows Child 66 Coordination of Care 70 Single Items 73 Supplemental Item Measures 85 Appendices Appendix A: Sample Disposition 88	Access to Specialized Services	
Coordination of Care 35 Items Most Highly Correlated with Satisfaction 36 Overall Ratings 8 Rating of all health care 38 Rating of spersonal doctor 39 Rating of specialist seen most often 40 Rating of health plan 41 Composites 43 Getting Needed Care 44 Getting Care Quickly 47 How Well Doctors Communicate 50 Customer Service 55 Shared Decision Making 58 Access to Specialized Services 58 Family Centered Care: Personal Doctor or Nurse Who Knows Child 66 Coordination of Care 70 Single Items 73 Supplemental Item Measures 85 Appendices Appendix A: Sample Disposition 88	Family Contered Care: Personal Doctor or Nurse Who Knows Child	. 33
Items Most Highly Correlated with Satisfaction 36 Overall Ratings 38 Rating of personal doctor 39 Rating of specialist seen most often 40 Rating of health plan 41 Composites 43 Getting Needed Care 44 Getting Care Quickly 47 How Well Doctors Communicate 50 Customer Service 55 Shared Decision Making 55 Access to Specialized Services 62 Family Centered Care: Personal Doctor or Nurse Who Knows Child 66 Coordination of Care 70 Single Items 73 Supplemental Item Measures 85 Appendices Appendix A: Sample Disposition 88	Coordination of Core	. 34
Overall Ratings Rating of all health care 38 Rating of personal doctor 39 Rating of specialist seen most often 40 Rating of health plan 41 Composites Getting Needed Care 44 Getting Care Quickly 47 How Well Doctors Communicate 50 Customer Service 55 Shared Decision Making 58 Access to Specialized Services 62 Family Centered Care: Personal Doctor or Nurse Who Knows Child 66 Coordination of Care 70 Single Items 73 Supplemental Item Measures 85 Appendices Appendices Appendix A: Sample Disposition 88	Coordination of Care	. 33
Rating of fall health care 38 Rating of personal doctor 39 Rating of specialist seen most often 40 Rating of health plan 41 Composites 43 Getting Needed Care 44 Getting Care Quickly 47 How Well Doctors Communicate 50 Customer Service 55 Shared Decision Making 58 Access to Specialized Services 62 Family Centered Care: Personal Doctor or Nurse Who Knows Child 66 Coordination of Care 70 Single Items 73 Supplemental Item Measures 85 Appendices 85 Appendices 88	Items Most Highly Correlated with Satisfaction	. 36
Rating of fall health care 38 Rating of personal doctor 39 Rating of specialist seen most often 40 Rating of health plan 41 Composites 43 Getting Needed Care 44 Getting Care Quickly 47 How Well Doctors Communicate 50 Customer Service 55 Shared Decision Making 58 Access to Specialized Services 62 Family Centered Care: Personal Doctor or Nurse Who Knows Child 66 Coordination of Care 70 Single Items 73 Supplemental Item Measures 85 Appendices 85 Appendices 88	O a sell Bartana	
Rating of personal doctor 39 Rating of specialist seen most often 40 Rating of health plan 41 Composites 43 Getting Needed Care 44 Getting Care Quickly 47 How Well Doctors Communicate 50 Customer Service 55 Shared Decision Making 58 Access to Specialized Services 62 Family Centered Care: Personal Doctor or Nurse Who Knows Child 66 Coordination of Care 70 Single Items 73 Supplemental Item Measures 85 Appendices 85 Appendices 88	Overali Ratings	
Rating of specialist seen most often 40 Rating of health plan 41 Composites 43 Getting Needed Care 44 Getting Care Quickly 47 How Well Doctors Communicate 50 Customer Service 55 Shared Decision Making 58 Access to Specialized Services 62 Family Centered Care: Personal Doctor or Nurse Who Knows Child 66 Coordination of Care 70 Single Items 73 Supplemental Item Measures 85 Appendices 85 Appendix A: Sample Disposition 88	Rating of all health care	. 38
Rating of health plan 41 Composites 43 Getting Needed Care 44 Getting Care Quickly 47 How Well Doctors Communicate 50 Customer Service 55 Shared Decision Making 58 Access to Specialized Services 62 Family Centered Care: Personal Doctor or Nurse Who Knows Child 66 Coordination of Care 70 Single Items 73 Supplemental Item Measures 85 Appendices 85 Appendix A: Sample Disposition 88	Rating of personal doctor	. 39
Composites 43 Getting Needed Care 44 Getting Care Quickly 47 How Well Doctors Communicate 50 Customer Service 55 Shared Decision Making 58 Access to Specialized Services 62 Family Centered Care: Personal Doctor or Nurse Who Knows Child 66 Coordination of Care 70 Single Items 73 Supplemental Item Measures 85 Appendices 85 Appendix A: Sample Disposition 88	Rating of specialist seen most often	. 40
Getting Needed Care 44 Getting Care Quickly 47 How Well Doctors Communicate 50 Customer Service 55 Shared Decision Making 58 Access to Specialized Services 62 Family Centered Care: Personal Doctor or Nurse Who Knows Child 66 Coordination of Care 70 Single Items 73 Supplemental Item Measures 85 Appendices 85 Appendix A: Sample Disposition 88	Rating of health plan	. 41
Getting Needed Care 44 Getting Care Quickly 47 How Well Doctors Communicate 50 Customer Service 55 Shared Decision Making 58 Access to Specialized Services 62 Family Centered Care: Personal Doctor or Nurse Who Knows Child 66 Coordination of Care 70 Single Items 73 Supplemental Item Measures 85 Appendices 85 Appendix A: Sample Disposition 88	_	
Getting Care Quickly 47 How Well Doctors Communicate 50 Customer Service 55 Shared Decision Making 58 Access to Specialized Services 62 Family Centered Care: Personal Doctor or Nurse Who Knows Child 66 Coordination of Care 70 Single Items 73 Supplemental Item Measures 85 Appendices 88 Appendix A: Sample Disposition 88	Composites	. 43
How Well Doctors Communicate	Getting Needed Care	. 44
Customer Service 55 Shared Decision Making 58 Access to Specialized Services 62 Family Centered Care: Personal Doctor or Nurse Who Knows Child 66 Coordination of Care 70 Single Items 73 Supplemental Item Measures 85 Appendices 85 Appendix A: Sample Disposition 88	Getting Care Quickly	. 47
Shared Decision Making 58 Access to Specialized Services 62 Family Centered Care: Personal Doctor or Nurse Who Knows Child 66 Coordination of Care 70 Single Items 73 Supplemental Item Measures 85 Appendices 85 Appendix A: Sample Disposition 88		
Access to Specialized Services 62 Family Centered Care: Personal Doctor or Nurse Who Knows Child 66 Coordination of Care 70 Single Items 73 Supplemental Item Measures 85 Appendices 88 Appendix A: Sample Disposition 88		
Family Centered Care: Personal Doctor or Nurse Who Knows Child 66 Coordination of Care 70 Single Items 73 Supplemental Item Measures 85 Appendices Appendix A: Sample Disposition 88		
Coordination of Care 70 Single Items 73 Supplemental Item Measures 85 Appendices Appendix A: Sample Disposition 88		
Single Items	Family Centered Care: Personal Doctor or Nurse Who Knows Child	. 66
Supplemental Item Measures	Coordination of Care	. 70
Supplemental Item Measures	Single Itoms	72
Appendices Appendix A: Sample Disposition		
Appendix A: Sample Disposition	Supplemental Item Measures	. 85
Appendix A: Sample Disposition	Appendices	
	Appendix A: Sample Disposition	. 88

Child Survey, August 2015

Using This Report

The Consumer Assessment of Healthcare Providers and Systems survey (CAHPS® 5.0H) is the most comprehensive tool available for assessing consumers' experiences with their health plans. CAHPS® 5.0H provides consumers, purchasers, health plans and state Medicaid programs with information about a broad range of key consumer issues. The survey instrument consists of eighty-three questions addressing areas such as getting care quickly, how well doctors communicate, global ratings of health care, access to specialized services and coordination of care. A set of questions collecting demographic data and additional supplemental items completes the survey.

This report summarizes the findings of the CAHPS® 5.0H Child with Chronic Conditions (CCC) survey conducted by the Apple Health Managed Care plans during the spring of 2015. It is designed to identify key opportunities for improving members' experiences. Member responses to survey questions are summarized as achievement scores. Responses that indicate a positive experience are labeled as achievements, and an achievement score is computed as the proportion of responses qualifying as achievements. In general, somewhat positive responses are included with positive responses as achievements. For example, a member response of 'Usually' or 'Always' to the question "How often did you get care as soon as you needed?" is considered an achievement, and the achievement score for this question is equal to the proportion of respondents who answered the question with 'Usually' or 'Always'. Because achievement scores for survey questions are computed as the proportion of members who indicate a positive experience, the lower the achievement score, the greater the need for improvement.

Achievement scores are computed and reported for all pertinent survey items. In addition, composite scores are built from achievements for groups of survey items that make up broad domains of members' experience: getting needed care, getting care quickly, how well doctors communicate, customer service and shared decision making. Composite scores are also built for the chronic condition composites: access to specialized services, family centered care: personal doctor or nurse who knows child and coordination of care.

The HEDIS-CAHPS® survey results are presented here in a format that is optimized for use in practical decision-making. These reports:

- Identify strengths and weaknesses in plans' quality of care and services.
- 2. Demonstrate where resources are needed to improve weaknesses.
- 3. Show the effects of plan efforts to improve over time.

In the *Graphs* section of the report, composite scores and the achievement scores for their component questionnaire items are presented in the form of bar charts to facilitate comparison of scores. Correlations with overall health plan satisfaction are computed for each composite score and each achievement score of the composite's individual questionnaire items. In the *Priority Matrices* section of the report, these correlations are plotted against the achievement scores to help isolate specific areas where improvement efforts might have the greatest chance of increasing overall satisfaction among members.

Conclusions based on the information presented in this report should be tempered by a few caveats. First, for some survey items, relatively small numbers of responses could be collected due to skip patterns inherent in the instrument. Conclusions based on analysis of fewer than 30 observations should be viewed with caution. Second, in some of the data presentations included in this report, correlation coefficients are computed to explore the relationship between different measures. High correlations, however, do not necessarily indicate causation.

Copyright Notice: DataStat has created the format and organization of this report and retains that as its sole property, holds the copyright on that portion of the report and conveys no interest in that portion of the report. Users of this report expressly agree not to copy or otherwise disseminate the format or organization which are DataStat's sole property without DataStat's written permission.

Methodology and Definitions

The survey drew, as potential respondents, the parent/caretakers of children under the age of 18 who were enrolled in the Apple Health Managed Care plans. In 2015, the plans that participated are: Amerigroup Washington, Inc., Community Health Plan of Washington, Coordinated Care Corporation, Molina Healthcare of Washington, Inc. and UnitedHealthcare Community Plan. Respondents were surveyed in English or Spanish.

The survey was administered over a 10-week period and five different health plans participated. Of the five participating plans, two used a mixed-mode (mail and telephone) protocol with a pre-approved Internet enhancement and three used a pre-approved enhanced mixed-mode protocol based on NCQA HEDIS® guidelines. The four-wave mixed-mode protocol consisted of an initial survey mailing and reminder postcard to all respondents, followed by a second survey mailing and second reminder postcard to non-respondents, and finally a phone follow-up to non-respondents with a valid telephone number. For the plans that used the Internet enhancement, respondents also had the option to complete the survey on the Internet.

Sampling Frame

A random sample of 22,095 cases was drawn of child members from across the five participating health plans. Each plan drew two samples, Sample A consisted of 1,650 cases from eligible child enrollees and Sample B consisted of 1,840 cases from only children indicated as likely having a chronic condition. Children already selected in Sample A were excluded from selection for Sample B. Four plans then opted to do an additional oversample to reach a higher number of completed surveys. The oversample precentages for the plans ranged from 30% to 60%. To be eligible, children had to be under the age of 18, and had to be continuously enrolled for at least six months as of December 31, 2014, with no more than one enrollment gap of 45 days or less. Detailed information regarding sampling protocols and methods can be found in *HEDIS® 2015 Volume 3* and the *HEDIS® 2015 Quality Assurance Plan*. Survey materials were addressed to the parent or guardian of the child member.

Selection of Cases for Analysis and Response Rate

NCQA protocol was used to define complete surveys. Surveys were considered complete if respondents did not say 'No' to Q1, and if they provided a valid response to at least one question. Complete interviews were obtained from 6,331 children enrolled in the Apple Health Managed Care plans. The response rate, defined as the number of completed surveys divided by the number of eligible enrollees, was 29.4%. Detailed information regarding protocols and methods can be found in *HEDIS® 2015 Volume 3* and the *HEDIS® 2015 Quality Assurance Plan*.

Questionnaire

The survey instrument selected for the project was the CAHPS 5.0H Child Survey with the chronic conditions measurement set. The core questions in the survey were developed and tested nationally as an adaptation of the CAHPS 5.0H Child Survey for use in assessing the performance of health plans. The chronic condition measurement set is the product of a three year joint development effort with the intent to create a protocol to identify and survey children with a range of chronic health problems.

CCC Popluation and the Survey Based Screening Tool

A survey based screening tool was used to identify children with chronic conditions. These respondents are represented throughout this report as the CCC Population. To be included in the CCC population respondents had to answer positively to any of the questions that make up the survey based screening tool. These questions are Q60 through Q72 in the CAHPS® 5.0H Child with Chronic Conditions (CCC) survey. Detailed information regarding the survey based screening tool can be found in *HEDIS*® 2015 Volume 3 and the *HEDIS*® 2015 Quality Assurance Plan.

General Popluation

Throughout this report the group referred to as 'General Population' includes all selected eligible child enrollees. The General and CCC populations are not mutually exclusive whereas the CCC Population respondents are also included in the General Population.

Definition of Achievement Scores

Member responses to survey questions are summarized as achievement scores. Responses that indicate a positive experience are labeled as achievements, and an achievement score is computed equal to the proportion of responses qualifying as achievements. In general, somewhat positive responses are included with positive responses as achievements. For example, a member response of 'Usually' or 'Always' to the question "How often did you get care as soon as you thought you needed?" is considered an achievement, and responses of '8', '9', or '10' to ratings questions are also considered achievements. Because achievement scores for survey questions are computed as the proportion of members who indicate a positive experience, the lower the achievement score, the greater the need for the health plan to improve. For some survey items, relatively small numbers of responses were collected due to skip patterns inherent in the instrument. Conclusions based on analysis of fewer than 30 observations should be viewed with caution.

Definition of Achievement Scores: Alternate Top Box Method

For questions with response options 'Never,' 'Sometimes,' 'Usually,' and 'Always', alternate achievement scores are also calculated using only the response option 'Always' (instead of both 'Usually and 'Always') as an achievement. For questions with the response options 0-10, alternate achievement scores are calculated using only response options 9+10 as achievements. Top Box scores are displayed in the *Executive Summary* section and as hollow bars in the *Graphs* section of the report.

Composites

Five composite scores summarize responses in key areas: Getting Needed Care, Getting Care Quickly, How Well Doctors Communicate, Shared Decision Making and Customer Service. Following is a list of the questions that comprise each composite:

Getting Needed Care

- Q46. Usually or always got appointments with specialists as soon as child needed
- Q15. Usually or always easy to get the care, tests or treatment child needed

Getting Care Quickly

- Q4. Usually or always got care as soon as child needed
- Q6. Usually or always got appt. for care as soon as child needed

How Well Doctors Communicate

- Q32. Personal doctor usually or always explained things in a way that was easy to understand
- Q33. Personal doctor usually or always listened carefully to you
- Q34. Personal doctor usually or always showed respect for what you had to say
- Q37. Personal doctor usually or always spent enough time with child

Customer Service

- Q50. Customer service usually or always gave help you needed
- Q51. Customer service usually or always treated you with courtesy and respect

Shared Decision Making

- Q11. Doctor talked about reasons you might want child to take a medicine
- Q12. Doctor talked about reasons you might not want child to take a medicine
- Q13. When talking about starting or stopping a prescription, doctor asked what you thought was was best for child

Children with Chronic Conditions Composites

Three composite scores summarize responses in key areas for the CCC measurement set: Family Centered Care: Personal Doctor or Nurse Who Knows Child, Coordination of Care, and Access to Specialized Services. The Access to Specialized Services composite uses the same scoring guidelines as the traditional CAHPS 5.0H composites. Two of the CCC composites, Family Centered Care: Personal Doctor or Nurse Who Knows Child and Coordination of Care are composed of questions with 'Yes' or 'No' response options. For these composites global proportions are calculated. Detailed information regarding calculation of the CCC measurement set can be found in *HEDIS® 2015 Volume 3* and the *HEDIS® 2015 Quality Assurance Plan*. Following is a list of the questions that comprise each chronic condition composite:

Access to Specialized Services

- Q20. Usually or always easy to get special medical equipment or devices for child
- Q23. Usually or always easy to get therapy for child
- Q26. Usually or always easy to get treatment or counseling for child

Family Centered Care: Personal Doctor Who Knows Child

- Q38. Child's personal doctor talked with you about how child is feeling, growing, or behaving
- Q43. Doctor understands how health conditions affect child's day-to-day life
- Q44. Doctor understands how health conditions affect family's day-to-day life

Coordination of Care

Q18. Child's doctors or other health providers gave you the help you needed in contacting your child's school or daycare Q29. Someone from child's health plan, doctor's office or clinic helped coordinate child's care among different types of providers or services

Correlation

Correlation is the degree to which two or more variables can change together. When the relationship is linear, which is the assumption in the CAHPS survey, the degree of association can be measured by a number called Pearson's correlation coefficient. This number can vary between -1 and +1. The closer the correlation coefficient is to -1 or +1, the stronger the associations. A positive coefficient means that as one variable increases, the other decreases. If there is no relationship between two variables, the correlation coefficient is zero.

Correlation to Satisfaction

To understand the relationship between performance in particular areas of enrollee experience and overall satisfaction with the health plan, correlations are computed between responses to specific performance-related items and Q54, which is the rating question in the survey instrument measuring overall satisfaction with the health plan. In the context of this report, coefficients greater than or equal to .4 are considered more highly correlated with satisfaction (medium to high); coefficients less than .4 represent lower correlations with satisfaction (medium to low).

Comparisons

In this report, the Apple Health Managed Care plans results are compared to Apple Health Managed Care overall results, with statistical significance testing. The Apple Health Managed Care (AHMC) overall results represent the combined scores of the five participating health plans.

Statistical Significance Testing

Significance testing is a way to measure the probability that two different measures of a population represent a true difference or are the result of chance. When comparing two random samples from a population, as we do between health plans or within a health plan over time, for example, we often want to know if there is any meaningful change. If there is a difference, then we evaluate if it is simply by chance, or if it is a true difference using statistical significance tests. When the term `statistically significantly different' is used in this

report, it means that we can be 95% sure that the difference between the two measures is not simply due to chance.

Throughout this report, statistically significant differences between scores were determined using binomial and t-tests. If the test was valid, a significance level of .05 or less was considered statistically significant, and "\u03b4" or "\u03b4" was placed at the end/top of the appropriate bar. Tests were considered valid when the number of cases used to compute each score was 30 or greater and there was variation in the tested groups.

Executive Summary

The Consumer Assessment of Healthcare Providers and Systems survey (CAHPS® 5.0H) is the most comprehensive tool available for assessing consumers' experiences with their health plans. CAHPS® 5.0H provides consumers, purchasers, health plans and state Medicaid programs with information about a broad range of key consumer issues.

This report summarizes the findings of the Child Survey which includes the Children with Chronic Conditions (CCC) measurement set conducted by the Apple Health Managed Care plans in the spring of 2015. Attempts were made to survey 22,095 Apple Health member households by mail, Internet and telephone using a standardized survey procedure and questionnaire. Complete interviews were obtained from 6,331 selected respondents.

Both the survey procedure and the questionnaire were developed jointly by the Agency for Healthcare Research and Quality and NCQA, the National Committee for Quality Assurance. NCQA is an independent not-for-profit organization dedicated to measuring the quality of America's health care. Detailed information regarding protocols and methods can be found in HEDIS® 2015 Volume 3 and the HEDIS® 2015 Quality Assurance Plan.

SUMMARY OF OVERALL RATING QUESTIONS

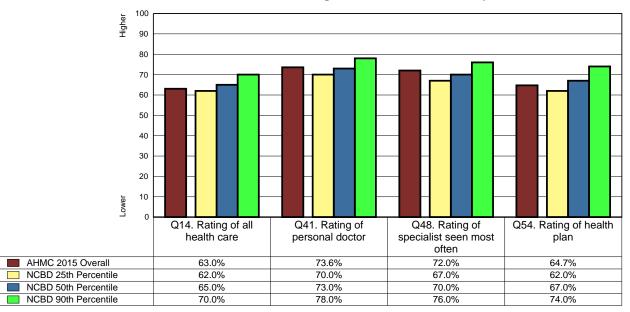
Response options for overall rating questions range from 0 (worst) to 10 (best). In the following tables, ratings of 9 or 10 are considered top box achievements, and the achievement score is presented as a proportion of members whose response was an achievement. The 2015 Apple Health Managed Care child top box ratings scores are presented in the following chart.

The 2014 National CAHPS® database (NCBD) top box scores are presented for visual comparison. No significance testing was possible, given the formats for these data. The child NCBD scores were obtained from data submitted directly to the CAHPS® Database by State Medicaid agencies and individual health plans. The 2014 child comparative database includes 60,153 respondents from 100 child Medicaid sample submissions. NCBD benchmarks are not available for the CCC measures and population.

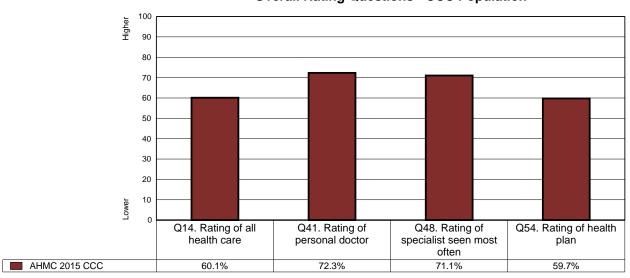
The combination of all five Apple Health Managed Care plans is presented as AHMC.

General Population includes responses from all selected eligible child enrollees and CCC Population includes responses from only selected eligible child enrollees whose responses to the survey based screening tool indicated that the child has a chronic condintion. The two populations are not mutually exclusive whereas the CCC Population respondents are also included in the General Population. Additional information regarding the survey based screening tool can be found in the *Methodology and Definitions* section of this report.

Overall Rating Questions - General Population



Overall Rating Questions - CCC Population



SUMMARY OF COMPOSITES

For each of five domains of member experience: Getting Needed Care, Getting Care Quickly, How Well Doctors Communicate, Customer Service, and Shared Decision Making, a composite score is calculated. The composite scores are intended to give a summary assessment of how the services for children under Apple Health Managed Care performed across the domain.

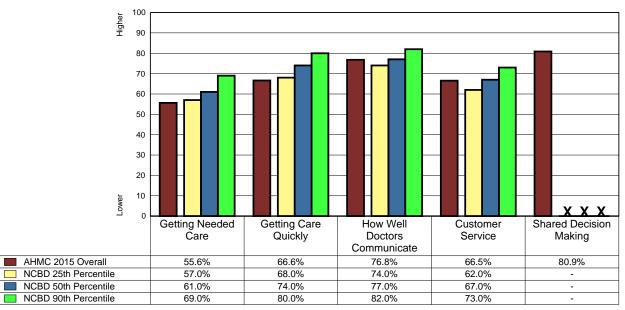
The 2015 Apple Health Managed Care child top box composite scores are presented in the following tables. In these tables, proportions of the most positive response are reported as achievement scores. For the Getting Needed Care, Getting Care Quickly, How Well Doctors Communicate and Customer Service composites, responses of 'Always' are considered achievements. Responses of 'Yes' are considered achievements for the Shared Decision Making composite.

The 2014 National CAHPS® database (NCBD) top box scores are presented for visual comparison. No significance testing was possible, given the formats for these data. NCBD benchmarks are not available for the Shared Decision Making composite or the CCC measures and population.

General Population includes responses from all selected eligible child enrollees and CCC Population includes responses from only selected eligible child enrollees whose responses to the survey based screening tool indicated that the child has a chronic condintion. The two populations are not mutually exclusive whereas the CCC Population respondents are also included in the General Population. Additional information regarding the survey based screening tool can be found in the *Methodology and Definitions* section of this report.

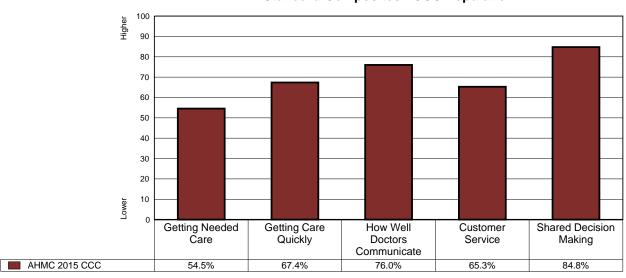
The combination of all five Apple Health Managed Care plans is presented as AHMC.

Standard Composites - General Population



X Comparative data not available

Standard Composites - CCC Population



SUMMARY OF CHILDREN WITH CHRONIC CONDITIONS CAHPS 5.0H COMPOSITES

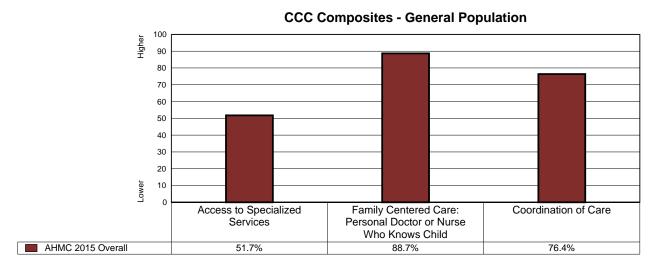
The CAHPS CCC composites summarize satisfaction with basic components of care essential for successful treatment, management and support of children with chronic conditions.

The Access to Specialized Care composite is composed of questions with response options of 'Never' to 'Always'. Responses of 'Always' are considered top box achievements for the Access to Specialized Care composite.

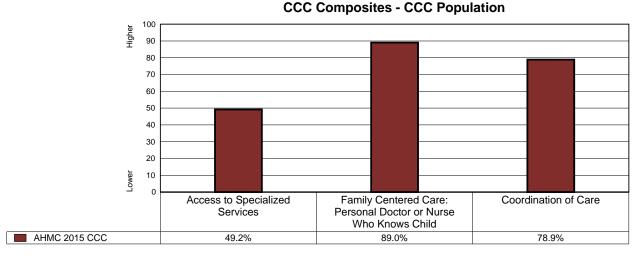
The Family Centered Care: Personal Doctor or Nurse Who Knows Child composite and the Coordination of Care composite are composed with response options of 'Yes' and 'No'. For these two composites responses of 'Yes' are considered achievements. NCBD benchmarks are not available for the CCC measures or population.

General Population includes responses from all selected eligible child enrollees and CCC Population includes responses from only selected eligible child enrollees whose responses to the survey based screening tool indicated that the child has a chronic condintion. The two populations are not mutually exclusive whereas the CCC Population respondents are also included in the General Population. Additional information regarding the survey based screening tool can be found in the *Methodology and Definitions* section of this report.

The combination of all five Apple Health Managed Care plans is presented as AHMC.







Key Strengths and Opportunities for Improvement

General Population

The following table displays the ten HEDIS-CAHPS® 5.0H questions most highly correlated with the Apple Health Managed Care plans members' satisfaction with the health plan along with their corresponding achievement scores and correlations. Achievement scores are considered "high" when the score is 80% or higher. A correlation coefficient of 0.40 or greater indicates a relatively high correlation with health plan satisfaction.

Among the ten items, the five questions with the highest achievement scores are presented first as Key Strengths. These are areas that appear to matter the most to members, and where the health plan is doing well. The five questions with the lowest achievement scores are presented second, as Opportunities for Improvement. These are areas that appear to matter the most to members, but where the health plan is not doing as well and could focus quality improvement efforts.

Note that the global rating questions for personal doctor, specialists, and overall health care have been excluded from this analysis. By their nature, global ratings tend to be more highly correlated with overall satisfaction with a health plan, and are typically not specific enough to provide clear pathways to action for improvement.

Key Strengths

Question	AHMC Achievement Score	Correlation w/ satisfaction
Q51. Customer service usually or always treated you with courtesy and respect	93.5	0.36
Q56. Usually or Always easy to get prescription medicines for child through health plan	89.1	0.31
Q15. Usually or always easy to get the care, tests or treatment child needed	87.2	0.36
Q9. Doctor usually or always answered questions about child's health	86.5	0.25
Q40. Personal doctor usually or always seemed informed about care child got from other providers	81.1	0.26

Opportunities for Improvement

Question	AHMC Achievement Score	Correlation w/ satisfaction
Q26. Usually or always easy to get treatment or counseling for child	69.0	0.33
Q23. Usually or always easy to get therapy for child	73.4	0.33
Q20. Usually or always easy to get special medical equipment or devices for child	77.1	0.36
Q46. Usually or always got appointments with specialists as soon as child needed	77.8	0.26
Q50. Customer service usually or always gave help you needed	80.8	0.38

Key Strengths and Opportunities for Improvement CCC Population

The following table displays the ten HEDIS-CAHPS® 5.0H questions most highly correlated with the Apple Health Managed Care plans members' satisfaction with the health plan along with their corresponding achievement scores and correlations. Achievement scores are considered "high" when the score is 80% or higher. A correlation coefficient of 0.40 or greater indicates a relatively high correlation with health plan satisfaction.

Among the ten items, the five questions with the highest achievement scores are presented first as Key Strengths. These are areas that appear to matter the most to members, and where the health plan is doing well. The five questions with the lowest achievement scores are presented second, as Opportunities for Improvement. These are areas that appear to matter the most to members, but where the health plan is not doing as well and could focus quality improvement efforts.

Note that the global rating questions for personal doctor, specialists, and overall health care have been excluded from this analysis. By their nature, global ratings tend to be more highly correlated with overall satisfaction with a health plan, and are typically not specific enough to provide clear pathways to action for improvement.

Key Strengths

Question	AHMC Achievement Score	Correlation w/ satisfaction
Q51. Customer service usually or always treated you with courtesy and respect	95.5	0.39
Q9. Doctor usually or always answered questions about child's health	90.0	0.29
Q56. Usually or Always easy to get prescription medicines for child through health plan	88.8	0.32
Q15. Usually or always easy to get the care, tests or treatment child needed	86.9	0.42
Q6. Usually or always got appt. for care as soon as child needed	86.8	0.28

Opportunities for Improvement

Question	AHMC Achievement Score	Correlation w/ satisfaction
Q26. Usually or always easy to get treatment or counseling for child	68.3	0.36
Q23. Usually or always easy to get therapy for child	72.5	0.35
Q20. Usually or always easy to get special medical equipment or devices for child	77.1	0.38
Q40. Personal doctor usually or always seemed informed about care child got from other providers	81.4	0.31
Q50. Customer service usually or always gave help you needed	81.5	0.43

PRIORITY MATRICES

Priority matrices help focus improvement activities by graphically juxtaposing two kinds of information: the magnitude of the health plan's achievement scores and their correlation with overall plan satisfaction. For ratings questions, composites, and the questions on which composites are based, achievement scores are plotted against their correlation with overall health plan satisfaction.

With respect to achievement scores, higher scores are obviously better. With respect to correlations however, their magnitude is best considered not in terms of better or worse, but rather in terms of importance. In the context of quality improvement activities, the most important composites or ratings are those which are most highly correlated with overall health plan satisfaction. For example, if one composite is more highly correlated with overall health plan satisfaction than the others, improving service in that particular area is more likely to improve ratings of overall plan satisfaction over time. Conversely, if an item is weakly correlated with overall plan satisfaction, altering services in that domain won't significantly alter ratings of the health plan.

Overall satisfaction with the Apple Health Managed Care participating plans' services for children is based on Q54, which asks respondents to rate their experience with their health plan, using a 0-10 scale, from "Worst health plan possible" to "Best health plan possible".

For the purposes of the priority matrix, an achievement score is considered "high" when the score is 80% or higher. Correlation coefficients greater than or equal to .4 are considered "highly correlated" with health plan satisfaction; coefficients less than .4 are considered lower correlations with plan satisfaction. The plot of scores against correlations thus falls into a four-quadrant matrix, where the four quadrants are determined by an 80% score vertical axis and a .4 correlation horizontal axis.

General Population includes responses from all selected eligible child enrollees and CCC Population includes responses from only selected eligible child enrollees whose responses to the survey based screening tool indicated that the child has a chronic condintion. The two populations are not mutually exclusive whereas the CCC Population respondents are also included in the General Population. Additional information regarding the survey based screening tool can be found in the *Methodology and Definitions* section of this report.

Association with Overall Satisfaction**

High

Low

Top Priority

Low achievement scores on items highly associated with overall member satisfaction.

Deserve further scrutiny

High Priority

Already doing very well on items highly correlated with member satisfaction.

Could decide to try to do even better.

Maintain high performance

Medium Priority

Low achievement scores on items only slightly associated with overall member satisfaction.

Possible target for improvement depending upon other priorities.

Low Priority

Doing very well on items not highly correlated with member satisfaction.

Unlikely target for improvement activities

Low

Achievement Score*

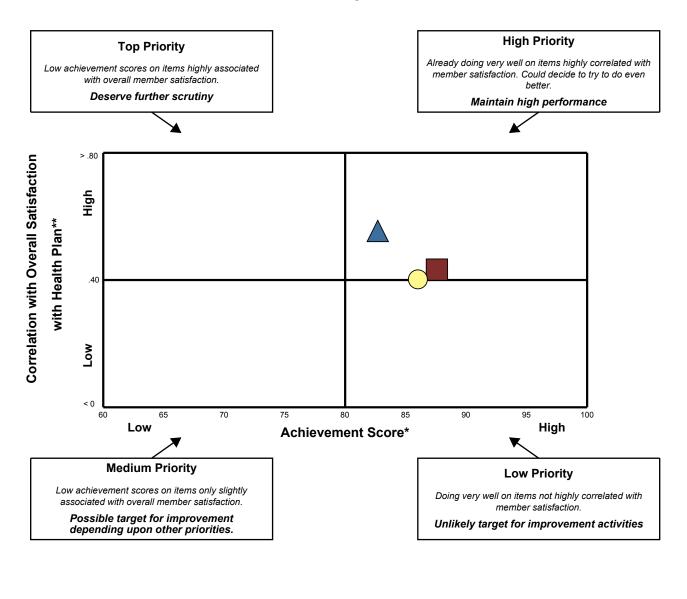
High

- * An achievement score is ranked "high" when score is 80 or higher.
- ** An association with Overall Satisfaction is ranked "high" when correlation is .4 or higher.

Priority Matrix

Ratings

General Population





Rating of Personal Doctor or Nurse



Rating of All Health Care From All Doctors and Other Health Providers

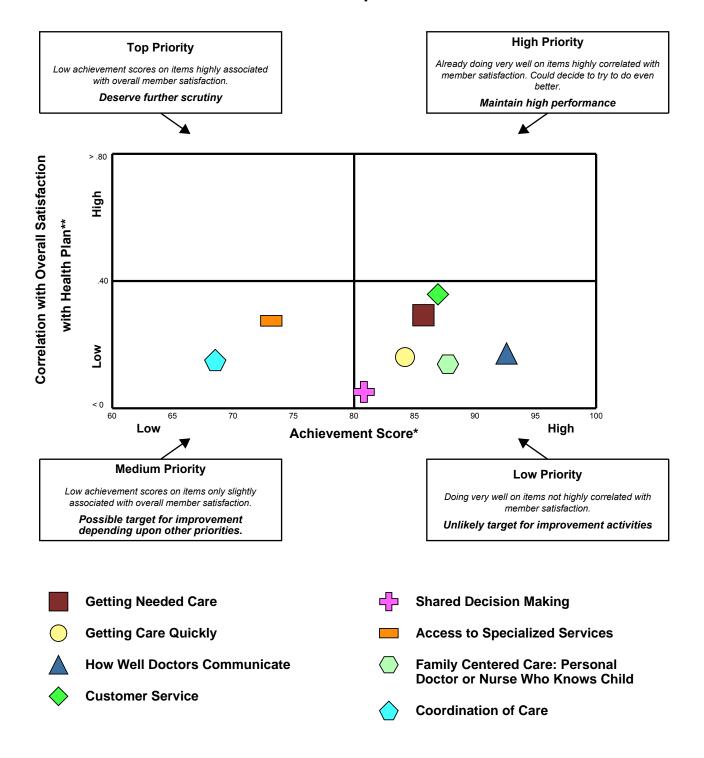
Rating of Specialist

^{*} An achievement score is ranked "high" when score is 80 or higher.

^{**} An association with Overall Satisfaction is ranked "high" when correlation is .4 or higher.

Priority Matrix - CAHPS® 5.0 Composites

Composite Measures



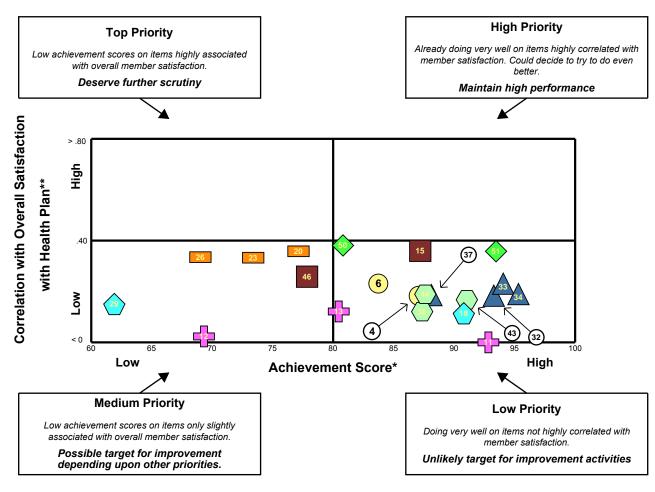
^{*} An achievement score is ranked "high" when score is 80 or higher.

^{**} An association with Overall Satisfaction is ranked "high" when correlation is .4 or higher.

Priority Matrix - CAHPS® 5.0 Composites

Composite Items

General Population



Getting Needed Care

Q46. Usually or always got appointments with specialists as soon as child needed Q15. Usually or always easy to get the care, tests or treatment child needed

Getting Care Quickly

Q4. Usually or always got care as soon as child needed Q6. Usually or always got appt. for care as soon as child needed

Communication

Q32. Personal doctor usually or always explained things in a way that was easy to

- Q33. Personal doctor usually or always listened carefully to you
- Q34. Personal doctor usually or always showed respect for what you had to say
- Q37. Personal doctor usually or always spent enough time with child

Customer Service

Q50. Customer service usually or always gave help you needed

Q51. Customer service usually or always treated you with courtesy and respect

Shared Decision Making

- Q11. Doctor talked about reasons you might want child to take a medicine
- Q12. Doctor talked about reasons you might not want child to take a medicine
- Q13. When talking about starting or stopping a prescription, doctor asked what you thought was was best for child

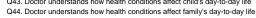
Access to Specialized Services

- Q20. Usually or always easy to get special medical equipment or devices for child
- Q23. Usually or always easy to get therapy for child Q26. Usually or always easy to get treatment or counseling for child

Family Centered Care

Q38. Child's personal doctor talked with you about how child is feeling, growing, or behaving

Q43. Doctor understands how health conditions affect child's day-to-day life





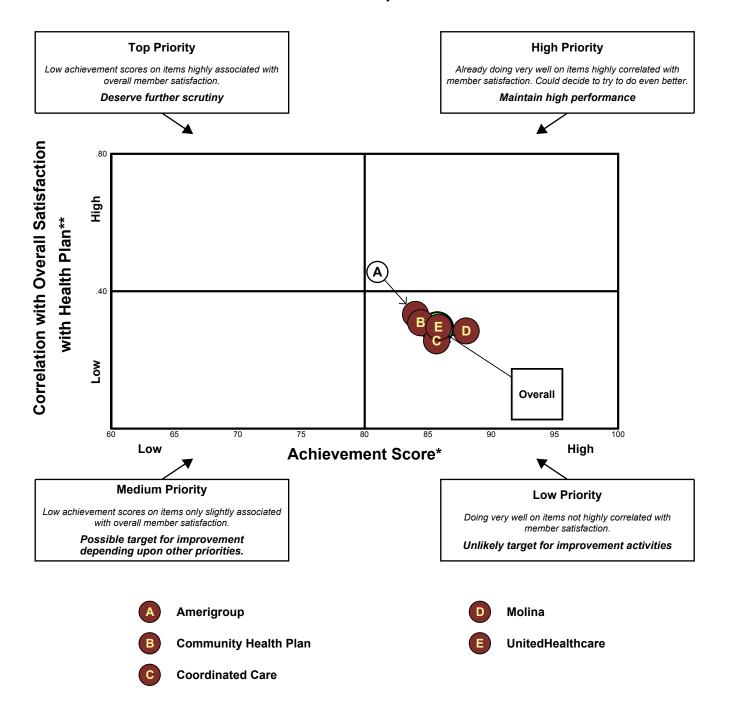
Coordination of Care

Q18. Child's doctors or other health providers gave you the help you needed in contacting your child's school or daycare

Q29. Someone from child's health plan, doctor's office or clinic helped coordinate child's care among different types of providers or services

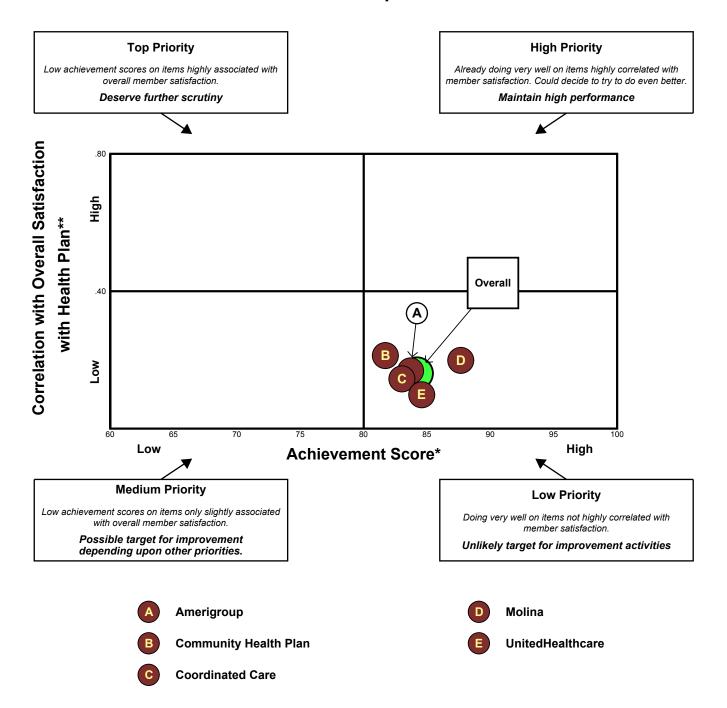
- An achievement score is ranked "high" when score is 80 or higher.
- An association with Overall Satisfaction is ranked "high" when correlation is .4 or higher.

Getting Needed Care



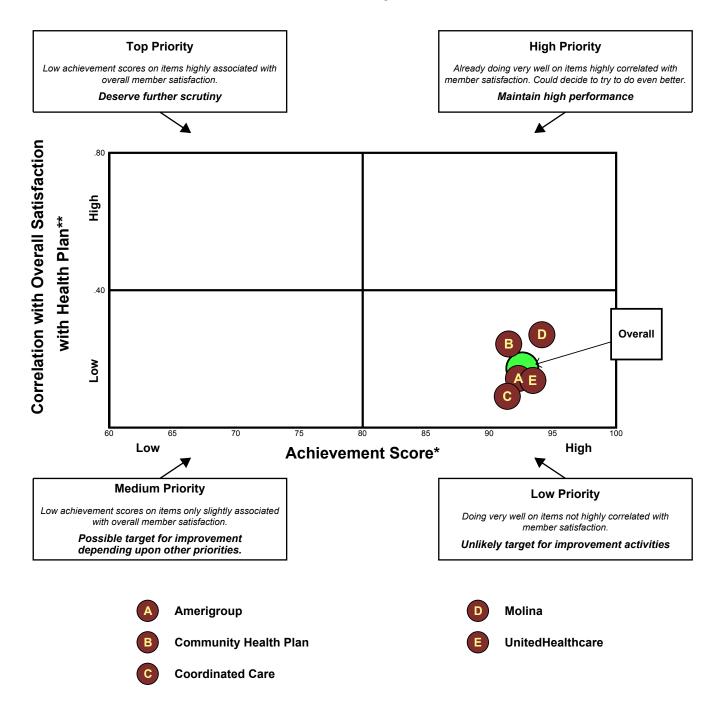
- * An achievement score is ranked "high" when score is 80 or higher.
- ** An association with Overall Satisfaction is ranked "high" when correlation is .4 or higher.

Getting Care Quickly



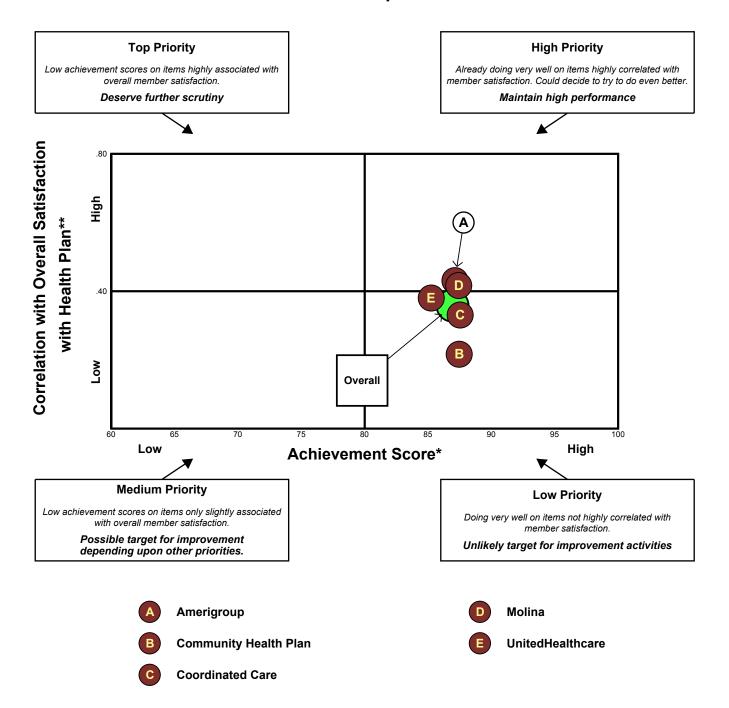
- * An achievement score is ranked "high" when score is 80 or higher.
- ** An association with Overall Satisfaction is ranked "high" when correlation is .4 or higher.

How Well Doctors Communicate



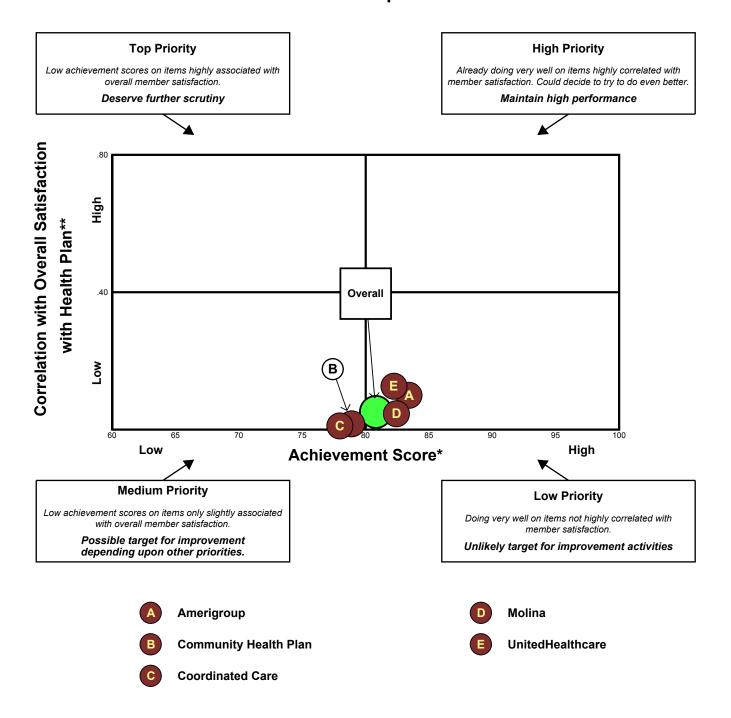
- * An achievement score is ranked "high" when score is 80 or higher.
- ** An association with Overall Satisfaction is ranked "high" when correlation is .4 or higher.

Customer Service



- * An achievement score is ranked "high" when score is 80 or higher.
- ** An association with Overall Satisfaction is ranked "high" when correlation is .4 or higher.

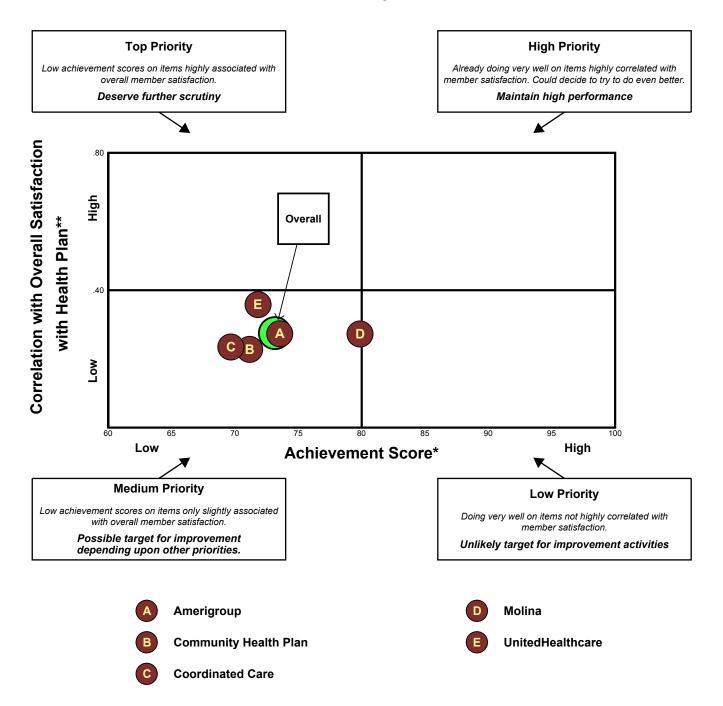
Shared Decision Making



- * An achievement score is ranked "high" when score is 80 or higher.
- ** An association with Overall Satisfaction is ranked "high" when correlation is .4 or higher.

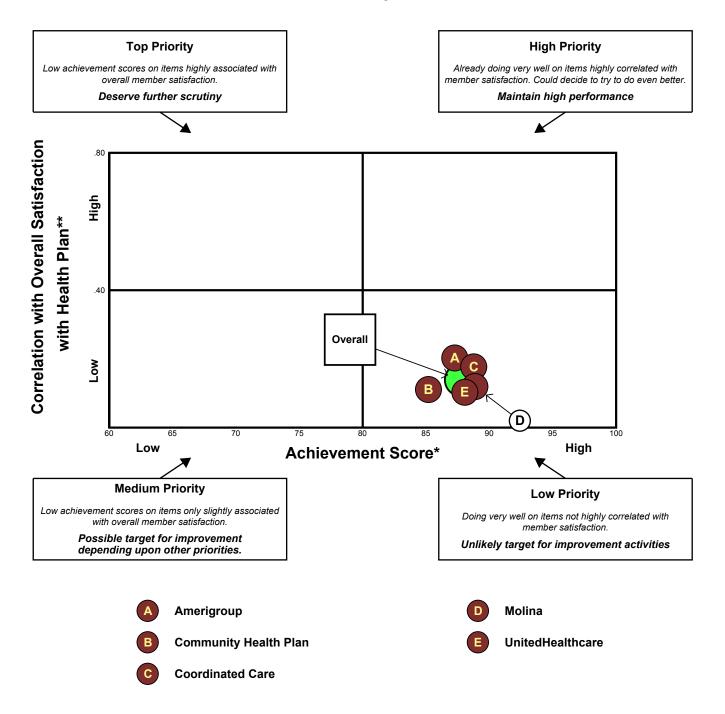
Priority Matrix - CCC Composites

Access to Specialized Services



- * An achievement score is ranked "high" when score is 80 or higher.
- ** An association with Overall Satisfaction is ranked "high" when correlation is .4 or higher.

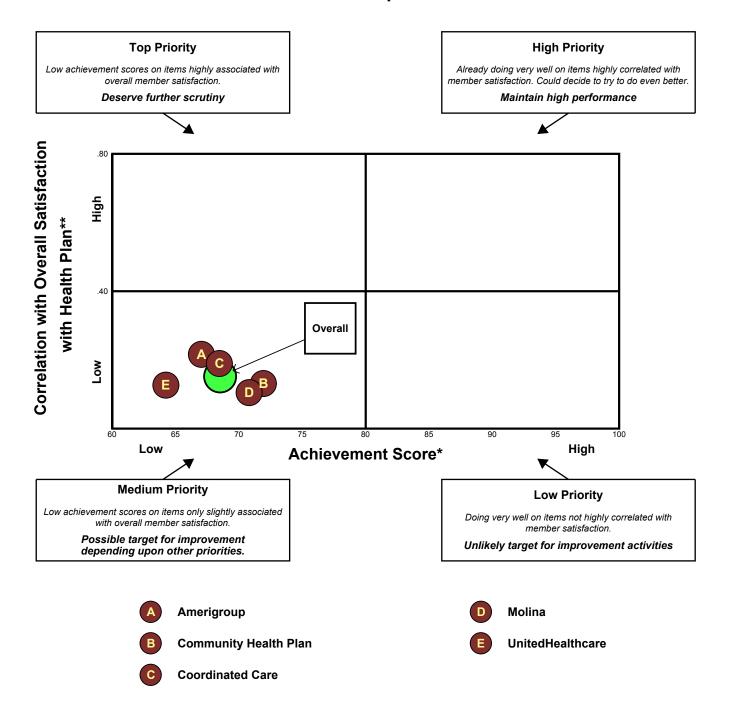
Priority Matrix - CCC Composites Family Centered Care: Personal Doctor or Nurse Who Knows Child General Population



- * An achievement score is ranked "high" when score is 80 or higher.
- ** An association with Overall Satisfaction is ranked "high" when correlation is .4 or higher.

Priority Matrix - CCC Composites

Coordination of Care

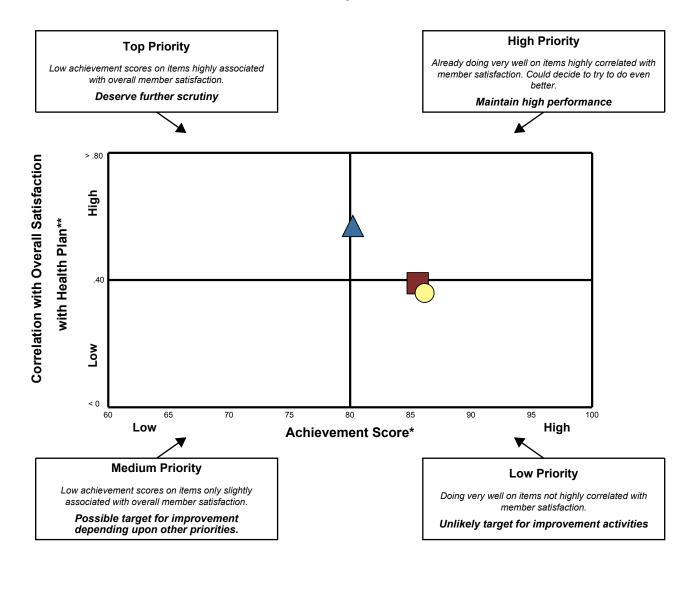


- * An achievement score is ranked "high" when score is 80 or higher.
- ** An association with Overall Satisfaction is ranked "high" when correlation is .4 or higher.

Priority Matrix

Ratings

CCC Population





Rating of Personal Doctor or Nurse



Rating of All Health Care From All Doctors and Other Health Providers

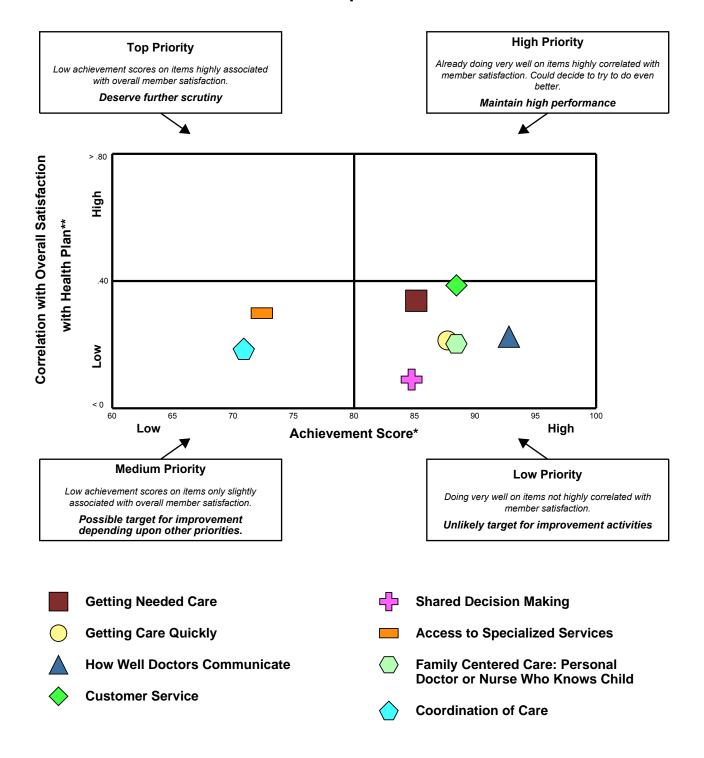
Rating of Specialist

^{*} An achievement score is ranked "high" when score is 80 or higher.

^{**} An association with Overall Satisfaction is ranked "high" when correlation is .4 or higher.

Priority Matrix - CAHPS® 5.0 Composites

Composite Measures



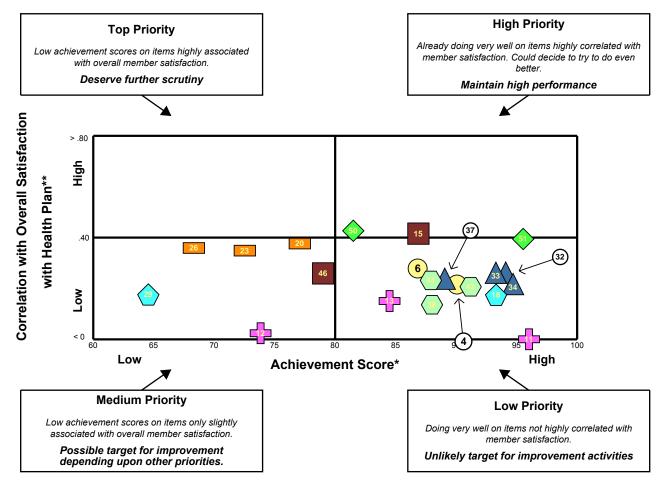
^{*} An achievement score is ranked "high" when score is 80 or higher.

^{**} An association with Overall Satisfaction is ranked "high" when correlation is .4 or higher.

Priority Matrix - CAHPS® 5.0 Composites

Composite Items

CCC Population



Getting Needed Care

Q46. Usually or always got appointments with specialists as soon as child needed Q15. Usually or always easy to get the care, tests or treatment child needed

Getting Care Quickly

Q4. Usually or always got care as soon as child needed Q6. Usually or always got appt. for care as soon as child needed

Communication

Q32. Personal doctor usually or always explained things in a way that was easy to

Q33. Personal doctor usually or always listened carefully to you

Q34. Personal doctor usually or always showed respect for what you had to say

Q37. Personal doctor usually or always spent enough time with child

Customer Service

Q50. Customer service usually or always gave help you needed

Q51. Customer service usually or always treated you with courtesy and respect

Shared Decision Making

- Q11. Doctor talked about reasons you might want child to take a medicine
- Q12. Doctor talked about reasons you might not want child to take a medicine Q13. When talking about starting or stopping a prescription, doctor asked what you thought was was best for child
- **Access to Specialized Services**
 - Q20. Usually or always easy to get special medical equipment or devices for child
 - Q23. Usually or always easy to get therapy for child Q26. Usually or always easy to get treatment or counseling for child

Family Centered Care

Q38. Child's personal doctor talked with you about how child is feeling, growing, or behaving

Q43. Doctor understands how health conditions affect child's day-to-day life Q44. Doctor understands how health conditions affect family's day-to-day life



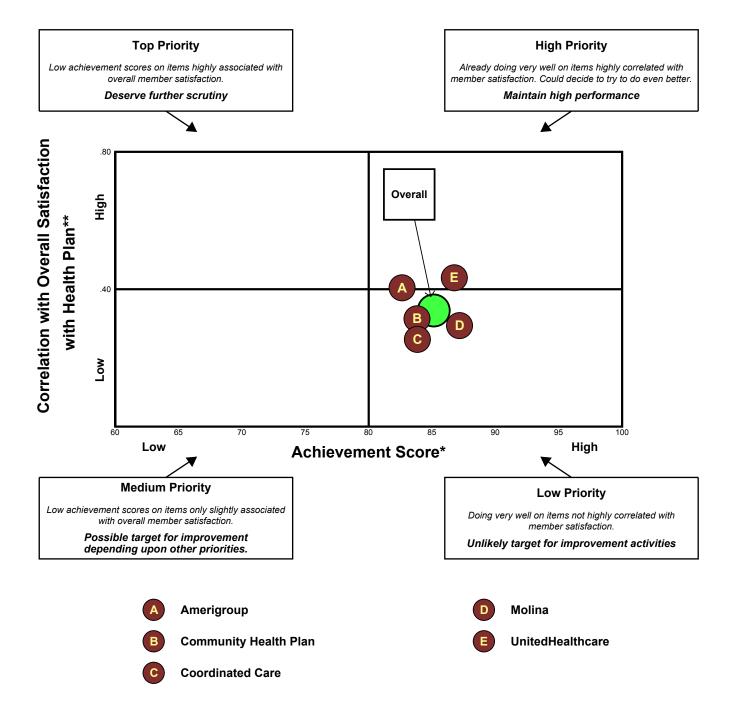
Coordination of Care

Q18. Child's doctors or other health providers gave you the help you needed in contacting your child's school or daycare

Q29. Someone from child's health plan, doctor's office or clinic helped coordinate child's care among different types of providers or services

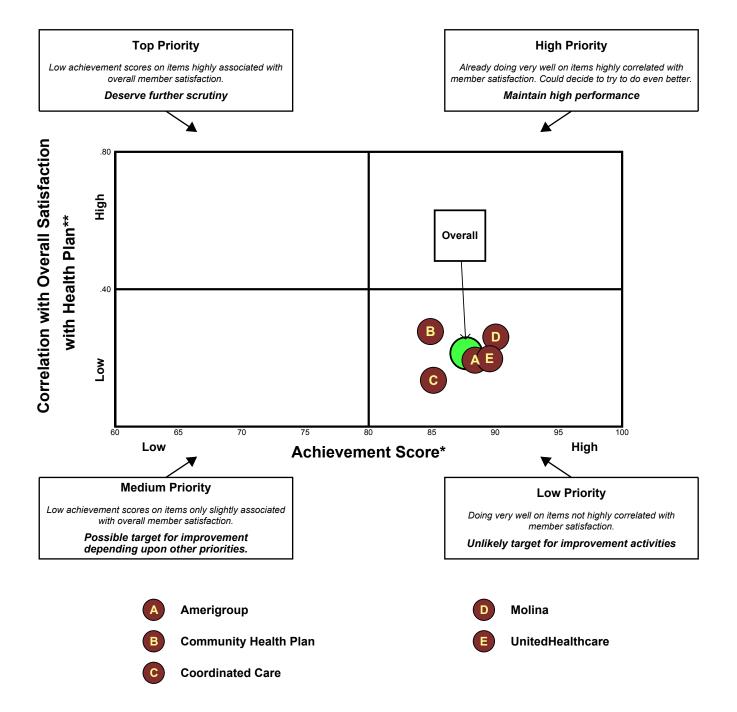
- An achievement score is ranked "high" when score is 80 or higher.
- An association with Overall Satisfaction is ranked "high" when correlation is .4 or higher.

Getting Needed Care



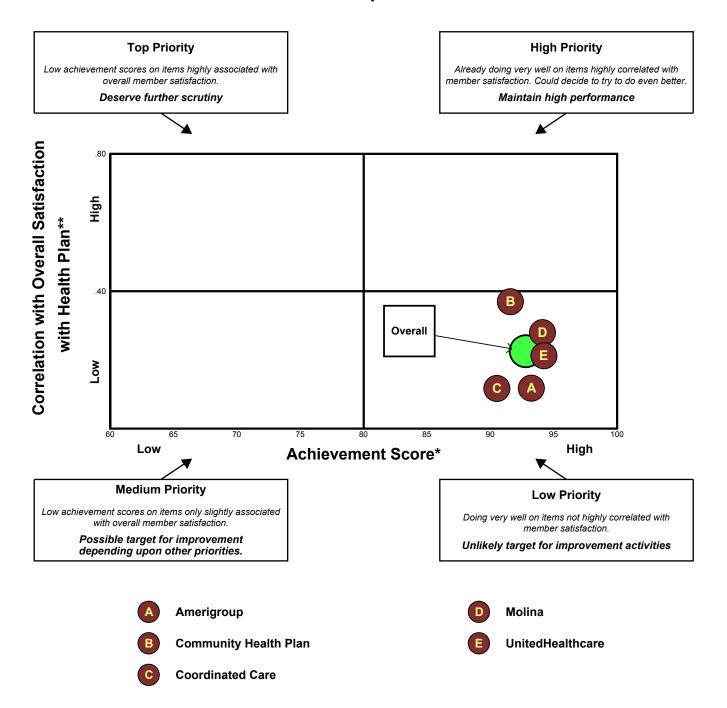
- * An achievement score is ranked "high" when score is 80 or higher.
- ** An association with Overall Satisfaction is ranked "high" when correlation is .4 or higher.

Getting Care Quickly



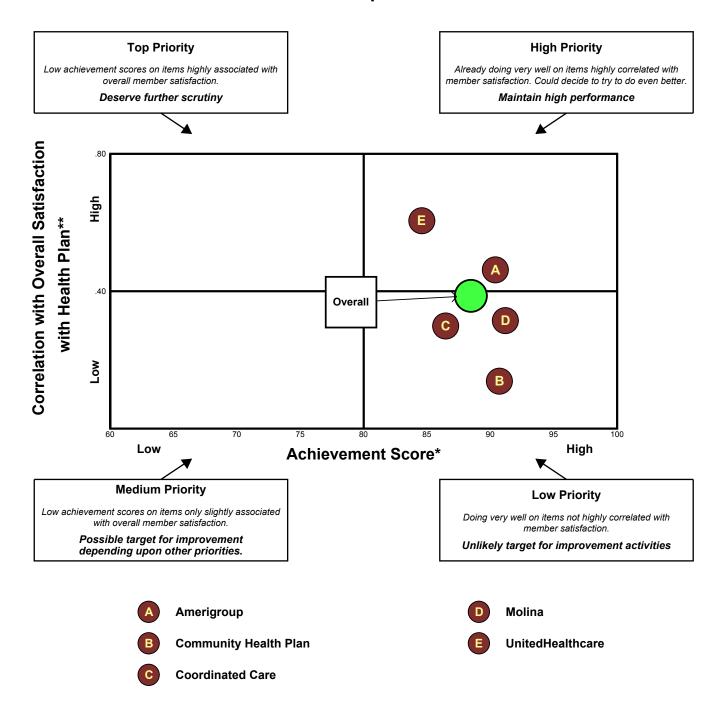
- * An achievement score is ranked "high" when score is 80 or higher.
- ** An association with Overall Satisfaction is ranked "high" when correlation is .4 or higher.

How Well Doctors Communicate



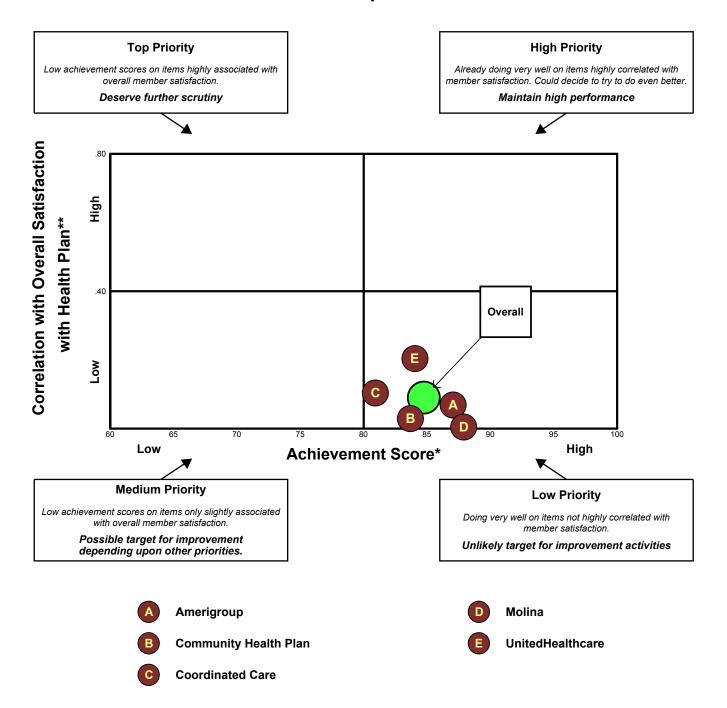
- * An achievement score is ranked "high" when score is 80 or higher.
- ** An association with Overall Satisfaction is ranked "high" when correlation is .4 or higher.

Customer Service



- * An achievement score is ranked "high" when score is 80 or higher.
- ** An association with Overall Satisfaction is ranked "high" when correlation is .4 or higher.

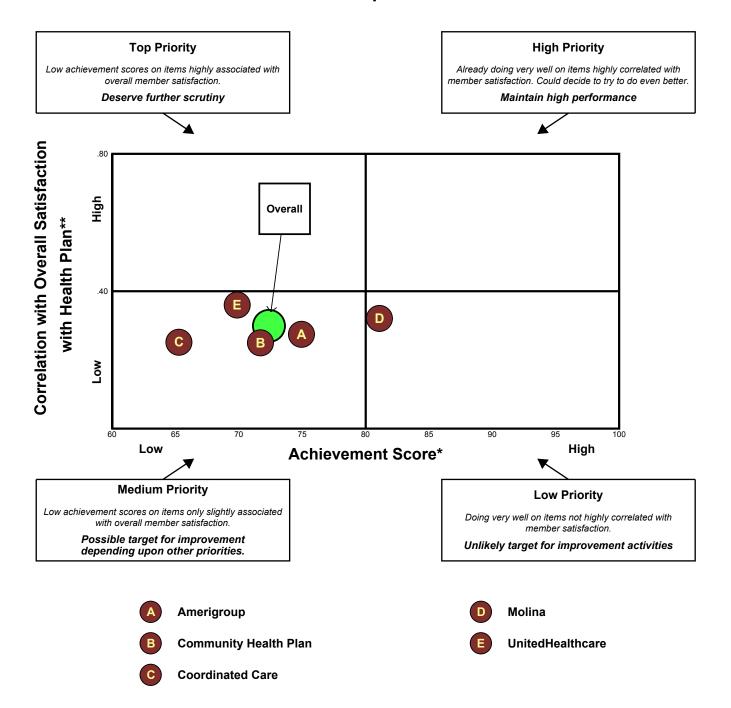
Shared Decision Making



- * An achievement score is ranked "high" when score is 80 or higher.
- ** An association with Overall Satisfaction is ranked "high" when correlation is .4 or higher.

Priority Matrix - CCC Composites

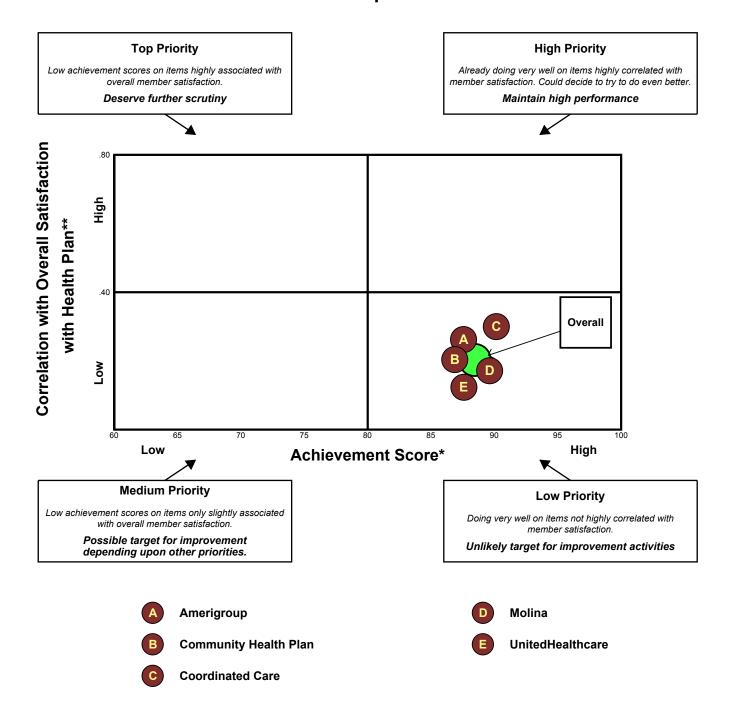
Access to Specialized Services



^{*} An achievement score is ranked "high" when score is 80 or higher.

^{**} An association with Overall Satisfaction is ranked "high" when correlation is .4 or higher.

Priority Matrix - CCC Composites Family Centered Care: Personal Doctor or Nurse Who Knows Child CCC Population

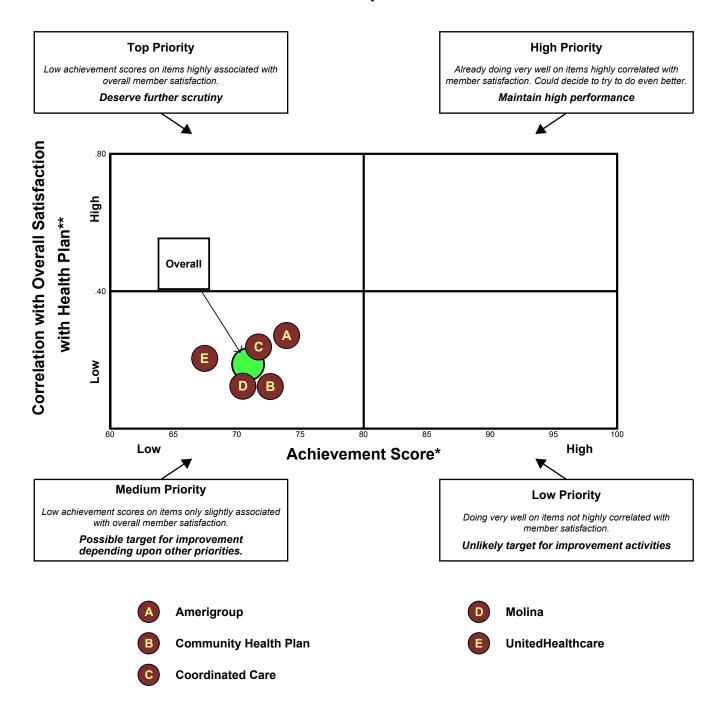


- * An achievement score is ranked "high" when score is 80 or higher.
- ** An association with Overall Satisfaction is ranked "high" when correlation is .4 or higher.

Priority Matrix - CCC Composites

Coordination of Care

CCC Population



- * An achievement score is ranked "high" when score is 80 or higher.
- ** An association with Overall Satisfaction is ranked "high" when correlation is .4 or higher.

Items Most Highly Correlated with Satisfaction

Overall satisfaction with the health plan is based on Q54, which asks respondents to rate their experience with their health plan, using a 0-10 scale, from "Worst health plan possible" to "Best health plan possible".

The following table displays the ten HEDIS-CAHPS® 5.0H questions most highly correlated with the Apple Health Managed Care plans enrollee satisfaction, in rank order of the correlation coefficient, highest to lowest. For each question, the table displays the Apple Health Managed Care overall child achievement score, and the correlation with overall satisfaction with the services for children under Apple Health Managed Care. Achievement scores are considered "high" when the score is 80% or higher. Achievement scores less than 80% on the following questions represent opportunities for improvement activities. Correlation coefficients greater than or equal to .4 are considered more highly correlated with satisfaction (medium to high); coefficients less than .4 represent lower correlations with satisfaction (medium to low).

General Population includes responses from all selected eligible child enrollees and CCC Population includes responses from only selected eligible child enrollees whose responses to the survey based screening tool indicated that the child has a chronic condintion. The two populations are not mutually exclusive whereas the CCC Population respondents are also included in the General Population. Additional information regarding the survey based screening tool can be found in the *Methodology and Definitions* section of this report.

General Population

Question	AHMC Achievement Score*	Correlation w/ satisfaction**
Q14. Rating of all health care	82.7	0.55
Q41. Rating of personal doctor	87.6	0.43
Q48. Rating of specialist seen most often	86.0	0.40
Q50. Customer service usually or always gave help you needed	80.8	0.38
Q15. Usually or always easy to get the care, tests or treatment child needed	87.2	0.36
Q51. Customer service usually or always treated you with courtesy and respect	93.5	0.36
Q20. Usually or always easy to get special medical equipment or devices for child	77.1	0.36
Q26. Usually or always easy to get treatment or counseling for child	69.0	0.33
Q23. Usually or always easy to get therapy for child	73.4	0.33
Q56. Usually or Always easy to get prescription medicines for child through health plan	89.1	0.31

^{*} An achievement score is ranked "high" when score is 80 or higher.

^{**} An association with Overall Satisfaction is ranked "high" when correlation is .4 or higher.

Items Most Highly Correlated with Satisfaction CCC Population

Question	AHMC Achievement Score*	Correlation w/ satisfaction**
Q14. Rating of all health care	80.2	0.57
Q50. Customer service usually or always gave help you needed	81.5	0.43
Q15. Usually or always easy to get the care, tests or treatment child needed	86.9	0.42
Q51. Customer service usually or always treated you with courtesy and respect	95.5	0.39
Q41. Rating of personal doctor	85.6	0.39
Q20. Usually or always easy to get special medical equipment or devices for child	77.1	0.38
Q48. Rating of specialist seen most often	86.1	0.36
Q26. Usually or always easy to get treatment or counseling for child	68.3	0.36
Q23. Usually or always easy to get therapy for child	72.5	0.35
Q56. Usually or Always easy to get prescription medicines for child through health plan	88.8	0.32

^{*} An achievement score is ranked "high" when score is 80 or higher.
** An association with Overall Satisfaction is ranked "high" when correlation is .4 or higher.

Overall Ratings

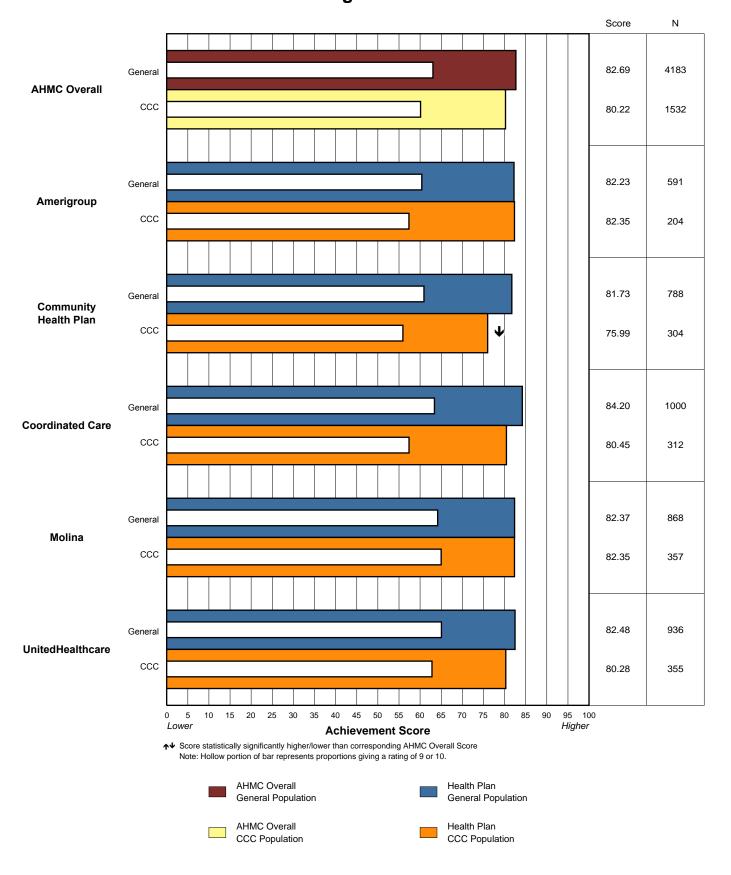
The CAHPS 5.0H survey uses a 0-10 rating for assessing overall experience with health plans, providers, specialists, and health care. In the following tables, proportions of respondents (N) assigning ratings of 8, 9, or 10 are reported as achievement scores (Score). Alternate top box achievement scores are calculated using only response options 9+10 as achievements. These are presented as hollow bars.

General Population includes responses from all selected eligible child enrollees and CCC Population includes responses from only selected eligible child enrollees whose responses to the survey based screening tool indicated that the child has a chronic condintion. The two populations are not mutually exclusive whereas the CCC Population respondents are also included in the General Population. Additional information regarding the survey based screening tool can be found in the *Methodology and Definitions* section of this report.

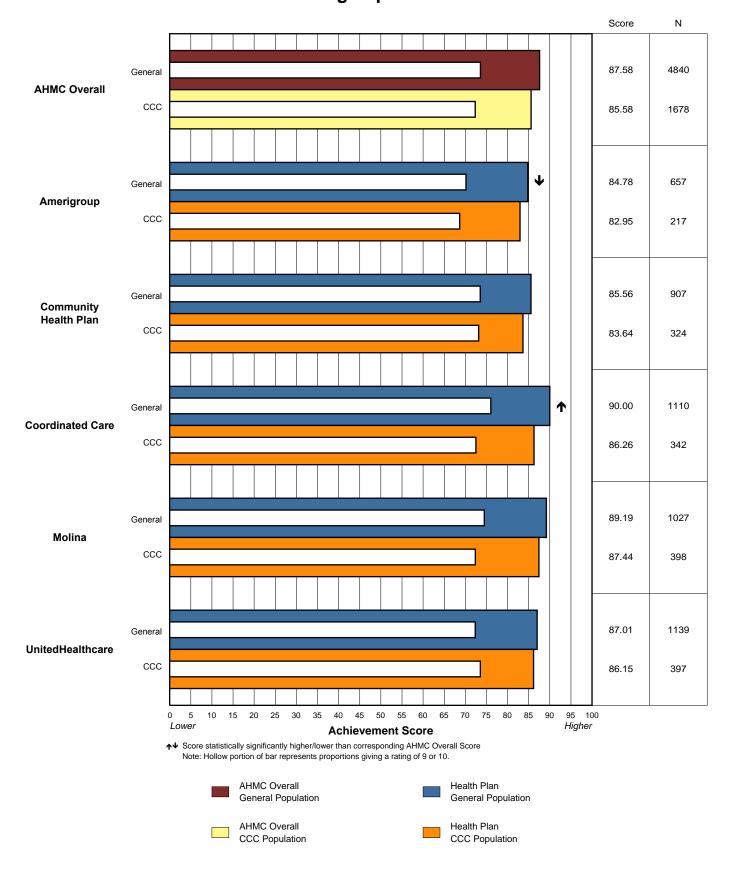
In each graph, the combination of all five Apple Health Managed Care plans is presented as AHMC.

When the term `statistically significantly different' is used in this report, it means that we can be 95% sure that the difference between the two measures is not simply due to chance. Additional information regarding significance testing can be found in the *Methodology and Definitions* section of this report.

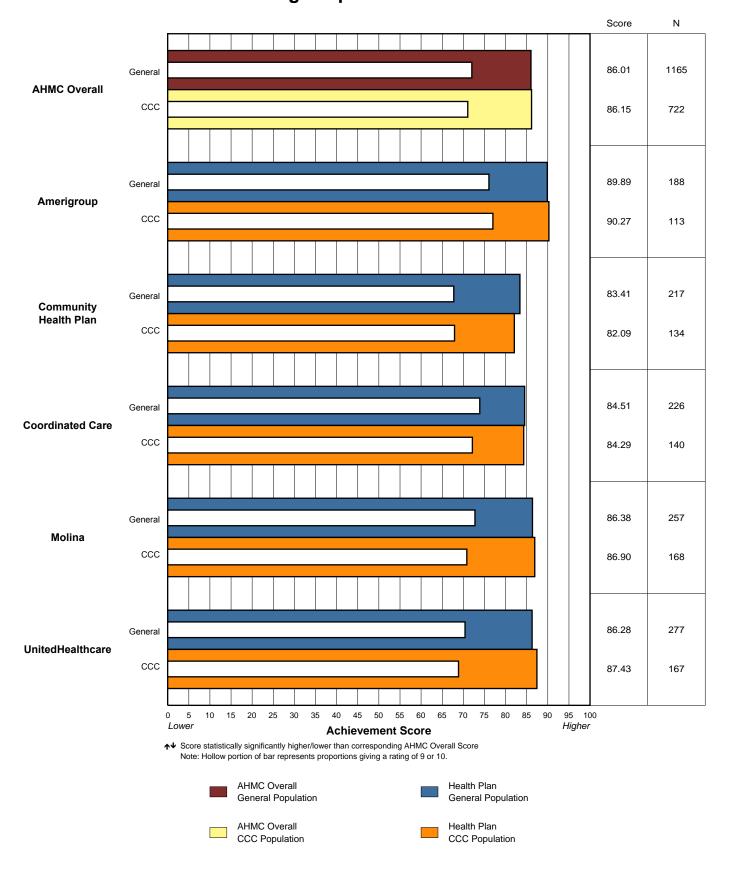
Overall Ratings Q14. Rating of all health care



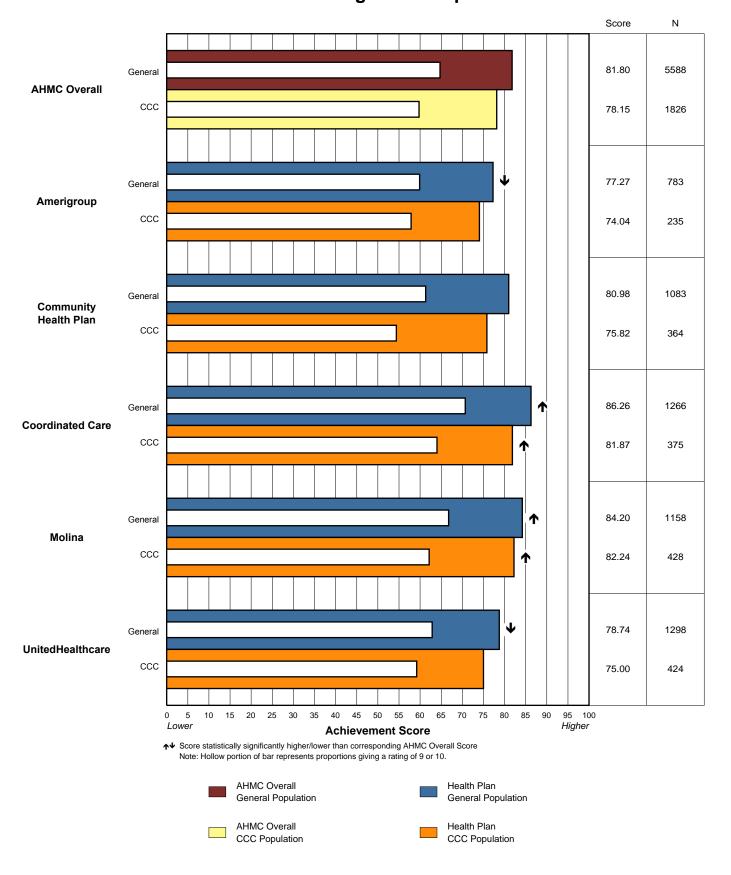
Overall Ratings Q41. Rating of personal doctor



Overall Ratings Q48. Rating of specialist seen most often



Overall Ratings Q54. Rating of health plan



Composites

The CAHPS 5.0H survey has five standard composites and three CCC composites, each representing a domain of enrollee experience. An achievement score is calculated for each composite item; the mean of these achievement scores is presented in this section.

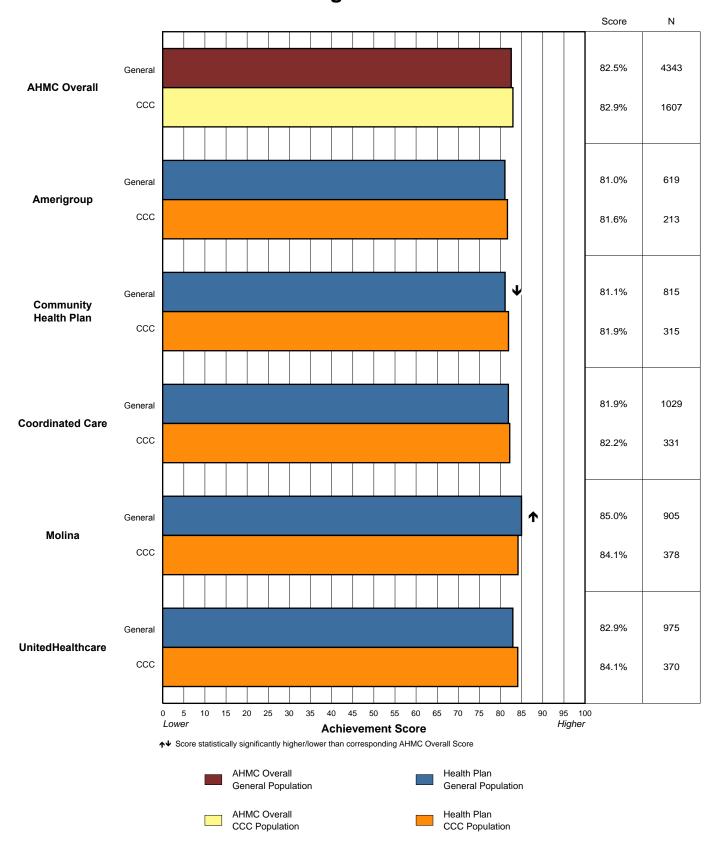
The achievement scores presented on the following pages reflect responses of 'Usually' or 'Always' to the questions comprising the Getting Needed Care, Getting Care Quickly, How Well Doctors Communicate, Customer Service composites and Access to Specialized Care; and 'Yes' for the Shared Decision Making, Family Centered Care: Personal Doctor or Nurse Who Knows Child composite and the Coordination of Care composites. For the questions that use a 'Never' to 'Always' scale the alternate top box scores of 'Always' are presented as hollow bars.

General Population includes responses from all selected eligible child enrollees and CCC Population includes responses from only selected eligible child enrollees whose responses to the survey based screening tool indicated that the child has a chronic condintion. The two populations are not mutually exclusive whereas the CCC Population respondents are also included in the General Population. Additional information regarding the survey based screening tool can be found in the *Methodology and Definitions* section of this report.

In each graph, the composite score for the combination of all five Apple Health Managed Care plans is presented as AHMC.

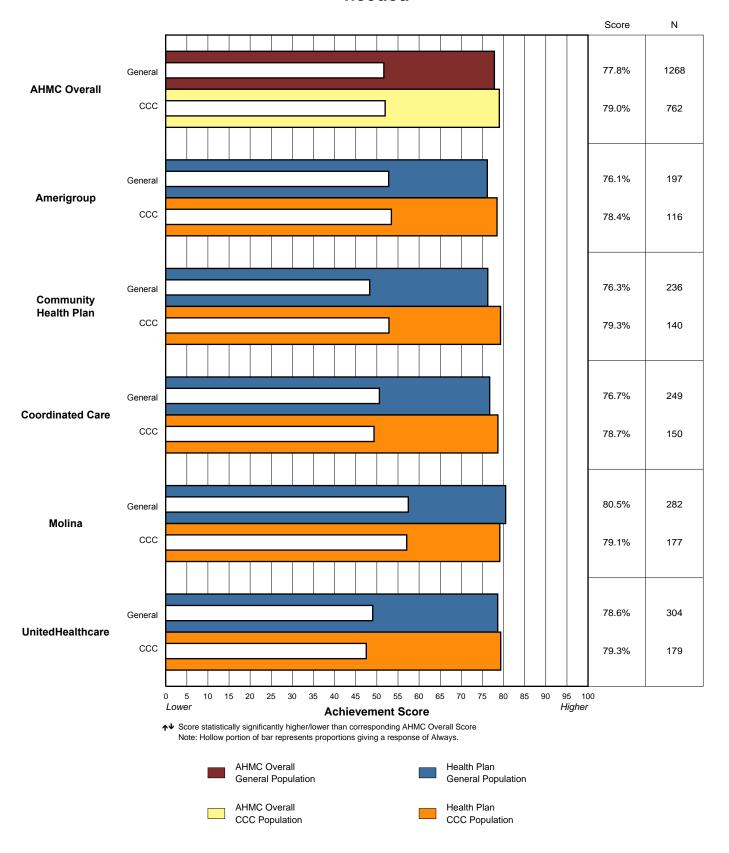
When the term `statistically significantly different' is used in this report, it means that we can be 95% sure that the difference between the two measures is not simply due to chance. Additional information regarding significance testing can be found in the *Methodology and Definitions* section of this report.

Composites Getting Needed Care



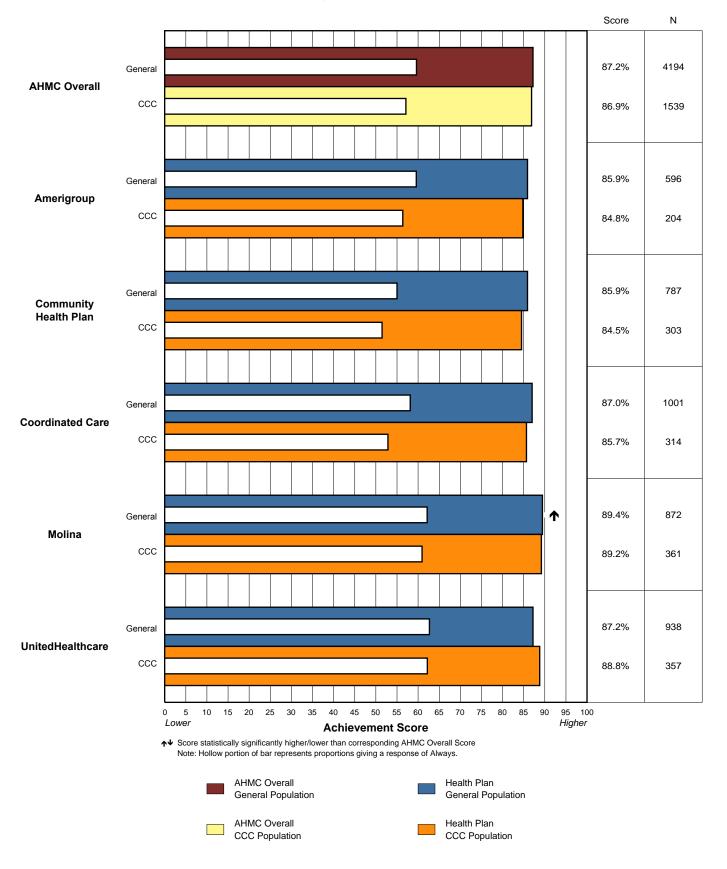
Getting Needed Care

Q46. Usually or always got appointments with specialists as soon as child needed

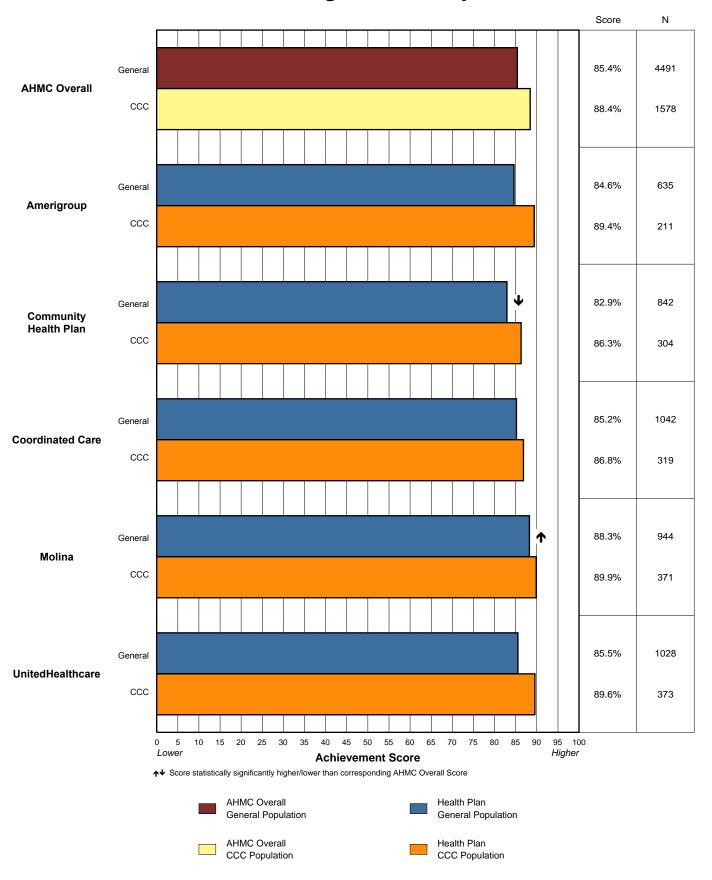


Getting Needed Care

Q15. Usually or always easy to get the care, tests or treatment child needed

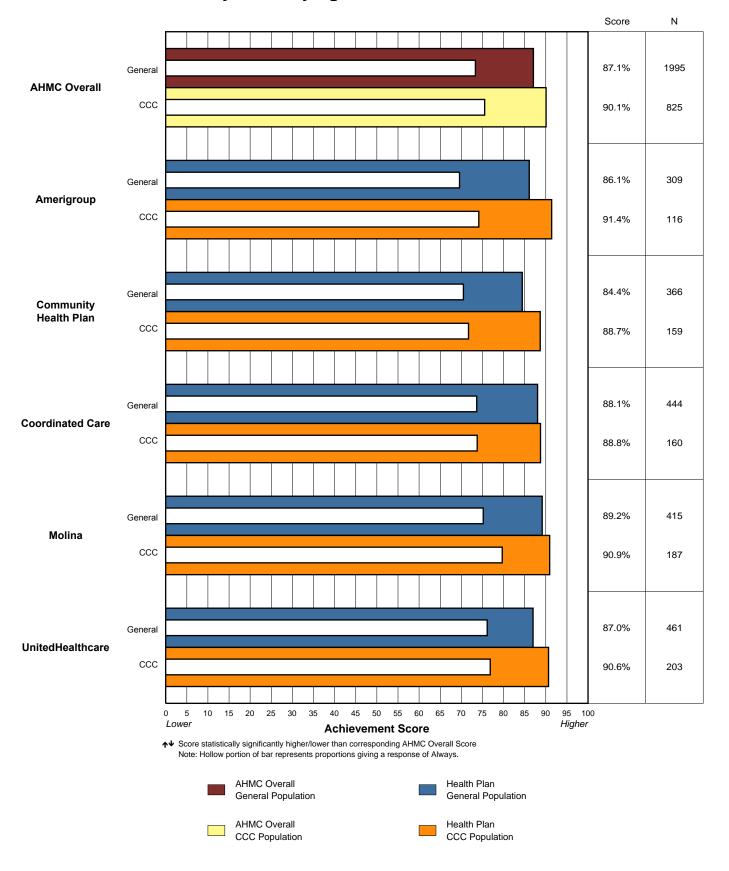


Getting Care Quickly



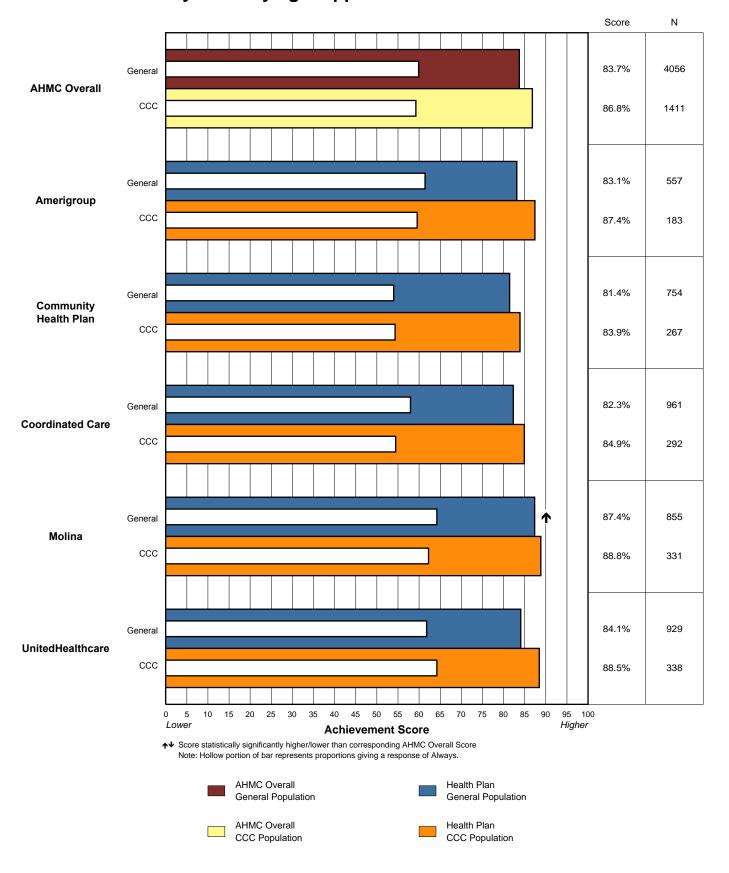
Getting Care Quickly

Q4. Usually or always got care as soon as child needed

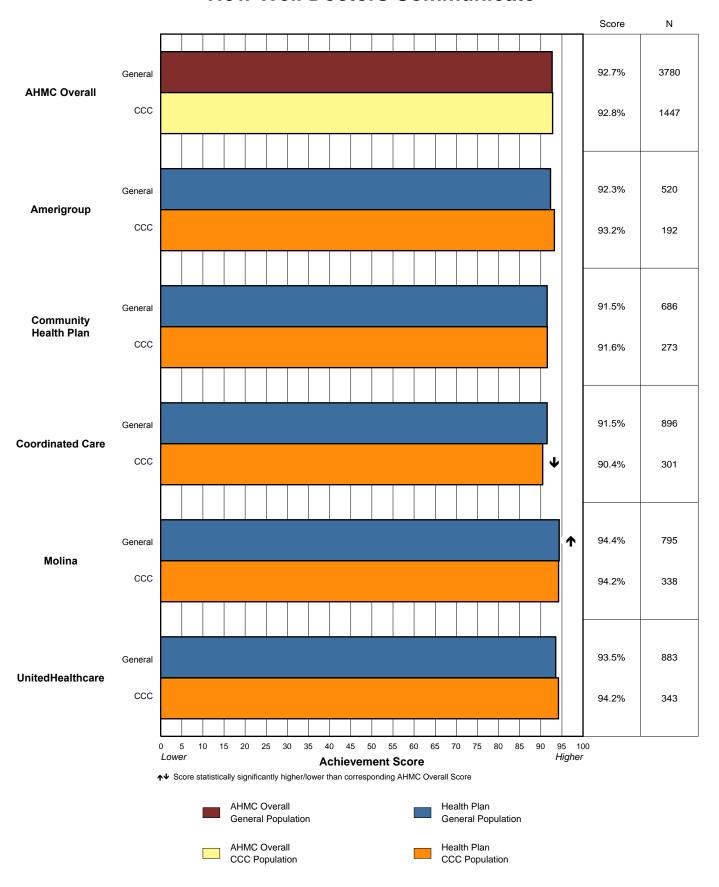


Getting Care Quickly

Q6. Usually or always got appt. for care as soon as child needed

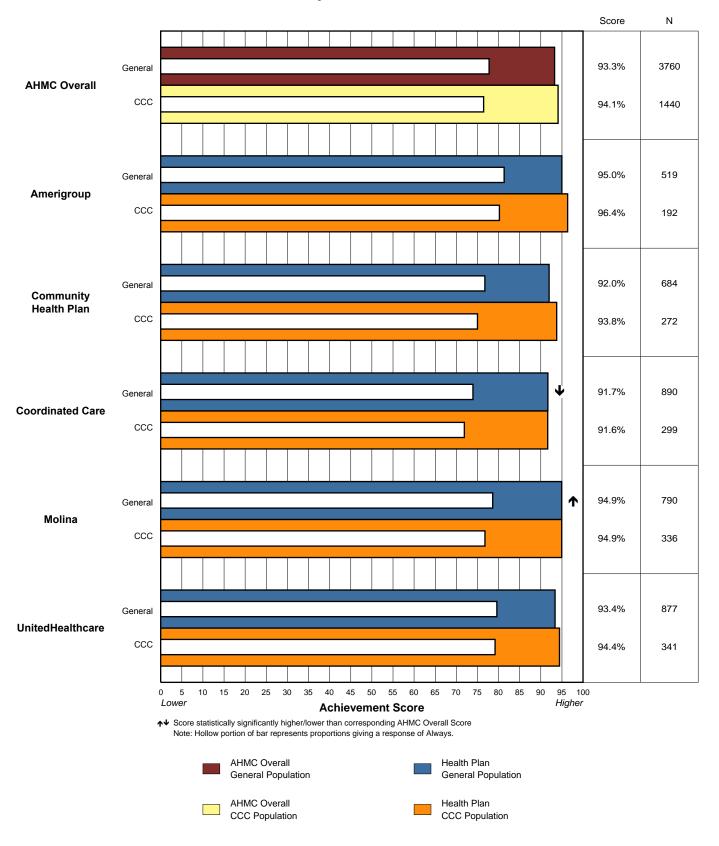


How Well Doctors Communicate

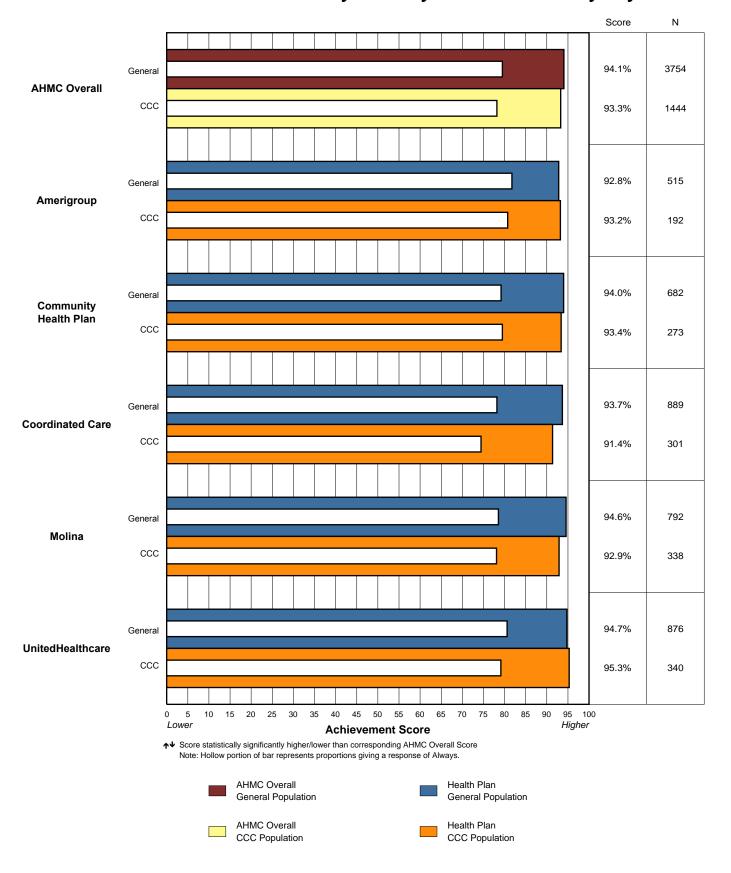


How Well Doctors Communicate

Q32. Personal doctor usually or always explained things in a way that was easy to understand

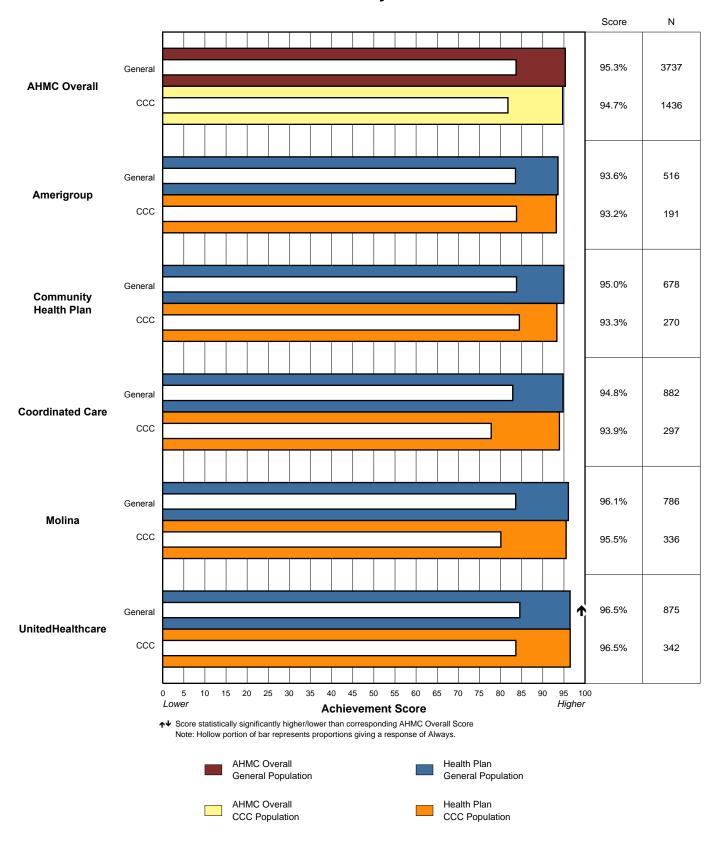


How Well Doctors Communicate Q33. Personal doctor usually or always listened carefully to you



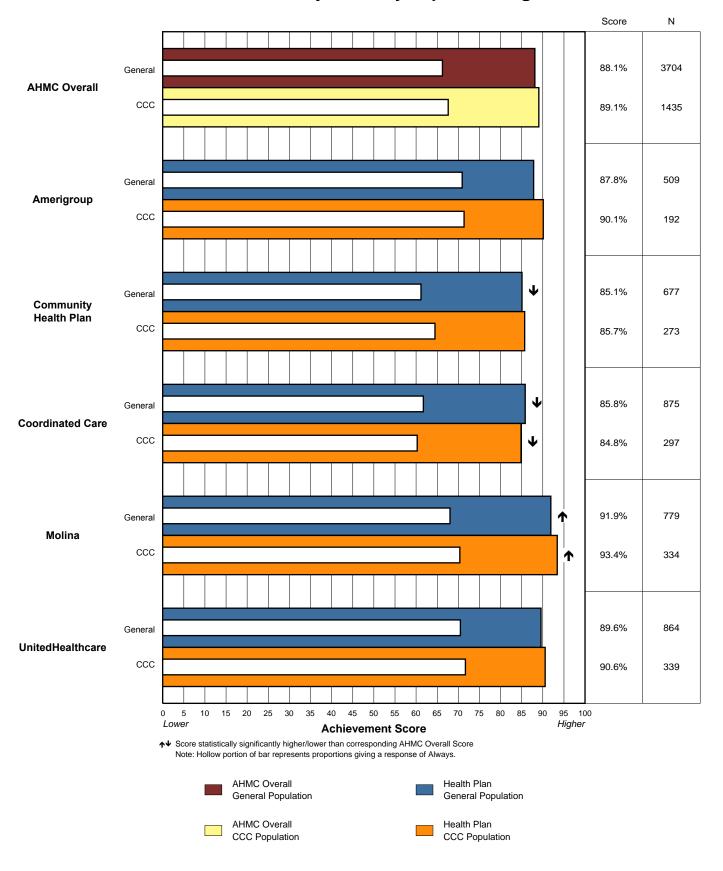
How Well Doctors Communicate

Q34. Personal doctor usually or always showed respect for what you had to say

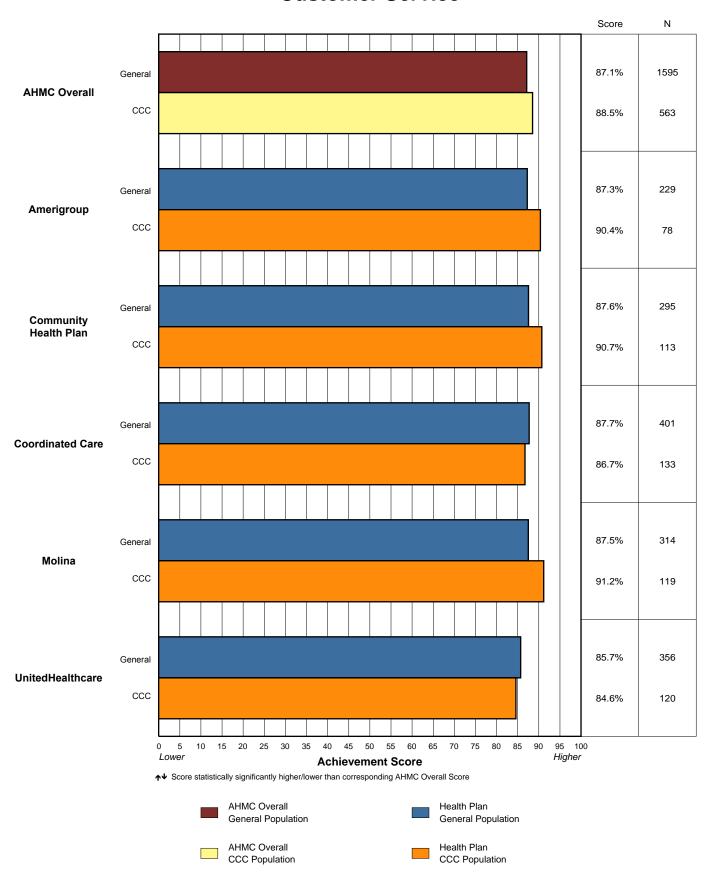


How Well Doctors Communicate

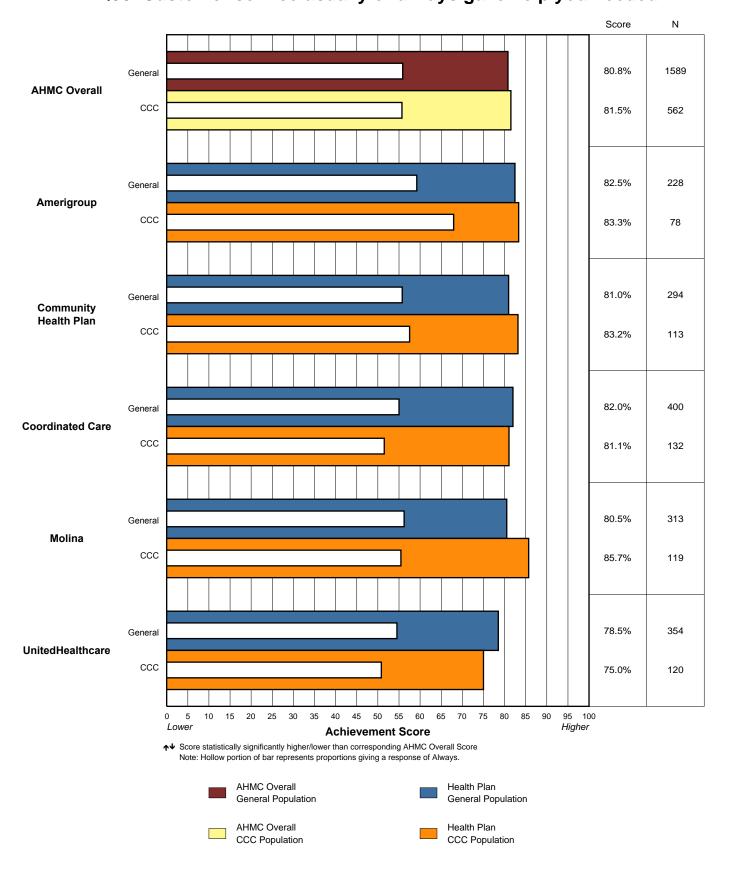
Q37. Personal doctor usually or always spent enough time with child



Customer Service

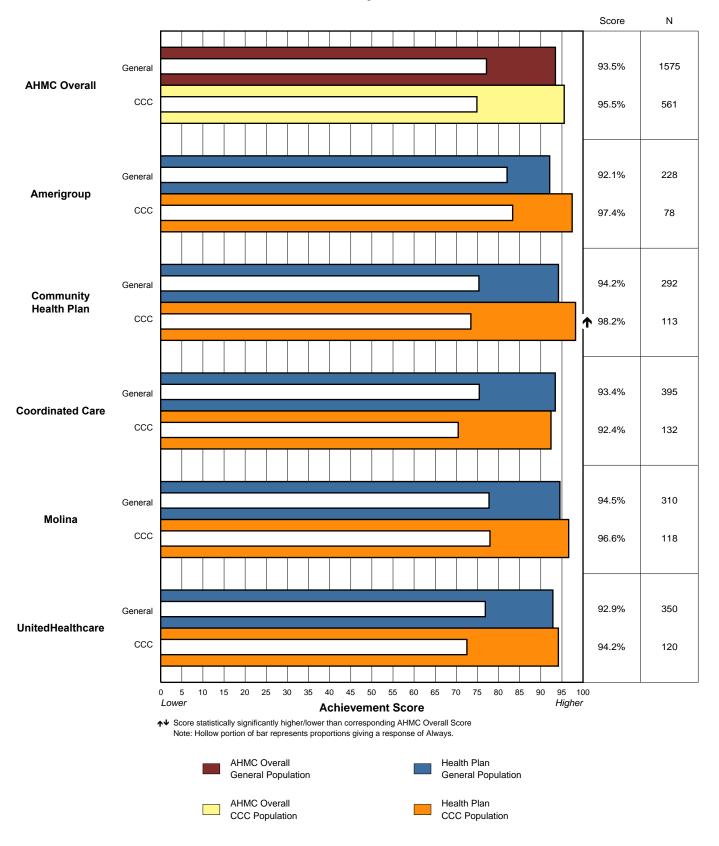


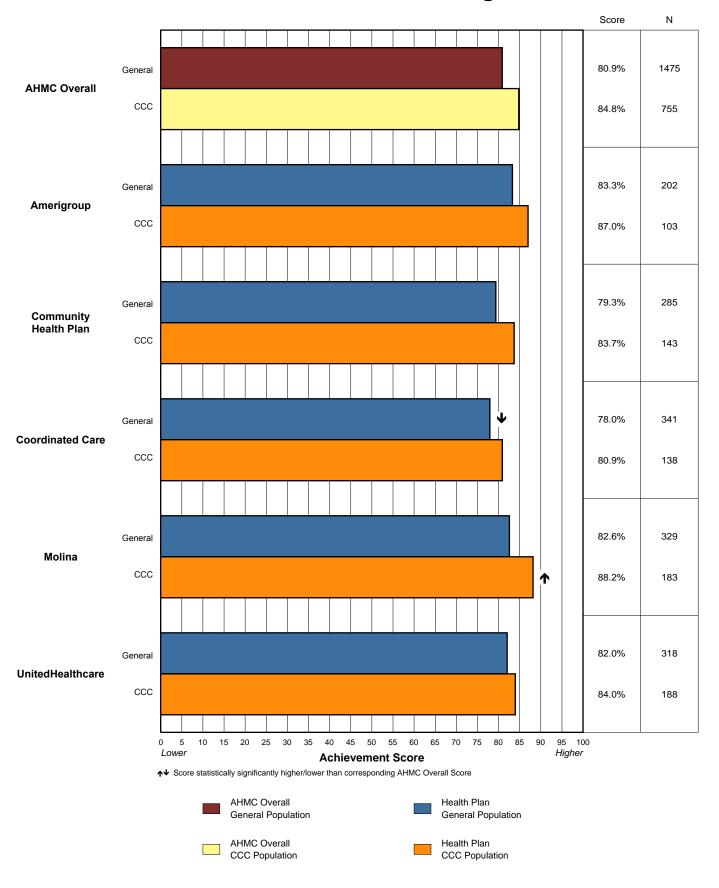
Customer Service Q50. Customer service usually or always gave help you needed



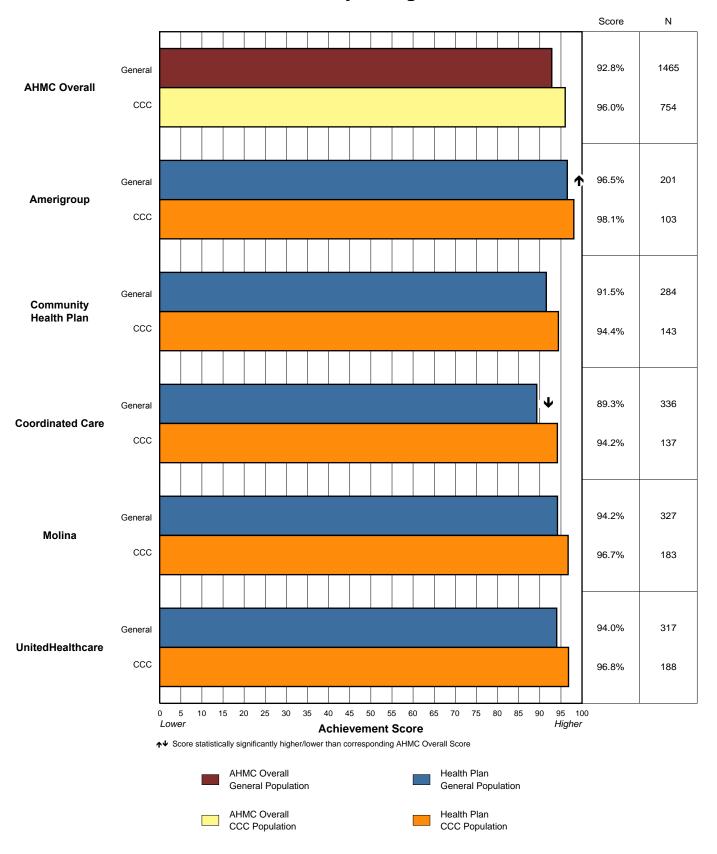
Customer Service

Q51. Customer service usually or always treated you with courtesy and respect

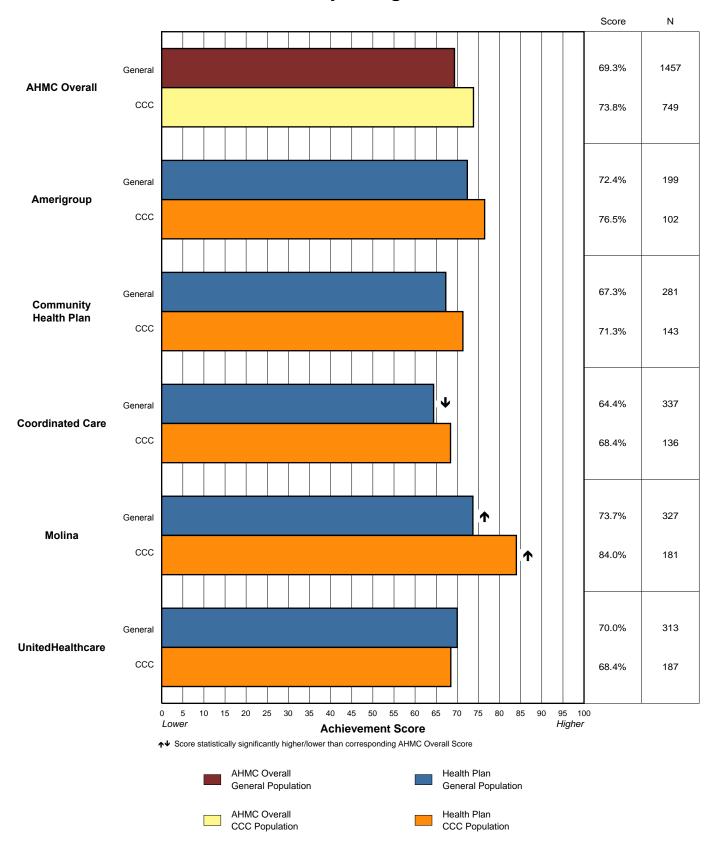




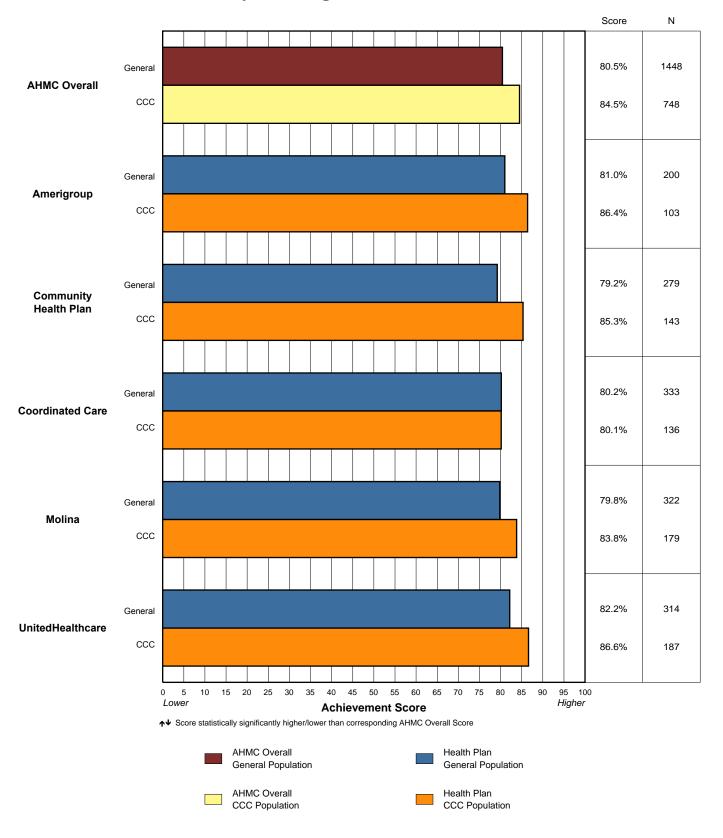
Q11. Doctor talked about reasons you might want child to take a medicine



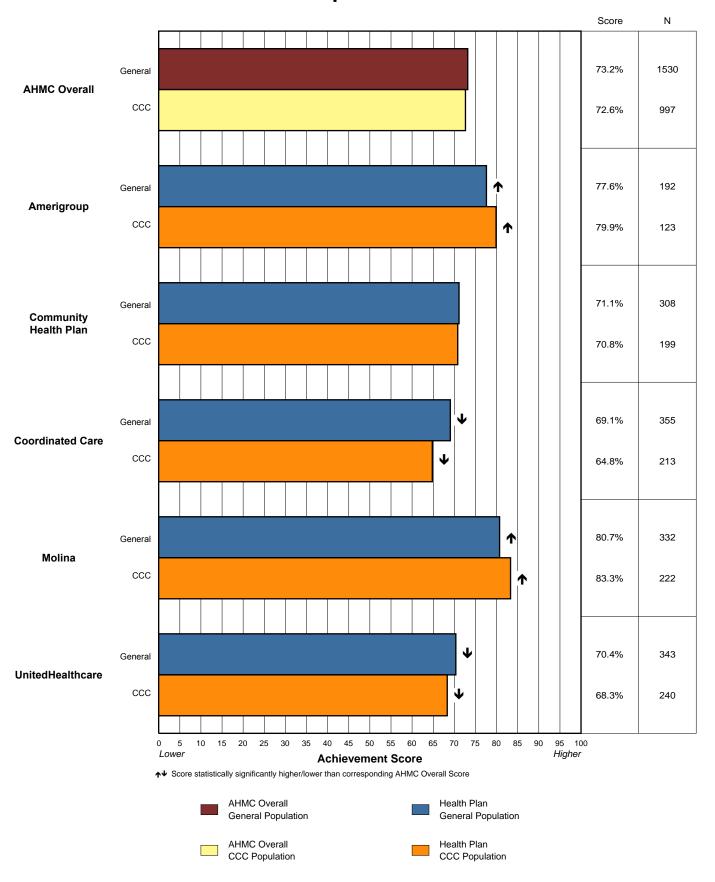
Q12. Doctor talked about reasons you might not want child to take a medicine



Q13. When talking about starting or stopping a prescription, doctor asked what you thought was was best for child

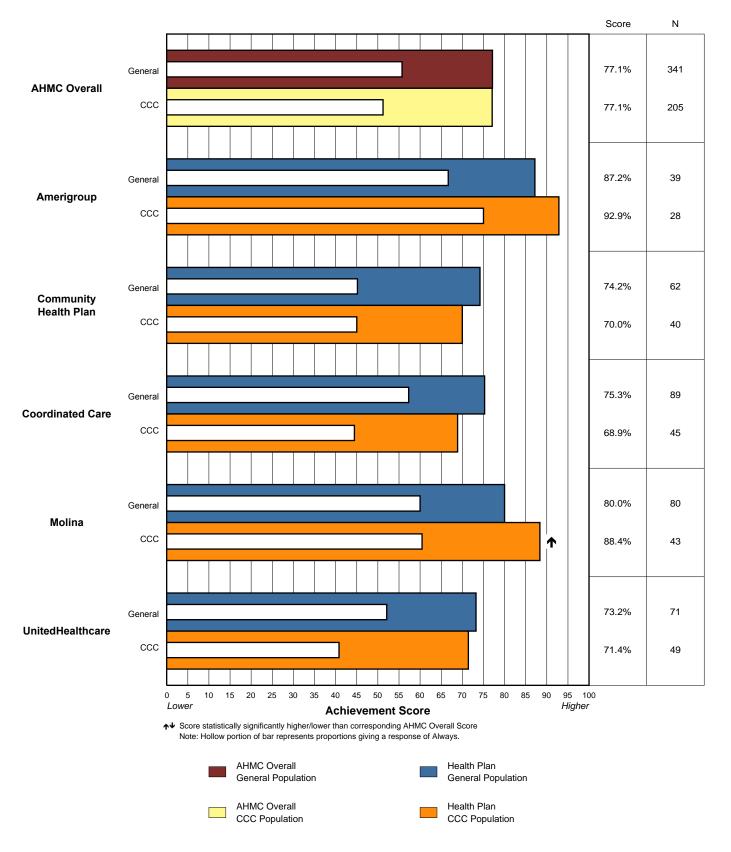


Access to Specialized Services

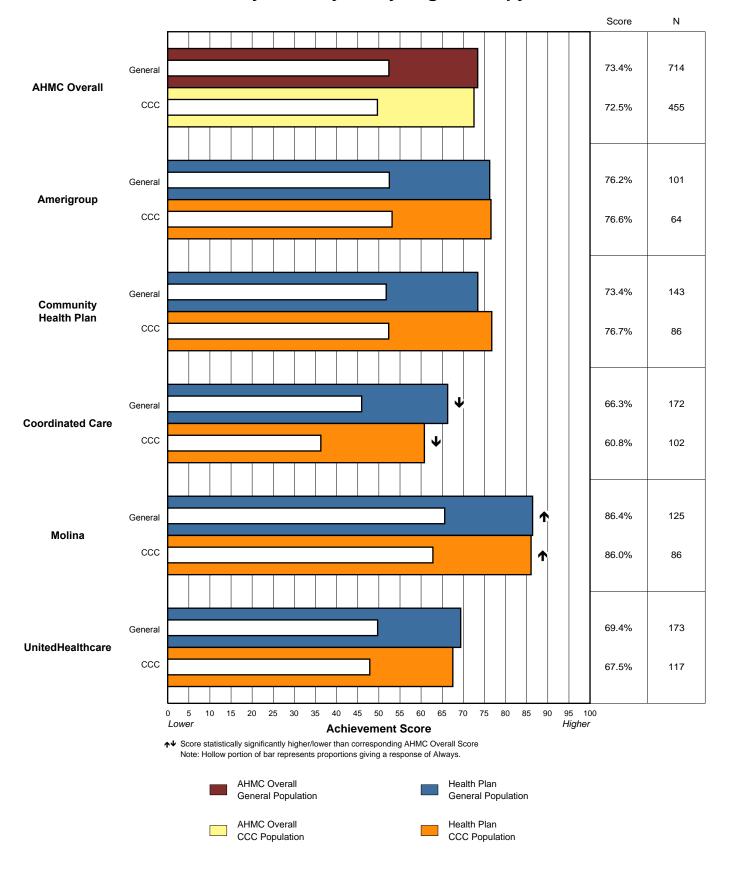


Access to Specialized Services

Q20. Usually or always easy to get special medical equipment or devices for child

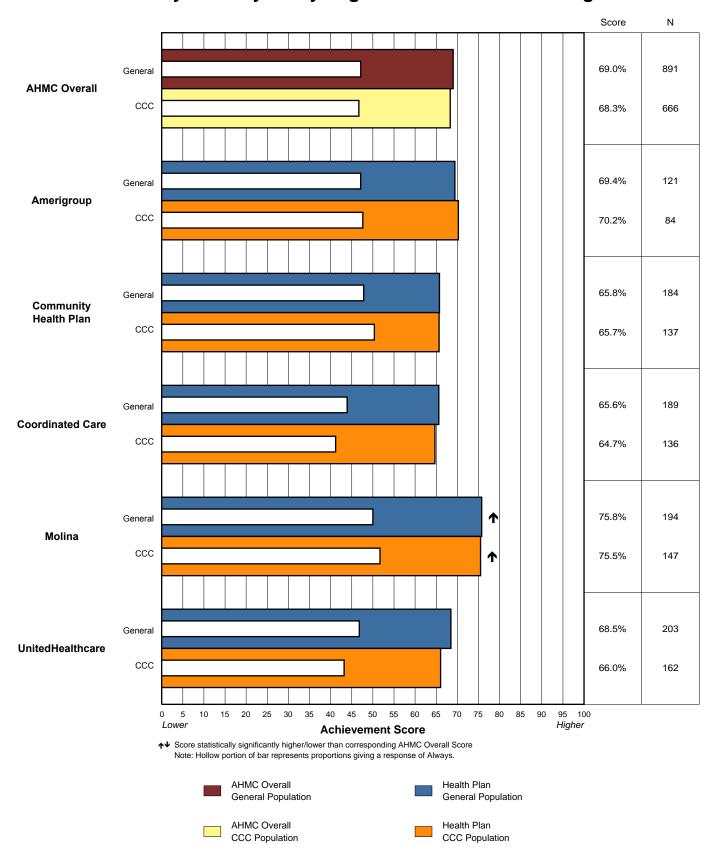


Access to Specialized Services Q23. Usually or always easy to get therapy for child

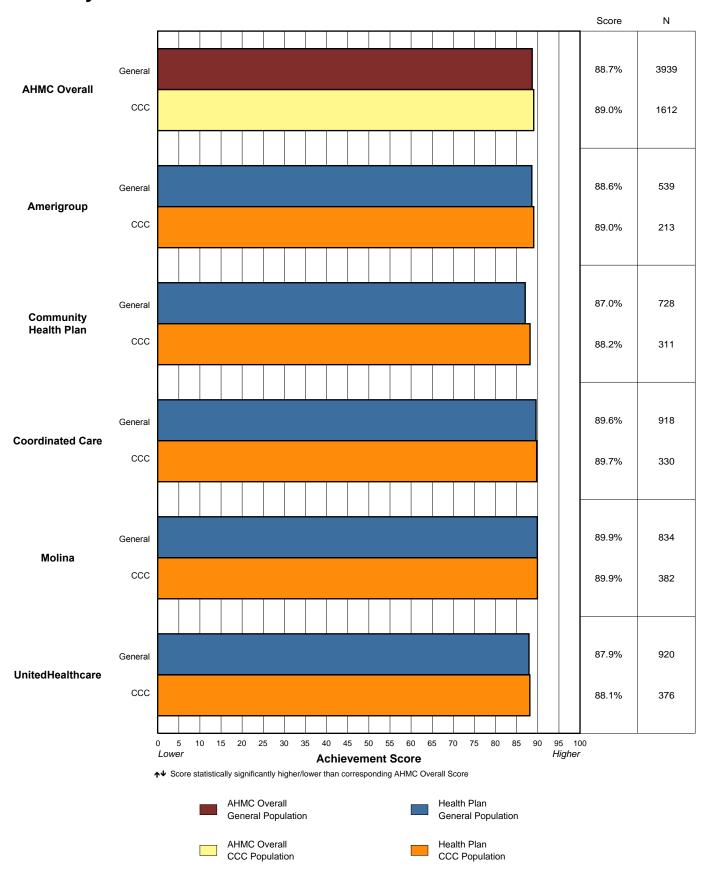


Access to Specialized Services

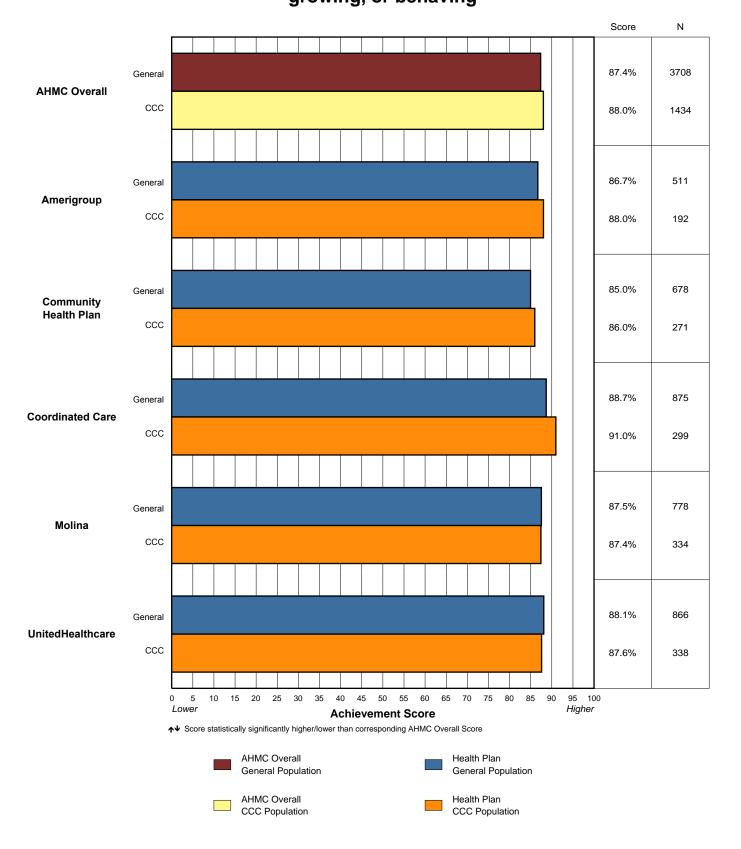
Q26. Usually or always easy to get treatment or counseling for child



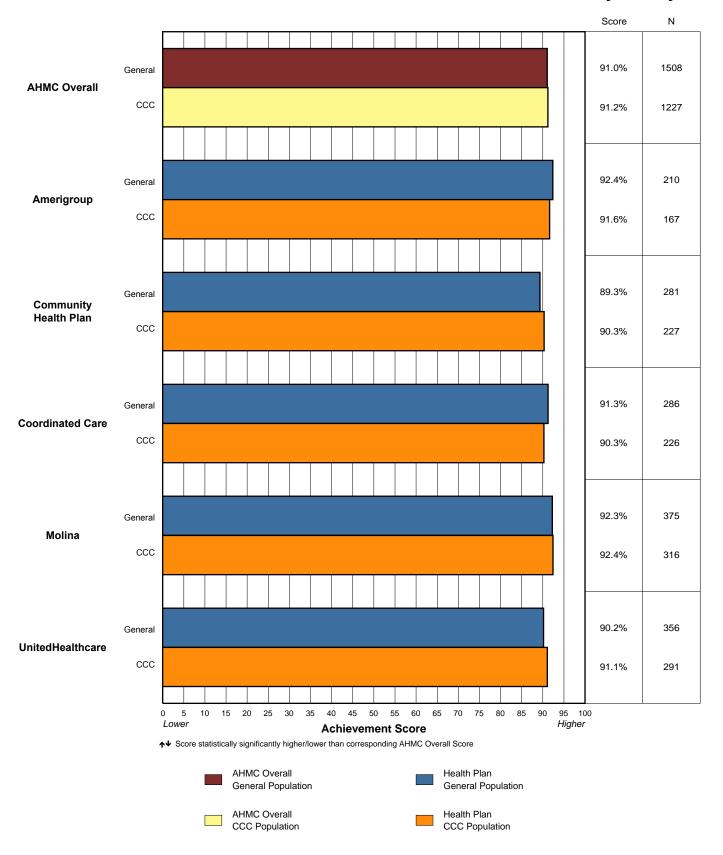
Family Centered Care: Personal Doctor or Nurse Who Knows Child



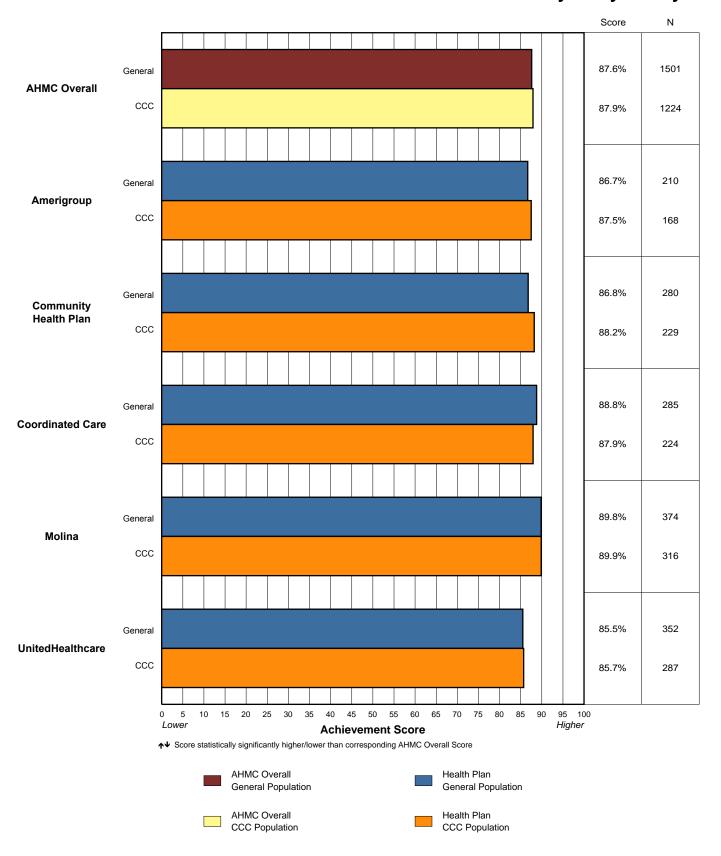
Family Centered Care: Personal Doctor or Nurse Who Knows Child Q38. Child's personal doctor talked with you about how child is feeling, growing, or behaving



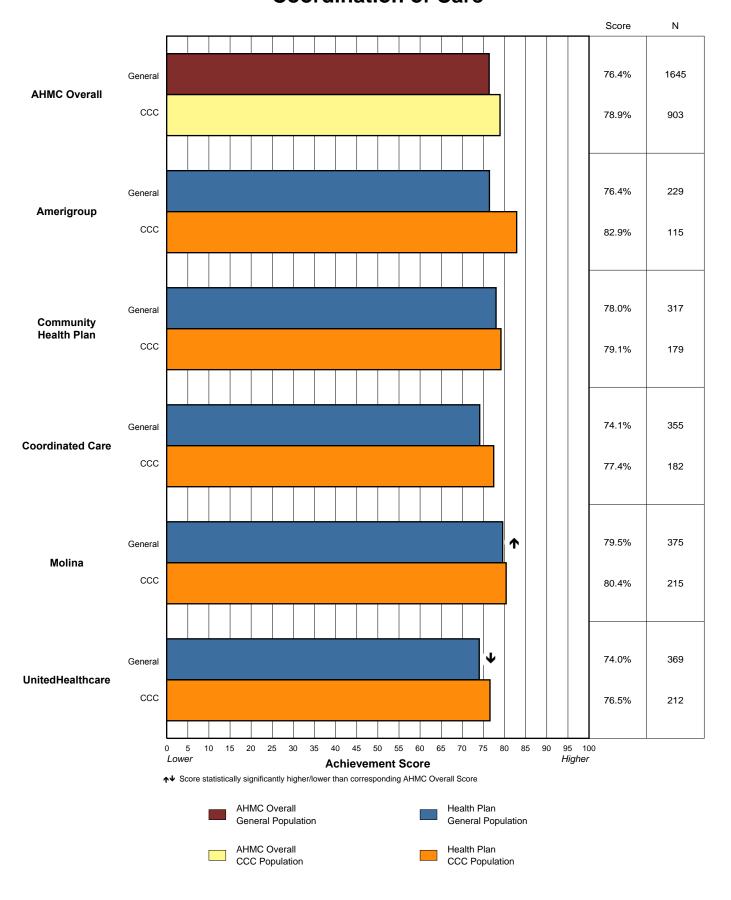
Family Centered Care: Personal Doctor or Nurse Who Knows Child Q43. Doctor understands how health conditions affect child's day-to-day life



Family Centered Care: Personal Doctor or Nurse Who Knows Child Q44. Doctor understands how health conditions affect family's day-to-day life

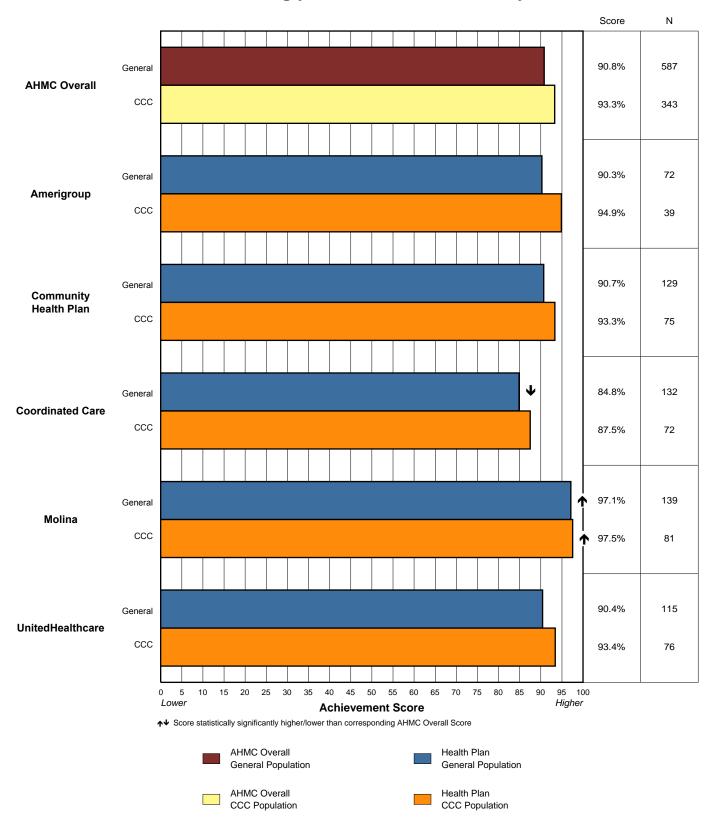


Coordination of Care



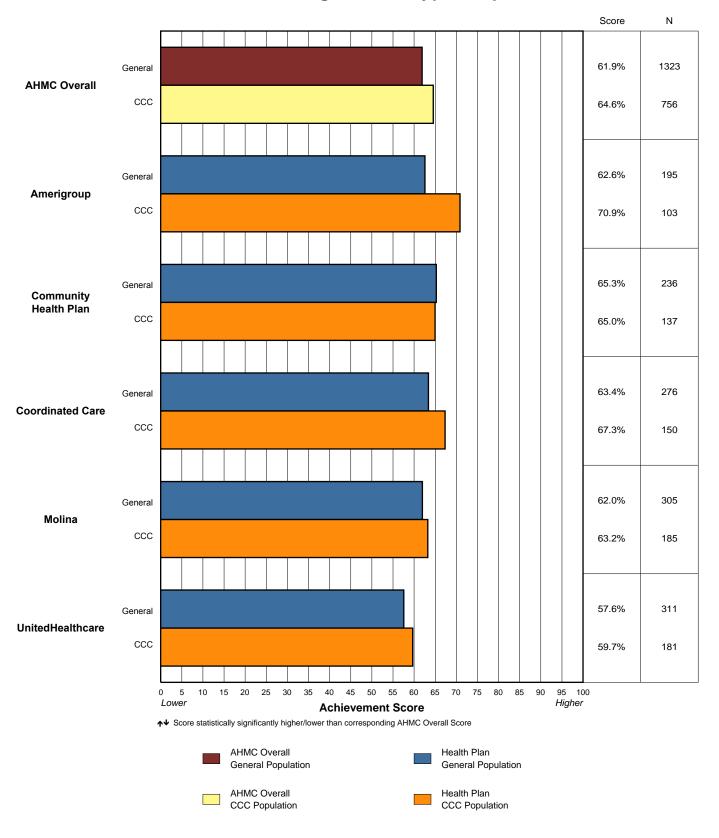
Coordination of Care

Q18. Child's doctors or other health providers gave you the help you needed in contacting your child's school or daycare



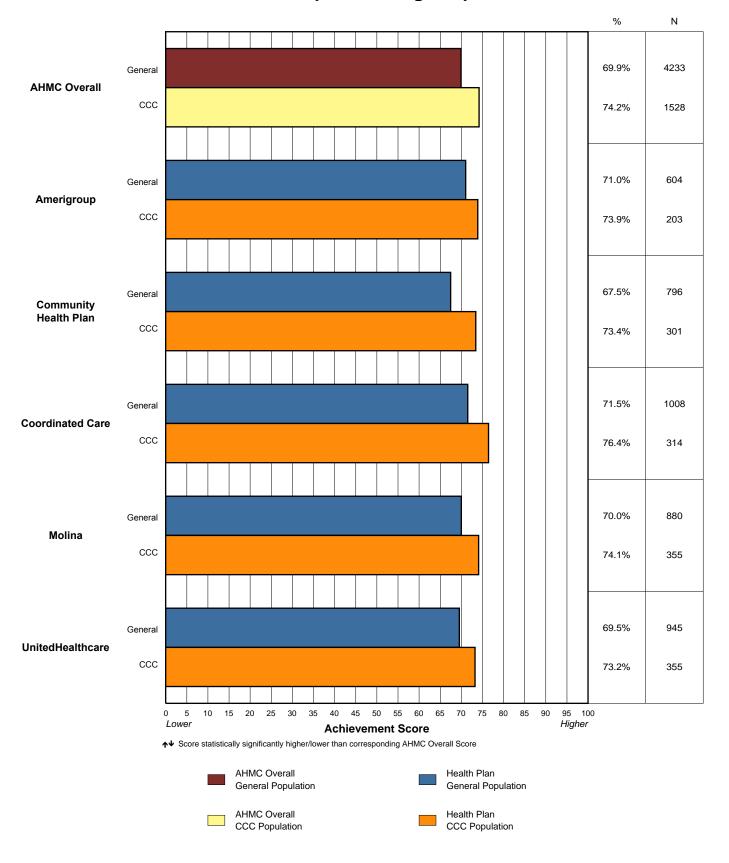
Coordination of Care

Q29. Someone from child's health plan, doctor's office or clinic helped coordinate child's care among different types of providers or services

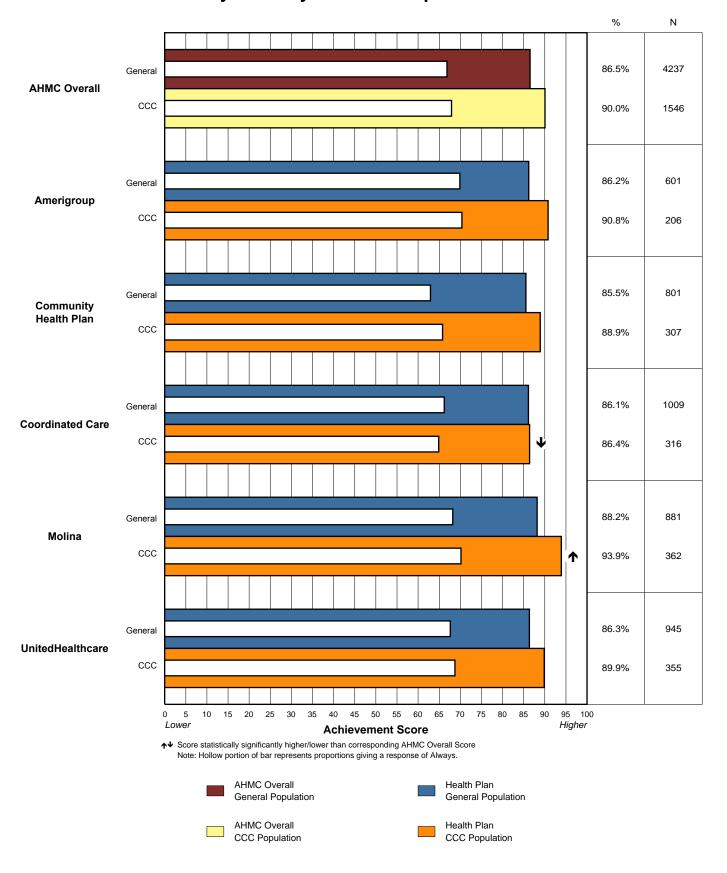


Single Items

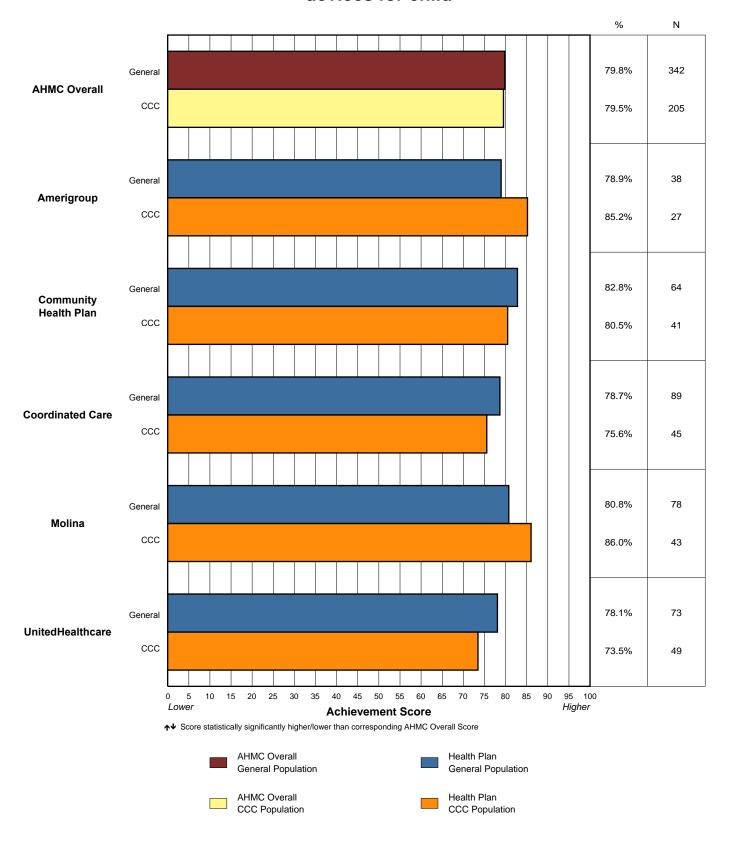
Q8. Doctor talked about specific things to prevent illness in child



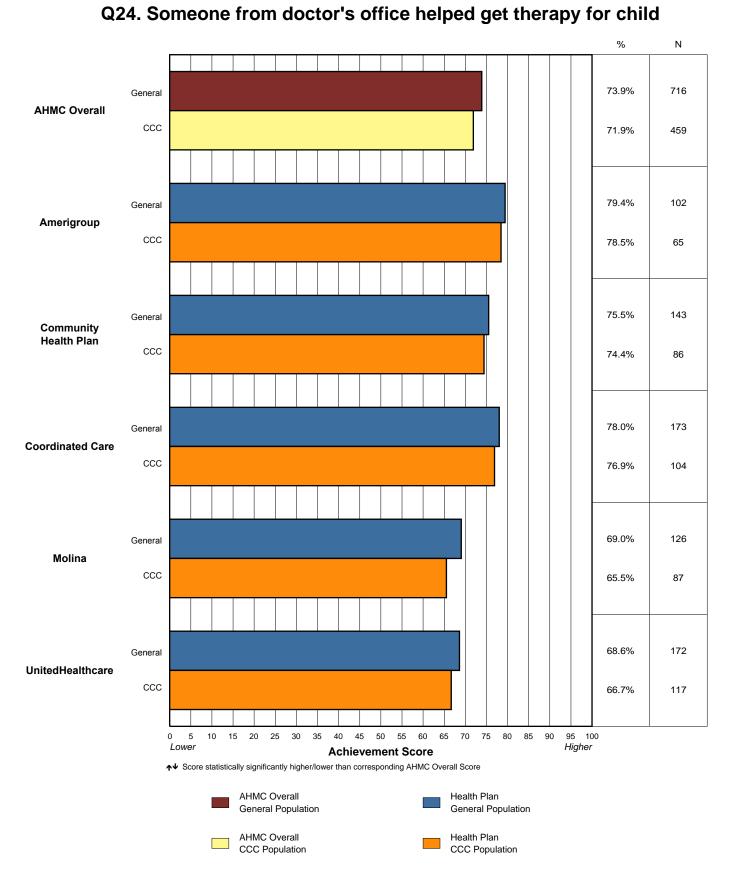
Q9. Doctor usually or always answered questions about child's health



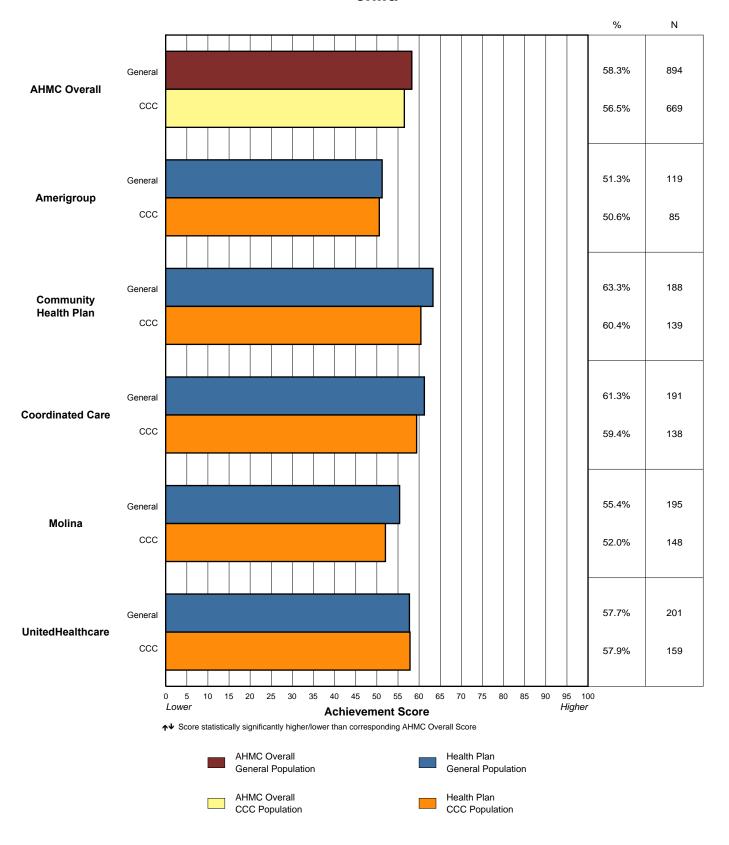
Q21. Someone from doctor's office helped get special medical equipment or devices for child



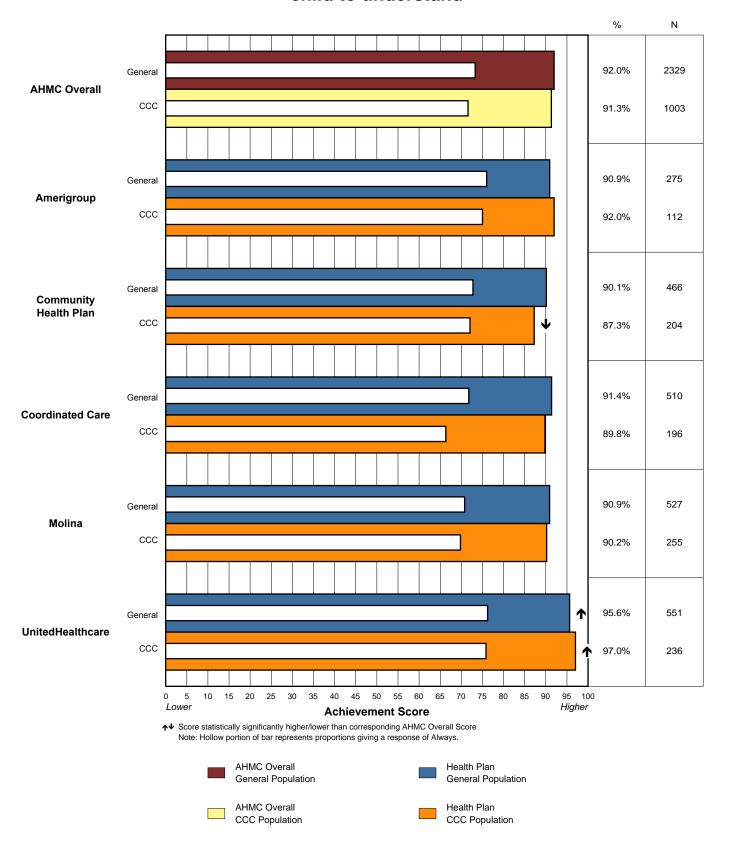
Single Items



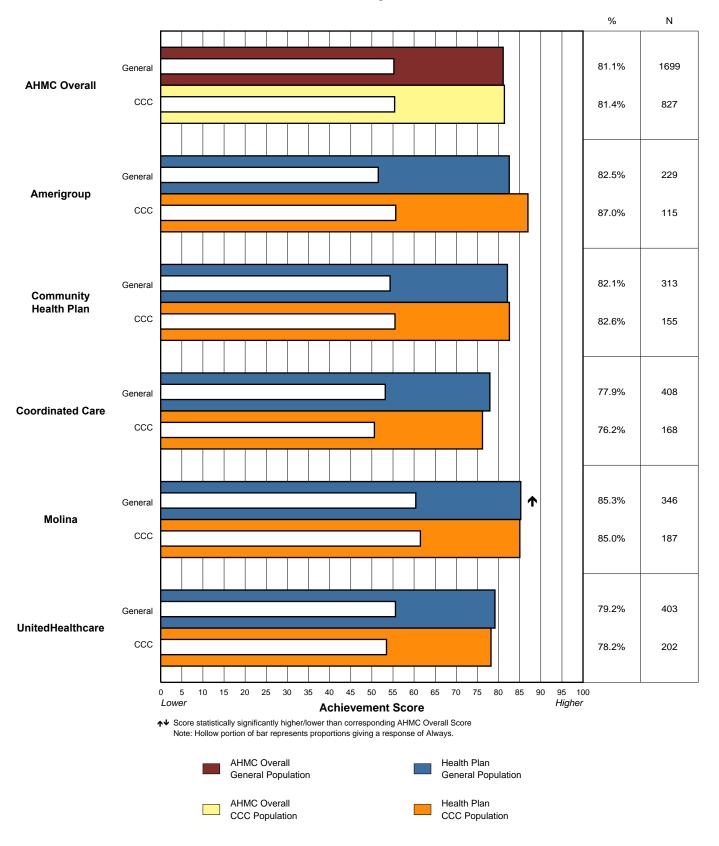
Q27. Someone from doctor's office helped get treatment or counseling for child



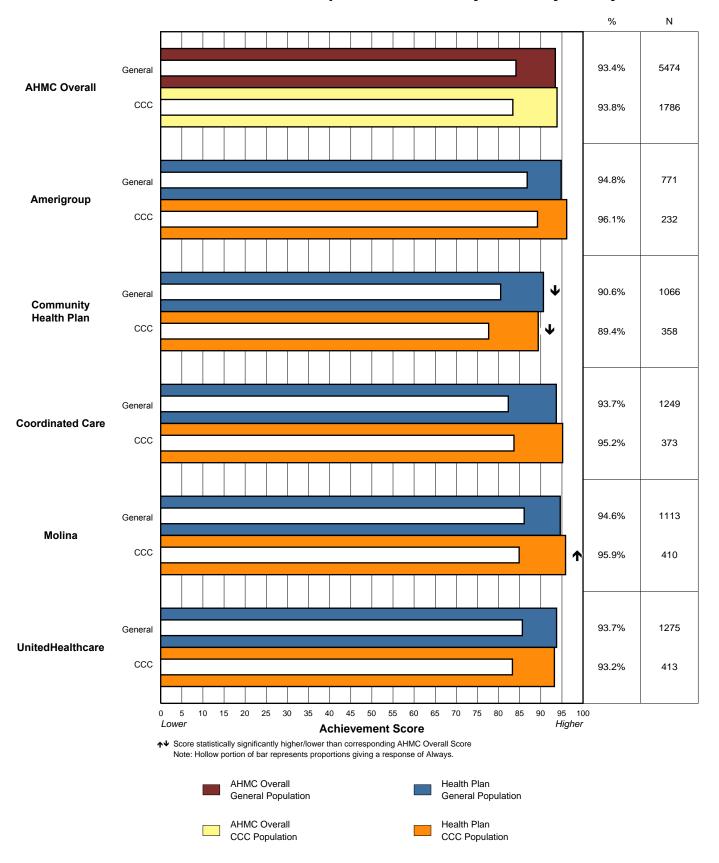
Q36. Doctor usually or always explained things in a way that was easy for child to understand



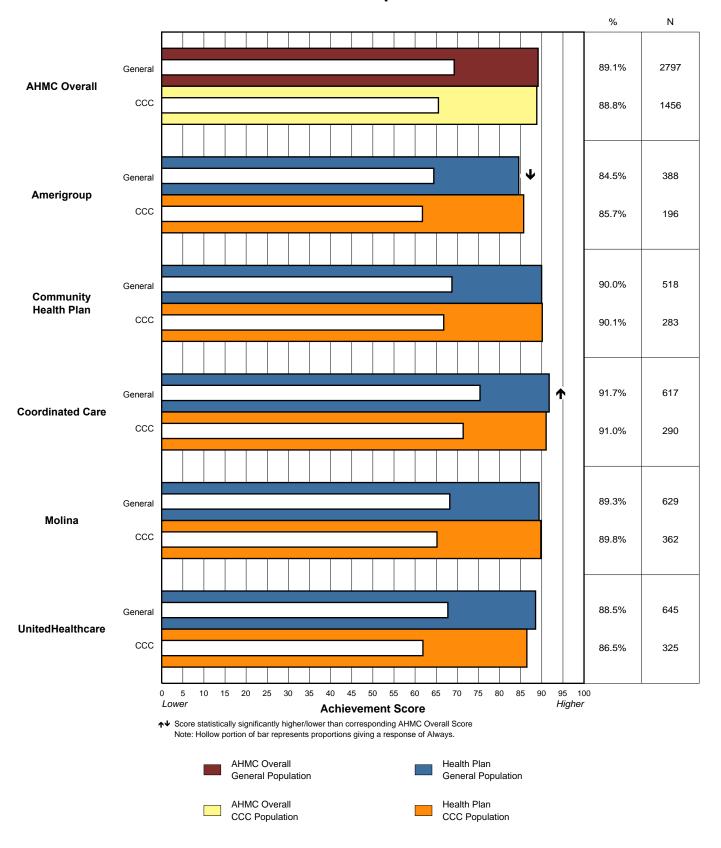
Q40. Personal doctor usually or always seemed informed about care child got from other providers



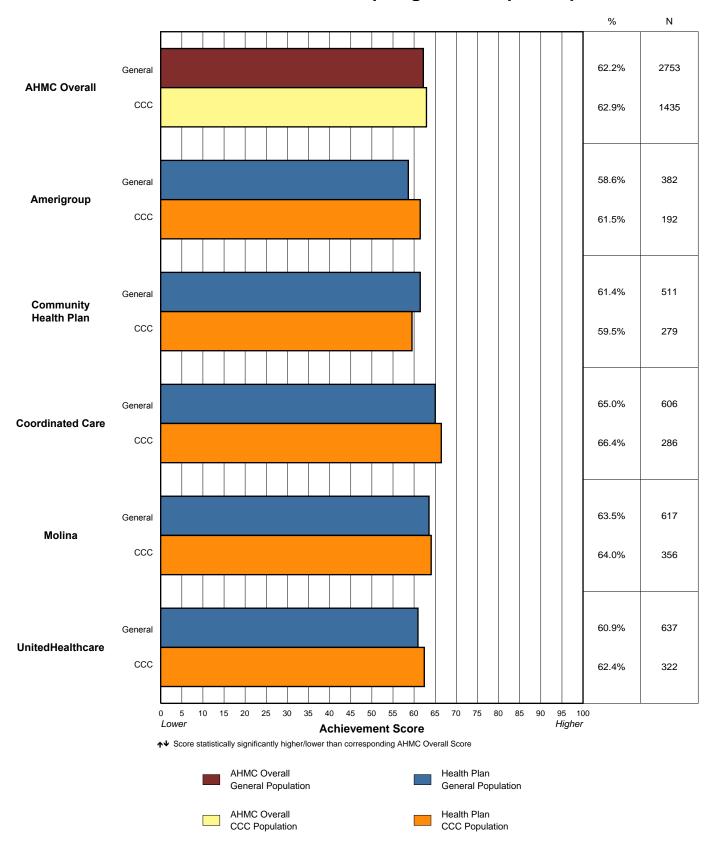
PQ53. Forms from child's health plan were usually or always easy to fill out



Q56. Usually or Always easy to get prescription medicines for child through health plan

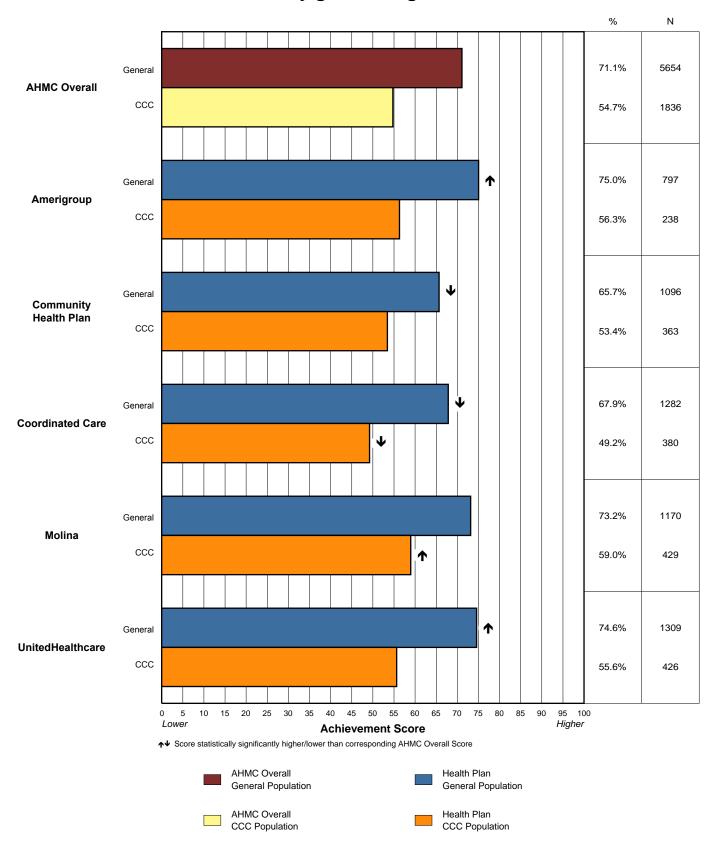


Q57. Someone from doctor's office helped get child's prescription medicines

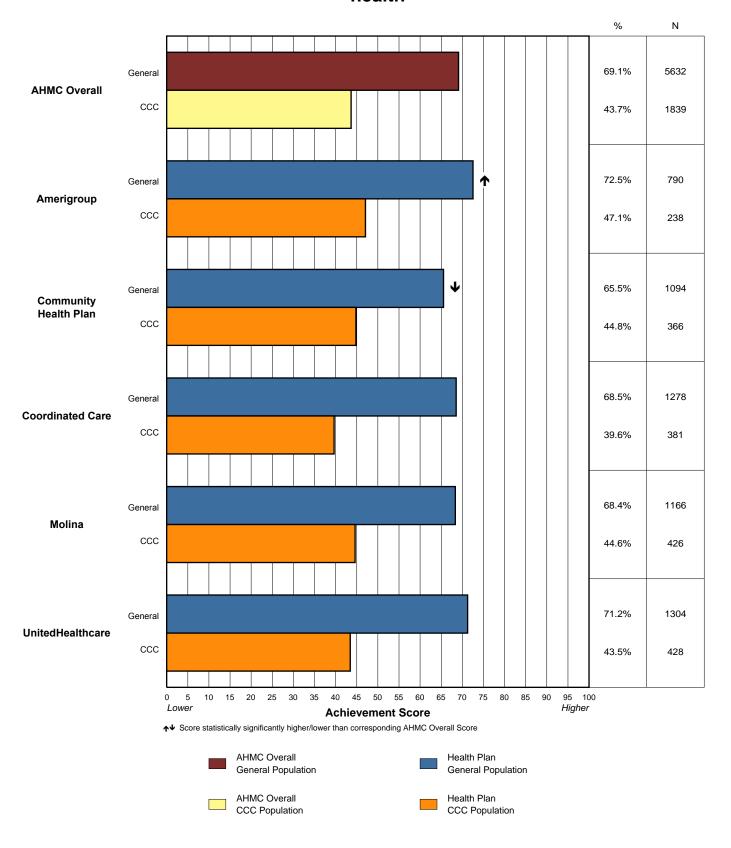


Single Items

Q58. Excellent or very good rating of child's overall health

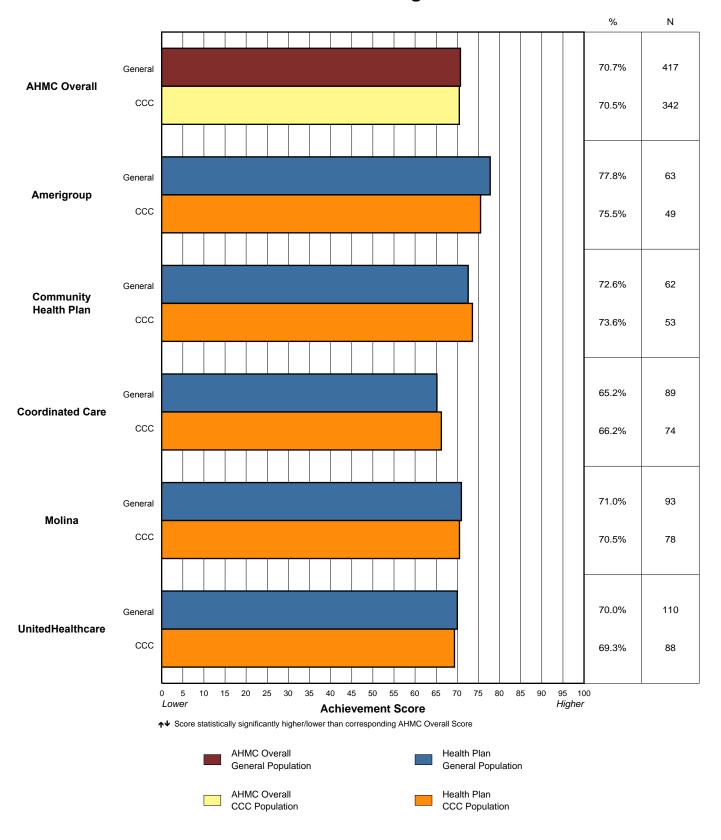


Q59. Excellent or very good rating of child's overall mental or emotional health



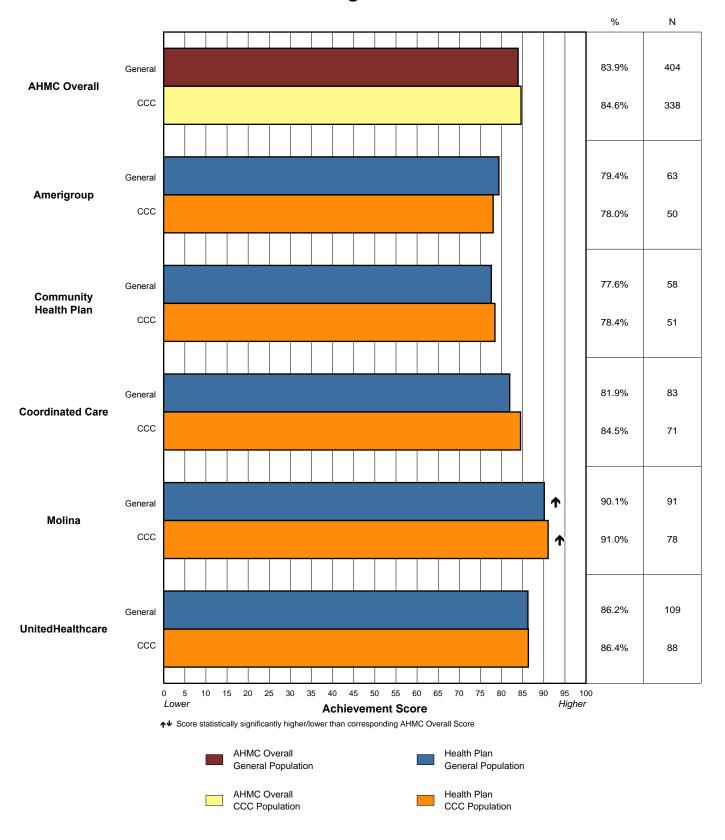
Supplemental Item Measures

HCA_4. Not a problem for child to receive needed mental health care or counseling



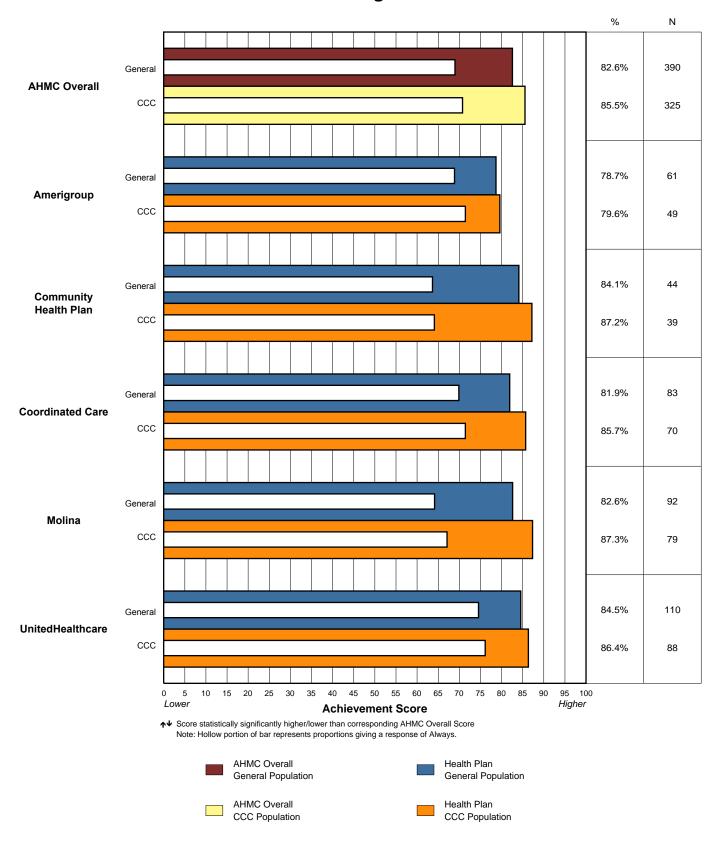
Supplemental Item Measures

HCA_5. Very satisfied or satisfied with quality of mental health care or counseling child received



Supplemental Item Measures

HCA_6. Usually or always involved with needed mental health care or counseling for child



Sample Disposition

	AHMC Overall
Total mailing - sent	22,095
*First mailing - usable survey returned	1,684
*Second mailing - usable survey returned	1,101
*Phone - usable surveys	3,476
*Internet - usable surveys	70
Total - usable surveys	6,331
†Ineligible: According to population criteria‡	253
†Ineligible: Language barrier	295
†Ineligible: Deceased	4
Bad address and/or bad phone number	1,784
Refusal	1,159
Nonresponse - Unavailable by mail or phone	12,269
Response Rate	29.39%

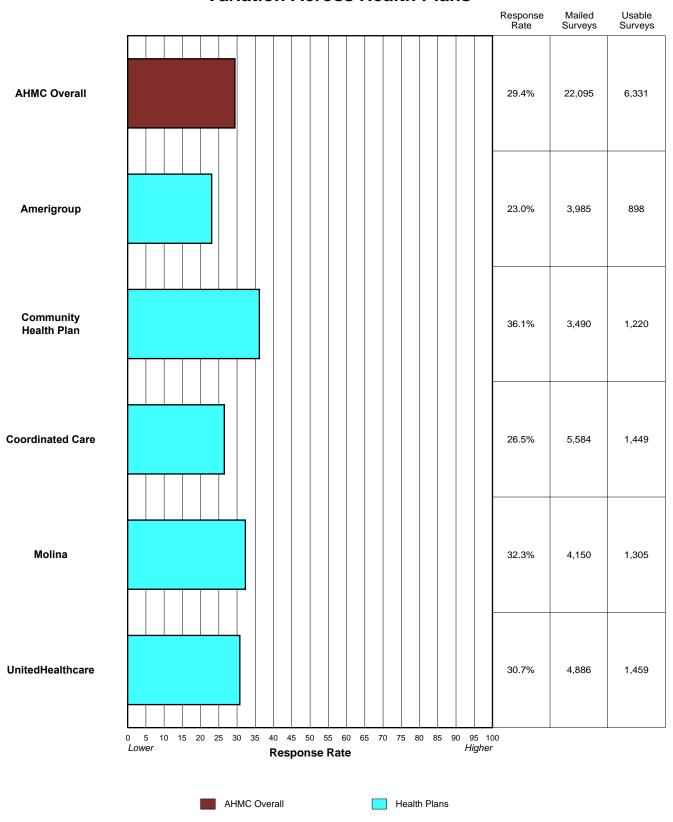
^{*}Included in response rate numerator

Note: Response Rate = Total Usable Surveys / Total Eligible Cases

[†]Excluded from response rate denominator

[‡]Population criteria: The designated respondent must meet the age requirements of the survey methodology.

Response Rates Variation Across Health Plans



 SURVEY INSTRUCTIONS ◆ Answer each question by marking the box to the left of your answer. 		In the last 6 months, when your child needed care right away, how often did your child get care as soon as he or she needed?
 You are sometimes told to skip over some questions in this survey. When this happens you will see an arrow with a note that tells you what question to answer next, like this: ☑ Yes → If Yes, Go to Question 1 ☑ No 		□ Never□ Sometimes□ Usually□ Always
Personally identifiable information will not be made public and will only be released in accordance with Federal laws and regulations.	5.	In the last 6 months, did you make an appointments for a check-up or routing care for your child at a doctor's office or clinic?
You may choose to answer this survey or not. If you choose not to, this will not affect the benefits you get. You may notice		☐ Yes ☐ No → If No, Go to Question 7
a number on the cover of this survey. This number is ONLY used to let us know if you returned your survey so we don't have to send you reminders.	6.	In the last 6 months, when you made an appointment for a check-up or routine care for your child at a doctor office or clinic, how often did you get an appointment as soon as your child needed?
Please answer the questions for the child listed on the envelope. Please do not answer for any other children.		□ Never□ Sometimes□ Usually□ Always
1. Our records show that your child is now in [HEALTH PLAN NAME]. Is that right?	7.	In the last 6 months, not counting the
☐ Yes → If Yes, Go to Question 3 ☐ No 2. What is the name of your child's	7.	In the last 6 months, <u>not</u> counting the times your child went to an emergence room, how many times did he or she to a doctor's office or clinic to get health care?
health plan? (Please print)		nealth care? ☐ None → If None, Go to Questio

YOUR CHILD'S HEALTH CARE IN THE LAST 6 MONTHS

These questions ask about your child's health care. Do not include care your child got when he or she stayed overnight in a hospital. Do not include the times your child went for dental care visits.

3.	In the last 6 months, did your child have an illness, injury, or condition that needed care right away in a clinic, emergency room, or doctor's office?
	☐ Yes☐ No → If No, Go to Question 5

Never Sometimes Usually Always 5. In the last 6 months, did you make any appointments for a check-up or routine care for your child at a doctor's office or clinic? Yes No → If No, Go to Question 7 6. In the last 6 months, when you made an appointment for a check-up or routine care for your child at a doctor's office or clinic, how often did you get an appointment as soon as your child needed? Never Sometimes Usually Always 7. In the last 6 months, not counting the times your child went to an emergency room, how many times did he or she go to a doctor's office or clinic to get health care? None → If None, Go to Question 16 1 time 2 3 4 5 to 9 10 or more times 8. In the last 6 months, did you and your child's doctor or other health provider talk about specific things you could do to prevent illness in your child? Yes No		needed care right away, how often did your child get care as soon as he or she needed?
appointments for a check-up or routine care for your child at a doctor's office or clinic? Yes		☐ Sometimes☐ Usually
 No → If No, Go to Question 7 In the last 6 months, when you made an appointment for a check-up or routine care for your child at a doctor's office or clinic, how often did you get an appointment as soon as your child needed? Never Sometimes Usually Always In the last 6 months, not counting the times your child went to an emergency room, how many times did he or she go to a doctor's office or clinic to get health care? None → If None, Go to Question 16 1 time 2 3 4 5 to 9 10 or more times In the last 6 months, did you and your child's doctor or other health provider talk about specific things you could do to prevent illness in your child? Yes	5.	appointments for a <u>check-up or routine</u> <u>care</u> for your child at a doctor's office
an appointment for a check-up or routine care for your child at a doctor's office or clinic, how often did you get an appointment as soon as your child needed? □ Never □ Sometimes □ Usually □ Always 7. In the last 6 months, not counting the times your child went to an emergency room, how many times did he or she go to a doctor's office or clinic to get health care? □ None → If None, Go to Question 16 □ 1 time □ 2 □ 3 □ 4 □ 5 to 9 □ 10 or more times 3. In the last 6 months, did you and your child's doctor or other health provider talk about specific things you could do to prevent illness in your child? □ Yes		
 Sometimes Usually Always 7. In the last 6 months, not counting the times your child went to an emergency room, how many times did he or she go to a doctor's office or clinic to get health care? None → If None, Go to Question 16 1 time 2 3 4 5 to 9 10 or more times 3. In the last 6 months, did you and your child's doctor or other health provider talk about specific things you could do to prevent illness in your child? Yes 	6.	an appointment for a <u>check-up or</u> <u>routine care</u> for your child at a doctor's office or clinic, how often did you get an appointment as soon as your
times your child went to an emergency room, how many times did he or she go to a doctor's office or clinic to get health care? □ None → If None, Go to Question 16 □ 1 time □ 2 □ 3 □ 4 □ 5 to 9 □ 10 or more times 3. In the last 6 months, did you and your child's doctor or other health provider talk about specific things you could do to prevent illness in your child? □ Yes		☐ Sometimes ☐ Usually
☐ 1 time ☐ 2 ☐ 3 ☐ 4 ☐ 5 to 9 ☐ 10 or more times 3. In the last 6 months, did you and your child's doctor or other health provider talk about specific things you could do to prevent illness in your child? ☐ Yes	7.	times your child went to an emergency room, how many times did he or she go to a doctor's office or clinic to get
child's doctor or other health provider talk about specific things you could do to prevent illness in your child? Yes		□ 2 □ 3 □ 4 □ 5 to 9
	3.	child's doctor or other health provider talk about specific things you could do

9.	In the last 6 months, how often did you have your questions answered by your child's doctors or other health providers?	15.	In the last 6 months, how often was it easy to get the care, tests, or treatment your child needed?
	□ Never□ Sometimes□ Usually□ Always		□ Never□ Sometimes□ Usually□ Always
10.	In the last 6 months, did you and your child's doctor or other health provider	16.	school or daycare?
	talk about starting or stopping a prescription medicine for your child? ☐ Yes		☐ Yes ☐ No → If No, Go to Question 19
	□ No → If No, Go to Question 14	17.	In the last 6 months, did you need your child's doctors or other health providers to contact a school or daycare center
11.	Did you and a doctor or other health provider talk about the reasons you might want your child to take a medicine?		about your child's health or health care? ☐ Yes ☐ No → If No, Go to Question 19
	☐ Yes ☐ No	18.	In the last 6 months, did you get the help you needed from your child's doctors
12.	Did you and a doctor or other health provider talk about the reasons you might		or other health providers in contacting your child's school or daycare? ☐ Yes
	not want your child to take a medicine? ☐ Yes		□ No
	1 1 NO		
	□ No	SP	PECIALIZED SERVICES
13.	When you talked about your child starting or stopping a prescription medicine, did a doctor or other health provider ask you what you thought was best for your child?		Special medical equipment or devices include a walker, wheelchair, nebulizer, feeding tubes, or oxygen equipment. In the last 6 months, did you get or try to get any special medical equipment or
13.	When you talked about your child starting or stopping a prescription medicine, did a doctor or other health provider ask you what you thought was		Special medical equipment or devices include a walker, wheelchair, nebulizer, feeding tubes, or oxygen equipment. In the last 6 months, did you get or try
13.	When you talked about your child starting or stopping a prescription medicine, did a doctor or other health provider ask you what you thought was best for your child? Yes No		Special medical equipment or devices include a walker, wheelchair, nebulizer, feeding tubes, or oxygen equipment. In the last 6 months, did you get or try to get any special medical equipment or devices for your child? ☐ Yes ☐ No → If No, Go to Question 22 In the last 6 months, how often was it easy to get special medical equipment or devices for your child?
	When you talked about your child starting or stopping a prescription medicine, did a doctor or other health provider ask you what you thought was best for your child? Yes No Using any number from 0 to 10, where 0 is the worst health care possible and 10 is the best health care possible, what number would you use to rate all your child's health care in the last 6 months? Worst health care possible 1 2 3	19.	Special medical equipment or devices include a walker, wheelchair, nebulizer, feeding tubes, or oxygen equipment. In the last 6 months, did you get or try to get any special medical equipment or devices for your child? ☐ Yes ☐ No → If No, Go to Question 22 In the last 6 months, how often was it easy to get special medical equipment
	When you talked about your child starting or stopping a prescription medicine, did a doctor or other health provider ask you what you thought was best for your child? Yes No Using any number from 0 to 10, where 0 is the worst health care possible and 10 is the best health care possible, what number would you use to rate all your child's health care in the last 6 months? Worst health care possible 1 1 2	19.	Special medical equipment or devices include a walker, wheelchair, nebulizer, feeding tubes, or oxygen equipment. In the last 6 months, did you get or try to get any special medical equipment or devices for your child? ☐ Yes ☐ No → If No, Go to Question 22 In the last 6 months, how often was it easy to get special medical equipment or devices for your child? ☐ Never ☐ Sometimes ☐ Usually ☐ Always

22.	In the last 6 months, did you get or try to get special therapy such as physical, occupational, or speech therapy for your child? Yes	29.	In the last 6 months, did anyone from your child's health plan, doctor's office, or clinic help coordinate your child's care among these different providers or services?
	□ No → If No, Go to Question 25		☐ Yes ☐ No
23.	In the last 6 months, how often was it easy to get this therapy for your child?		OUR CHILD'S PERSONAL DOCTOR
	□ Never□ Sometimes□ Usually	30.	A personal doctor is the one your child would see if he or she needs a checkup, has a health problem or gets sick or hurt.
	□ Always		Does your child have a personal doctor? ☐ Yes
24.	Did anyone from your child's health plan, doctor's office, or clinic help you get this therapy for your child?		□ No → If No, Go to Question 45
	☐ Yes ☐ No	31.	In the last 6 months, how many times did your child visit his or her personal doctor for care?
25.	In the last 6 months, did you get or try to get treatment or counseling for your child for an emotional, developmental, or behavioral problem?		 None → If None, Go to Question 41 1 time 2 3 4
	☐ Yes ☐ No → If No, Go to Question 28		☐ 5 to 9 ☐ 10 or more times
26.	In the last 6 months, how often was it easy to get this treatment or counseling for your child?	32.	In the last 6 months, how often did your child's personal doctor explain things about your child's health in a way that was easy to understand?
	□ Never□ Sometimes□ Usually□ Always		□ Never□ Sometimes□ Usually□ Always
27.	Did anyone from your child's health plan, doctor's office, or clinic help you get this treatment or counseling for your child?	33.	In the last 6 months, how often did your child's personal doctor listen carefully
	☐ Yes ☐ No		to you? ☐ Never ☐ Sometimes ☐ Usually
28.	In the last 6 months, did your child get care from more than one kind of health care provider or use more than one kind	0.1	□ Always
	of health care service? ☐ Yes	34.	In the last 6 months, how often did your child's personal doctor show respect for what you had to say?
	□ No → If No, Go to Question 30		□ Never □ Sometimes □ Usually □ Always

35.	Is your child able to talk with doctors about his or her health care?	0 ar po to	Using any number from 0 to 10, where 0 is the worst personal doctor possible	
	☐ Yes ☐ No → If No, Go to Question 37		and 10 is the best personal doctor possible, what number would you use to rate your child's personal doctor?	
36.	In the last 6 months, how often did your child's personal doctor explain things in a way that was easy for your child to understand?		□ 1 □ 2 □ 3	
	□ Never□ Sometimes□ Usually□ Always		□ 5 □ 6 □ 7 □ 8 □ 9	
37.	In the last 6 months, how often did your child's personal doctor spend enough time with your child?		☐ 10 Best personal doctor possible	
	□ Never □ Sometimes □ Usually	42.	Does your child have any medical, behavioral, or other health conditions that have lasted for more than <u>3 months</u> ?	
	□ Always		☐ Yes ☐ No → If No, Go to Question 45	
38.	In the last 6 months, did your child's personal doctor talk with you about how your child is feeling, growing, or behaving?			
	☐ Yes ☐ No	43.	Does your child's personal doctor understand how these medical, behavioral, or other health conditions affect your child's day-to-day life?	
39.	In the last 6 months, did your child get care from a doctor or other health provider besides his or her personal doctor?		☐ Yes ☐ No	
	☐ Yes ☐ No → If No, Go to Question 41	44.	Does your child's personal doctor	
40.	In the last 6 months, how often did	77.	understand how your child's medical, behavioral, or other health conditions affect your <u>family's</u> day-to-day life?	
40.	your child's personal doctor seem informed and up-to-date about the care your child got from these doctors or other health providers?		☐ Yes ☐ No	
	□ Never □ Sometimes □ Usually □ Always			

GETTING HEALTH CARE FROM SPECIALISTS

When you answer the next questions, do not include dental visits or care your child got when

	she stayed overnight in a hospital.		information or help from customer service at your child's health plan?
45.	Specialists are doctors like surgeons, heart doctors, allergy doctors, skin doctors, and other doctors who specialize in one area of health care.		☐ Yes ☐ No → If No, Go to Question 52
	In the last 6 months, did you make any appointments for your child to see a specialist?	50.	In the last 6 months, how often did customer service at your child's health
	☐ Yes ☐ No → If No, Go to Question 49		plan give you the information or help you needed? ☐ Never
46.	In the last 6 months, how often did you get an appointment for your child to see a specialist as soon as you needed?		☐ Sometimes ☐ Usually ☐ Always
	□ Never □ Sometimes		
	☐ Usually ☐ Always	51.	In the last 6 months, how often did customer service staff at your child's health plan treat you with courtesy and respect?
47.	How many specialists has your child seen in the last 6 months?		☐ Never
	 None → If None, Go to Question 49 1 specialist 2 3 4 		☐ Sometimes☐ Usually☐ Always
	☐ 5 or more specialists We want to know your rating of the specialist your child saw most often in the last 6 months.		In the last 6 months, did your child's health plan give you any forms to fill out
48.			☐ Yes ☐ No → If No, Go to Question 54
	Using any number from 0 to 10, where 0 is the worst specialist possible and 10 is the best specialist possible, what number would you use to rate that specialist?	53.	In the last 6 months, how often were the forms from your child's health plan easy to fill out?
	□ 0 Worst specialist possible □ 1 □ 2 □ 3 □ 4 □ 5 □ 6 □ 7 □ 8 □ 9 □ 10 Best specialist possible		□ Never □ Sometimes □ Usually □ Always

YOUR CHILD'S HEALTH PLAN

49. In the last 6 months, did you get

with your child's health plan.

The next questions ask about your experience

54.	Using any number from 0 to 10, where 0 is the worst health plan possible and	59.	In general, how would you rate your child's overall mental or emotional health?
	10 is the best health plan possible, what number would you use to rate your child's health plan?		□ Excellent□ Very good□ Good
	□ 0 Worst health plan possible□ 1□ 2□ 3□ 4		□ Fair □ Poor
	□ 5 □ 6 □ 7	60.	Does your child currently need or use medicine prescribed by a doctor (other than vitamins)?
	□ 8□ 9□ 10 Best health plan possible		☐ Yes ☐ No → If No, Go to Question 63
PR	RESCRIPTION MEDICINES	61.	Is this because of any medical, behavioral, or other health condition?
55.	In the last 6 months, did you get or refill any prescription medicines for your child? Yes		☐ Yes ☐ No → If No, Go to Question 63
	☐ No → If No, Go to Question 58	60	le this a condition that has leated on is
50	Letter to a Consenting to a State of St	62.	Is this a condition that has lasted or is expected to last for at least 12 months?
56.	In the last 6 months, how often was it easy to get prescription medicines for your child through his or her health plan?		☐ Yes ☐ No
	☐ Never ☐ Sometimes	00	Description and arrangement and and
	☐ Usually ☐ Always	63.	Does your child need or use more medical care, more mental health services, or more educational services than is usual for most children of the same age?
57.	Did anyone from your child's health plan, doctor's office, or clinic help you get your child's prescription medicines?		☐ Yes ☐ No → If No, Go to Question 66
	☐ Yes ☐ No	64.	Is this because of any medical, behavioral, or other health condition?
	SOUT YOUR CHILD AND YOU		☐ Yes ☐ No → If No, Go to Question 66
58.	In general, how would you rate your child's overall health?		
	☐ Excellent☐ Very good	65.	Is this a condition that has lasted or is expected to last for at least 12 months?
	☐ Good ☐ Fair ☐ Poor		☐ Yes ☐ No

66.	Is your child limited or prevented in any way in his or her ability to do the things	73.	Has this problem lasted or is it expected to last for at least 12 months?
	most children of the same age can do? ☐ Yes ☐ No → If No, Go to Question 69		☐ Yes ☐ No
		74.	What is <u>your child's</u> age?
			☐ Less than 1 year old
67.	Is this because of any medical, behavioral, or other health condition?		YEARS OLD (write in)
	☐ Yes ☐ No → If No, Go to Question 69	75.	Is your child male or female?
			☐ Male ☐ Female
68.	Is this a condition that has lasted or is	=0	
	expected to last for at least 12 months?	76.	Is your child of Hispanic or Latino origin or descent?
	☐ Yes ☐ No		☐ Yes, Hispanic or Latino ☐ No, not Hispanic or Latino
69.	Does your child need or get special	77.	What is your child's race? (Mark one
	therapy such as physical, occupational,		or more)
	or speech therapy?		☐ White☐ Black or African-American
	☐ Yes ☐ No → If No, Go to Question 72		☐ Asian ☐ Native Hawaiian or other Pacific Islander ☐ American Indian or Alaska Native ☐ Other
70.	Is this because of any medical, behavioral, or other health condition?	78.	What is your age?
	☐ Yes ☐ No → If No, Go to Question 72		☐ Under 18 ☐ 18 to 24 ☐ 25 to 34 ☐ 35 to 44
71.	Is this a condition that has lasted or is expected to last for at least 12 months?		☐ 45 to 54 ☐ 55 to 64 ☐ 65 to 74
	☐ Yes ☐ No		☐ 75 or older
		79.	Are you male or female?
72	Door your shild have any kind of		☐ Male
72.	Does your child have any kind of emotional, developmental, or behavioral problem for which he or she needs or		☐ Female
	gets treatment or counseling? ☐ Yes	80.	What is the highest grade or level of school that you have completed?
	□ No → If No, Go to Question 74		 □ 8th grade or less □ Some high school, but did not graduate □ High school graduate or GED □ Some college or 2-year degree □ 4-year college graduate □ More than 4-year college degree

	81.	How are you related to the child?	HCA.	4. How much of a problem, if any, was it to
		 ☐ Mother or father ☐ Grandparent ☐ Aunt or uncle ☐ Older brother or sister 		get the mental health care or counseling that your child needed? Would you say it was a big problem, a small problem, or not a problem?
		☐ Other relative☐ Legal guardian☐ Someone else		☐ Big problem☐ Small problem☐ Not a problem
	82.	Did someone help you complete this survey?	ICA.5.	or counseling in the last 6 months, how
		 Yes No → If Yes, Go to Question 83 → If No, Go to Question 84 		satisfied were you with the quality of mental health care or counseling that your child received?
	83.	How did that person help you? (Mark one or more)		□ Very satisfied□ Satisfied□ Neither satisfied nor dissatisfied
		 □ Read the questions to me □ Wrote down the answers I gave □ Answered the questions for me □ Translated the questions into my language □ Helped in some other way 		 □ Dissatisfied □ Very dissatisfied □ No use of mental health care in last 6 months
	Now	we would like to ask you a few more	ICA.6.	or counseling in the last 6 months, how often were you involved as much as you
	•	tions. These questions provide additional mation on important topics.		wanted in your child's mental health care or counseling?
		In the last 6 months, did your child's personal doctor or anyone from that office ask you about your child's mental or emotional health?		□ Never□ Sometimes□ Usually□ Always
		☐ Yes ☐ No		No use of mental health care in last 6 months
НС	A.2.	Did your child receive mental health care or counseling in the last 6 months?		
		☐ Yes ☐ No → Thank you. Please return the completed survey in the postage-paid envelope.	P	Thank You Please return the completed survey in the postage-paid envelope or send to:
НС	A.3.	Did your child receive all the mental health care or counseling that he or she needed?		
		☐ Yes ☐ No → If No, Go to Question 88	_	