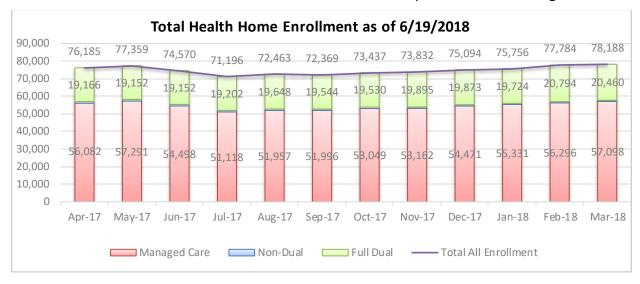
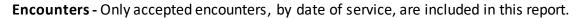
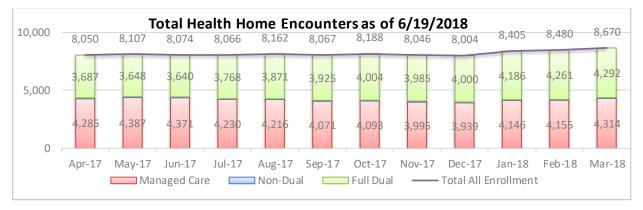
Health Home Program Dashboard Report June 2018

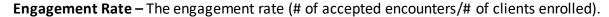


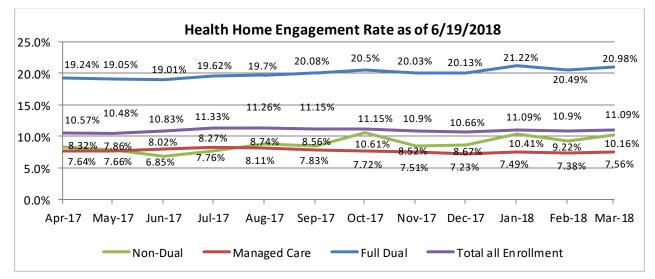


Enrollment – Enrolled with a MFFS Lead or is a MCO with an open Health Home segment.



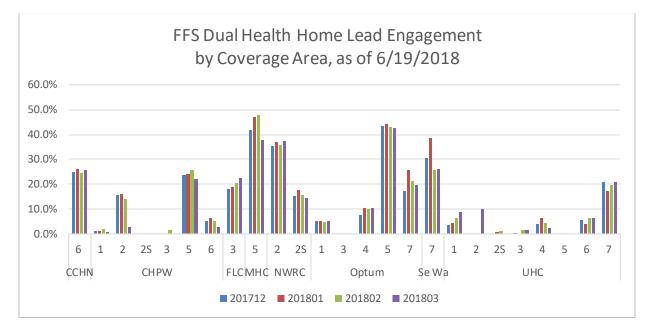




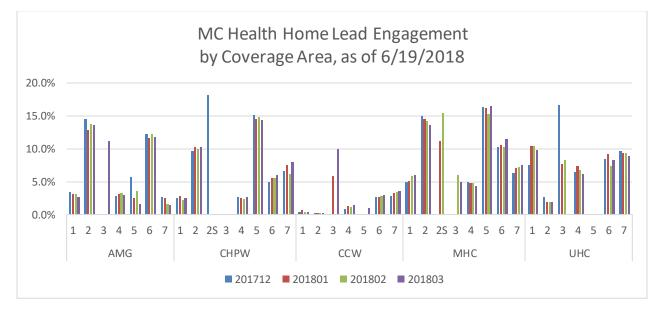




FFS Engagement Rate by Lead and Coverage area – Only accepted encounters are included. Only coverage areas where the Lead has a contact are included.



Managed Care Engagement Rate by Lead and Coverage area – Only accepted encounters are included. Only coverage areas with 10 or more assigned clients during one or more quarters, are included.



Data Sources: A breakdown by billing entity, can be seen in the Report Solution 500017.3 Health Home Enrolled and Encounter as of 6/19/2018 (from OMSD/HCA). A breakdown by billing entity, Lead type and coverage area, can be seen in the Report Solution 500017.4 as of 6/19/2018 (from OMSD/HCA).